### CONTENTS |

**EXCURSION** 

**EXTERIOR** 

INTERIOR

**COLOR AND TRIM** 

SPECIAL GROUPS • WHEELS • ENGINES

STANDARD EQUIPMENT

**MODELS** 

**DIMENSIONS** 


FORD CREDIT



# **EXCURSION |** NOTHING COMES CLOSE. (FEW THINGS DARE.)

Ford Excursion is what the other SUVs want to be when they grow up. It's about having it all in a sport utility. And not coincidentally, being able to get it all into a sport utility. And being able to tow it all behind a sport utility. Its torque and interior space top its class. Four seating configurations seat up to nine passengers. Cargo space ranges from a generous 48 cubic feet to an astounding 146.4, depending on seating use. The available 6.8L Triton<sup>TM</sup> V10 engine generates 425 lb.-ft. of trailer-pulling torque low in the power curve, which helps Excursion net out to 5  $\frac{1}{2}$  tons of towing power (properly equipped). And as a certified Low Emissions Vehicle, it's not trading off environmental soundness either. There's an adjective for all this: Ultimate. And a new definition: Ford Excursion.







### EXTERIOR |

A: REAR VIEW | YOUR FULL-ACCESS


PASS: EXCURSION'S UNIQUE TRI-PANEL DOOR™
SYSTEM GIVES YOU MAXIMUM LOADING EASE.

THE LOWER SPLIT-GATE DOORS SWING OPEN,
AND THE UPPER HATCH DOOR SWINGS UP
TO OPEN THE WHOLE CARGO BAY WIDE. AND
THERE'S NO CENTER PILLAR TO BLOCK THE
REAR VIEW.

**B: CUT THE FOG |** WHEN CLOUDS COME DOWN, FOG LAMPS HELP YOU FIND YOUR WAY THROUGH. STANDARD ON LIMITED AND LIMITED ULTIMATE.

C: TONS OF TOW | A CLASS IV LOAD-EQUALIZING TRAILER-HITCH RECEIVER IS STANDARD EQUIPMENT ON ALL EXCURSIONS. PROPERLY EQUIPPED, EXCURSION CAN TOW UP TO 11,000 POUNDS.

D: BACK BEEP | THE REVERSE SENSING
SYSTEM ALERTS YOU TO CERTAIN OBJECTS
BEHIND THE VEHICLE WITH A SERIES OF
BEEPS TO HELP YOU GAUGE YOUR DISTANCE.
STANDARD ON LIMITED AND LIMITED ULTIMATE,
OPTIONAL ON XLT PREMIUM.





### **EXTERIOR** |

A: DAY LIGHT | JEWEL-LIKE CRYSTALLINE HEADLAMPS ARE PART OF EXCURSION'S CLEAN LOOK. THE AUTO HEADLAMP FEATURE, STANDARD ON XLT PREMIUM, LIMITED AND LIMITED ULTIMATE, TURNS THEM ON OR OFF AUTOMATICALLY DEPENDING ON AMBIENT LIGHT CONDITIONS.

B: BREATHE EASY | GET THAT TURN-OF-THE-SEASONS, RELAXING-SUNDAY-DRIVE, OPEN-WINDOW, FLOW-THROUGH-VENTILATION FEELING GOING WITH THE POWER-OPERATED REAR VENT WINDOWS. BREATHE IN, BREATHE OUT. STANDARD ON XLT PREMIUM, LIMITED AND LIMITED ULTIMATE.

C: HIGHLIGHTS | HERE'S SOMETHING YOU DON'T SEE MUCH OF ANYMORE — BRILLIANT CHROME. THESE ACCENTS ARE A GREAT ELEMENT, ANNOUNCING YOUR ARRIVAL IN STYLE. STANDARD ON LIMITED AND LIMITED ULTIMATE. THE OPTIONAL LIMITED PREMIER GROUP MONOCHROMATIC EXTERIOR IS SHOWN.

Ultimate comfort, flexibility and luxury. Excursion offers more room than any vehicle in its class, and with folding and removable seats, you get a multitude of ways to configure it. In the front, dual power captain's chairs put you in command (standard in XLT Premium and Limited models). The 2nd row includes a standard 60/40 bench with dual recliners or optional captain's chairs in the new Limited Ultimate. A 3rd-row bench provides room for three, and it folds flat or removes to create more storage space. Touches of luxury surround you – redundant AC and audio steering wheel controls, power heated seats with two memory settings for the driver's seat, power adjustable pedals with memory settings for two drivers, electronic automatic temperature control, reversible cargo mat, and a Homelink® universal garage door opener are all standard equipment on the Limited Ultimate.



EXCURSION LIMITED ULTIMATE WITH MEDIUM PARCHMENT LEATHER SEATING SURFACES AND OPTIONAL 2ND-ROW CAPTAIN'S CHAIRS.



EXCURSION LIMITED ULTIMATE WITH OPTIONAL LIMITED PREMIER GROUP, INCLUDING TWO-TONE LEATHER SEATING SURFACES AND 2ND-ROW CAPTAIN'S CHAIRS.



EXCURSION LIMITED ULTIMATE WITH MEDIUM PARCHMENT LEATHER SEATING SURFACES.







### INTERIOR |

A: POWER PEDALS | STANDARD ON EXCURSION LIMITED AND LIMITED ULTIMATE (OPTIONAL ON XLT AND XLT PREMIUM) ARE POWER ADJUSTABLE PEDALS, WITH MEMORY ON LIMITED ULTIMATE.

B: DRIVE-IN MOVIES | THE OPTIONAL
REAR-SEAT ENTERTAINMENT SYSTEM INCLUDES
A DVD PLAYER INTEGRATED WITH A FOLDDOWN 7" LCD SCREEN AND TWO HEADPHONES.
THE SYSTEM ALSO PLAYS AUDIO CDS AND
AM/FM, INDEPENDENT FROM THE FRONT-SEAT
SYSTEM, AND INCLUDES INPUTS FOR HOME
VIDEO SYSTEMS.

C: HIGHER POWER | EXCURSION XLT'S
OVERHEAD CONSOLE INCLUDES OUTDOOR TEMP
INDICATOR, COMPASS, AUXILIARY AC CONTROLS,
BINS FOR YOUR GARAGE DOOR OPENER AND
SUNGLASSES, AND MAP/READING LIGHTS. ON
EXCURSION XLT PREMIUM, LIMITED AND LIMITED
ULTIMATE, A TRIP COMPUTER AND REAR WINDOW
POWER CONTROLS ARE STANDARD, TOO.

D: IN CONCERT | THE AVAILABLE PREMIUM AUDIO SYSTEM INCLUDES AN IN-DASH 6-DISC CD PLAYER WITH 6 PREMIUM SPEAKERS.

E: DUAL POWER SEATS | DUAL POWER FRONT SEATS PROVIDE 6 DIRECTIONS OF MOTION (STANDARD ON XLT PREMIUM, LIMITED AND LIMITED ULTIMATE, ON LIMITED ULTIMATE, THEY ALSO REMEMBER THE DRIVER'S SEAT POSITION. HEATED FRONT SEATS ARE OPTIONAL ON LIMITED; STANDARD ON LIMITED ULTIMATE.









OXFORD WHITE



SILVER BIRCH METALLIC

TOREADOR RED METALLIC

ESTATE GREEN METALLIC

ASPEN GREEN METALLIC





6 0



MINERAL GREY METALLIC

BLACK

MEDIUM WEDGEWOOD BLUE METALLIC

TRUE BLUE METALLIC

XLT AND XLT PREMIUM COLOR+TRIM	MEDIUM PARCHMENT	MEDIUM FLINT
OXFORD WHITE	*	*
SILVER BIRCH METALLIC		*
TOREADOR RED METALLIC	*	*
ASPEN GREEN METALLIC	*	*
MEDIUM WEDGEWOOD BLUE METALLIC		*
TRUE BLUE METALLIC	*	*
BLACK	*	*

FORD USES CLEARCOAT PAINT FOR BEAUTY AND PROTECTION. COLORS SHOWN ARE REPRESENTATIVE ONLY. SEE YOUR DEALER FOR ACTUAL PAINT/TRIM OPTIONS. VEHICLES SHOWN MAY CONTAIN OPTIONAL EQUIPMENT.

LIMITED AND LIMITED ULTIMATE COLOR+TRIM	MEDIUM PARCHMENT	
OXFORD WHITE	*	
TOREADOR RED METALLIC	*	
ESTATE GREEN METALLIC	*	
ASPEN GREEN METALLIC	*	
TRUE BLUE METALLIC	*	
MINERAL GREY METALLIC	*	
BI ACK	*	

### SEATS+FABRICS



CLOTH SEATS IN MEDIUM PARCHMENT OR MEDIUM FLINT. STANDARD ON XLT AND XLT PREMIUM.







FRONT CAPTAIN'S CHAIRS WITH LEATHER SEATING SURFACES IN MEDIUM PARCHMENT OR MEDIUM FLINT. OPTIONAL ON XLT PREMIUM.






FRONT CAPTAIN'S CHAIRS WITH LEATHER SEATING SURFACES IN MEDIUM PARCHMENT. STANDARD ON LIMITED AND LIMITED ULTIMATE.

### LIMITED PREMIER GROUP

MAKE THE ULTIMATE STATEMENT OF EXCURSION STYLE. NOW AVAILABLE IN THREE EXTERIOR COLORS — ASPEN GREEN, MINERAL GREY AND BLACK. THE LIMITED PREMIER GROUP, OFFERED ON LIMITED AND LIMITED ULTIMATE MODELS, INCLUDES UNIQUE TWO-TONE LEATHER SEATING SURFACES, MONOCHROMATIC PAINT WITH A BODY-COLORED GRILLE, CHROME BODYSIDE INLAYS, AND COLOR-ACCENTED ILLUMINATED RUNNING BOARDS.

### WHEELS |



- A | 16" CHROMED-STEEL WHEEL. STANDARD ON XLT.
- **B** | 16" POLISHED ALUMINUM WHEEL. STANDARD ON XLT PREMIUM.
- **C |** 16" LIMITED ALUMINUM WHEEL. STANDARD ON LIMITED AND LIMITED ULTIMATE.

### ENGINE POWER



CONFIDENT POWER | THE STANDARD 5.4L SEFI TRITON™ V8 YIELDS 350 LB.-FT. OF TORQUE @ 2500 RPM AND 255 HP @ 4500 RPM.



TWO PERFECT 11,000'S | TWO OPTIONAL ENGINES CAN TAKE EXCURSION UP TO 11,000 LBS. OF TOWING CAPABILITY (WHEN PROPERLY EQUIPPED): THE 7.3L POWER STROKE™ V8 TURBO DIESEL (525 LB.-FT. OF TORQUE @ 1600 RPM) AND THE 6.8L V10 (425 LB.-FT. OF TORQUE @ 3250 RPM).

#### Standard Equipment on Excursion 4x2 and 4x4:

#### Mechanical

- 5.4L SEFI Triton™ V8 Engine (4x2)
- 6.8L Triton V10 Engine (4x4)
- Rear-Wheel Drive (4x2)
- 4WD Electronic Shift-On-The-Fly (4x4)
- 4-Speed Automatic Transmission
- 16" Chromed-Steel Wheels with LT265/75R16 All-Season OWL Tires
- Front Stabilizer Bars
- Heavy-Duty Trailer Towing Package 7-Pin Wire Harness, Trailer Brake Wiring Kit
- · Power Disc Brakes and Power Steering

#### Safety/Security

- Airbags<sup>◊</sup> Driver and Front Passenger
- Anti-Lock Braking System (4-Wheel)
- Autolocks
- Battery Saver
- Rear Passenger Door Child Safety Locks
- SecuriLock™ Coded Ignition Key Anti-Theft System
- Child Safety Seat Lower Tether Anchors

### Interior

- 40/20/40 Split-Bench Front Seat with Driver's Side Lumbar
- 2nd-Row 60/40 Split Bench with Center Armrest and Cupholders
- 3rd-Row Removable Fold-Flat Bench Seat with Rollers
- Air Conditioning Front with Auxiliary Rear
- Cargo Net with Tie-Downs
- Cupholders 6 (XLT), 10 (Limited)

- Electrochromic Rearview Mirror
- Floor Mats (1st and 2nd Rows)
- Heated Outside Mirrors
- Keyless Entry Keypad (Driver Door)
- Leather-Wrapped Steering Wheel
- Overhead Console with Auxiliary AC Controls
- Power Points 4 (XLT), 5 (Limited)
- Power Windows, Door Locks and Mirrors
- Premium AM/FM Stereo with CD/Cassette Dual Media – 80-Watt with Amplifier
- Privacy Glass
- Rear-Seat Heat Ducts
- Remote Keyless Entry
- Speed Control
- Tilt Steering
- Visors with Lighted Vanity Mirrors and Sun Blades

#### **Exterior**

- 44-Gallon Fuel Tank
- Bodyside Cladding Platinum (XLT), Arizona Beige (Limited)
- Crystalline Headlamps
- Front Tow Hooks
- Roof Rack
- Running Boards
- Rear Tri-Panel Doors™
- Wiper/Washer Front Intermittent
- Wiper/Washer Rear Intermittent with Defroster

<sup>&</sup>lt;sup>9</sup>Always wear your safety belt and secure children in the rear seat. Signal is a registered trademark of K.W. Muth Co., Inc. Following publication of the catalog, certain changes in standard equipment, options and the like, or product delays, may have occurred which would not be included in these pages. Your Ford Dealer is the best source for up-to-date information. Ford Division reserves the right to change product specifications at any time without incurring obligations. Features shown may be offered only in combination with other options or subject to additional ordering requirements or limitations. Competitive comparisons based on publicly available information at time of printing.

#### **Excursion XLT**

Includes all of the standard Excursion features.

#### **Options**

- 4x4 System Electronic Shift-on-the-Fly
- 6.8L Triton™ V10 Engine (4x2, Standard on 4x4)
- 7.3L Power Stroke® Diesel Engine
- AM/FM Stereo with In-Dash 6-Disc CD
- Limited Slip Axle
- Power Adjustable Pedals
- Trailer Tow Mirrors Power Heated with Manual Telescopic Forward-Fold Arms



**EXCURSION XLT** 



**EXCURSION XLT PREMIUM** 



**EXCURSION LIMITED** 



**EXCURSION LIMITED ULTIMATE** 

#### **Excursion XLT Premium**

Includes all of the XLT features, plus:

- 16" Aluminum Wheels
- 6-Way Power Driver and Front Passenger Seats
- Automatic Headlamps
- Front Captain's Chairs
- Comfort & Convenience Group (Adds Illuminated Running Boards, Power Rear Quarter Windows, Trip Computer, Paint Stripe, Rear Audio Controls)

#### **Options**

- 4x4 System Electronic Shift-on-the-Fly
- 6.8L Triton V10 Engine (4x2, Standard on 4x4)
- 7.3L Power Stroke Diesel Engine
- AM/FM Stereo with In-Dash 6-Disc CD
- Leather Seating Surfaces
- Limited Slip Axle
- Power Adjustable Pedals
- Rear-Seat DVD Entertainment System
- Reverse Sensing System
- Trailer Tow Mirrors Power Heated with Manual Telescopic Forward-Fold Arms



#### **Excursion Limited**

Includes all of the XLT Premium features, plus:

- 16" Limited Aluminum Wheels
- Bodyside Cladding/Wheel-Lip Moldings Arizona Beige with Chrome Inlays
- Electronic Automatic Temperature Control
- Fog Lamps
- Illuminated Running Boards Arizona Beige
- Power Adjustable Pedals
- Premium Leather Seating Surfaces
- Reverse Sensing System
- Signal® Mirrors
- Speed-Sensitive Windshield Wipers

#### **Options**

- 4x4 System Electronic Shift-on-the-Fly
- 6.8L Triton V10 Engine (4x2, Standard on 4x4)
- 7.3L Power Stroke Diesel Engine
- AM/FM Stereo with In-Dash 6-Disc CD
- Heated Front Seats
- Limited Slip Rear Axle
- Rear-Seat DVD Entertainment System
- Trailer Tow Mirrors Power Heated with Manual Telescopic Forward-Fold Arms
- Limited Premier Group

#### **Excursion Limited Ultimate**

Includes all of the Limited features, plus:

- Deluxe Leather-Wrapped Steering Wheel with Dual AC and Audio Controls
- Heated Front Seats
- Homelink® Universal Garage Door Opener
- Memory Driver's Seat
- · Power Adjustable Pedals with Memory

#### **Options**

- 4x4 System Electronic Shift-on-the-Fly
- 6.8L Triton V10 Engine (4x2, Standard on 4x4)
- 7.3L Power Stroke Diesel Engine
- 2nd-Row Captain's Chairs with Inboard Armrests ("Quad" Seating)
- AM/FM Stereo with In-Dash 6-Disc CD
- Limited Slip Rear Axle
- Rear-Seat DVD Entertainment System
- Trailer Tow Mirrors Power Heated with Manual Telescopic Forward-Fold Arms
- Limited Premier Group

### VEHICLE DIMENSIONS |

		4x2 • 4x4
OVERALL LENG	ТН	226.7"
<b>W</b> HEELBASE		137.1"
OVERHANG	FRONT	37.4"
D	REAR	52.3"
OVERALL WIDTH	I	80.0"
HEIGHT (EMPTY	INCLUDES ROOF RACK WHERE APPLICABLE)	77.2" • 80.2"
GROUND CLEAF	ANCE (EMPTY)	8.1"
LOAD FLOOR H	EIGHT (EMPTY)	36.1" • 39.2"
RAMP BREAKOV	ER ANGLE (EMPTY)	6.8° • 7.0°
ANGLE OF DEPA	RTURE	11.6° • 15.1°
ANGLE OF APPF	OACH	20.3° • 25.0°
Seating (Maxii	ALIM)	9

## POWERTRAIN PERFORMANCE |

ENGINE	HORSEPOWER	TORQUE	
5.4L V8 AUTOMATIC	255 @ 4500	350 @ 2500	
6.8L V10 TRITON™ AUTOMATIC	310 @ 4250	425 @ 3250	
7.3L V8 POWER STROKE® AUTOMATIC	250 @ 2600	525 @ 1600	

### CE I INTERIOR DIMENSIONS

HEAD ROOM	41.0"
SHOULDER ROOM	68.3"
HIP ROOM	67.5"
LEG ROOM	42.3"
SECOND ROW	
HEAD ROOM	41.1"
SHOULDER ROOM	67.0"
HIP ROOM	66.9"
LEG ROOM	40.5"
TURD DOW	
THIRD ROW	
MAXIMUM CARGO VOLUME* (CU. FT.)	38.6"
BEHIND 2ND ROW (CU. FT.)	64.9"
HIP ROOM	52.5"
LEG ROOM	39.0"
MAXIMUM CARGO VOLUME* (CU. FT.)	146.4
BEHIND 2ND ROW (CU. FT.)	100.7
BEHIND 3RD ROW (CU. FT.)	48.0

<sup>\*</sup>WITH 3RD-ROW SEATS REMOVED OR FOLDED (WHERE APPLICABLE) AND 2ND-ROW SEATS FOLDED OR FLIPPED DOWN.

### MAXIMUM TRAILER WEIGHT

ENGINE	AXLE RATIO	EXCURSION 4x2 • 4x4
5.4L V8	3.73	6200 • —
	4.10	<b>— • 7200</b>
6.8L V10	3.73	10,000 • 9600
	4.30	10,500 • 11,000
7.3L V8 TURBO DIESEI	3.73	10,500 • 11,000

### Ford Credit's Red Carpet Lease

Many lease managers have completed many hours of training in a Red Carpet Lease program designed to make us the best in the business. We think you'll find a Red Carpet Lease is the best way to lease.

To get details on various financing options available on your new Ford vehicle,
please visit our website at **www.fordcredit.com.**Doing so can give you a head start before talking to your Ford Dealer about financing your new Ford vehicle.

Under the New Vehicle Limited Warranty, you'll receive bumper-to-bumper no-deductible coverage on your new Ford vehicle for 3 years/36,000 miles. You'll also receive unlimited-mileage, no-deductible corrosion perforation coverage for five years. Ask your Ford Dealer for a copy of this warranty.

During its 3-year/36,000-mile limited warranty period, every new Ford vehicle includes the assurance and support of a 24-hour emergency Roadside Assistance program. Roadside Assistance includes such services as fuel delivery, tire changes, jump starts, and help when you are locked out of your vehicle.

Ask your Ford Dealer for complete details about this program.



