

BOLDMOVES



F-SERIES LEADERSHIP

The boldest, toughest F-150 ever leads the class* in capability and choice. And with more trucks on the road with 250,000 miles than any other brand,** there's nothing tougher than Ford F-Series. No wonder they've been the best-selling line of trucks for 29 years running.

F-150 Strengths Best Towing: 11,000 lbs. • Best Payload: 3050 lbs. • Best Selection of Models, Trim and Cargo Box Configurations • Best-in-Class Cargo Box Volume • Only Standard 4-Wheel Vented-Disc Anti-Lock Brakes • U.S. Government 5-Star Frontal Crash Test Rating • Most Capable Fully Boxed Frame

Contents

Product News	2
Power and Strength	3
New FX2 SPORT	4
XLT Chrome / STX	5
FX4 OFF-ROAD	6
LARIAT	7
King Ranch®	8
Ford Harley-Davidson™ F-150	9
Specifications	10
Colors	18

 $^{^{\}star}\text{Class}$ is Traditional Full-Size Pickups under 8500 lbs. GVWR and priced below \$38,000.

^{**}Based on vehicle registration data and latest odometer readings available to R.L. Polk & Co. for 1992 and newer model year full-size pickups still on the road in the U.S. as of 7/1/05.



IMPROVING PERFECTION

A NEW DVD-based Navigation System option utilizes GPS to help you keep your bearings anywhere in the U.S. It features a 6.5" touch screen, points of interest, and intersection programming that calls out the names of approaching streets.

A F-150 compact disc audio systems include an auxiliary audio input jack so you can play your favorite tunes right from your personal MP3 player.

B The F-150 mirror lineup expands and improves with the availability of power-folding mirrors on LARIAT and FX4 (requires FX4 Luxury Package).

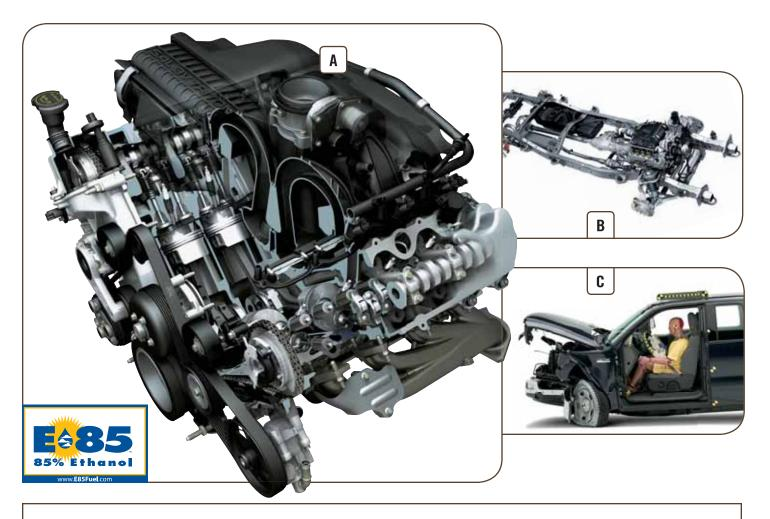
© 20" 6-Spoke machined-aluminum wheels now available on FX2, FX4, LARIAT and King Ranch® — these beauties give your F-150 a custom look.

Optional SIRIUS Satellite Radio

delivers over 125 channels of digital-quality programming.

See your Ford Dealer or contact SIRIUS at 1-888-539-7474 for more information. (Available on select models.)





5.4L FLEXIBLE FUEL ENGINE

Ford Flex-Fuel Vehicles (FFVs) give you the power of choice. E85 or gasoline? As a no-cost option on the 5.4L Triton® V8, FFV lets you decide right at the pump. The F-150 FFV can run on E85 (85% ethanol/15% gasoline), straight gasoline, or any combination of the two — just fill up with your fuel of choice. The benefits of ethanol-based fuel are substantial: It produces significantly less greenhouse gas (GHG), it can be made from renewable domestic crops such as corn, and switching to E85 has the potential to reduce our dependence on imported oil. Ford is offering FFV technology to deliver these benefits to you.

Electronic Throttle Control

A Standard on all F-150 engines, this drive-by-wire technology uses electronic servos instead of a mechanical linkage to control throttle actuation. The result is seamless engine response, optimal fuel efficiency and reduced emissions.

Ultimate Backbone

The F-150 is built on the most capable frame available in a full-size pickup under 8500 lbs. GVWR. This fully boxed frame is another reason Ford F-150 boasts the biggest payload and towing in its class.* But that's not all. Innovative, class-exclusive cast-aluminum front lower control arms and outboard-mounted rear shocks, plus cab insulating mounts, combine to deliver a truck that rides and handles like, well, anything but a truck. Toughness and innovation: qualities that drive F-150 to the top.

Raising the Bar

F-150 earned NHTSA's (National Highway Traffic Safety Administration) top 5-star rating for the driver and the right-front passenger in the 2006 frontal crash category.



^{*}Class is Traditional Full-Size Pickups under 8500 lbs. GVWR and priced below \$38,000.





DOUBLE TAKE

Here's the newest member of the Built Ford Tough line, and it's packed with great features that are sure to turn heads. New FX2 SPORT brings serious custom looks to its agile 4x2 drivetrain. Outside, monochrome paint, a billet-style grille, 18" FX2 SPORT-exclusive wheels, plus medium platinum-bezel headlamps, set the tone. Inside, captain's chairs, unique trim, and a flow-through console with floor shifter are center stage. FX2 SPORT is powered by a standard Triton® V8, providing all the force you need in town or on the open highway. But don't pass by too fast. Everyone will want a chance to take a second look.

FX2 SPORT gauge cluster



Interior Available in SuperCab or SuperCrew, optional black leather-trimmed front seats are embroidered with the SPORT logo and have red-stitched seams. A unique gauge cluster puts you in command.





MOST VERSATILE PLAYER

F-150 XLT is the true all-around player in the F-150 lineup. It's available with every cab size, body style, box size and engine option, in 4x2 or 4x4. From the best-in-class interior volume of Regular Cab, to the spacious SuperCab and SuperCrew, XLT is ready to take on your busy life. Check out its long list of standard features to find out why it's the odds-on pick. If hauling and towing are high priorities, the optional Heavy-Duty Payload Package equips XLT to handle maximum loads. And this year, the new XLT Chrome Package* lets you add even more style to one of the best-looking trucks on the road. Any way you look at it, F-150 XLT has earned its MVP status.

Stare Factor F-150 STX grabs the spotlight with a body-color grille surround and bumpers, plus 17" chrome-clad steel wheels and more. An optional Audiophile® AM/FM/6-disc in-dash CD system with MP3 capability and subwoofer plays pure digital clarity. A new auxiliary audio input jack on all CD sound systems lets you connect any compatible device. And choose SIRIUS Satellite Radio** for over 125 channels of digital-quality programming, including sports, news, talk, entertainment and 100% commercial-free music. It even includes 6 months of service. Here's a truck that's about being seen, being heard and being tough: F-150 STX.



^{*}Not available on Regular Cab or Heavy-Duty Payload Package.

^{**}Factory-installed option. See your Ford Dealer or contact SIRIUS at 1-888-539-7474 for more information.





THE DIRT ON OFF-ROAD

Back in the day, Henry Ford was off-roading before the sport had a name. And in the generations that followed, F-Series trucks have conquered badlands from the Huron Mountains to the Mojave Desert. Today, FX4 OFF-ROAD takes style and capability to new levels with rugged good looks and the off-road toughness of the most capable F-150 ever. For everything from serious rock crawling to cruising the town, FX4 is all the 4x4 you need.

Vital Protection Steel skid plates protect the front crossmember and transfer case, and a composite plate guards the fuel tank. FX4 is equipped for the extra punishment off-roading dishes out.









YOU'VE EARNED A BONUS

As a reward for years of hard work and accomplishment, nothing says success like F-150 LARIAT. Outside, it's a great-looking pickup you'll be proud to have in your driveway. Inside, an impressive list of standard features makes it as comfortable for a night on the town as it is for workdays on the road. Already one of the best-equipped trucks out there, a wide array of options can make your LARIAT reflect your own sense of style. It's congratulations for your jobs well-done, and preparation for the work to come: F-150 LARIAT.



Leading the Way A NEW DVD-based Navigation System option utilizes GPS to help you keep your bearings anywhere in the U.S. It features a 6.5" touch screen, points of interest, and intersection programming that calls out the names of approaching streets (optional equipment shown).





SADDLE UP

King Ranch® is a legendary 825,000-acre spread where one man still rides lead on the roundup. It's also the F-150 that lives and breathes the spirit of the West. This pickup boasts all the exterior appointments and interior comforts that make it top-of-the-line — but don't let the Castaño leather and fancy trim fool you. Only a truck that's Built Ford Tough is worthy of the "Running \(\mathbf{W}\)" brand. Ready for a Friday-night social or rugged days on the trail, King Ranch F-150 is crafted in the traditions of hospitality and hard work. You'll always ride tall in this saddle.



Illuminated running boards



Power-folding heated mirrors







THE RIDE OF YOUR LIFE

Built Ford Tough and Harley-Davidson have joined forces to create the ultimate 4-wheel freedom machine, the Ford Harley-Davidson™ F-150. From its sport-tuned shocks to its fat V-rated tires on massive 22" polished forged-aluminum wheels, this jam-packed SuperCrew is built for performance — especially when you select the all-weather, road-hugging capability of optional All-Wheel Drive. And there's plenty of "show" along with the "go," including a truckload of styling cues straight out of Milwaukee. Check out the chrome billet-style grille, tuned exhaust with dual chrome pipe outlet, and famed Harley-Davidson Bar & Shield logos in all the right places. It's time to mount up and ride in a rugged F-150 with a Harley-Davidson soul.

Harley-Davidson Style Bold spun-metal gauges with chrome surrounds and "Harley-Davidson" script communicate key information. The cabin features front captain's chairs trimmed in full-grained black leather, a highgloss flow-through center floor console and a leather-wrapped steering wheel. Piano-black veneer, famed Bar & Shield logos, and a custom serialization plate say, "Let's ride." Climb in, turn the key and head for the horizon.





MODEL LINEUP

Each series includes the standard equipment of the previous series, except where additions/exceptions are noted. Vehicles shown may contain optional equipment.



XL

Argent front and rear step bumpers • Black grille surround, H-bar grille and front bumper upper fascia • Black manual sideview mirrors • 17" styled-steel wheels • Solar-tinted glass with fixed rear window • AM/FM stereo with clock • Visors with driver's-side strap and passenger-side mirror • Black vinyl floor covering • Vinyl 40/20/40 split front seat • Black urethane steering wheel • Tire Pressure Monitoring System (TPMS) • Display center • Rear vinyl 60/40 split flip-up seat (SuperCab)



STX

Body-color front and rear step bumpers • Body-color grille surround and front bumper upper fascia • AM/FM stereo with single-CD player • 17" chrome-clad steel wheels • Cloth 40/20/40 split front seat with driver's manual lumbar • Front-seat center armrest with storage bin and cupholders (available Flareside model shown)



XLT

Chrome front and rear step bumpers • Black honeycomb-style grille with chrome surround • Remote keyless-entry system • Power sideview mirrors • 17" chrome-clad steel wheels • Autolamp • Power accessory delay • Color-coordinated carpet and floor mats • Tachometer • Cruise control • Color-coordinated steering wheel • Power windows, including 2nd-row on SuperCab and SuperCrew • Outside temperature and compass display • Premium cloth 40/20/40 split front seat • Rear 60/40 split flip-up seat (SuperCab or SuperCrew)



FX4

FX4 OFF-ROAD decals • Color-coordinated front and rear step bumpers • Black H-bar grille with body-color surround • Dark grey wheel-lip moldings • Black leather-wrapped steering wheel • Black rubber off-road floor mats • Sport cloth 40/20/40 split front seat with driver and right-front-passenger manual lumbar • 18" machined cast-aluminum wheels • Electronic Shift-On-the-Fly (ESOF) 4x4 • Limited-slip rear axle • Off-road tuned shocks • Skid plates — 2 steel (front crossmember and transfer case), 1 composite (fuel tank)



LARIAT

Chrome front/rear step bumpers and color-coordinated wheel-lip moldings (with monotone paint) • Pueblo Gold front/rear step bumpers and wheel-lip moldings (with two-tone paint) • Light Pueblo Gold honeycomb-style grille with chrome surround • Power, heated sideview mirrors with turn-signal indicator and auto-dimming driver's side • 18" bright-aluminum wheels • Illuminated, covered visor vanity mirrors • Electronic Automatic Temperature Control (EATC) • Rear-window defroster • Carpeted floor mats • Message center • Color-coordinated, leather-wrapped steering wheel with secondary audio and climate controls • Power driver's seat • Leather-trimmed front seats • Auto-dimming rearview mirror

Comparisons based on 2007 competitive models, publicly available information and Ford certification data at time of printing. Some features discussed may be optional. Vehicles shown may contain optional equipment. Features shown may be offered only in combination with other options or subject to additional ordering requirements or limitations. Dimensions and capability ratings shown may vary due to optional features and/or production variability. Following publication of the catalog, certain changes in standard equipment, options and the like, or product delays may have occurred which would not be included in these pages. Your Ford Dealer is the best source for up-to-date information. Ford Division reserves the right to change product specifications at any time without incurring obligations.

SPECIFICATIONS



STX



XLT



FX4



LARIAT



STANDARD FEATURES

MECHANICAL

100,000-mile tune-up interval*

Electronic Brakeforce Distribution (EBD)

Fail-safe engine cooling system

Gas-pressurized shock absorbers

Hood-open assist mechanisms

Lightweight aluminum hood

Maintenance-free 58-amp.-hr. 540-CCA battery with battery saver

Power 4-wheel vented-disc brakes with Anti-lock Brake System (ABS)

Power rack-and-pinion steering

Spare tire with wheel lock

Stabilizer bar - Front

Stainless steel exhaust system (major components)

Suspension - Front: long-spindle, double-wishbone coil-over-shock

Tire Pressure Monitoring System

Trailer tow — 4-pin connector

SAFETY/SECURITY

Personal Safety System® for driver and right-front passenger — Includes dual-stage front airbags,** safety belt pretensioners, safety belt energy-management retractors, safety belt usage sensors, driver's-seat position sensor, crash severity sensor, restraint control module and Front-Passenger Sensing System[†] 2-point front center restraint (SuperCab and SuperCrew)

3-point restraints — All front-outboard seating positions, all rear-seat positions and Regular Cab front center position

Alert chimes - Headlamps-on, key-in-ignition, safety belt

Belt-Minder® safety belt reminder — Driver and right-front passenger

Brake/shift interlock

Fuel pump inertia shutoff switch

LATCH — Lower anchors and tether anchors for child-safety seats

Non-SIR restraints — Driver and right-front passenger (SuperCrew only)

Seat-Integrated Restraints (SIR) — Driver and right-front passenger (Regular Cab and SuperCab only) SecuriLock® passive anti-theft system

Side-intrusion door beams

Assist/grab handles - Driver and right-front passenger

Cupholders — Front, 2 on instrument panel (n/a with mechanical shift-on-the-fly) and 1 in each front-door map pocket

Display center

Front dome/map lights

Front-door map pockets

Gauges — Fuel, voltmeter, oil pressure, engine coolant temperature, speedometer and odometer

Glove compartment

Horn — Dual-note

Power points — Front (all models), rear (in SuperCab and SuperCrew models)

Tilt steering wheel

EXTERIOR

Cargo box lamp — Integrated into center high-mounted stop lamp

Cargo box tie-downs - 4

Headlamps — Aerodynamic clear-lens quad-beam halogen

Stake-bed pockets (n/a with Flareside or 5.5' box)

Tailgate — Removable with key lock and Tailgate Assist™

Windshield wipers — Intermittent

*Under normal driving conditions with routine fluid and filter changes.

**Always wear your safety belt, and in SuperCab and SuperCrew models, always secure children in the rear seat.

†Right-front passenger seat only.

FEATURES & OPTIONS -

					XL
					STX
					XLT
					FX4
					LARIAT
					RAFCHANICAL
0		0			MECHANICAL 4.2L V6 with 5-speed manual O/D (n/a with Flareside; 4x2 Regular Cab only)
0	0	0		_	4.2L V6 with 4-speed automatic O/D (4x2 Regular Cab only)
0	•	0	_	_	4.6L SOHC Triton® V8 with electronic 4-speed auto. O/D
0	_	0	•	•	5.4L SOHC 3-valve Triton V8 with electronic 4-speed auto. O/D
0	_	0	0	0	5.4L SOHC 3-valve FFV (Flex. Fuel) Triton V8 with electronic 4-speed auto. O/D
0	0	0	0	0	Axle upgrade (see Axle Availability chart for details)
<u> </u>	0	0	•	0	Axle — Limited-slip rear (see Axle Availability chart for details) 17" grey styled-steel wheels
_	0			_	17" machined-aluminum wheels
_	•	•	_	_	17" chrome-clad steel wheels
_	_	0	_	_	17" machined-aluminum wheels with painted accents
0	_	•	_	_	17" 7-lug grey steel wheels (requires Heavy-Duty Payload Package;
			_		Regular Cab and SuperCab only)
_	-	-	•	_	18" machined cast-aluminum wheels 18" bright-aluminum wheels
_		0	0	•	20" 6-spoke machined-aluminum wheels
•		•	_	_	P235/70R17 all-season BSW tires (5), 4x2 (Regular Cab and SuperCab
•	_	•	_	_	P235/75R17 all-terrain BSW tires (5), 4x4 (Regular Cab and SuperCab
0	•	•		-	P255/65R17 all-season OWL tires (4), 4x2 (optional on XLT Regular Cab
					and SuperCab, standard on SuperCrew)
0		•	-	_	P255/70R17 all-terrain OWL tires (5), 4x4 (optional on XLT Regular Cal and SuperCab, standard on SuperCrew)
	_			•	P265/60R18 all-season OWL tires (5), 4x2
	_	_	•	•	P275/65R18 all-terrain OWL tires (4), 4x4
_	_	•	0	0	P275/55R20 all-terrain OWL tires (4)
0	_	•	_	_	LT245/70R17D all-terrain BSW tires (5), 4x2/4x4 (requires Heavy-Dut
				_	Payload Package — Regular Cab and SuperCab only)
_	_	_	0	0	LT275/65R18C all-terrain OWL tires (4), 4x4 Fuel tank — 26-gallon (126" WB on Regular Cab and 133" WB on SuperCab
0	0	0	0	0	Fuel tank — 20-gallon
_	_	•	•	•	Fuel tank — 30-gallon (SuperCrew 5.5' box)
0	•	•	•	•	Fuel tank — 35.7-gallon (Regular Cab 8' box and SuperCab 6.5' box)
0	0	0	_	0	Traction Control (4x2 V8 only)
_	_	0	0	0	Reverse Sensing System (requires Trailer Tow Package)
					4x4-ONLY FEATURES
•	•	•	_	_	Mechanical shift-on-the-fly transfer case (Regular Cab and SuperCab
0	0	•	•	•	Electronic Shift-On-the-Fly (ESOF) transfer case (std. on SuperCrew)
0	-	0	•	0	Skid plates — Steel plates for front crossmember and transfer case; composite plate for fuel tank
•	•	•	•	•	Tow hooks — 2 front
Ť			_		
					SEATING Front vinyl 40/20/40 split
0	•				Front cloth 40/20/40 split with driver's manual lumbar
_	_	•	_	_	Front premium cloth 40/20/40 split with driver's manual lumbar
_	_	_	•	_	Front sport cloth 40/20/40 split with dual manual lumbar
_	_	_	_	•	Front leather-trimmed 40/20/40 split with dual manual lumbar
0	0	-	-	-	Front cloth captain's chairs with center console and driver's manual
0					lumbar (SuperCab only; 4x4 requires ESOF) Front vinyl captain's chairs with center console (SuperCab only; 4x4
0			_	_	requires ESOF)
_	_	0	_	_	Front premium cloth captain's chairs with center console and driver's manual
					lumbar (SuperCab and SuperCrew only; SuperCab 4x4 requires ESOF
_	-	-	0	-	Front sport cloth captain's chairs with flow-through console and floor
		•			shifter** (SuperCab and SuperCrew only)
_		0	0	-	Front sport leather-trimmed captain's chairs with flow-through console and floor shifter** (SuperCab and SuperCrew only)
_	_	_	_	0	Front leather-trimmed captain's chairs with flow-through console and
					floor shifter
_	-	0	0	•	Power driver's seat (SuperCab and SuperCrew only)
•	-	-	•	•	Premium vinyl 60/40 split flip-up rear seat (SuperCab and
					FX4 SuperCrew only)

					XL
					STX
			_		XLT
					FX4
					LARIAT
_					INTERIOR
C	•	•	•	_	Air conditioning — Manual [†] Air conditioning — Electronic Automatic Temperature Control (EATC)
_	=	_		•	AM/FM stereo with clock
5	•	•	•	•	AM/FM stereo with single-CD player, auxiliary audio input jack and cloc
5	0	0	ō	0	AM/FM stereo/6-disc in-dash CD changer with MP3 capability, auxiliary
					audio input jack and clock
_	0	0	0		Audiophile® Sound System — Includes 6-disc in-dash CD changer with
			0	0	MP3 capability, subwoofer and auxiliary audio input jack NEW Navigation System — DVD-based with in-dash screen (requires
		_			Audiophile Sound System)
_	0	0	0	0	SIRIUS Satellite Radio Package ^{††} — Includes integrated satellite receive
					roof-mounted antenna and 6-month subscription
_	_	•	•	•	Autolamp — Automatic on/off headlamps
	•	_	_	_	Black vinyl floor covering
<u> </u>	0	•	•	•	Carpet — Color-coordinated with carpeted front and rear floor mats Carpet — Color-coordinated with black rubber off-road floor mats
	0	0	_	0	Carpet — Color-coordinated with carpeted floor mats and black rubbe
	Ĺ	Ĺ			floor mats
) -	0	•	•	•	Cruise control — Steering wheel-mounted
_	•	•	•	•	Cupholders — Rear, 2 (SuperCab and SuperCrew)
	•	•	•	_	Display center — Includes odometer, low fuel, door ajar and more
Ξ		•		•	Fade-to-off interior lighting Interior lights with rear dome light (SuperCab and SuperCrew only)
		_		•	Message center/trip computer — Includes display center features plus
					distance-to-empty, average fuel economy, low oil pressure, check-engin
					temp, fail-safe engine cooling mode, low brake fluid and more
_	_	•	•	•	Outside temperature and compass display
=	_	0	0	0	Overhead mini-console with small storage bin (Regular Cab only) Overhead Rail Storage System — Includes large storage bin and rear
	_			$ ^{\circ} $	dome light (rear dome and map lights with SuperCrew) (SuperCab
					and SuperCrew only; n/a with power moonroof or Rear-Seat DVD
					Entertainment System)
_	_	0	•	•	Power accessory delay
0	0	0	•	0	Power-adjustable pedals (n/a with 4.2L V6 manual) Power door locks with autolock
Ξ					Power moonroof — Includes overhead mini-console without storage bi
					(SuperCab and SuperCrew only; n/a with Overhead Rail Storage System
					or Rear-Seat DVD Entertainment System)
О -	0	0	•	-	Rear cargo storage unit (Regular Cab only; n/a with Audiophile Sound System
	•	_	_		Rear window — Fixed with solar tint Rear window — Fixed with privacy tint
_ _	0	0			Rear window — Fixed with privacy tint Rear window — Fixed with privacy tint and defroster
<u> </u>	Ö	O	ō	0	Rear window — Manual sliding with privacy tint (n/a with defroster)
_	_	0	0	0	Rear window — Power sliding with privacy tint (n/a with defroster;
					requires power driver's seat; SuperCab and SuperCrew only)
•	•	_	_		Steering wheel — Black urethane
_	-	•	-		Steering wheel — Color-coordinated urethane Steering wheel — Black leather-wrapped
_			_	•	Steering wheel — Black leatner-wrapped Steering wheel — Color-coordinated, leather-wrapped with secondar
Ī	-	-			audio and climate controls
D - -	•	•	•	•	Tachometer (XL and STX w/manual trans. only)
_	_	_	_	0	Universal Garage Door Opener
•	•	_	_	-	Visors with passenger-side mirror
_	_	•	•	•	Visors with covered mirrors Visors with lighted, covered mirrors
-	•				Windows — 1st-row manual
_	_	•	•	•	Windows — 1st-row power, solar-tinted, with one-touch-down
_					driver's-side feature
	_	•	•	-	Windows — 2nd-row fixed (XLT and FX4 Regular Cabs)
•	•		•	•	Windows — 2nd-row power (SuperCab and SuperCrew only)
•	_	_		1	EXTERIOR
•	_				
• = =	_	0	_		8' box — Styleside (Regular Cab)
D	_ _ _	•	_	_	8' box — Styleside (Regular Cab) 8' box — Styleside (SuperCab with Heavy-Duty Payload Package only
				_ _ _ 0	8' box — Styleside (Regular Cab)

2007F-150

[●] Standard ● Select Availability ○ Optional — Not Available

*Not available with Flareside Box, Heavy-Duty Payload Package or F-150 Harley-Davidson Package. **Requires power driver's seat. TRequires 5.4L engine on XL. **Not available in Alaska or Hawaii.

Audiophile is a registered trademark of Audiophile, Inc.

SIRIUS and related marks are registered trademarks of SIRIUS Satellite Radio Inc.

FEATURES & OPTIONS -

				XL						XL
				STX						STX
				XLT						XLT
				FX4						FX4
			١.	LARIAT						LARIAT
				EXTERIOR (continued)						PACKAGES (continued)
<u> </u>	0	0		6.5' box — Styleside (SuperCrew)	_	_	_	_	0	Ford Harley-Davidson™ F-150 Package — Includes 22" polishe
_	0	0	_	6.5' box – Flareside (SuperCrew)						forged-aluminum wheels; P275/45R22 all-season BSW tires; chrome,
0	0	0	0	5.5' box — Styleside (SuperCab)						billet-style grille with body-color surround; blacked-out headlamps; smoke
-	0	0	0	5.5' box — Styleside (SuperCrew)						taillamps; sport-tuned shocks; ground effects; rubber bed mat with HARLEY-DAVIDSON Bar & Shield logo; "Harley-Davidson F-150" badge
0	0	0	0	Bed extender (only available with 5.5' box)						black leather-trimmed front captain's chairs with HARLEY-DAVIDSON Bar
•	•	•	•	Bumper — Front with black upper fascia Bumper — Front with body-color upper fascia						Shield logo badges; memory driver's seat; flow-through console and floo
•	-	•	•	Bumpers — Front and rear step (all front bumpers with						shifter with black leather-trimmed lid and shifter knob; power-adjustab
Ĭ	-	-		black lower valance)						performance pedals with memory; high-gloss black instrument panel wit unique cluster and serialization badging; Overhead Rail Storage System
_	-	-	_	Bumpers – Argent						box-side graphics with "Harley-Davidson" script; chrome-steel cargo box
-	•	-	•	Bumpers – Chrome (LARIAT with monotone paint)						tie-downs; tuned exhaust with dual chrome pipe outlet; 3.73 limited-slip
•	-	•	_	Bumpers — Painted body-color (FX4 with monotone paint only)						axle; unique ignition keys with Ford/Harley-Davidson logo on key end
F		•	•	Bumpers — Painted Pueblo Gold with two-tone only Bumpers — Painted Dark Shadow Grey with two-tone only						and more (available as a SuperCrew with 4x2 or All-Wheel Drive) King Ranch* Package — Includes Castaño leather-trimmed front
0	0	-	•	Fog lamps (XL requires XL Décor Group)	_	_	_	_		captain's chairs with power, heated front seats, memory driver's seat;
Ľ	_	L		Grille – Black surround						front flow-through console with Castaño leather-trimmed lid and floor
•	1-	•		Grille — Body-color surround						shifter; Castaño leather-trimmed 60/40 split fold-up rear bench with
_	•	-	•	Grille — Chrome surround						folding armrest; 18" 7-spoke cast-aluminum wheels; unique King Rancl logo wheel ornaments; color-coordinated box top and tailgate molding:
•	-	•	-	Grille — Black H-bar insert						platform running boards and H-bar grille with chrome surround;
-	•	-	_	Grille — Black honeycomb insert						power-folding sideview mirrors with puddle lamps; body-color mirror
F	0	•	•	Grille — Light Pueblo Gold honeycomb insert Keyless-entry keypad — Driver's door-mounted						skullcaps, door handles and bezels; unique King Ranch badges; uniqu
Ξ	ĕ	•	•	Remote keyless-entry with 2 fobs; illuminated entry w/panic button						King Ranch floor mats; woodgrain-style trim; Overhead Rail Storage
0	-	-	_	Running boards — Black tubular (XLT Regular Cab only)	_	_	_	_		System; and more (SuperCrew only) LARIAT Chrome Package — Includes chrome billet-style grille;
_	0		0	Running boards — Black platform (SuperCab and SuperCrew only)						18" chrome-clad aluminum wheels; P265/60R18 all-season OWL tires
_	0	-		Running boards — Body-color tubular (requires FX2 SPORT Package)						(4x2), P275/65R18 all-terrain OWL tires (4x4); 5" chrome tubular
0	0	0	0	Running boards — 4" polished stainless steel tubular						step bars; chrome exhaust tip; chrome mirror skullcaps; and exterior
0	0	0		Running boards — 5" chrome tubular (SuperCab and SuperCrew only;						chrome handle straps (n/a on Harley-Davidson™ Package or King Ranch Package; n/a with two-tone paint; n/a with 20" wheels)
•	<u> </u>	L		n/a with Harley-Davidson™ Package) Sideview mirrors — Black, manual	_	_	_	0		K4 Luxury Package – Includes Electronic Automatic Temperature
Ľ	•	•		Sideview mirrors — Black, power				-		Control; steering wheel with secondary audio and climate controls;
-			•	Sideview mirrors — Black, power heated with turn-signal indicator and						power front-passenger seat; heated front seats; memory driver's seat
				auto-dimming driver's-side feature						power-adjustable pedals with memory; Deluxe Mirror Package; body- color H-bar grille and door handles; headlamps with medium platinun
-	-	0		Sideviewmirrors — Power heated, power-folding with turn-signal						bezel (SuperCab and SuperCrew only; requires Black leather-trimmed
	0	0	0	indicator and auto-dimming driver's-side feature (SuperCrew only) Two-tone paint — Standard on FX4 Flareside						captain's chairs and power driver's seat)
_		•		Wheel-lip moldings — Dark grey	_	_	0	_	$\left - \right $	K2 SPORT Package — Includes dark-accent billet-style grille with
_	_	Ľ	•	Wheel-lipmoldings — Body-color (LARIAT two-tone will be Pueblo Gold)						body-color surround; body-color bumpers and lower valance; body-colo
				PACKAGES						door and tailgate handles; unique 18" machined-aluminum wheels witl painted accents; P265/60R18 all-season OWL tires; chrome exhaust
_	_	_		XL DécorGroup – Includes manual air conditioning (Regular Cab),						tip; headlamps with medium platinum bezel; fog lamps; "FX2 SPORT"
				chrome front and rear bumpers, and cloth 40/20/40 split front seats						decal; Deluxe Mirror Package with body-color skullcaps; unique
0	0	0	0	Tailer Tow Package (required for towing over 5000 lbs.) –						cluster/center stack finish and ebony interior accents; leather-trimme steering wheel; Black/Red sport cloth front captain's chairs with manual
				Includes Class IV frame-mounted trailer hitch receiver, 7-pin wiring						lumbar and power driver's seat; flow-through console and floor shifte
				harness, upgraded radiator and auxiliary transmission oil cooler (optional heavy-duty 72-amphr. battery)						unique carpeted floor mats; and more (4x2 SuperCab or SuperCrew
_	0	-		Show Plow Prep Package — Available with 4x4 only (requires						with Styleside box only)
				Heavy-Duty Payload Package) and includes 4300-lb. maximum front	_	-	0	-	-	XII Chrome Package — Includes chrome H-bar grille and surround
				springs/GAWR (Regular Cab and SuperCab only) (Note: Restrictions						18" chrome-clad aluminum wheels, P265/60R18 all-season OWL tires (4x2), P275/65R18 all-terrain OWL tires (4x4), 5" chrome tubular step
	0	-		apply, see your Ford Dealer for more information)						bars, chrome exhaust tip, color-coordinated leather-wrapped steering
1		_	-	Heavy-DutyPayload Package – Increases GVWR to 8200 lbs. for improved payload and towing; LT245/70R17D all-terrain BSW tires; 17"						wheel (n/a on Regular Cab or Heavy-Duty Payload Package)
				7-lug steel wheels; heavy-duty shock absorbers, frame and 72-amphr.	_	_	0	0		Rear-Seat DVD Entertainment System — Includes DVD player,
				battery; upgraded springs and radiator; auxiliary transmission oil cooler;						8" flip-down LCD screen, rear-seat audio controls, handheld remote control, 2 wireless headphones and audio/video jacks for games or
				5300-lb. rear axle with 10.5" gear set and 4.10 axle (Regular Cab and						other electronic equipment (SuperCrew only; other restrictions apply
	<u> </u>	1_		SuperCab only; requires 5.4L engine) Deluxe HeatedSeats Package – Includes heated driver's and					П	FACTORY-INVOICED/DEALER-INSTALLED ACCESSORIES
				right-front-passenger seats, power passenger seat, memory driver's	0		0	0		Chrome bug shield
				seat, and memory brake and accelerator pedals (requires power-		0	0	0	0	Chrome slip-on exhaust tip
1	1			adjustable pedals)	_	<u> </u>	0	0	0	Convenience Package for Overhead Rail Storage System — Includes
-						1	1	1	1	
=	0	0	•	Deluxe MirrorPackage – Includes power, heated sideview mirrors with exterior mirror-mounted turn-signal indicators and auto-dimming						2 large storage bins, CD/DVD case and first-aid kit (SuperCab and SuperCrew only)

PAYLOAD PACKAGES REGULAR CAB 4x2 STYLESIDE

		0.00
		GVWR (LBS.)
		6500 6650
		6650
4.2L	1910	6650
4.6L	1970	6800
5.4L	2070	7050
5.4L	3050	8200*
YLESIDE		
	1680	6650
		6950
4.6L	1650	6700
5.4L	1870	7050
5.4L	2700	8200*
HARLEY-DA	VIDSON™ 4x2 STYLESIDE	
5.4L		6550
TVI ECIDE		
	1000	0000
		6800
		7050 6800
5.4L	1710	7050
	1010	0000
		6800
		6850 6950
		6950
		8200*
	2700	0200
	1630	6900
		7150
		6950
		7200 8200*
5.4L	990	6750
TYLESIDE		
4.6L	1450	6900
5.4L	1630	7200
4.6L	1420	6900
5.4L	1600	7200
FLARESIDE		
ENGINE	MAX. PAYLOAD (LBS.)	GVWR (LBS.)
4.2L	1870	6500
4.6L	1940	6650
5.4L	1780	6650
ARESIDE		
4.6L	1630	6700
4.6L 5.4L	1630 1850	6700 7050
5.4L		
5.4L LARESIDE	1850	7050
5.4L LARESIDE 4.6L	1850	7050 6800
5.4L LARESIDE 4.6L 5.4L	1850	7050
5.4L LARESIDE 4.6L 5.4L FLARESIDE	1850 1520 1640	7050 6800 7050
5.4L LARESIDE 4.6L 5.4L FLARESIDE 4.6L	1850 1520 1640	7050 6800 7050 6800
5.4L LARESIDE 4.6L 5.4L FLARESIDE	1850 1520 1640	7050 6800 7050
5.4L LARESIDE 4.6L 5.4L FLARESIDE 4.6L	1850 1520 1640	7050 6800 7050 6800
5.4L LARESIDE 4.6L 5.4L FLARESIDE 4.6L 5.4L	1850 1520 1640	7050 6800 7050 6800
5.4L LARESIDE 4.6L 5.4L FLARESIDE 4.6L 5.4L ARESIDE	1850 1520 1640 1790 1690	7050 6800 7050 6800 6850
5.4L LARESIDE 4.6L 5.4L FLARESIDE 4.6L 5.4L ARESIDE 4.6L 5.4L	1850 1520 1640 1790 1690	7050 6800 7050 6800 6850
5.4L LARESIDE 4.6L 5.4L FLARESIDE 4.6L 5.4L ARESIDE 4.6L 5.4L LARESIDE	1850 1520 1640 1790 1690	6800 7050 6800 6850 6950 7200
5.4L LARESIDE 4.6L 5.4L FLARESIDE 4.6L 5.4L ARESIDE 4.6L 5.4L	1850 1520 1640 1790 1690	7050 6800 7050 6800 6850
	4.6L 5.4L 5.4L 7/LESIDE 4.6L 5.4L 7/LESIDE 4.6L 5.4L 4.6L 5.4L 7/LESIDE 4.6L 5.4L 5.4L 7/LESIDE 4.6L 5.4L 5.4L 5.4L 5.4L 7/LESIDE 4.6L 5.4L 5.4L 5.4L 5.4L 7/LESIDE 4.6L 5.4L 5.4L 5.4L 5.4L 5.4L 5.4L 5.4L 5.4	## A.2L 1800

Note: All figures are subject to change.

MAXIMUM PAYLOAD

REGULAR CAB STYLESIDE 4x2 - 3050 lbs.* REGULAR CAB FLARESIDE 4x2 - 1940 lbs. SUPERCAB STYLESIDE 4x2 - 2700 lbs.* SUPERCAB FLARESIDE 4x2 - 1850 lbs. SUPERCREW STYLESIDE 4x2 - 1770 lbs. SUPERCREW FLARESIDE 4x2 - 1640 lbs.

MAXIMUM TOWING

SUPERCREW 4x2 - 9500 lbs. SUPERCREW 4x4 - 9200 lbs. SUPERCAB 4x2 - 9500 lbs.* SUPERCAB 4x4 - 9300 lbs.* REGULAR CAB 4x2 - 11,000 lbs.* REGULAR CAB 4x4 - 9500 lbs.*

WHEELS -



17" Grey Styled-Steel



17" Chrome-Clad Steel (XLT - standard; STX - standard)



with Painted Accents (XLT - available)

18" Machined Cast-Aluminum

17" Machined-Aluminum (STX - available)



18" Machined-Aluminum (FX2 SPORT Package)



18" Bright-Aluminum (LARIAT)





18" 7-Spoke Cast-Aluminum



(LARIAT and XLT Chrome Packages)



22" Polished Forged-Aluminum (Harley-Davidson™ Package)



20" 6-Spoke Machined-Aluminum (FX2, FX4, LARIAT, King Ranch – available)



17" 7-Lug Grey Steel (Heavy-Duty Payload Package)

^{*}Requires Heavy-Duty Payload Package.



				2007 EPA	\-ESTIMAT	ED FUEL ECONOMY			
		HORSEPOWER	TORQUE	4)	(2	4x4			
ENGINE	TRANSMISSION	(HP @ RPM)	(LBFT. @ RPM)	CITY	HWY.	CITY	HWY.		
4.2L EFI V6	5-speed man. O/D	202 @ 4350	260 @ 3750	16 mpg	21 mpg	_			
	4-speed auto. O/D	202 @ 4350	260 @ 3750	16 mpg	20 mpg	_	_		
4.6L Triton® V8	4-speed auto. O/D	248 @ 4750	294 @ 4000	15 mpg	20 mpg	15 mpg	19 mpg		
5.4L 3-Valve Triton V8	4-speed auto. O/D	300 @ 5000	365 @ 3750	15 mpg	19 mpg	14 mpg	18 mpg		

^{*}Actual mileage may vary with driving habits. 5.4L 3-Valve Triton V8 4-speed auto. O/D AWD 14 mpg city/18 hwy.

AXLE AVAILABILITY -

					NON-I	IMITED-	SLIP REAF	RAXLE	LIMITED	-SLIP REA	AR AXLE
CAB	ENGINE	SERIES/PKG.	DRIVETRAIN	TIRES	3.31	3.55	3.73	4.10	3.55	3.73	4.10
Regular Cab or SuperCab	4.6L	XL, XLT	4x2	P235/70R17 A/S BSW	_	•	0	_	0	0	_
Regular Cab or SuperCab	5.4L	XL, XLT	4x2	P235/70R17 A/S BSW	_	•	0	_	0	0	_
Regular Cab or SuperCab	Any	XL, XLT	4x4	P235/75R17 A/T BSW	_	•	0	_	0	0	_
Regular Cab	4.2L**	XL, XLT	4x2	P235/70R17 A/S BSW	0	0	•	_	0	0	_
All	4.6L	XL, STX, XLT	4x2	P255/65R17 A/S OWL	_	•	0	_	0	0	_
All	5.4L	XL, XLT	4x2	P255/65R17 A/S OWL	_	•	0	_	0	0	_
All	4.6L	XL, STX, XLT	4x4	P255/70R17 A/T OWL	_	•	0	_	•	0	_
All	5.4L	XL, XLT	4x4	P255/70R17 A/T OWL	_	•	0	_	0	0	_
Regular Cab	4.2L**	XL, XLT	4x2	P255/65R17 A/S OWL	0	0	0	_	0	0	_
Regular Cab	4.2L	STX	4x2	P255/65R17 A/S OWL	_	•	0	_	_	0	_
SuperCab or SuperCrew [†]	5.4L	XLT, LARIAT	4x2	P265/60R18 A/S OWL	_	•	0	_	0	0	_
SuperCab or SuperCrew ^{††}	4.6L	XLT	4x2	P265/60R18 A/S OWL	_	•	0	_	0	0	_
SuperCab or SuperCrew [‡]	4.6L	XLT	4x4	P275/65R18 A/T OWL	_	_	•	_	_	0	_
SuperCab or SuperCrew [‡]	5.4L	XLT	4x4	P275/65R18 A/T OWL	_	•	0	_	0	0	_
All	5.4L	FX4	4x4	P275/65R18 A/T OWL	_	_	_	_	_	•	_
SuperCab or SuperCrew	5.4L	XLT, LARIAT	4x4	P275/65R18 A/T OWL	_	_	•	_	_	0	_
SuperCab or SuperCrew#	4.6L/5.4L	XLT	4x2	P275/55R20 A/T OWL	_	•	0	_	0	0	_
SuperCab or SuperCrew	5.4L	FX4	4x4	P275/55R20 A/T OWL	_	_	_	_	•	0	_
SuperCab or SuperCrew§	5.4L	LARIAT	4x2/4x4	P275/55R20 A/T OWL	_	_	•	_	0	0	_
SuperCab ^{§§}	5.4L	LARIAT	4x2/4x4	P275/45R22 A/S BSW V-Rated for H-D	_	_	_	_	_	•	_
Regular Cab or SuperCab	5.4L	Payload Pkg.	4x2/4x4	LT245/70R17D A/T BSW	_	_	_	•	_	_	0
Regular Cab or SuperCab#	4.6L/5.4L	XL, XLT	4x2/4x4	LT245/70R17D A/T BSW	_	•	0	_	0	0	_
All	5.4L	FX4	4x4	LT275/65R18C A/T OWL	_	_	_	_	_	•	_
SuperCab or SuperCrew	5.4L	LARIAT	4x4	LT275/65R18C A/T OWL	_	_	•	_	_	0	_

[●] Standard ● Select Availability ○ Optional — Not Available

CONVENTIONAL TOWING## — Maximum Loaded Trailer Weight Ratings (lbs.) —

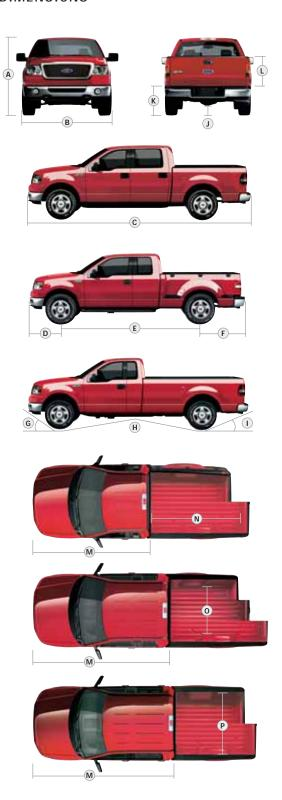
		MAX.		AR CAB k2	REGUL/			SUPERCAE 4x2	3		SUPERCAE 4x4	3	SUPER 4)		SUPER 4x4//	
ENGINE	AXLE RATIO	GCWR (LBS.)	126.0" WB	144.5" WB	126.0" WB	144.5" WB	132.5" WB	144.5" WB	163.0" WB	132.5" WB	144.5" WB	163.0" WB	138.5" WB	150.5" WB	138.5" WB	150.5" WB
4.2L EFI V6	3.31	7200	2400	2300	_	_	_		_	_	_	_	_	_	_	_
Manual	3.55	8500	3700	3600	_	_	_	_	_	_	_	_	_	_	_	
4.2L EFI V6	3.55	10,000	5100	5000	_	_	_	_	_	_	_	_	_	_	_	_
Automatic	3.73	10,500	5600	5500	_	_	_	_	_	_	_	_	_	_	_	_
4.6L Triton V8	3.55	11,500	6600	_	6300	_	6300	_	_	6000	_	_	_	_	_	_
Automatic		11,700	_	6700	_	6400	_	6500	_	_	6200	_	6400	6200	_	
	3.73	12,000	7100	_	6800	_	6800	_	_	6500	_	_	_	_	_	_
		12,200	_	7200	_	6900	_	7000	_	_	6700	_	6900	6700	6600	6500
5.4L 3-Valve	3.55	13,000	8000	_	7700	_	7600	_	_	7300	_	_	_	_	_	_
Triton V8		14,000	_	8800	_	8500	_	8600	_	_	8300	_	8500	8400	8200	8100
Automatic	3.73	13,500	8500	_	8200	_	8100	_	_	7800	_	_	_	_	_	_
		11,000^	_	_	_	_	_	_	_	_	_	_	5300	_	5100	_
		15,000	_	9800	_	9500	_	9500	_	_	9300	_	9500	9400	9200	9100
	4.10	15,300	_	_	_	9500¶	_	_	9500¶	_	_	93001	_	_	_	_
		15,800	_	10,4001	_	_	_	_	_	_	_	_	_	_	_	_
		16,400	_	11,000 ¹	_	_	_	_	_	_	_	_	_	_	_	_

^{**}Reduce GCWR/maximum trailer weight by 500 lbs. on models with optional 18" or 20" wheels. ^Ford Harley-Davidson™ Package only. *Requires Heavy-Duty Payload Package.

Note: Maximum loaded trailer weights shown. The combined weight of the towing vehicle (including hitch, passengers and cargo) and the loaded trailer must not exceed the Gross Combination Weight Rating (GCWR).

Note: See RV and Trailer Towing Guide for requirements, restrictions and 5th-wheel towing.

^{**3.55} axle or higher required with automatic transmission. †Available on XLT only with XLT Chrome Package or FX2 SPORT Package. †*XLT Chrome Package or FX2 SPORT Package only. †XLT Chrome Package only. †XLT Chrome Package only. †XLT Chrome Package only. †*Elect only. *Granch Package only. *Granch P



	REGULAR CAB 4x2/4x4	SUPERCAB 4x2/4x4	SUPERCREW 4x2/4x4
EXTERIOR	STYLESIDE	STYLESIDE	STYLESIDE
A. Overall height			
5.5' box	_	74.0"/76.5"	73.5"/76.0"
6.5' box	73.7"/75.6"	73.5"/75.6"	73.5"/76.0"
8' box	73.8"/75.6"	73.4"/75.4"	_
B. Overall width (excl. mirrors)	78.9"	78.9"	78.9"
C. Overall length			
5.5' box	_	217.8"	223.8"
6.5' box	211.2"	229.8"	235.8"
8' box	229.8"	248.4"	_
D. Overhang — Front	36.9"	36.9"	36.9"
E. Wheelbase			
5.5' box	_	132.5"	138.5"
6.5' box	126.0"	144.5"	150.5"
8' box	144.5"	163.0"	_
F. Overhang — Rear	48.4"	48.4"	48.4"
G. Angle of approach (SWB)	19.5°/24.0°	20.5°/27.0°	19.5°/25.0°
H. Ramp breakover angle (SWB)	20.1°/22.0°	18.9°/21.1°	17.7°/21.2°
Angle of departure (SWB)	23.3°/26.0°	23.1°/25.4°	22.4°/25.2°
J. Ground clearance (rear axle)	8.3"/8.7"	8.3"/8.6"	8.2"/8.1"
K. Loadfloor height (open tailgate to ground, empty)		20.01/25.41	
5.5' box	-	33.0"/35.1"	32.4"/34.8"
6.5' box	33.1"/35.6"	32.6"/34.9"	32.4"/34.8"
8' box	33.5"/35.9"	33.5"/35.4"	_
L. Cargo box height with moldings	22.3"	22.3"	22.3"
M. Cab length	124.9"	143.5"	149.3"
INTERIOR			
1st Row			
Head room	40.9"	40.9"	40.1"
Shoulder room	66.5"	66.5"	65.8"
Hip room	65.4"	65.8"	63.8"
Leg room	41.3"	41.3"	41.3"
2nd Row			
Head room	_	39.6"	39.6"
Shoulder room	_	66.7"	65.8"
Hip room	_	66.5"	63.1"
Leg room	_	32.7"	39.0"


SWB = Short Wheelbase

CARGO AREA	5.5' STYLESIDE BOX	6.5' STYLESIDE BOX	6.5' FLARESIDE BOX	8' STYLESIDE BOX
Volume (cu. ft.)	55.5	65.5	59.1	81.3
N. Length at floor	67.0"	78.8"	78.8"	97.4"
O. Width at wheelhouse	50.0"	50.0"	50.0"	50.0"
P. Maximum width inside box	65.2"	65.2"	59.3"	65.2"

INTERIORS

Full-Grain Black Leather

Castaño Leather



2007F-150

EXTERIORS



Oxford White



Pueblo Gold Metallic



Bright Red



Redfire Metallic



Forest Green Metallic



Dark Blue Pearl Metallic



Silver Metallic



Dark Shadow Grey Metallic



Dark Stone Metallic



Black



Dark Copper Metallic*



White Sand Tri-Coat Metallic**



Dark Amethyst Metallic

Ford uses clearcoat paint for beauty and protection. Colors shown are representative only. Not all colors are available on all models. See your clealer for actual paint/trim options. Vehicles shown with optional equipment. F-150 XLT SuperCrew 4x4 shown.
**King Ranch® only. **LARIAT only. †Harley-Davidson™ Package only.



New Vehicle Limited Warranty

We want your Ford F-150 ownership experience to be the best it can be. So under this warranty, your new vehicle comes with 3-year/36,000-mile Bumper-to-Bumper Coverage, 5-year/50,000-mile Safety Restraint Coverage, and 5-year/unlimited-mile Corrosion (Perforation) Coverage — all with no deductible. Please ask your Ford Dealer for a copy of this limited warranty.

For more assurance: There's now a 5-year/60,000-mile powertrain limited warranty that's fully transferable, has no deductible, and provides you with an additional 2 years or 24,000 miles of coverage — on select components, including the engine and transmission — beyond the standard 3-year/36,000-mile Bumper-to-Bumper Coverage. Plus, Roadside Assistance is extended to 5 years or 60,000 miles, so you have the security of knowing that help may be only a phone call away should you run out of fuel, lock yourself out of the vehicle, or need towing. Your Ford Dealer can provide complete details on all of these advantages.



Get the ride you want. Whether you plan to lease or finance, you'll find the choices that are right for you at Ford Credit. Ask your Ford Dealer for details, or check us out at **www.fordcredit.com**.

Get Ford Motor Company quality in your auto Ford Motor Company insurance. Our program offers industry-leading Insurance Services benefits and competitive rates. Call 1-877-367-3847, or visit us at www.fordvip.com for a no-obligation quote. Insurance offered by American Road Services Company (in CA, American Road Insurance Agency), a licensed agency and subsidiary of Ford Motor Company.



For a purchase or lease, the Ford **Extended Service Plan** (ESP) gives you "Peace-of-Mind" protection designed to cover key vehicle components and protect

you from the cost of unexpected repairs. Ask your dealer for an ESP, the only service contract backed exclusively by Ford and honored at all Ford Lincoln Mercury dealerships.