



2006 SPRINTER

STANDING TALL

What is Sprinter? It's your work week, your high mileage long haul companion and your most reliable partner on the job.

Check out the bold look and powerful performance of Dodge Sprinter.

- Interior and Exterior Features
- Color Options
- Dimensions and Capacities



SPRINTER FEATURES



POWER AND TORQUE

Turbocharging the 2.7-liter CDI engine delivers strong acceleration peaks near 4,000 rpm, giving you on-demand acceleration coupled with noteworthy fuel economy. The engine also generates 154 horsepower at 3,800 rpm and 243 lb-ft of torque at 1,600 to 2,400 rpm.

VERSATILITY THAT FITS YOUR BUSINESS



As the most versatile commercial van on the market, and in three distinctive models – Cargo Van, Passenger Van, and Chassis Cab – Sprinter offers multiple advantages: 118-, 140-, and 158-inch wheelbases, to support a wide array of platforms. Two roof heights, including the available 73-inch toof, to offer exceptional interior clearance.



MAINTENANCE INTERVALS

Nothing can match Sprinter's available ASSYST maintenance monitoring system. This technology is so refined, it can stretch the already impressive 10,000-mile standard oil-change interval up to an incredible 20,000 miles. And with Dodge's 3-year/36,000-mile basic limited warranty† and 5-year/100,000-mile diesel engine limited warranty‡, you can be confident that Sprinter will be there for the long haul.

t See your dealer for complete details and a copy of this 3/36 basic limited warranty. Excludes normal maintenance and wear items.

‡ See your dealer for a copy of this 5/100 diesel engine limited warranty on specified engine components

For more information, visit dodge.com/sprinter ©1995-2005 DaimlerChrysler. All Rights Reserved. For important information, go to dodge.com/universal/privacy.html

HIGH ROOF

Sprinter has an available high-roof option, providing a very comfortable 73 inches of walk-through height (nearly 20 inches more than the nearest competition). Accessibility to the interior is easy thanks to available rear



doors that open a full 270 degrees (the widest-opening doors in its class) on 140-inch and 158-inch wheelbase models—and stay open with magnets mounted to the exterior panels.

*Remember to properly secure all cargo.

TOWING/HAULING



Aside from towing up to 5,000 pounds when properly equipped, Sprinter has:

- Interior cubic volume of 473 cubic feet (Sprinter Cargo Van)
- Payload capacities of up to 4,824 pounds for Cargo Van and 3,893 pounds for Passenger Van

OIL CHANGE INTERVAL

Sprinter's common rail direct injection (CDI) turbodiesel engine is extremely efficient in many ways to save you money. The standard 10,000-mile oil change interval under normal driving conditions means Sprinter is not only easy on lubricants, it's easy on your wallet, too.




COLOR & WHEELS

AVAILABLE EXTERIOR COLORS



FABRIC & TRIM



A. Santos cloth in Gray, standard on all modelsB. Carat cloth in Gray, optional on Passenger Van

WHEELS



A. 15"x6" Steel Wheel. Standard on 118"-wheelbase 2500 models

16"x6" Steel Wheel. Standard on 140"- and 158"-wheel base 2500 models

- B. 16"x6" Aluminum Wheel. Available on 140"- and 158"wheelbase 2500 Cargo and Passenger Van models
- C. 15"x5" Steel Wheel. Standard on 3500 Cargo Van models (front only)

16"x6" Steel Wheel. Standard on 3500 Chassis Cab models (front only)

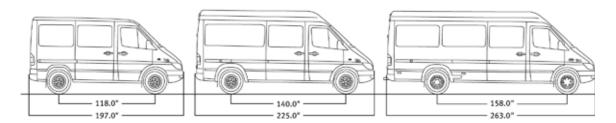
D. 15"x5" Steel Wheel. Standard on 3500 Cargo Van models (rear only)

16"x6" Steel Wheel. Standard on 3500 Chassis Cab models (rear only)

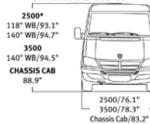


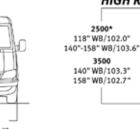
SPRINTER DIMENSIONS AND CAPACITIES

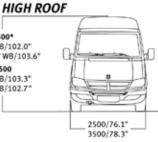
DIMENSIONS AND CAPACITIES



STANDARD ROOF







MODEL	CHASS	IS CAB	CARGO VAN												
MODEL	35	00			2500	3500									
ROOF VERSION	STANDA	RD ROOF	STANDA	RD ROOF		HIGH ROOF		STD ROOF	HIGH ROOF						
WHEELBASE	140"	158"	118"	140"	118"	140"	158"	140"	140"	158"					
CURB WEIGHT (LB)	4,424	4,535	4,600	4,935	4,648	4,990	5,242	5,166	5,221	5,459					
GVWR (LB)	10,200	10,200	8,550	8,550	8,550	8,550	8,550	9,990	9,990	9,990					
						DIMENSIO	NS OF LOAD	VOLUMES							
LENGTH (IN)	-	-	99	128.5	99	128.5	165.9	128.5	128.5	165.9					
WIDTH (IN)	-	-	68.3	68.3	68.3	68.3	68.3	68.3	68.3	68.3					
HEIGHT (IN)	-	-	64.2	64.2	73	73	73	64.2	73	73					
LOAD AREA (CU FT)	-	-	247	321	286	367	473	321	367	473					

3,902

3,560

3,308

4,824

4,769

4,531

3,615

MODEL	PASSENGER VAN 2500												
MODEL													
ROOF VERSION	STANDA	RD ROOF	HIGH ROOF										
WHEELBASE	118"	140"	118"	140"	158"								
CURB WEIGHT (LB)	4,657	4,999	4,706	5,058	5,305								
GVWR (LB)	8,550	8,550	8,550	8,550	8,550								
LENGTH (IN)	99	128.5	99	128.5	165.9								
WIDTH (IN)	68.3	68.3	68.3	68.3	68.3								
HEIGHT (IN)	64.2	64.2	73	73	73								
LOAD AREA (CU FT)	-	-	-	-	-								
MAXIMUM PAYLOAD (LB)	3,681	3,221	3,626	3,154	2,846								

3,950

For more information, visit dodge.com/sprinter ©1995-2005 DaimlerChrysler. All Rights Reserved. For important information, go to dodge.com/universal/privacy.html

MAXIMUM PAYLOAD (LB)



SPRINTER	ODEL	CHASSIS CAB CARGO VAN											PASSENGER VAN						
BUYER'S GUIDE		3500			2500 3500									2500					
R	oof Ision	STANDARD ROOF		STANDARD ROOF		н	IGH RO	OF	STD ROOF	HIGH ROOF		STANDARD ROOF		HIGH ROOF					
ENTERTAINMENT SYSTEMS	ELBASE	140"	158"	118"	140"	118"	140"	158"	140"	140"	158"	118"	140"	118"	140"	158"			
RADIO – AM/FM cassette		•	•	•	•	•	•	•	•	•	•	•	•	•	•	•			
- AM/FM CD player		0	0	0	0	0	0	0	0	0	0	0	0	0	0	0			
RADIO PREP GROUP — Includes 12V wiring for		0	0	0	0	0	0	0	0	0	0	0	0	0	0	0			
aftermarket head units and 2 speakers		-							-					-	-				
SPEAKERS — 2		•	•	•	•	•	•	•	•	•	•	•	•	•	•	•			
													0		0	0			
		•		•						-		•							
AIR CONDITIONING — With auto temp control ASHTRAY — Rear		•	•	•	•	•	•	•	•	•	•	•	•	•	•	•			
ASSIST HANDLE — Left rear (included with Cargo				0/0	O/P	0/0	0/0	0/P	0/0	0/0	0/P								
Groups I and III)				0/P	0/P	0/P	0/P	0/P	0/P	0/P	0/P								
 Right rear (included with Cargo Groups I and III) 				O/P	O/P	0/P	0/P	0/P	0/P	O/P	0/P								
 Right sliding door 												•	•	•	•	•			
BODY ELECTRICAL PREP		0	0																
CARGO PARTITION				0	0	0	0	0	0	0	0								
CARGO PARTITION PROVISIONS				0	0	0	0	0	0	0	0								
CARGO PARTITION WITH SLIDING DOOR — Includes delete passenger air bag and replaces passenger seat and seat riser with jumpseat						0	0	0		0	0								
CARGO PARTITION WITH SLIDING WINDOW				0	0	0	0	0	0	0	0								
CARGO PARTITION WITH WINDOW				0	0	0	0	0	0	0	0								
CARGO TIE-DOWN RAILS - N/A with left-side sliding	g			0	0	0	0	0	0	0	0								
door or washable cargo walls	-			0	0		0	0		0	0								
CELL PHONE PREP		0	0	0	0	0	0	0	0	0	0	0	0	0	0	0			
CUP HOLDERS — Instrument panel, center — Rear		•	•	•	•	•	•	•	•	•	•	•	•	•	•	•			
DELETE WOOD FLOOR				0	0	0	0	0	0	0	0	•	•	•	•	•			
FLOOR COVERING — Rubber, front		•	•	•	•	•	•	•	•	•	•	•	•	•	•	•			
- Rubber, rear		-	-	-	-	-	-	-	-	-	-	•	•	•	•	•			
GAUGE — Outside temperature		•	•	•	•	•	•	•	•	•	•	•	•	•	•	•			
HEATER REAR, AUXILIARY — Requires Auxiliary From Heating Group and rear insulation	t			0	0	0	0	0	0	0	0	0	0	0	0	0			
INSULATION — Front (requires rear wall trim on Chassis Cab)		0	0	0	0	0	0	0	0	0	0	0	0	0	0	0			
 Rear (requires Cargo Group I or Cargo Group III or 1st rear bench seat, 3-passenger) 				0	0	0	0	0	0	0	0	Р	Р	Р	Р	Р			
NO REAR SEAT PACKAGE				•	•	•	•	•	•	•	•								
NO REARVIEW MIRROR		•	•	•	•	•	•	•	•	•	•								
POWER OUTLET — 12V mounted in IP — 12V mounted on driver's seat base		•	•	•	•	•	•	•	•	•	•	•	•	•	•	•			
SPEED CONTROL		0	0	0	0	0	0	0	0	0	0	0	0	0	0	0			
TRIM — Rear wall		0	0	<u> </u>	<u> </u>		0					<u> </u>		0					
MECHANICAL		-																	
ALTERNATOR — 90-amp		•	•	•	•	•	•	•	•	•	•	•	•	•	•	•			
— 150-amp (included in Cooling Group)		0	0	0	0	0	0	0	0	0	0	0	O/P	0	O/P	O/P			
— 200-amp		0	0	0	0	0	0	0	0	0	0	0	0	0	0	0			
 — 115-amp (N/A with Cooling Group) 		0	0	0	0	0	0	0	0	0	0	0	0	0	0	0			
AUXILIARY BATTERY — N/A with Comfort Seating Group on Chassis Cab models		0	0	0	0	0	0	0	0	0	0	0	0	0	0	0			
AUXILIARY BELT DRIVE — N/A with Cooling Group		0	0	0	0	0	0	0	0	0	0	0	0	0	0	0			
AUXILIARY HEAT EXCHANGER — Requires Auxiliary Front Heating Group; N/A with left-side sliding door				0	о	о	о	о	0	0	о	о	о	о	0	0			
on Cargo Van		•	•	•	•	•	•	•	•	•	•	•	•	•	•	•			
AUXILIARY TRANSMISSION OIL COOLER AXLE RATIO — 3.72		•	•	•	•	•	•	•	•	•	•	•	•	•	•	•			
- 4.11		•	•	•	•	0	0	0	0	0	•	•	0	•	•	•			
<i>BATTERY</i> – 100-amp		•	•	•	•	•	•	•	•	•	•	•	•	•	•	•			
ENGINE — Premium 2.7L I-5 Turbo Diesel		•	•	•	•	•	•	•	•	•	•	•	•	•	•	•			
FUEL TANK — 26.4-gallon		•	•	•	•	•	•	•	•	•	•	•	•	•	•	•			
HIGH IDLE FUNCTION		0	0	0	0	0	0	0	0	0	0	0	0	0	0	0			

• = Included. P = Available within package noted in parentheses. O = Optional. N/A = Not available.



MODEL	CHASS	SIS CAB				CARG	O VAN				PASSENGER VAN						
mobil:	35	500			2500				3500		2500						
ROOF VERSION	STAN	DARD DOF		DARD DOF		IGH ROO	DF	STD ROOF	HIGH ROOF		STANDARD ROOF			IGH ROO)F		
MECHANICAL (continued) WHEELBASE	140"	158"	118"	140"	118"	140"	158"	140"	140"	158"	118"	140"	118"	140"	158''		
STABILIZER BAR — Front			•	•	•	•	•				•	•	•	•	•		
— Rear	•	•	•	•	•	•	•	•	•	•	•	•	•	•	•		
WIRING — Taillamp extension	0	0															
PACKAGES																	
ACCESSORY GROUP — Includes front-passenger assist handle and front reading/map lamp	0	0	0	0	0	0	0	0	0	0	0	0	0	0	0		
AUXILIARY FRONT HEATING GROUP — Includes front auxiliary heater with timer (requires front insulation)	0	0	0	0	0	0	0	0	0	0	0	0	0	0	0		
CARGO GROUP I — Includes washable cargo walls, left and right rear assist handles			0	0	0	0	0	0	0	0							
CARGO GROUP III — Includes half-laminated wood panels, left and right rear assist handles			0	0	0	0	0	0	0	0							
COMFORT SEATING GROUP — Includes luxury front bucket seats with manual lumbar adjustment	0	0	0	0	0	0	0	0	0	0							
COOLING GROUP — Includes 150-amp alternator and rear heavy-duty air conditioning												0		0	0		
MAINTENANCE GROUP — Includes ASSYST maintenance monitoring system, air filter restriction indicator, and low washer fluid warning lamp	0	0	0	0	0	0	0	0	0	0	0	0	0	0	0		
POWER CONVENIENCE GROUP — Includes remote keyless entry, power heated mirrors, power door locks and power windows	0	0	0	0	0	0	0	0	0	0	0	о	0	0	0		
TRAILER TOW GROUP — Includes wiring harness and 5,000-lb hitch receiver	0	0	0	0	0	0	0	0	0	0	0	0	0	0	0		
WINDOW GROUP I — Includes rearview mirror, rear door windows with defroster			0	0	0	0	0	0	0	0							
WINDOW GROUP II — Includes rearview mirror, rear door windows with defroster and right-side sliding door fixed window			0	0	0	0	0	0	0	0							
WINDOW GROUP III — Includes rearview mirror, rear door windows with defroster, right-side sliding door fixed window, and left-side front fixed window			0	0	0	0	0	0	0	0							
WINDOW GROUP IV — Includes rearview mirror, rear door windows with defroster, right-side sliding door fixed window, left-side front fixed window, and center left- and right-side fixed windows (158"- WB models include rear left- and right-side fixed windows)			0	0	0	0	0	0	0	0							
SAFETY AND SECURITY																	
AIR BAGS ⁽ⁱ⁾ — Driver/Front Passenger	•	•	•	•	•	•	•	•	•	•	•	•	•	•	•		
BRACKET — Warning triangle	•	•	•	•	•	•	•	•	•	•	•	•	•	•	•		
BRAKES — 4-wheel disc antilock	•	•	•	•	•	•	•	•	•	•	•	•	•	•	•		
DAYTIME RUNNING LAMPS — Headlamps	0	0	0	0	0	0	0	0	0	0	0	0	0	0	0		
DELETE FIRE EXTINGUISHER	0	0	0	0	0	0	0	0	0	0	0	0	0	0	0		
DELETE WARNING TRIANGLE BRACKET	0	0	0	0	0	0	0	0	0	0	0	0	0	0	0		
ELECTRONIC STABILITY PROGRAM ⁽²⁾			•	•	•	•	•				•	•	•	•	•		
FIRE EXTINGUISHER PREP	•	•	•	•	•	•	•	•	•	•	•	•	•	•	•		
KEYS — 2 additional	0	0	0	0	0	0	0	0	0	0	0	0	0	0	0		
PARKSENSE [™] REAR PARK ASSIST SYSTEM — N/A with Trailer Tow Group			0	0	0	0	0	0	0	0	0	0	0	0	0		
TOOL KIT	•	•	•	•	•	•	•	•	•	•	•	•	•	•	•		
TOP SPEED LIMITATION (74-mph)	0	0	0	0	0	0	0	0	0	0	0	0	0	0	0		
TRACTION CONTROL	•	•	•	•	•	•	•	•	•	•	•	•	•	•	•		
SEATING AND TRIM																	
ARMREST — Driver's and front-passenger seats	•	•	•	•	•	•	•	•	•	•	•	•	•	•	•		
— Right and left, rear	-					-					0	0	0	0	0		
HEAD RESTRAINT — Driver and all passengers	•	•	•	•	•	•	•	•	•	•	•	•	•	•	•		
SEAT — 1st rear bench, 3-passenger (Crew Van Option for 2500 Cargo Van models includes Passenger Van floor, half-fiberboard cargo panels, paneling under roof and on window pillars;			0	0	0	0	0				•	•	•	•	•		
requires Window Group IV)												•		•	•		
— 2nd rear bench, 2-passenger												•		•	•		



MODEL	CHAS	SIS CAB				CARG		PASSENGER VAN										
MODEL	3	500		2500 3500									2500					
ROOF VERSIOI		IDARD DOF		DARD DOF	н	IGH RO	OF	STD ROOF	HIGH	HIGH ROOF		IDARD DOF	Н	IGH RO	OF			
SEATING AND TRIM (continued)	SE 140"	158"	118"	140"	118"	140"	158"	140"	140"	158''	118"	140"	118"	140"	158''			
— 2nd rear bench, 3-passenger											•		•					
 — 3rd rear bench, 3-passenger 								1				•		•	•			
- Heated, driver's	0	0	0	0	0	0	0	0	0	0	0	0	0	0	0			
 Heated, passenger (requires heated driver's seat) 	0	0	0	0	0	0	0	0	0	0	0	0	0	0	0			
 Luxury bucket, driver's and front passenger (included with Comfort Seating Group) 	O/P	O/P	O/P	O/P	O/P	O/P	0/P	O/P	0/P	O/P	Р	Р	Р	Р	Р			
SEATING — 8-passenger											•		•		1			
— 10-passenger							1	1			1	•		•	•			
SEATS — Cloth buckets/reclining front	•	•	•	•	•	•	•	•	•	•	•	•	•	•	•			
STORAGE BIN — Front passenger seat	•	•	•	•	•	•	•	•	•	•	•	•	•	•	•			
EXTERIOR FEATURES																		
BRACKET — Mirror, vehicle width up to 90.5"	0	0																
 Mirror, vehicle width up to 94.5" 	0	0																
DEFROSTER — Rear window (included with Window Groups I, II, III, IV; must have rear door windows)			Р	Р	Р	Р	Р	Р	Р	Р	•	•	•	•	•			
DELETE END OF FRAME CROSSMEMBER	0	0																
DELETE RIGHT SLIDING DOOR			0	0	0	0	0	0	0	0								
DELETE TAILLAMPS	0	0																
DOOR — Left sliding			0	0	0	0	0	0	0	0								
— Right sliding			•	•	•	•	•	•	•	•	•	•	•	•	•			
— Rear hinged			•		•						•		•					
 Rear hinged (270-degree opening) 				•		•	•	•	•	•		•		•	•			
EXHAUST PIPE — Rear extension	•	•	•	•	•	•	•	•	•	•	•	•	•	•	•			
FASCIA — Front, gray	•	•	•	•	•	•	•	•	•	•	•	•	•	•	•			
- Front, chrome trim	0	0	0	0	0	0	0	0	0	0	0	0	0	0	0			
— Rear, gray	_		•	•	•	•	•	•	•	•	•	•	•	•	•			
— Rear, gray w/step pad FOG LAMPS	0	0	0	0	0	0	0	0	0	0 0	0	0 0	0	0	0			
HEADLAMP WASHER — High-pressure (requires	0	0	0	0	0	0	0	0	0	0	0	0	0	0	0			
Maintenance Group)									-									
HEADLAMPS — Halogen	•	•	•	•	•	•	•	•	•	•	•	•	•	•	•			
LAMP — Center high-mounted stoplight			•	•	•	•	•	•	•	•	•	•	•	•	•			
— Third brake prep	0	0																
— Front dome — Rear dome	•	•	•	•	•	•	•	•	•	•	•	•	•	•	•			
<i>LAMPS</i> – Cargo compartment, sides	_		•	•	•	•	•	•	•	•	•	•	•	•	•			
- Side marker prep	0	0	-	•	•	•	•	-	•	-								
— Turn signal fender extension	0	0																
MIRRORS — Rearview (included with rear wall		-	_	_	-	_	_	-	-	-								
window and Window Groups I, II, III, IV)	P	P	Р	Р	P	P	Р	P	Р	Р	•	•	•	•	•			
— Manual	•	•	•	•	•	•	•	•	•	•	1							
— Power, heated											•	•	•	•	•			
 Additional parabolic, right and left (N/A with mirror brackets) 	0	0	0	0	0	0	0	0	0	0	0	0	0	0	0			
MUD FLAPS — Front	•	•	•	•	•	•	•	•	•	•	•	•	•	•	•			
– Rear	-		•	•	•	•	•	•	•	•	•	•	•	•	•			
NO RIGHT SLIDING DOOR	•	•	1															
SPARE TIRE — Full-size steel wheel	•	•	•	•	•	•	•	•	•	•	•	•	•	•	•			
STEP — Wide metal, rear				0		0	0											
SUNROOF — Manual, tilting	0	0	0	0				0			0	0						
TIRE — Spare, temporary mounting	•	0																
TIRE CARRIER — Underslung		•	•	•	•	•	•	•	•	•	•	•	•	•	•			
TIRES — 225/70R15 BSW all-season			•		•			<u> </u>			•		•					
- 195/70R15 BSW all-season	_							•	•	•								
- 225/75R16 BSW all-season <i>TOW HOOK</i> - Rear (N/A with Trailer Tow Group)	•	•	0	•	0	•	•	0	0	0	0	•	0	•	•			



MODEL	CHASS	SIS CAB				CARG	PASSENGER VAN									
	35	500			2500				3500		2500					
ROOF VERSION		STANDARD ROOF		DARD IOF	HIGH ROOF			STD ROOF HIGH ROOF				DARD OF	н	lIGH ROOF		
SEATING AND TRIM (continued)	SE 140"	158"	118"	140"	118"	140"	158"	140"	140"	158"	118"	140"	118"	140"	158"	
WHEELS — 15"x5" steel								•	•	•						
<u> </u>			•		•						•		•			
— 16"x6" steel	•	•		•		•	•					•		•	•	
— 16"x6" aluminum	_			0		0	0					0		0	0	
— Dual rear	•	•						•	•	•						
— Paintable	0	0		0		0	0	0	0	0		0		0	0	
— Steel, Arctic White	0	0		0		0	0									
WINDOWS — Front left-side, sliding (N/A with sunscreen glass)											0	0	0	0	0	
 Front right-side, sliding (N/A with sunscreen glass) 											0	0	0	0	0	
— Rear wall	0	0														
 Fixed in roof (N/A with 1st rear bench, 3- passenger) 			0	0	0	0	0	0	0	0						
WINDSHIELD — Insulating with band filter	•	•	•	•	•	•	•	•	•	•	•	•	•	•	•	
 Heated with rain sensor (must have 150- or 200-amp alternator) 	0	0	0	0	0	0	0	0	0	0	0	0	0	0	0	

• = Included. P = Available within package noted in parentheses. O = Optional. N/A = Not available.

⁽¹⁾Always use seat belts. Sprinter Cargo Van and Chassis Cab are equipped only with front seats and should not be used to carry children 12 and under. The rear seat must be used for children 12 and under on Sprinter Passenger Van. ⁽²⁾No system, no matter how sophisticated, can repeal the laws of physics or overcome careless driving actions. Performance is limited by available traction, which snow, ice and other conditions can affect. When the ESP warning lamp in the speedometer flashes, the driver needs to use less throttle and adapt speed and driving behavior to prevailing road conditions. Always drive carefully, consistent with conditions. Please always wear your seat belt. Always check entire surroundings before backing up.