HOW TO NAVIGATE

TO TURN THE PAGES

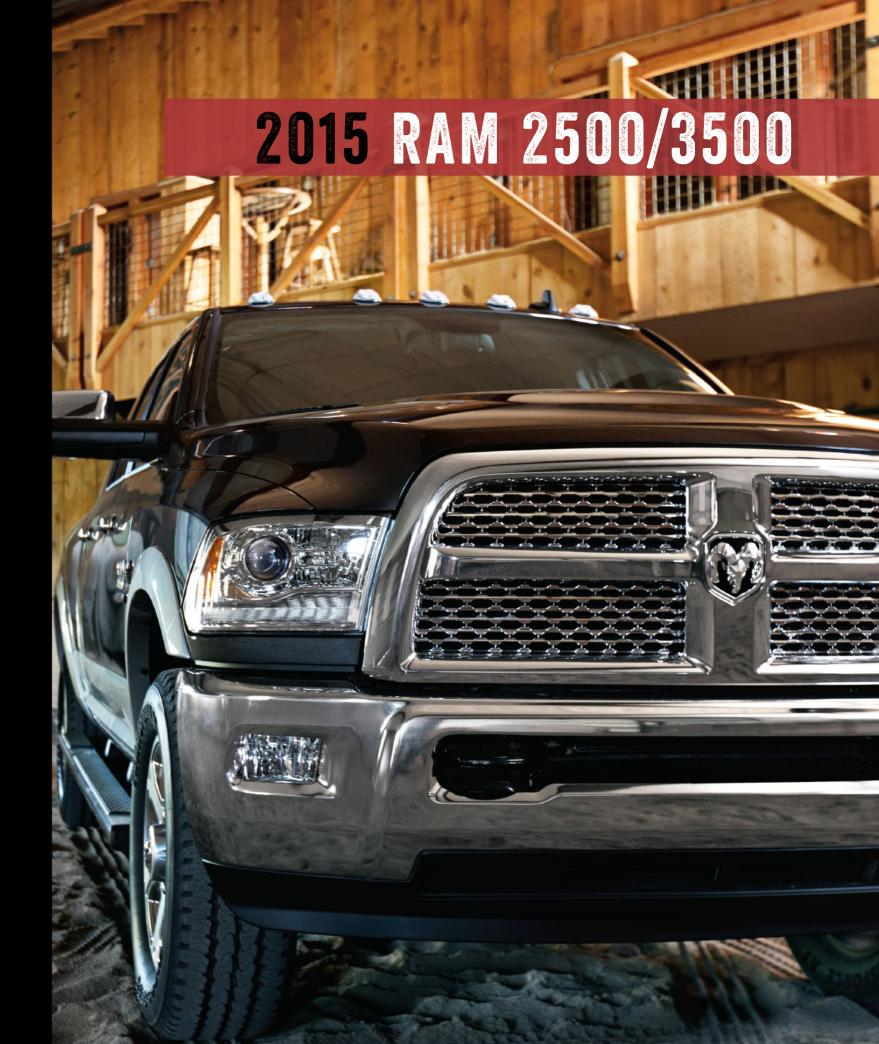
Touch/Click the arrows on either side of the brochure

TABLE OF CONTENTS

Touch/Click the Table of Contents button in the top navigation bar of the screen to advance to specific areas of interest

VIDEO COMPONENTS

To play video embedded within the brochure a live internet connection is required







BEST-IN-CLASS 2015





towing mirrors make your Ram Heavy Duty a command and



models feature a full-color high-res screen with dozens of graphic displays for virtually



only Ram Heavy Duty[1] offers an



Gooseneck Hitch from Mopar®



Mopar features sliding rails and



optimal power and torque unde all grades, climates and load/

E

6.7L CUMMINS TURBO DIESEL MONSTER TORQUE 385 HP/865 LB-FT OF TORQUE





AVAILABLE FOR RAM 2500/3500. There's one diesel engine designed to play a pivotal role in the heavy-duty world: the Cummins Turbo Diesel. Virtually indestructible in design, the 6.7L Cummins Turbo Diesel is engineered to the tolerances, quality and durability to power semiclass big rigs. As the available diesel engine for Ram 2500 and 3500 Heavy Duty, the Cummins for 2015 is calibrated specifically for ideal job-rated use and optimal transmission output. The results give Ram Heavy Duty 3500 models awesome torque—and give you uncompromising strength for towing and hauling.

- + Best-in-class[1] diesel towing for Ram 3500 is part of the Cummins legacy. With the available Cummins High Output Turbo, you can take advantage of that best-in-class[1] 865 lb-ft of torque and 385 horsepower, with towing rated at 30,000 lb. (All towing figures apply to trucks that have been properly equipped.)
- + Incredible torque for Ram 2500 comes from the available Cummins rated at 370 hp and 800 lb-ft, mated to the proven 68RFE 6-speed automatic; this beefed-up powertrain configuration is also available for 2015 Ram 3500 models.

TRANSMISSIONS: Meet components designed to manage awesome levels of torque over decades of use. Packaged with the 350 hp/660 lb-ft Cummins is the class-exclusive^[1] G56 6-speed manual; available for the 370/800 Cummins is the 68RFE automatic. For the Cummins High Output Turbo Diesel and its best-in-class^[1] 865 lb-ft of available torque, the AISIN® Heavy-Duty 6-speed automatic transmission ably steps up to the task.

This leader in Turbo Diesel technology offers three distinctive power outputs for 2015 Ram Heavy Duty. All feature a next-generation Diesel Exhaust Fluid (DEF) System, a super-efficient Diesel Cooling System with 11-blade fan and a class-exclusive^[1] "smart" diesel exhaust brake. Output culminates in that best-in-class^[1] available torque of 865 lb-ft that the Cummins High Output churns out in Ram 3500 models.

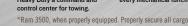
Cummins + Ram Heavy Duty. It's a working combination that's now in excess of two million applications—the ever-growing figure that sums up the enduring quality of this working partnership.

- + The class-exclusive[1] G56 6-speed
- manual transmission is packaged with the 350 hp/660 lb-ft Cummins Turbo Diesel. The 6-speed manual offers exceptional control when towing and hauling, and its availability for Ram 2500/3500 clearly separates Ram Heavy Duty from the contenders.
- + Best-in-class[1] diesel oil change intervals up to 15,000 miles seriously reduce downtime and costs of regular maintenance.

The Cummins Dual Radiator System produces more efficient operation, lessening heat by some 25% over the previous design.



The AISIN Heavy-Duty 6-speed automatic is packaged with the available Cummins High Output Turbo Diesel. AISIN advantages include a sophisticated Transmission Control Module which momentarily turns off the exhaust brake (on the Cummins), and a ramped-up Tow/Haul Mode with a more aggressive downshift schedule to meet industrial-grade hauling demands.



SUPENION POWER

5.7L HEMI° V8 LEGENDARY POWER 383 HP/400 LB-FT OF TORQUE

gas powerhouse ranks as an ideal example of technical proficiency. The core engineering idea behind the hemispherical engine head is to achieve maximum power, and over its lifetime the many utilizations of the hemispherical head have included WWII-era prototype aircraft and even various tank applications. With world respect attained with its use during the distinctively American Muscle Car Era, there's little wonder why it's the standard engine for 2015 Ram Heavy Duty SRW models.

- Competitive fuel efficiency, accompanied by performance and capability measured in tens of thousands of miles. When compared to other V8 engines in the class, the 5.7-liter HEMI V8 in singlerear-wheel Ram Heavy Duty models delivers impressive fuel efficiency and incredible standard power and torque.
- The incorporation of iDFSO (interactive Deceleration Fuel Shut-Off) adds to the fuel-efficient performance of the 5.7L HEMI V8. iDFSO turns off the flow of fuel during deceleration, with no noticeable change in engine performance—a real-world and bottom-line advantage to this powerhouse.

THE TRANSMISSION OF CHOICE: In Ram Heavy Duty, the 5.7-liter HEMI V8 is partnered with the 66RFE 6-speed automatic, a powertrain that exceeds typical demands for anticipated towing and hauling. 66RFE advantages include driver-adaptive shifting, three multiple clutch packs, dual filters on a dual-stage pump and an independent lubrication cooler that delivers ample pressures under all loads and driving conditions.

In the Ram Heavy Duty 2500/3500, the 5.7L HEMI V8 delivers every pound-foot of torque you need for trailering and hauling, and boosts your confidence levels with serious performance and unexpected V8 fuel efficiency. By incorporating technologies like Variable Valve Timing (VVT), fuel-saving measures like iDFSO, and then mating it all to the long-proven 66RFE 6-speed automatic, you're putting the 5.7-liter HEMI V8 legacy to work: this is outstanding performance melded with fuel-sipping operation.

RAM TOUGH TRANSFER CASES

The two transfer cases employed by Ram Heavy Duty 2500/3500 are exactly what you need for ultra-4x4 capability. The BorgWarner BW 44–46 transfer case features responsive electronic shift-on-the-fly engineering, with three operating ranges, plus Neutral.

The manually activated BW 44–47 transfer case features three operating ranges, plus Neutral. Both of these impressive units offer a low-range reduction ratio of 2.64:1—an ideal ratio when off road in a slow rock-climbing situation, or when using your Ram 4x4 on challenging terrain or steep grades. You need capability and performance that exceeds the need, and Ram Heavy Duty pickups are designed to excel.

6.4L HEMI® V8 AWESOME GAPABILITY 410 HP/429 LB-FT OF TORQUE





AVAILABLE FOR RAM 2500/3500. Take the hemispherical combustion chamber assets of the 5.7-liter HEMI V8, increase the cylinder bore and stroke for greater displacement, and employ advancements like Variable Valve Timing (VVT) and Fuel Saver Technology to help achieve the most power and efficiency possible. The results deliver an available engine for Ram Heavy Duty that puts others to shame: the 6.4-liter HEMI V8, an engine to give 2015 Ram Heavy Duty 2500/3500 pickups a raft of commercial-grade and best-in-class attributes to back you on every job.

- Best-in-class^[1] gas horsepower from the 6.4-liter HEMI V8: 410 working horses give you the ideal gas engine for acceleration and highway merging and cruising, even under the heaviest loads.
- Fuel-efficient performance is engineered into the electro-mechanical heart of the 6.4-liter HEMI V8. Operating with seamless precision, our MDS/Fuel Saver Technology helps save fuel with no compromise or noticeable changes in engine operation.
- The cooled Exhaust Gas Recirculation (EGR) System is one of the first of its kind for a gas engine; common to diesel engines, the EGR System is designed to enhance fuel efficiency in heavy-load and uphill towing situations.
- + Fuel Saver Technology plays a significant role in fuel-efficient performance. While cruising at highway speeds, the engine automatically (and imperceptibly) shuts off four of the eight cylinders, letting you maintain speeds with the efficiency of four-cylinder operation.

Our engineers looked at the truly big picture—in short, every heavyduty assignment you could imagine—and then incorporated the 6.4-liter HEMI V8 into this powertrain lineup. What you get is a 2015 Ram 2500/3500 that delivers clout where clout is needed. The engines described here reflect the most comprehensive lineup in our history, and the 6.4-liter HEMI V8 stands out with stunning best-in-class features.

Trucks of this power and quality don't back down. Only the Ram Heavy Duty powertrains deliver these levels of horsepower and torque.

- Matching that class-distinctive best-in-class^[1] gas horsepower is best-in-class^[1] gas torque; the 6.4-liter HEMI V8 torque levels are rated at a super-competent 429 lb-ft@ 4,000 rpm.
- + Best-in-class^[1] gas towing rides handin-hand with best-in-class^[1] gas power. Ram 2500 models with the 6.4L HEMI V8 offer phenomenal towing—up to I6,300 lb, and up to I6,520 lb on Ram 3500 DRW models. (All towing figures apply to properly equipped trucks.)
- + Best-in-class^[1] payload rounds it out. The available 6.4-liter HEMI V8 in Ram 3500 delivers an impressive payload rating of 7,390 lb when properly equipped. This is pure capability at your service.
- The 6.4-liter HEMI V8 offers one further Ram application of advanced technology. Individual Cylinder Fuel Control is a diagnostic monitoring system that enables air/fuel refinements and ensures ideal mixtures for each individual cylinder.

THE TRANSMISSION: Like its smaller displacement brother, the 6.4-liter HEMI V8 is mated to the long-proven 66RFE 6-speed automatic. This component delivers heavy-duty levels of capability for towing and hauling. Count on driver-adaptive shifting, three multiple clutch packs, dual filters on a dual-stage pump and an independent lubrication cooler to ensure ample pressures—and peace of mind—under all driving situations and towing/hauling conditions.

2500/3500 TOWING CAPABILITY

2500 TOWING SPECS				2500 — SAE J2807 STANDARD COMPLIANT									
Maximui	n loaded trailer weight (when p	roperly equi	ipped)	Re	gular Cab		Crev		Mega Cab [®]				
				8' BOX		6'4" BOX			8' BOX	6'4" BOX			
	Engine	Axle Ratio	GCWR	4x2	4x4	4x2	4x4	4x2	4x4	4x2	4x4		
	5.7L HEMI® V8 CNG/ 66RFE 6-speed	3.73	15,000						6,940				
E	5.7L HEMI V8/ 66RFE 6-speed	3.73	18,300	11,870	11,500	11,510	11,200	11,360	11,020	11,040	10,770		
smissi		4.10	20,300	13,870	13,500	13,510	13,200	13,360	13,010	13,040	12,770		
Trans		3.73	19,800	13,300	12,930	12,940	12,610	12,810	12,440	12,480	12,230		
Automatic Transmission	6.4L HEMI V8/ 66RFE 6-speed	4.10	17,500				10,000						
Aut		4.10	22,800	16,300	15,930	15,940	15,610	15,810	15,440	15,480	15,230		
	6.7L Cummins® Turbo Diesel I-6/ 68RFE 6-speed	3.42	25,300*	17,970	17,520	17,510	17,180	17,360	17,020	17,170	15,190		
M	6.7L Cummins Turbo Diesel I-6/ G56 6-speed	3.42	24,300*	16,900	16,440	16,450	16,120	16,290	15,940	16,100	14,520		

35	OO TOWIN	G SP	FCS					3500 –	SAE J	2807 ST	TANDAF	RD COM	PLIANT	•			
	um loaded trailer weight (whe				Regu	lar Cab				Crev	w Cab			Mega Cab [®]			
				8' BOX 8' BOX DRW		6'4" BOX		8′	8' BOX		8' BOX DRW		6'4" BOX		OX DRW		
	Engine	Axle Ratio	GCWR	4x2	4x4	4x2	4x4	4x2	4x4	4x2	4x4	4x2	4x4	4x2	4x4	4x2	4x4
	5.7L HEMI [®] V8/	3.73	18,400	11,910	11,560			11,520	11,200	11,410	11,020			11,270	10,990		
	66RFE 6-speed	4.10	20,400	13,910	13,560			13,520	13,200	13,410	13,020			13,270	12,990		
		3.73	19,900	13,370	12,970	13,020	12,640	12,970	12,640	12,830	12,470	12,450	12,100	12,710	12,400	12,210	12,020
	6.4L HEMI V8/ 66RFE 6-speed	4.10	22,900	16,370	15,970			15,970	15,640	15,830	15,470			15,710	15,400		
ion		4.10	23,400			16,520	16,140					15,950	15,600			15,710	15,520
Automatic Transmission		3.42	25,300	17,910	17,560	17,550	17,180	17,490	17,200	17,360	17,010	17,000	16,660	17,160	16,800	16,770	16,460
ic Traı	6.7L Cummins® Turbo Diesel I-6/ 68RFE 6-speed	3.73	27,300			19,550	19,180					19,000	18,660			18,770	18,460
fomat	Com L C specu	4.10	30,300			22,550	22,180					22,000	21,660			21,770	21,460
Ψ		3.42	25,300	17,770	17,420			17,350	17,050	17,210	16,860			17,020	16,660		
	6.7L Cummins	3.42	29,300			21,410	21,030					20,860	20,510			20,620	20,320
	High Output Turbo Diesel I-6/	3.73	32,300			24,410	24,030					23,860	23,510			23,620	23,320
	AISIN® 6-speed	4.10	37,800				29,530					29,360	29,010			29,120	28,820
		4.10	37,900			30,000											
¥.	6.7L Cummins Turbo Diesel I-6/	3.42	24,300	16,870	16,520	16,510	16,130	16,450	16,160	16,320	15,960	15,960	15,610	16,120	15,760	15,720	15,420
2	G56 6-speed	3.73	26,300			18,510	18,130					17,960	17,610			17,720	17,420

MT = Manual Transmission | DRW = Dual Rear Wheel | Weights given in lb. | Numbers in Black boxes reflect max ratings.

1. Weights are estimated values rounded to the nearest 10 lb.

2. Trailer Weight Rating and Tow Vehicle Trailering Weight are calculated as specified in SAE J2807.
Passenger Weight = 300 lb
Options Weight = 300 lb
Options Weight = 100 lb
Trailering Equipment Weight: 5 lb for conventional hitch, 70 lb for gooseneck and 250 lb for 5th-wheel.
Box Off Body Completion Weight = 80 lb per foot from end of cab to end of frame.

3. Payload and Trailer Weight Rating are mutually exclusive.

4. GAWRs, GVWRs and GCWRs should never be exceeded.

5. The recommended tongue weight for a conventional hitch is 10 percent of the gross trailer weight. The maximum tongue weight for Class V (receiver hitch) is limited to 1,800 lb.

6. For gooseneck and 5th-wheel trailers, the tongue weight should never exceed any of the manufacturer recommendations including but not limited to payload and GAWR.

7. A 5th-wheel or gooseneck hitch is required for trailers over 18,000 lb, a gooseneck hitch is required for trailers over 25,000 lb.

*2500 Regular Cab and Crew Cab vehicles with diesel engine and 17" wheels have GCWR of 23,000 lb for conventional trailers only.

2500/3500 PAYLOAD CAPABILITY

250	2500 DAVIOAD CDECC			2500									
	2500 PAYLOAD SPECS		Regul	ar Cab		Crev	Mega Cab [®]						
Maximum pa	yload capacities (when prop	8' B0X		6'4" BOX		8′1	вох	6'4" BOX					
	Engine	GVWR	4x2	4x4	4x2	4x4	4x2	4x4	4x2	4x4			
ssion	5.7L HEMI® V8 CNG/66RFE 6-speed	9,000						1,410					
Transmission	5.7L HEMI V8/ 66RFE 6-speed	9,000	3,040	2,670	2,680	2,370	2,530	2,190	2,210	1,950			
i T	6.4L HEMI V8/	8,510				1,480							
mat	66RFE 6-speed	10,000	3,970	3,600	3,610	3,280	3,480	3,110	3,160	2,900			
Automatic	6.7L Cummins® Turbo Diesel I-6/ 68RFE 6-speed	10,000	3,170	2,700	2,690	2,360	2,530	2,190	2,340	1,990			
¥.	6.7L Cummins Turbo Diesel I-6/ G56 6-speed	10,000	3,070	2,610	2,630	2,290	2,470	2,120	2,280	1,930			

PAYLOAD	CDECC							35	00						
			Regul	ar Cab				Crev	v Cab				Meg	a Cab [©]	
ad capacities (when prope	ny equippeu)	8′ E	BOX	8' BO	X DRW	6'4"	вох	8′1	30X	8' BO	CDRW	6'4"	вох	6'4" B	OX DRV
Engine	GVWR	4x2	4x4	4x2	4x4	4x2	4x4	4x2	4x4	4x2	4x4	4x2	4x4	4x2	4
	10,100	4,080													
	10,300		3,930												
5.7L HEMI® V8/	10,500					4,090									
66RFE 6-speed	10,700						3,970								
	11,000							4,480				4,340			
	11,300								4,390				4,360		
	10,200	4,140													
	10,400		3,940												
	10,500					4,040									
	10,800						4,010								
	11,100							4,500							
6.4L HEMI V8/	11,200											4,480			
66RFE 6-speed	11,400								4,440				4,370		
	13,300			6,890	6,510					6,320	5,970			6,080	5
	13,700			7,240	6,910										
	13,800			7,390											
	13,900													6,680	
	14,000									7,020	6,670				6
	11,100	4,180													
T	11,500		4,230			4,160									
6.7L Cummins® Turbo Diesel I-6/ 68RFE 6-speed	11,600											3,930			
	11,700						4,070								
	12,000							4,530							
	12,300							,	4,480						
	12,400								,				4,270		
	14,000			6,720	6,350					6,170	5,830			5,940	5
	11,100	4,040												,	
	11,500		4,090			4,020									
	11,600		,			,-						3,790			
6.7L Cummins High Output	11,700						3,920					_			
Turbo Diesel I-6/	12,000						,	4,380							
AISIN® 6-speed	12,300								4,330						
	12,400								,,,,,,				4,130		
	14,000			6,580	6,200					6,030	5,680		,	5,790	5
	11,100	4,140		.,	-,					.,	.,			.,	T
	11,500	-,	4,190			4,120									
	11,600		,,			-,						3,890			
6.7L Cummins	11,700						4,030					5,555			
Turbo Diesel I-6/ G56 6-speed	12,000						.,550	4,490							
- add o speed	12,300							.,	4,430						\vdash
	12,400								., 100				4,230		\vdash
	14.000			6,680	6,300					6,130	5,780		7,200	5,890	5

- MT = Manual Transmission | DRW = Dual Rear Wheel | Weights given in lb. | Numbers in Black boxes reflect max ratings.

 1. Weights are estimated values rounded to the nearest 10 lb.

 2. Payload = GVWR Base Weight.

 3. Payload and Trailer Weight Rating are mutually exclusive.

 4. GAWRs, GVWRs and GCWRs should never be exceeded.

 5. 3500 Regular Cab, 4x2, 6.4L with 4.10 axle ratio GVWR of 13,800 lb applies to Tradesman package only. All other price classes for this configuration (Reg Cab, 4x2, 6.4L with 4.10 axle ratio), GVWR is 13,700 lb.






UNGUMPRUMISING SUPPURT AT EVERY TURN.

THE STANDARD 3500 DRW HOTCHKISS LEAF SPRING **REAR SUSPENSION**

The demands put on the 3500 weight class compel unrelenting capability. Shown here is the Ram 3500 Dually model, with its standard Hotchkiss leaf spring rear suspension ably meeting every requirement for payload and occupant comfort.



All Ram 2500/3500 models feature as standard equipment the unique three-link front suspension. As well as incorporating the three-link front suspension technology, we also integrated a large stabilizer bar to ensure the roll stiffness required by the high GVW ratings of Ram Heavy Duty. Those numbers are impressive, reaching up to 10,000 lb for Ram 2500 and up to 14,000 lb for Ram 3500 models.

Both Ram 2500 and 3500 use 50 ksi steel, with eight tough crossmembers all contributing to robust towing and hauling. The front and rear sections are produced through hydroforming, a process that ensures durable strength and mass efficiencies. Rail contours are ideally placed for the suspension components and ancillary mounts.

Whether used for business or pleasure, a Ram Heavy Duty gives you the means to master the toughest tasks. This frame strength measures up with the resilient stiffness that gives you no-nonsense towing with notable structural integrity to ensure occupant comfort when hauling big payloads. The 2015 Ram Heavy Duty high-strength steel frames mean you're riding on the solidity of 50 ksi steel. This chassis enables Ram tough capability, especially when towing and hauling—the very purpose of a Ram Heavy Duty.

The Ram Heavy Duty frame is engineered to be tougher, stronger and larger than the previous generation with eight tough crossmembers. Wide rails and a front rail extension of two inches enabled front suspension springs to be positioned slightly outboard, generating more roll stiffness to improve the ride.

The proven ladder frame also features a large front suspension crossmember with hydroformed front and rear sections and roll-formed center rail sections in a smart, outwardly curved position to improve rear spring and shock placement.

RAM 3500 CAPABILITY: BEST-IN-CLASS" TOWING, PAYLOAD AND GCWR.

MAX PAYLOAD* 7.390 LB

Shared Ram 2500/3500 technology also embraces the front axle disconnect, which automatically disengages the front drive axle when reengaging the rear-wheel-drive mode on 4WD models. Our front axle disconnect design was purposeful from the get-go, helping reduce parasitic losses which in turn helps improve fuel efficiency.

RAM 2500 CAPABILITY: BEST-IN-CLASS" TOWING AND GCWR SAYS IT ALL.

The 2015 Ram 2500 Heavy Duty: three-link front suspension for the front axle; electronic 4x4 front axle disconnect; fully integrated rear structural crossmember; results: an outstanding combination of ride, handling and capability.

MAX PAYLOAD* 3.970 LB MAX GVWR

10.000 LB

MAX TOWING* MAX GCWR



CLASS-EXCLUSIVE! RAM 2500

character; these pickups let you scoff at a lifetime at hard labor.

THE STANDARD FIVE-LINK COIL SPRING REAR SUSPENSION





CLASS-EXCLUSIVE! RAM 2500

THE AVAILABLE AUTO-LEVEL REAR AIR SUSPENSION SYSTEM



THE AVAILABLE AUTO-LEVEL REAR AIR SUSPENSION SYSTEM FOR RAM 2500 took its engineering cues from the

needs specific to the higher GVWRs and GCWRs of the 2500 class. The two modes include:

available Ram I500 Active-Level™ Four-Corner Air Suspension System. This Ram Heavy Duty adaptation addresses

IT STANDS APART AS THE FIRST-OF-ITS-KIND REAR SUSPENSION FOR A HEAVY-DUTY. and it's the standard for all Ram 2500 models. The class-exclusive $^{\left[0\right] }$ five-link coil spring rear suspension features unique multirate coil springs and heavy-duty fixeddisplacement twin-tube shock absorbers; both are placed in an outboard position

that optimizes performance and minimizes noise/vibration. Inside the structure, a huge II.5-inch solid rear axle translates into exceptional handling, especially when carrying heavy loads.

NORMAL LOAD-LEVELING MODE provides a level load profile by monitoring ride heights on both sides of the vehicle and creating

a slight positive rake angle.

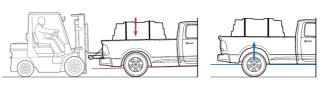
ALTERNATE RIDE HEIGHT MODE lowers the rear suspension by about an inch, keeping an even alignment between the hitch and trailer tongue for a level load and a parallel, level relationship between the vehicle and the trailer. The "rake" from pickup front end to the rear of the trailer remains consistent, ensuring level ride and handling with superb towing and hauling characteristics.

MAX GVWR 14.000 LB crossmember: fully integrated rear structural crossmember: in total, eight high-strength crossmembers with high-strength hydroformed front and rear rail sections.

CLASS-EXCLUSIVE: RAM 2500/3500 THE AUTO-LEVEL REAR AIR SUSPENSION SYSTEM

The 2015 Ram 3500 Heavy Duty: unique three-link front suspension with solid

axle; heavy-duty Hotchkiss rear suspension and wide rails; large front suspension



Class-pioneering, the groundbreaking Auto-Level Rear Air Suspension System for Ram Heavy Duty models is a dual-mode operator-activated system specifically engineering for the exceptional GVWRs and GCWRs expected from these relentless workhorses.

In Normal Load-Leveling Mode, the system monitors ride heights on both vehicle sides, constantly adjusting for load shifting or changes in road surfaces; a level load profile and proper headlamp-toroad angle—even while undertaking jaw-dropping hauling—is assured.

Alternate Ride Height Mode lowers the rear suspension by about an inch to maintain an even alignment between the hitch and trailer tongue. This mode ensures a level load and creates a parallel, level relationship between the vehicle and the trailer, ensuring an even "rake" from the front of the pickup through the trailer.

CLASS-EXCLUSIVE! RAM 3500

MAX TOWING*

MAX GCWR

THE AVAILABLE AUTO-LEVEL REAR AIR SUSPENSION SYSTEM



THE AVAILABLE AUTO-LEVEL REAR AIR SUSPENSION SYSTEM FOR RAM 3500 deploys engineering specific to the weight class and the typically tougher assignments given to these pickups. Here, leaf springs are augmented with air springs mounted on top of the axle, resulting in the air springs and leaf springs working together for load carrying. The technology is utilized in both 2015 Ram 3500 single-rear-wheel and Dually models.

*When properly equipped

Formidable front axle and suspension engineering makes Ram Heavy Duty the choice for front-load accessories. These Rams bring a best-in-class[1] 1,265-lb snow plow rating to work for you.











LARAMIE LIFE IS SWEET.



OUR FINEST MOMENT. YOUR YEARS OF LUXURY.

Everything about it speaks the vocabulary of achievement: sophistication. Refinement. Luxury. Comfort. From the moment you get into a Ram Laramie, you know you've made it.

TOP ROW: Surrounded by elegant trim with stitching, even the buttons and controls convey total quality; ergonomic and easy-to-use: the dashboard-mounted rotary dial for 4x4 operation.

MIDDLE ROW: Contrasting trim treatment in Laramie door panels shows off the distinctive Ram aesthetic; built-in USB ports are indispensable for operating and charging electronics.

BOTTOM ROW: The Laramie interior in Canyon Brown/Light Frost Beige, with embossed logos on seatbacks and center console.

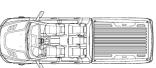
Few pickups stand out with such sophistication as the Ram Laramie models. The luxurious treatments and inviting interiors bring a wealth of appointments, design refinements, comfort and craftsmanship to the Ram Heavy Duty portfolio.

You'll know, feel and see it from the moment you take a seat in Ram Laramie, with features that include the distinctive six-ring instrument cluster and the understated elegance of leather-trimmed touches. When it comes to luxury, it's clear: we've reached our finest moment—and you've arrived.

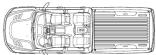
EXPLORE THE INNER SPACE OF RAM. THESE ARE CABS WITH ROOM TO MOVE.

Ram Heavy Duty models stand apart—and often stand at the top. Above, Ram 2500/3500 Mega Cab® offers best-in-class^[1] interior space with generous leg and hip room.

Ram 2500/3500 Crew Cab offers a vast interior, with amenities that include in-floor storage and available fold-flat load floor.



Ram 2500/3500 Mega Cab 142.65 cu-ft interior volume




Ram 2500/3500 Crew Cab (25.3 cu-ft interior volume





Fav. Artist On Air 3:20 W 39° out. W 🚭 🖺 HI





Step into a Ram pickup and you're stepping up to technology unimaginable a decade ago. Each Ram model gives you state-of-the-art instrumentation and information through the impressive Electronic Vehicle Information Center (EVIC) display. Select models feature a six-ring cluster with full-color seven-inch Thin Film Transistor (TFT) display; the customizable

multiview screen offers astonishing clarity and tons of real-time mechanical data. Add scroll-type interfaces and intuitive steering wheel-mounted toggle switches for instant vehicle information (there are 34 menu options and graphics) and PowerNet electrical architecture with smart modules and you're in control of all of it.



Connectivity is key. Along with a full-color 8.4-inch touchscreen system the largest in the class^[15]—the brilliant universe of in-cab technology makes available a world of telematics and electronics. Uconnect can include a WiFi Hotspot^{[3]*} Bluetooth® sync, hands-free Voice Command^[4] indispensable NAV systems with a complimentary first year of SiriusXM® Satellite Radio [5] and Traffic and Travel Link rounding it out.

SiriusXM

SIRIUSXM. All satellite radio-equipped Ram vehicles come with a one-year trial to the SiriusXM package, providing over 160 channels of the best programming for all the places life takes you.

- In your vehicle—you'll get every channel available on your radio, including all the premium programming like Howard Stern, every NFL® game, every MLB® game, every NASCAR® race, Oprah Radio and more.
- On the go—with a SiriusXM Internet Radio subscription included with the trial, you'll get SiriusXM on your computer, smartphone or tablet. Go to siriusxm.com/getallaccess for more information.



UCONNECT® ACCESS® GIVES YOU EVEN MORE. The 2015 Ram pickups are all about keeping in touch. Next-generation Uconnect is

the key. Register for the included trial^{[7]†} of Uconnect Access^[6] services, and you've got an available on-demand WiFi Hotspot^{[3]*} and apps via mobile, convenient Remote Commands, [8] Voice Texting, [9] Yelp, emergency assistance and more. Remote Vehicle Start^[8]

Voice Texting^[9] Stolen Vehicle Assistance^[12] Remote Horn and Lights^[8]

Pandora® (via mobile) Theft Alarm Notification[13] Remote Door Lock/Unlock[8] iHeartRadio (via mobile)

With SiriusXM Travel Link, [14] get national and local

weather reports, fuel prices, sports scores and more. SiriusXM Traffic^[5] gives you detailed information on traffic speed, accidents, construction, road closures and more. Your first 5 years of both services are included.

TRAFFIC TRAVEL LINK

l charges apply. Uconnect 8.4A: 6-month trial. Uconnect 8.4AN: I2-month trial. [‡]Certain features are not available while vehicle is in motion



GOLOSSAL PAYLOAD



TOPTIER STORAGE

Class-Exclusive: the RamBox® Cargo Management System.

This is what it takes for capability: authoritative auling. Superb towing. Only Ram goes further, EXCLUSIVE by offering extreme versatility for storing and carrying cargo. This is the only pickup in the segment[f] to offer the comprehensive and unique RamBox Cargo Management System. Get the specs online-or just turn the page.













Properly secure all cargo.

WHEN YOU'RE ON THE MOVE, RAM GIVES YOU ROOM TO SPARE.

RAM HEAVY DUTY PICKUPS are designed to deliver incredible hauling capability and storage capacity—and we don't let you down.

A Ram pickup is designed to give you all the space you need to help friends move, haul heavy items for your next project or travel comfortably across the country. Depending on the model, rear seats fold up or down for level-floor hauling when materials are best carried inside. Frontcenter seats open for at-hand storage. Huge bins in the front doors offer serious volume. In-floor storage bins on Crew Cab models are removable for draining ice—and invaluable for keeping things out of sight.

Select Ram Heavy Duty models with the 6'4" bed give you a class-exclusive^[1] advantage over the competition—the available RamBox® Cargo Management System. This complete package for hauling and storage consists of a bed extender/divider, cargo bed rails with four adjustable tie-down cleats and the RamBox System bins: two large, illuminated, drainable and lockable bed-side compartments. If hunting and fishing are part of your lifestyle, there are even Authentic Accessories from Mopar® for the RamBox System created specifically for the sportsman. Check it out at MOPAR.COM

TOP: Dual glove boxes ramp up storage; seats triple-up: the front-row center position can be a seat, a fold-flat writing surface or a storage compartment with integrated cup holders.

MIDDLE: In-floor storage bins of Ram Crew Cab models are convenient—and removable; the extra-large in-door bins hold oversize bottles, with ample space for large items.

BOTTOM: Under-the-seat storage is ideal when you want to stash items unseen by outside observers—one of the many advantages to Ram Crew Cab models.

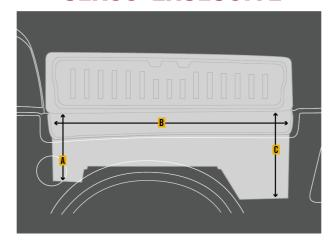
BELOW: Described in detail on this page, the class-exclusive^[1] available RamBox Cargo Management System ingeniously combines storage with uncompromised capability: standard 4x8 sheets of building materials still fit comfortably between the wheel wells of the cargo bed.

REMOTE KEYLESS ENTRY, ALLSECURE® LOCKING SYSTEM.

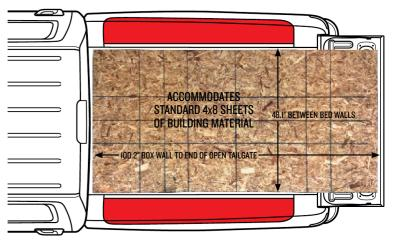
Versatile key fobs give you more Ram conveniences. The available Remote Keyless
Entry System also features the AllSecure Locking System, which locks/unlocks
all doors, the tailgate and (if equipped) both RamBox System bed-side
compartments. Available fob functions can also include the Remote Start
function and the nanic button.



THE CLASS-EXCLUSIVE" AVAILABLE RAMBOX CARGO MANAGEMENT SYSTEM



RAMBOX SYSTEM DIMENSIONS	6'4" CARGO BED
A	18.6"
В	60.2"
С	18.9"
TOTAL VOLUME (both sides)	8.6 cu ft





Properly secure all carg



WITH CAPABILITY THIS TOUGH, YOU CAN GO TO EXTREMES.

ONE PICKUP DOMINATES THE REMOTEST OFF-ROAD LOCATIONS—and for good reason: Ram Power Wagon® carries both a reputation and a level of equipment that lets you go where others don't dare.

Like its tough Ram 2500 Heavy Duty brothers, Ram Power Wagon recently upgraded the front and rear suspensions and boosted frame strength. But this Ram is built for the ultimate in off-road capability, and that's where all comparisons take a sharp turn—right to the extreme.

This is what it takes to become the most capable off-road full-size pickup. At a capability bolstered by front and rear electronically locking differentials. Multiple skid plates and underbody protection. Heavy-duty Bilstein monotube shocks on all four corners. Solid front and rear axles. New Hill Descent Control ... all standard—exactly what you'd expect for a truck created to climb over rocks and mountains. Now add a low-geared 4.10:1 axle ratio, 14.3 inches of running ground clearance, approach and departure angles of 33.6 and 26.2 degrees respectively, all riding on monster 33-inch Goodyear Wrangler Dura Trac tires. Some things are made to be taken to the maximum. This is one—and it stands at the top. There's a ton more at **RAMTRUCKS.COM**

BELOW, UPPER LEFT: Ram Power Wagon gets up to that remote cabin thanks to the standard 6.4-liter HEMI® V8 mated to the tough 66RFE 6-speed transmission, for a terrain-mastering 410 horsepower and 429 lb-ft of torque.

Fuel conservation is built in: the 6.4L HEMI V8 features the hallmark Fuel Saver Technology/MDS—the Multi-Displacement System that shuts off four of the eight cylinders during highway cruising, transforming the formidable HEMI V8 into a fuel-sipping four cylinder.


BELOW, LOWER LEFT: Standard on Ram Power Wagon is the indispensable WARN® winch tucked away in the front bumper, giving you 12,000 lb of capability using half-inch high-strength aircraft wire. It's known to come in handy when helping other off-roaders with a less-capable truck out of a jam.

BELOW, RIGHT: This pickup stands out by standing up to the harshest extremes. Count on tough skid plates for the fuel tank and transfer case; electronic disconnecting front stabilizer (or sway) bar; front and rear electronic locking differentials, with heavy-duty components like the Bilstein monotube heavy-duty shocks working with the proprietary Ram ArticulinkTM system that delivers increased wheel travel. Put it all together, and you've got the most capable off-road full-size pickup^[15]









POWER WASAN

It was a point in time marked by invention and liberation—and the mighty Power Wagon® played a significant role.

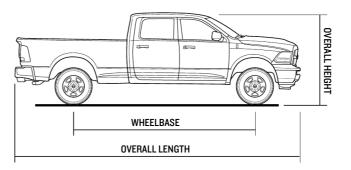
Based on trucks engineered to meet military-grade specifications for WWII, the first Power Wagon rolled off the assembly line in 1945, with the mandate to be the most capable and versatile on- and off-road vehicle ever manufactured. It fulfilled that directive with astonishing presence. Available as a Chassis Cab (for \$1,555) and a pickup (\$1,627), the first Power Wagon models could carry an unheard-of 3,000-lb payload in off-road conditions. Power Wagon provided an instant solution to a wide variety of agricultural, industrial and commercial needs, and the model was a particular favorite of fire-fighters and of the Forest Service.

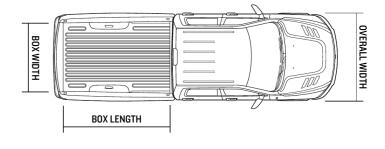
Built to one-ton weight class specs, those initial Power Wagon models boasted massive strength: in-line L-head six-cylinder engine with castiron block (in 1946, its 94 hp/185 lb-ft of torque was exceptional). The four-speed manual transmission was mated to a two-speed transfer case, enabling eight forward speeds and two in reverse, with heavy-duty front shock absorbers and front winch.

The importance of Power Wagon throughout history is reflected in virtually uninterrupted production and ongoing improvements for nearly 70 years. The place it now holds in the Ram portfolio is unmatched in the entire segment: the 2015 Ram Power Wagon still dominates as the most capable off-road full-size pickup.^[15]



RAM HEAVY DUTY DIMENSIONS





RAM CREW CAB WITH 8' BOX SHOWN

RAM HEAVY DUTY INTERIOR DIMENSIONS									
All dimensions are in inches unless otherwise noted.	REGULAR CAB	CREW CAB	MEGA CAB®						
HEAD ROOM FRONT/REAR	40.3	41.0 / 39.9	41.0 / 40.3						
LEG ROOM FRONT/REAR	41.0	41.0 / 40.3	41.0 / 43.3						
SHOULDER ROOM FRONT/REAR	66.0	66.0 / 65.7	66.0 / 65.7						
HIP ROOM FRONT/REAR	62.9	63.2 / 63.2	63.2 / 63.2						
BEHIND SECOND ROW (CU FT)	N/A	N/A	12.1						
TOTAL INTERIOR VOLUME (CU FT)	62.5	125.3	142.65						

RAM 2500 EXTERIOR DIN	RAM 2500 EXTERIOR DIMENSIONS									
All specs are for base models only; in inches unless	REGULAR CAB	CREV	CREW CAB							
otherwise noted.	8' BOX	6'4" BOX	8' BOX	6'4" BOX						
OVERALL BODY WIDTH	79.4	79.4	79.4	79.4						
OVERALL HEIGHT (4x2 / 4x4)	76.2 / 78.1	76.9 / 78.8	76.7 / 78.6	77.9 / 79.8						
OVERALL LENGTH	230.4	237.3	259.4	248.4						
TRACK - FRONT (4x2 / 4x4)	68.7 / 68.7	68.7 / 68.7	68.7 / 68.7	67.7 / 67.7						
TRACK - REAR (4x2 / 4x4)	68.1 / 68.1	68.1 / 68.1	68.1 / 68.1	67.1 / 67.1						
WHEELBASE (4x2 / 4x4)	140.2 / 140.4	149.1 / 149.3	169.1 / 169.3	160.2 / 160.4						
BOX HEIGHT	20.2	20.1	20.2	20.1						
BOX LENGTH	98.3	76.3	98.3	76.3						
BOX WIDTH, WALL TO WALL	66.4	66.4	66.4	66.4						
BOX WIDTH, BETWEEN WHEELHOUSINGS	51	51	51	51						

RAM 3500 EXTERIOR DIMENSIONS										
All specs are for base models only; in inches unless	REGUL	AR CAB		CREW CAB	MEGA CAB					
otherwise noted.	8' BOX	8' BOX DRW	6'4" BOX	8' BOX	8' BOX DRW	6'4" BOX	6'4" BOX DRW			
OVERALL WIDTH	79.4	96.4	79.4	79.4	96.4	79.4	96.4			
OVERALL HEIGHT (4x2 / 4x4)	77.7 / 79.1	77.7 / 79.1	78.4 / 79.8	77.4 / 79.6	77.4 / 79.6	78.3 / 79.7	77.5 / 79.0			
OVERALL LENGTH	230.4	230.4	237.3	259.3	259.3	248.4	248.4			
TRACK - FRONT (4x2 / 4x4)	67.7 / 67.7	68.6 / 69.5	67.7 / 67.7	67.7 / 67.7	68.6 / 69.5	67.7 / 67.7	68.6 / 69.5			
TRACK - REAR (4x2 / 4x4)	67.1 / 67.1	75.8/75.8	67.1 / 67.1	67.1 / 67.1	75.8/ 75.8	67.1 / 67.1	75.8/ 75.8			
WHEELBASE (4x2 / 4x4)	140.0 / 140.4	140.0 / 140.4	148.9 / 149.3	168.9 / 169.3	168.9 / 169.3	160.0 / 160.4	160.0 / 160.4			
BOX HEIGHT	20.2	20.2	20.1	20.2	20.2	20.1	20.1			
BOX LENGTH	98.3	98.3	76.3	98.3	98.3	76.3	76.3			
BOX WIDTH, WALL TO WALL	66.4	66.4	66.4	66.4	66.4	66.4	66.4			
BOX WIDTH, BETWEEN WHEELHOUSINGS	51	51	51	51	51	51	51			

2500/3500 SRW WHEELS



17-inch Steel, Argent Painted Finish Standard on 2500 Tradesman (WDA)



18-inch Steel, Argent Painted Finish Standard on 3500 Tradesman • Optional on 2500 Tradesman (WBN)



18-inch Polished Forged Aluminum Standard on Big Horn/Lone Star and Outdoorsman • Optional on SLT (WBJ)



18-inch Polished Aluminum with White Gold Pockets Standard on Laramie Longhorn with Two-Tone Exterior Paint (WBM)

2500/3500 SRW WHEELS 3500 DRW WHEELS



20-inch Painted Satin Carbon Aluminum with Chrome Inserts Standard on Laramie Limited • Optional on SLT, Big Horn/Lone Star,



20-inch Black Painted Aluminum Included with Black Annearance Group (WF3)



20-inch Polished Aluminum with White Gold Pockets Optional on Laramie Longhorn with Two-Tone Exterior Paint (WRK)



20-inch Polished Aluminum with Silver Pockets Optional on Laramie Longhorn with available Monotone Exterior Paint (WRA)



17-inch Polished Aluminum Standard on 2500 Power Wagon® Models (WFV)



18-inch Steel, Chrome-Clad Standard on SLT - Optional on Tradesman (WBH)



18-inch Polished Aluminum Standard on Laramie (WBL)



18-inch Polished Aluminum with Silver Pockets Standard on Laramie Longhorn with available Monotone Exterior Paint (WBA)



17-inch Steel, Argent Painted Finish



17-inch Steel, Chrome Finish Standard on SLT and Big Horn/Lone Star • Optional on Tradesman (WD4)



17-inch Polished Aluminum Standard on Laramie and Laramie Limited . Optional on SLT and Big Horn/Lone Star (WF7)



17-inch Polished Aluminum with Unique Longhorn Center Cap Standard on Laramie Longhorn (WF9)

2500/3500 TRIM LEVELS

Tough, no-nonsense capability for the workmar



2500			
CABS	BEDS		SEATING
Regular Cab	SRW: 8' Box		40/20/40 Bench Seat
Crew Cab	SRW: 6'4" or 8' Box		40/20/40 Bench Seat
3500			
CABS	BEDS		SEATING
Regular Cab	SRW: 8' Box	DRW: 8' Box	40/20/40 Bench Seat
Crew Cab	SRW: 6'4" or 8' Box	DRW: 8' Box	40/20/40 Bench Seat

MECHANICAL

2500: 5.7L HEMI® V8 with heavy-duty cooling and 66RFE 6-speed

3500 SRW: 5.7L HEMI V8 with heavy-duty cooling and 66RFE 6-speed automatic transmission • 7 x II-inch trailer tow mirrors • Tow hooks

3500 DRW: 6.4L HEMI V8 with heavy-duty cooling and 66RFE 6-speed automatic transmission • 7 x II-inch trailer tow mirrors • Tow hooks

2500/3500: Electronic Stability Control (ESC)[16] System, which includes 4-wheel ABS, Brake Assist, Rain Brake Support, Ready Alert Braking, All-Speed Traction Control, Electronic Roll Mitigation, Hill Start Assist and Trailer Sway Control [16] • Manual part-time transfer case (on 4x4 models) • 31-gallon fuel tank (6'4" box models) • 32-gallon fuel tank (8' box models)

INTERIOR

Vinyl 40/20/40 front bench seat • Vinyl folding rear bench on Crew Cab models • Vinyl floor covering • Multistage front air bags [17] • Supplemental side-curtain air $\mathsf{bags}^{[l^7]}$ • Supplemental front-seat side-mounted air $\mathsf{bags}^{[l^7]}$ • Tilt steering wheel • Automatic headlamp control • Air conditioning • Power windows and door locks (on Crew Cab models) • Uconnect® 3.0 AM/FM system • Media hub with MP3 auxiliary jack and 1.5-amp USB port • 3.5-inch Electronic Vehicle Information Center (EVIC) located in instrument panel cluster

EXTERIOR

(3500 SRW)

Black front and rear bumpers • Black grille surround and inserts • Black fold-in sideview mirrors • Quad-lens halogen headlamps • Bed rail caps Locking tailgate (Regular Cab) • Power locking tailgate (Crew Cab) 4- and 7-pin trailer wiring harness/connectors
 Class V trailer hitch receiver • 17-inch steel wheels (2500/3500 DRW) • 18-inch steel wheels

Tradesman



SRW: 8' Box			
SRW: 8' Box			
		40/20/40 Bench Seat	
SRW: 6'4" or 8' Box		40/20/40 Bench Seat	
BEDS		SEATING	
SRW: 8' Box	DRW: 8' Box	40/20/40 Bench Seat	_
SRW: 6'4" or 8' Box	DRW: 8' Box	40/20/40 Bench Seat	
	BEDS SRW: 8' Box	BEDS SRW: 8' Box DRW: 8' Box	BEDS SEATING SRW: 8' Box DRW: 6' Box 40/20/40 Bench Seat

Mega Cab

3500

CARS

2500

SRW- 8' Box

SRW- 6'4" Box

RFDS

MECHANICAL 2500: 5.7L HEMI® V8 with heavy-duty cooling and 66RFE 6-speed

Uncompromising strength with welcome touches of comfort

SFATING

40/20/40 Bench Seat Bucket Seats Ont

40/20/40 Bench Seat Bucket Seats Ont

SEATING

SRW: 6'4" or 8' Box DRW: 8' Box 40/20/40 Bench Seat Bucket Seats, Opt.

SRW: 6'4" Box DRW: 6'4" Box 40/20/40 Bench Seat Bucket Seats, Opt.

DRW: 8' Box 40/20/40 Bench Seat Bucket Seats, Opt.

3500 SRW: 5.7L HEMI V8 with heavy-duty cooling and 66RFE 6-speed

automatic transmission • 7 x II-inch trailer tow mirrors • Tow hooks 3500 DRW: 6.4L HEMI V8 with heavy-duty cooling and 66RFE 6-speed automatic transmission • 7 x II-inch trailer tow mirrors • Tow hooks

2500/3500: Electronic Stability Control (ESC)[6] System • Electronic part-time transfer case (on 4x4 models) • Electronic trailer brake controller • Remote keyless entry • 31-gallon fuel tank (6'4" box models) • 32-gallon fuel tank (8' hox models)

INTERIOR

Cloth 40/20/40 front bench seat • Cloth folding rear bench on Crew Cab and Mega Cab models • Carpet floor covering • Multistage front air bags^[7] • Supplemental side-curtain air bags^[17] • Supplemental front-seat side-mounted air bags[17] • Tilt steering wheel • Automatic headlamp control • Air conditioning Power windows and door locks • Uconnect® 5.0 AM/FM/Bluetooth® touchscreen system with SiriusXM® Satellite Radio [5] • Media hub with MP3 auxiliary jack and 1.5-amp USB port • 3.5-inch Electronic Vehicle Information Center (EVIC) located in instrument panel cluster • Overhead console • Power sliding rear window on Crew Cab and Mega Cab models

EXTERIOR

Chrome front and rear bumpers • Chrome grille surround with Black inserts • Quad-lens halogen headlamps • Chrome door handles • Black, power heated fold-in sideview mirrors • Bed rail caps • Power locking tailgate • 4- and 7-pin trailer wiring harness/connectors • Class V trailer hitch receiver • 17-inch chrome steel wheels (3500 DRW) • 18-inch chrome steel wheels (2500/3500 SRW)





FIND A DEALER





2500				
CABS	BEDS		SEATING	
Crew Cab	SRW: 6'4" or 8' Box		40/20/40 Bench Seat	Bucket Seats, Opt.
Mega Cab	SRW: 6'4" Box		40/20/40 Bench Seat	Bucket Seats, Opt.
3500				
CABS	BEDS		SEATING	
Crew Cab	SRW: 6'4" or 8' Box	DRW: 8'Box	40/20/40 Bench Seat	Bucket Seats, Opt.
Mega Cab	SRW: 6'4" Box	DRW: 6'4" Box	40/20/40 Bench Seat	Rucket Seats Ont

MECHANICAL

2500: 5.7L HEMI V8 with heavy-duty cooling and 66RFE 6-speed automatic transmission

3500 SRW: 5.7L HEMI V8 with heavy-duty cooling and 66RFE 6-speed automatic transmission • 7 x II-inch trailer tow mirrors • Tow hooks

3500 DRW: 6.4L HEMI V8 with heavy-duty cooling and 66RFE 6-speed automatic transmission • 7 x II-inch trailer tow mirrors • Tow hooks

2500/3500: ESC[16] System • Electronic part-time transfer case (on 4x4 models) • Flectronic trailer brake controller • Remote keyless entry • Remote Start (requires automatic transmission) • 31-gallon fuel tank (6'4" box models) • 32-gallon fuel tank (8' box models)

INTERIOR

Premium cloth 40/20/40 front bench seat • Cloth 60/40 split-folding rear bench seat • Carpet floor covering • Multistage front air bags[17] • Supplemental side-curtain air bags^[17] • Supplemental front-seat sidemounted air bags^[17] • Leather-wrapped tilt steering wheel with audio controls • II5-volt power outlet • Automatic headlamp control • Air conditioning • Power windows and door locks • Uconnect 5.0 AM/FM/Bluetooth touchscreen system with Sirius XM Satellite Radio [5] • Media bub with MP3 auxiliary iack, 1.5-amp and 2.5-amp USB ports • 3.5-inch EVIC located

in instrument panel cluster • Overhead console • Power sliding rear window

EXTERIOR

Quad-lens halogen headlamps • Fog lamps • Chrome front and rear bumpers • Chrome grille surround with chrome billet inserts • Black, power heated fold-in sideview mirrors • Chrome door handles • Bed rail caps • Power locking tailgate • 4- and 7-pin trailer wiring harness/connectors • Class V trailer hitch receiver • 17-inch chrome steel wheels (3500 DRW) • 18-inch polished aluminum wheels (2500/3500 SRW)

Outdoorsman This outfit is designed exclusively for the sportsman

LEARN MORE RAMTRUCKS.COM



CABS	BEDS	SEATING	
			7
Crew Cab	SRW: 6'4" or 8' Box	Bucket Seats 40/20/40 Bench Seat	t, Opt

MECHANICAL

2500 Crew Cab 4x4 only: 5.7L HEMI V8 with heavy-duty cooling and 66RFE 6-speed automatic transmission • ESC^[16] System • Remote keyless entry • Electronic part-time transfer case • Electronic trailer brake controller • Transfer case skid plate • Remote Start (requires automatic transmission) • Security alarm • 31-gallon fuel tank (6'4" box models) • 32-gallon fuel tank

INTERIOR

Luxury Group • Leather-wrapped tilt steering wheel with audio controls • Premium cloth front bucket seats with center console • Power driver's seat • Cloth 60/40 split-folding rear bench • Carpet floor covering • Rubber allweather floor mats • Multistage front air bags^[17] • Supplemental side-curtain air bags^[i7] • Supplemental front-seat side-mounted air bags^[i7] • Automatic headlamp control • Air conditioning • Power windows and door locks • Uconnect 8.4A AM/FM/Bluetooth/Access^[6] touchscreen system with SiriusXM Satellite Radio [5] • Media hub with MP3 auxiliary jack, 1.5-amp and 2.5-amp USB ports, and SD card slot • II5-volt power outlet • Premium six-ring instrument panel cluster with full-color 7-inch multiview display • Overhead console with Universal Garage Door Opener • Power sliding rear window

EXTERIOR

Two-tone paint with Black front bumper, rear bumper and fender flares • Body-color grille surround with Black inserts • Black door handles Black, power heated fold-in sideview mirrors with puddle lamps and turn signal indicators • Fog lamps • Quad-lens halogen headlamps • Bed rail caps • Power locking tailgate • 4- and 7-pin trailer wiring harness/connectors • Class V trailer hitch receiver • Tow hooks • 18-inch polished aluminum wheels



2500/3500 TRIM LEVELS Power Wagon

Power Wagon® Tradesman Built for extreme work—and the extreme off-road





Power Wagon Laramie The off-road giant gets the sophistication of a Laramie

Danier Wagan Lanenia

CABS	BEDS	SEATING
	36	
Crew Cab	SRW: 6'4" Box	40/20/40 Bench Seat

MECHANICAL

2500 Crew Cab 4x4 only: 6.4L HEMI® V8 with heavy-duty cooling and 66RFE 6-speed automatic transmission • 180-amp alternator • Tow hooks • Skid plates for the fuel tank and transfer case • Electronic disconnecting front stabilizer (or sway) bar • Front and rear electronic locking differentials • Hill Descent Control • 4.10:1 axle ratio • 12,000-lb WARN® winch • 3I-gallon fuel tank • Electronic Stability Control (ESC) (18) System • Manual part-time transfer case

INTERIOR

Vinyl front 40/20/40 bench seat • Vinyl folding rear bench • Tilt steering wheel • Vinyl floor covering • Multistage front air bags^[7] • Supplemental side-curtain air bags^[7] • Supplemental front-seat side-mounted air bags^[7] • Automatic headlamps • Air conditioning • Power windows and door locks • Uconnect® 3.0 AM/FM system • Media hub with MP3 auxiliary jack and 1.5-amp USB port • 3.5-inch Electronic Vehicle Information Center (EVIC) in the instrument panel cluster

EXTERIOR

Monotone paint with chrome front and rear bumpers • Fog lamps • Black grille surround and inserts • Black headlamp filler panel • Black wheel flares • Power Wagon tailgate decal • 17-inch forged aluminum wheels with 33-inch LT All-Terrain tires

CABS	ABS BEDS	SEATING
Crew Cab	SRW: 6'4" Box	40/20/40 Bench Seat

MECHANICAL

2500 Crew Cab 4x4 only: 6.4L HEMI V8 with heavy-duty cooling and 66RFE 6-speed automatic transmission • 180-amp alternator • Tow hooks • Skid plates for the fuel tank and transfer case • Electronic disconnecting front stabilizer (or sway) bar • Front and rear electronic locking differentials • Hill Descent Control • 4.10:1 axle ratio • 12,000-1b WARN winch • 31-gallon fuel tank • Remote keyless entry • ESC^[iii] System • Manual part-time transfer case • Electronic trailer brake controller

INTERIOR

Cloth front 40/20/40 bench seat • Cloth folding rear bench • Tilt steering wheel • Carpet floor covering • Multistage front air bags^[17] • Supplemental side-curtain air bags^[17] • Supplemental front-seat side-mounted air bags^[17] • Automatic headlamps • Air conditioning • Power windows and door locks • Uconnect 5.0 AM/FM/Bluetooth® touchscreen system with SiriusXM® Satellite Radio(5) • Media hub with MP3 auxiliary jack, and 1.5-amp and 2.5-amp USB ports • 3.5-inch EVIC in the instrument panel cluster • Overhead console • Power Silding rear window

FXTFRI∩R

Two-tone paint with front and rear chrome bumpers • Black wheel flares • Chrome grille surround with billet inserts • Black, power heated fold-in sideview mirrors • Black door handles • Black bed rail caps • Fog lamps • Premium 70-mm projector headlamps • Premium LED tailmps • Power locking tailgate • Power Wagon Decal Package • Class V trailer hitch receiver • 4- and 7-pin trailer wiring harness/connectors • 17-inch forged aluminum wheels with 33-inch LT All-Terrain tires

SLT POWER WAGON GRAPHICS

Tailgate Graphic		Standard									
Hood Decal	Standard										
Side Graphic	Standard										
Chrome Grille Surround with Red Billets	Standard (color-dependent)										
Exterior Color	Red Graphics	Gray Graphics	Red Grille								
Bright White	х		Х								
Black (Monotone)	Х		Х								
Bright Silver	Х		Х								
Granite Crystal	Х		Х								
Flame Red		Х	Х								
True Blue		Х									
Maximum Steel		Х									
Deep Cherry Red		Х									
Blue Streak		Х									

CABS	BEDS	SEATING
	6	
Crew Cab	SRW: 6'4" Box	40/20/40 Bench Seat

MECHANICAL

2500 Crew Cab 4x4 only: 6.4L HEMI V8 with heavy-duty cooling and 66RFE 6-speed automatic transmission • 180-amp alternator • Tow hooks • Skid plates for the fuel tank and transfer case • Electronic disconnecting front stabilizer (or sway) bar • Front and rear electronic locking differentials • Hill Descent Control • 4.10:1 axle ratio • 12,000-1b WARN winch • 31-gallon fuel tank • Remote keyless entry • ESC⁽ⁱⁱⁱ⁾ System • Manual part-time transfer case • Electronic trailer brake controller

INTERIOR

Leather-trimmed heated and ventilated front 40/20/40 bench seat • Power driver and front-passenger seats • Leather-trimmed 60/40 split-folding rear bench • 115-volt power outlet • Carpet floor covering • Multistage front air bags^[07] • Supplemental side-curtain air bags^[07] • Supplemental front-seat side-mounted air bags^[07] • Heated leather-wrapped tilt steering wheel with audio controls • Automatic headlamps • Automatic Temperature Control (ATC) • Power windows and door locks • Uconnect 8.4A AM/FM/Bluetooth/Access^[6] touchscreen system with SiriusXM Satellite Radio^[5] • Media hub with MP3 auxiliary jack, I.5-amp and 2.5-amp USB ports, and SD card slot • Premium IO-speaker Surround Sound Audio System • Premium six-ring instrument panel cluster with full-color 7-inch multiview display • Overhead console with Universal Garage Door Opener • Power sliding rear window

EXTERIOR

Monotone paint with front and rear chrome bumpers • Body-color wheel flares • Chrome grille surround with chrome wave inserts • Chrome, power heated fold-in sideview mirrors • Chrome door handles • Black bed rail caps • Fog lamps • Premium 70-mm projector headlamps • Premium LED taillamps • Power locking tailgate • Power Wagon tailgate badge • Class V trailer hitch receiver • 4- and 7-pin trailer wirring harness/connectors • 17-inch forged aluminum wheels with 33-inch LT All-Terrain tires







2500/3500 TRIM LEVELS



CABS	BEDS		SEATING	
				動
Crew Cab	SRW: 6'4" or 8' Box		40/20/40 Bench Seat	Bucket Seats, Opt.
Mega Cab®	SRW: 6'4" Box		40/20/40 Bench Seat	Bucket Seats, Opt.
3500				
CABS	BEDS		SEATING	
	3			
Crew Cab	SRW: 6'4" or 8' Box	DRW: 8'Box	40/20/40 Bench Seat	Bucket Seats, Opt.
	3			
) - T			

MECHANICAL

2500: 5.7L HEMI® V8 with heavy-duty cooling and 66RFE 6-speed automatic transmission

3500 SRW: 5.7L HEMI V8 with heavy-duty cooling and 66RFE 6-speed automatic transmission • 7 x II-inch power-folding trailer tow mirrors • Tow hooks

3500 DRW: 6.4L HEMI V8 with heavy-duty cooling and 66RFE 6-speed automatic transmission • 7 x II-inch power-folding trailer tow mirrors • Tow hooks

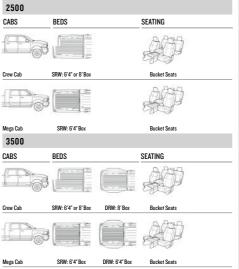
2500/3500: Electronic Stability Control (ESC) [18] System • ParkSense® Rear Park Assist¹⁸ • Electronic part-time transfer case (on 4x4 models) • Electronic trailer brake controller • Remote keyless entry ParkView® Rear Back-Up Camera²⁰ • Security alarm • 31-gallon fuel tank (6'4" box models) • 32-gallon fuel tank (8' box models)

INTERIOR

Leather-trimmed heated and ventilated front 40/20/40 bench seat • Power driver and front-passenger seats • Leather-trimmed 60/40 split-folding rear bench • 115-volt power outlet • Carpet floor covering • Multistage front air bags^[07] • Supplemental side-curtain air bags^[07] • Supplemental side-curtain air bags^[07] • Supplemental front-seat side-mounted air bags^[07] • Heated leather-wrapped till steering wheel with audio controls • Automatic headlamps • Automatic Temperature Control (ATC) • Power windows and door locks • Uconnect® 8.4A AM/FM/Bluetooth®/Access^[0] touchscreen system with SiriusXM® Satellite Radio^[0] • Media hub with MP3 auxiliary jack, 1.5-amp and 2.5-amp USB ports, and SD card slot • Premium [0-speaker Surround Sound Audio System • Premium six-ring instrument panel cluster with full-color 7-inch multiview display • Overhead console with Universal Garage Door Opener • Power sliding rear window

EXTERIOR

Two-tone paint treatment with lower body and wheel flares in Bright Silver Metallic • Chrome front and rear bumpers • Chrome door handles • Chrome grille surround with chrome wave inserts • Chrome, power heated fold-in sideview mirrors with puddle lamps and turn signal indicators • Premium 70-mm projector headlamps • Premium LED taillamps • Fog lamps • Bed rail caps • Power locking taligate • 4 - and 7-pin trailer wiring harness/connectors • Class V trailer hitch receiver • I7-inch polished aluminum wheels (3500 DRW) • I8-inch polished aluminum wheels (2500/3500 SRW)



MECHANICAL

2500: 5.7L HEMI V8 with heavy-duty cooling and 66RFE 6-speed automatic transmission

3500 SRW: 5.7L HEMI V8 with heavy-duty cooling and 66RFE 6-speed automatic transmission • 7 x II-inch power-folding trailer tow mirrors

3500 DRW: 6.4L HEMI V8 with heavy-duty cooling and 66RFE 6-speed automatic transmission • 7 x II-inch power-folding trailer tow mirrors

2500/3500: Tow hooks • ESC^[IS] System • ParkSense Rear Park Assist^[2]
• ParkView Rear Back-Up Camera^[2] • Electronic part-time transfer case (on 4x4 models) • Electronic trailer brake controller • Remote keyless entry • Security alarm • Remote Start (requires automatic transmission)

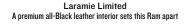
 \bullet 31-gallon fuel tank (6'4" box models) \bullet 32-gallon fuel tank (8' box models)

INTERIOR

Premium leather front bucket seats • Power driver and front-passenger seats • Heated and ventilated front seats • Full-floor center console with leather console cover • Il5-volt power outlet • Premium leather heated 60/40 split-folding rear bench • Carpet floor covering • Premium floor mats with removable inserts • Multistage front air bags^[07] • Supplemental side-curtain air bags^[07] • Supplemental front-seat side-mounted air bags^[07] • Heated leather-wrapped tilt steering wheel with wood accent and audio controls • Automatic headlamps • Automatic Temperature Control (ATC) • Power windows and door locks • Uconnect 8.4AN AM/FM/Bluetooth/NAV/Access^[8] touchscreen system with SiriusXM Stallite Radio^[5] SiriusXM Traffic^[5] and SiriusXM Travel Link^[14] • Media hub with MP3 auxiliary jack, 1.5-amp and 2.5-amp USB ports, and SD card slot • Premium ID-speaker Surround Sound Audio System • Premium six-ring instrument panel cluster with full-color 7-inch multiview display • Overhead console with Universal Garage Door Opener • Power sliding rear window

EXTERIOR

Two-tone paint treatment with lower body, wheel flares, front bumper, rear bumper and running boards in White Gold Metallic • Premium 70-mm projector headlamps • Premium LED taillamps • Fog lamps • Chrome grille surround with chrome wave mesh inserts • Chrome, power heated fold-in sideview mirrors with puddle lamps and turn signal indicators • Unique Laramie Longhorn badging • Chrome door handles • Black bed rail caps • Spray-in bedliner • Power locking tailgate • 4- and 7-pin trailer wiring harness/connectors • Class V trailer hitch receiver • 17-inch polished aluminum wheels (3500 DRW) • 18-inch polished aluminum wheels (2500/3500 SRW)





CABS	BEDS		SEATING
Crew Cab	SRW: 6'4" or 8' Box		Bucket Seats
Mega Cab	SRW: 6'4" Box		Bucket Seats
3500			
CABS	BEDS		SEATING
Crew Cab	SRW: 6'4" or 8' Box	DRW: 8' Box	Bucket Seats
	3		
			-0

MECHANICAL

2500: 5.7L HEMI V8 with heavy-duty cooling and 66RFE 6-speed

 $\textbf{3500 SRW:} \ 5.7 L\ HEMI\ V8\ with\ heavy-duty\ cooling\ and\ 66RFE\ 6-speed\ automatic\ transmission \bullet 7\ x\ II-inch\ power-folding\ trailer\ tow\ mirrors$

3500 DRW: 6.4L HEMI V8 with heavy-duty cooling and 66RFE 6-speed automatic transmission • 7 x II-inch power-folding trailer tow mirrors

2500/3500: Tow hooks • ESC^[ig] System • ParkSense Rear Park Assist^[2]
• ParkView Rear Back-Up Camera^[2] • Electronic part-time transfer case (on 4x4 models) • Electronic trailer brake controller • Remote keyless entry • Security alarm • Remote Start (requires automatic transmission) • 31-gallon fuel tank (6' 4' box models) • 32-gallon fuel tank (6' box models)

INTERIOR

Premium leather front bucket seats • Power driver and front-passenger seats • Heated and ventilated front seats • Full-floor center console with leather console cover • Il5-volt power outlet • Premium leather heated 60/40 split-folding rear bench • Carpet floor covering • Premium floor mats with removable inserts • Multistage front air bags^[07] • Supplemental side-curtain air bags^[07] • Supplemental front-seat side-mounted air bags^[07] • Heated leather-wrapped tilt steering wheel with wood accent and audio controls • Automatic headlamps • Automatic Temperature Control (ATC) • Power windows and door locks • Uconnect 8.4AN AM/FM/Bluetooth/NAV/Access^[05] touchscreen system with SiriusXM Satellite Radio^[5] SiriusXM Traffic^[5] and SiriusXM Travel Link^[64] • Media hub with MP3 auxiliary jack, I.5-amp and 2.5-amp USB ports, and SD card slot • Premium ID-speaker Surround Sound Audio System • Premium six-ring instrument panel cluster with full-color 7-inch multiview display • Overhead console with Universal Garage Door Opener • Power sliding rear window

EXTERIOR

Monotone paint treatment • Premium 70-mm projector headlamps • Premium LED taillamps • Fog lamps • Chrome grille surround with chrome wave mesh inserts • Chrome, power heated fold-in sideview mirrors with puddle lamps and turn signal indicators • Unique Laramie Limited badging • Chrome door handles • Black bed rail caps • Spray-in bedliner • Power locking tailgate • RamBox® Cargo Management System • 4- and 7-pin trailer wirring harness/connectors • Class 9 trailer hitch receiver • 17-inch polished aluminum wheels (3500 DRW) • 20-inch painted aluminum wheels with chrome pockets (2500/3500 SRW) • Chrome wheel-to-wheel side steps (SRW) • Chrome cab-length side steps (DRW models)



2500/3500 EXTERIOR COLORS





















2500/3500 INTERIOR FABRICS




Vinyl Diesel Gray Tradesman and Power Wagon® Tradesman



Ram Work-Grade Vinyl Diesel Gray Tradesman and Power Wagon Tradesman



Sedoso/Embossed Cloth
Diesel Gray
Tradesman, Power Wagon Tradesman, SLT and Power Wagon



Sedoso/Embossed Cloth Canyon Brown SLT and Power Wagon



Sedoso/Carbide Premium Cloth Diesel Gray SLT, Big Horn/Lone Star, Outdoorsman and Power Wagon



Sedoso/Carbide Premium Cloth Canyon Brown SLT, Big Horn/Lone Star, Outdoorsman and Power Wagon



Bristol Leather/Perforated Leather Trim Light Frost Beige Laramie and Power Wagon Laramie



Bristol Leather/Perforated Leather Trim Black Laramie and Power Wagon Laramie



Natura Leather/Perforated Leather with Black Piping and Black Accent Stitching Cattle Tan Laramie Longhorn



Natura Leather/Perforated Leather with Dark Saddle Piping and Tan Accent Stitching Canyon Brown Laramie Longhorn



Natura Leather with Laser Etching/Perforated Leather with Dark Saddle Piping and Tan Accent Stitching Canyon Brown
Laramie Longhorn



Natura Leather/Perforated Leather with Medium Gray Stone Piping and Medium Gray Stone Accent Stitching Black Laramie Limited

					ı	RAI	M 2	250	0/:	35
CPOS PACKAGE	TRADESMAN REG/CREW	AL POWER WAGON® TRADES MAN CREW	SLT REG/CREW/MEGA	BIG HORN / LONE STAR CREW / MEGA	LT2 OUTDOORSMAN	ALZ CREW	HZ CREW/MEGA	F12 LARAMIE CREW	AT CREW/MEGA	LARAMIE LIMITED
2500	Χ	Х	Χ	χ	X	Х	χ	χ	Χ	Х
3500 SRW / DRW (6'4" box not available with Crew Cab DRW) ENGINE / TRANSMISSION	X/X	_	X/X	X/X	_	_	X/X	_	X/X	X / 2
5.7L HEMI® V8 gas engine / 6-speed automatic (66RFE; SRW only) 383 hp / 400 lb-ft of torque	26A	_	26G	26 Z/Y	26T	-	26H	_	26K	261
5.7L HEMI Bi-fuel CNG / gas engine / 6-speed automatic (66RFE; 2500 Crew	27A	_	27G			_				
Cab 8' box only) 383 hp / 400 lb-ft of torque 6.4L HEMI V8 gas engine with MDS / 6-speed automatic (66RFE)				22		<u> </u>		<u> </u>		F
410 hp / 429 lb-ft of torque (367 hp Mega Cab®)	22A	22B	22G	Z/Y	22T	22P	22H	22J	22K	221
6.7L Cummins® Turbo Diesel engine / 6-speed manual (G56) 350 hp / 660 lb-ft of torque	2EA	-	2EG	ZE Z/Y	2ET	-	2EH	-	-	-
6.7L Cummins Turbo Diesel engine / 6-speed automatic (68RFE)	2FA	_	2FG	2F	2FT	_	2FH	_	2FK	2FN
370 hp / 800 lb-ft of torque 6.7L Cummins Turbo Diesel engine / 6-speed AISIN® Heavy-Duty automatic	204		28G	Z/Y 28			2011		28K	281
(3500 only) 385 hp / 865 lb-ft of torque Diesel Exhaust Fluid (Def) System (standard with diesel engine)	28A	_	20G	Z/Y P	- Р	<u> </u>	28H	_	ZON P	P
MECHANICAL FEATURES			,	<u> </u>	_					Ė
ALTERNATOR — 160-amp (standard with gas engine)	S	-	S	S	S	-	S	-	S	S
 180-amp (standard on diesel; included with Snowplow Prep Group on HEMI V8-equipped models) 	0/P	S	0/P	0/P	0/P	S	0/P	S	0/P	0/1
 220-amp (included with Snowplow Prep Group on diesel- and 6.4L gas-equipped models; also included in dual alternator options) 	0 / P	-	0/P	0/P	0/P	-	0/P	-	0/P	0/1
— Dual-rated at 380 amps (6.4L gas V8 only; includes 160-amp and	0	0	0	0	0	0	0	0	0	0
220-amp alternators) — Dual-rated at 440 amps (6.7L diesel only; includes two 220-amp alternators)	0	-	0	0	0	-	0	-	0	0
AXLES — Antispin rear differential (standard on 3500)	0/8	-	0/8	S	S	-	0/8	-	0/8	-
Electronically locking front and rear differentials 3.42 ratio (standard for diesel)	0	S _	0	0	_	S _	0	S _	0	0
- 3.73 ratio (standard for gas; available for 3500 DRW diesel)	\$/0	-	\$/0	\$/0	S	-	\$/0	-	\$/0	S/I
— 4.10 ratio (optional for gas; available for 3500 DRW diesel) — II.5-inch rear axle (SRW)	0 S	S	0 S	S	0 S	S	0 S	S	0 S	0 S
II.5-inch rear axle (3500 DRW only; included with 6.4L gas engine, diesel / 656 manual transmission, diesel / 68RFE or diesel / AISIN	Р	_	Р	Р	_	_	Р	_	Р	P
transmission with 3.42 axle ratio) — II.8-inch rear axle (3500 DRW only; included with diesel / AISIN										
transmission with 3.73 and 4.10 axle ratios)	P	_	P	P	_	_	Р	_	P	P
BATTERY — 730-amp, maintenance-free (two required for diesel) DIESEL EXHAUST BRAKE — With "smart" function (included with diesel engine)	S	S -	S P	S P	S P	S -	S P	- S	S P	S
ELECTRONIC UPFITTER MODULE — N / A with premium speakers	0	0	0	0	0	0	-	-	-	-
ENGINE BLOCK HEATER — Included with Cold Weather Group on diesel FIFTH-WHEEL / GOOSENECK PREP PACKAGE — Includes in-box 7-pin harness	0/P	0	0/P	0/P	0/P	0	0/P	0	0/P	0/1
connector (N / A with RamBox® System)	0 P	_	0 P	0	0	-	0	_	0	_
FUEL TANKS — 8-gallon tank (included with CNG engine) — 18.2-G.G.E. (gasoline gallon equivalent) dual CNG tanks (included	Р	-	Р	-	_	-	_	-		
with CNG engine) — 28-gallon tank (included with Regular Cab diesel)	Р	_	Р	<u> </u>	_	-		_	_	<u> </u>
— 3I-gallon tank (included with 6'4" box)	S	S	S	S	S	S	S	S	S	S
32-gallon tank (included with 8' box; available with CNG engine) HILL DESCENT CONTROL	S/0 —	_ 	S/0 —	S _	S _	- S	S _	_ 	S _	S _
SHOCKS — Front, heavy-duty	S	-	S	S	S	-	S	-	S	S
Rear, heavy-duty Bilstein® gas-charged monotube	S _	_ 	S _	S _	S _	_ 	S _	_ 	S _	S
SKID PLATES (4X4) — Transfer case (included in Protection Group and	Р	s	Р	Р	s	s	Р	s	Р	Р
Snowplow Prep Group) — Fuel tank	-	S	-	-	_	S	_	S	-	-
STEERING — Power recirculating ball	S	S	S	S	S	S	S	S	S	S
SUSPENSION — Front, three-link coil spring suspension — Front electronic disconnecting stabilizer bar	S -	S	S -	S -	S -	S	S -	S	<u>s</u>	- S
— Front stabilizer bar	S	-	S	S	S	-	S	-	S	S
Rear, five-link coil spring suspension (2500 only) Rear, Hotchkiss leaf spring suspension (3500 only)	S	S -	S	S	S -	S –	S	S -	S	S
— Rear, Auto-Level dual-mode air spring suspension system	0	_	0	0	0	_	0	_	0	0
TOW HOOKS — with 6.7L diesel engine (optional on Ram 2500 Tradesman models)	\$/0	-	S	S	S	_	S	-	S	S
 With gas engines (optional on 4x2 models; included in Protection Group on 4x4 models; standard on 3500) 	O/P S	s	0/P S	O/P S	S	s	O/P S	s	s	s
TRAILER TOW — 4- / 7-pin trailer harness plug (combination receptacle)	S	S	S	S	S	S	S	S	S	S
Class V hitch receiver TRANSFER CASES (4X4 MODELS ONLY) — Manual shift-on-the-fly	S	S	S _	S _	S _	S	S _	S	S _	S _
— Electronic shift-on-the-fly	0	-	S	S	S	-	S	-	S	S
WINCH — WARN,® front, electric, I2,000-lb capacity — Tire carrier	_ S	S	_ S	_ 	_ S	S	_ S	S	_ S	- S
EXTERIOR FEATURES										
BEDLINER — Spray-in (not available with Ram 2500 CNG model) BODY MODEL AND BOX — Regular Cab 8' box	0	0	0	0	0	0	0	0	S _	S -
— Crew Cab 6'4" box (SRW only)	0	S	0	0	0	S	0	S	0	0
— Crew Cab 8' box — Mega Cab 6'4" box	0	-	0	0	0	-	0	-	0	0
BUMPERS — Painted Black	S	-	-	_	-	-	-	-	-	_
Chrome (included in Chrome Appearance Group and with Monotone paint) Painted	P —	S _	S _	S _	P S	S _	S _	S _	P S	P
CLEARANCE LAMPS — Cab (included on DRW)	0/P	0	0/P	0/P	0	S	0/P	0	0/P	0/
Box and rear fender (included on DRW) DOOR HANDLES — Black (included with special-order paint)	P S	_ 	P	P P	_ S	- S	P _	-	P _	P -
— Chrome	-	-	S	S	-	-	S	S	S	S
FOG LAMPS GRILLE — Black surround with Black hex inserts	_ S	S	0	S _	S -	S -	S -	- S	S _	S -
Chrome surround with Black hex inserts (included in	Р	_	S	-	-	-	_	-	_	-
Chrome Appearance Group) — Body-color surround with Black hex inserts	-	-	-	-	S	-	_	-	-	-
Chrome surround with chrome billet inserts	-	-	-	S	-	S	-	-	-	-
Chrome surround with chrome wave-perf inserts Chrome surround with chrome wave-mesh inserts	-	-	-	-	-	-	S -	S -	_ S	_ S
S = Standard. O = Optional. P = Part of package. — = Not available.										_

S = Standard. 0 = Optional. P = Part of package. — = Not available.

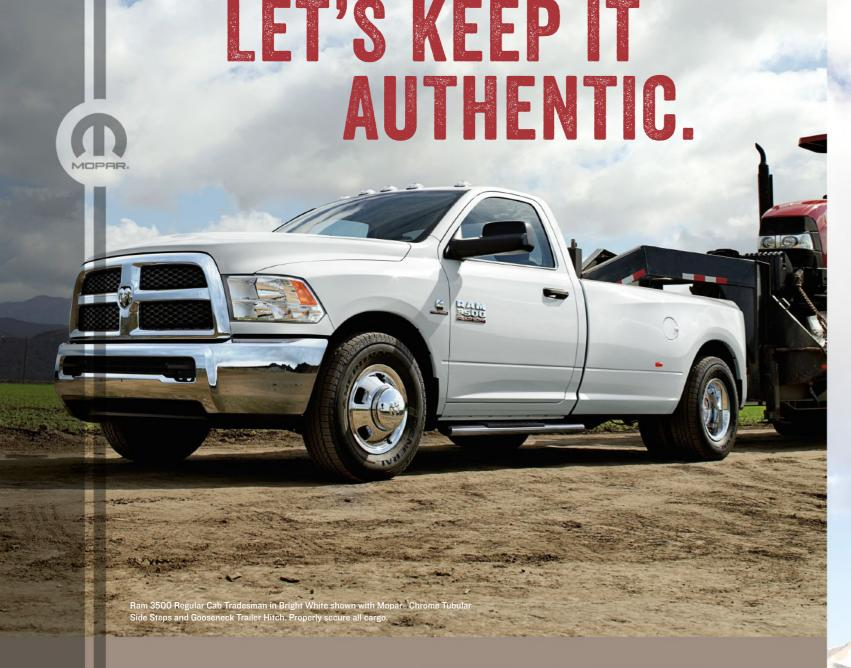
Note: some features and/or applications may be late availability.

BUYER'S GUIDE										
	TRADESMAN REG / CREW	POWER WAGON TRADESMAN CREW	SLT REG/CREW/MEGA	BIG HORN / LONE STAR CREW / MEGA	OUTDOORSMAN CREW	POWER WAGON CREW	LARAMIE CREW / MEGA	POWER WAGON LARAMIE CREW	LARAMIE LONGHORN CREW / MEGA	LARAMIE LIMITED CREW / MEGA
CPOS PACKAGE	2TA	2TB	2TG	2TZ/2TY	2TT	2TP	2TH	2TJ	2TK	2TM
EXTERIOR FEATURES (continued) HEADLAMPS / TAILLAMPS — Automatic headlamps	S	S	S	S	S	S	S	S	S	S
Quad-halogen headlamps / incandescent taillamps	S	S	S	S	S	-	-	-	-	-
Premium projector headlamps / premium LED taillamps	-	-	_	-	-	S	S	S	S	S
— Auto High-Beam Headlamp Control (included in Convenience Group) HEADLAMP FILLER PANEL — Black (included with special-order paint)	0	S	0	0	=	S	P _	P -	P _	_ S
— Body-color	S	-	S	S	S	-	S	S	S	S
MIRRORS — 2500 — Standard size 6 x 9-inch — Manual (Black; Regular Cab only)	S	-	-	-	_	-	_	_	_	-
- Power / heated (Black; included in Power and Remote Entry Group on	P/S	s	s	s	_	s	_	_	_	_
Regular Cab Tradesman) — Power-folding / heated / puddle / turn / auto-dim (Black;	1/3	,	3	,		3				
included in Luxury Group)	-	-	Р	P	S	P	-	-	-	-
 Power / heated / puddle / turn / manual-folding (Black; packaged with Black Appearance Package) 	-	-	-	-	_	-	Р	-	_	-
Power-folding / heated / puddle / turn / auto-dim / memory (chromed)	-	-	-	-	-	-	S	S	S	S
2500 — Optional size 7 x II-inch (trailer tow mirrors, two-position foldaway										
with convex edge) — Manual (Black; Regular Cab only)	0	0	-	-	_	-	_	-	-	-
Power / heated / puddle / turn / manual-folding (Black; requires Power	0	0	0	0	0	0	_	_	_	_
and Remote Entry Group on Regular Cab Tradesman) — Power / heated / puddle / turn / power-folding (Black; requires		Ļ	_	Ļ	_	ľ				
Luxury Group)	-	-	0	0	0	0	-	-	-	-
 Power / heated / puddle / turn / memory / power-folding (Black; optional with Black Appearance Package) 	_	-	-	-	_	-	0	-	_	-
Power / heated / puddle / turn / memory / power-folding (chromed)	-	-	-	-	-	-	0	0	0	0
3500 — Standard size 7 x II-inch (trailer tow mirrors, two-position										
foldaway with convex edge) — Manual (Black; Regular Cab only)	S	-	-	-	-	-	-	-	-	-
- Power / heated / puddle / turn / manual-folding (Black; requires Power	Р	_	s	s	_	_	_	_	_	_
and Remote Entry Group on Regular Cab Tradesman) — Power / heated / puddle / turn / power-folding (Black; packaged with				-						
optional Luxury Group)	-	-	Р	P	-	-	-	-	-	_
 Power / heated / puddle / turn / memory / power-folding (Black; optional with Black Appearance Package) 	-	-	-	-	-	-	Р	-	-	-
Power / heated / puddle / turn / memory / power-folding (chromed)	-	-	-	-	-	-	S	_	S	S
RAMBOX CARGO MANAGEMENT SYSTEM — With illuminated, lockable, drainable bins on both bed sides; stowable bed divider / extender; and Cargo										
Rail System with adjustable cleats (Short Box only; SRW only; Tradesman	0	0	0	0	0	0	0	0	0	S
model requires remote keyless entry; N / A with low-volume paints)		_		-						H
RUNNING BOARDS SIDE STEPS — Chrome, cab-length (included with Monotone Laramie	-	⊢	-	Η-	_	-	_	-	S	-
Longhorn and with DRW on Laramie Limited)	0	-	0	0	0	_	0	_	0/P	P
Chrome, wheel-to-wheel; N / A on Regular Cab or DRW TONNEAU COVER (N / A with Ram 2500 CNG model)	0	0	0	0	0	0	0	0	0	S
WHEEL FLARES — Black	-	S	-	-	S	S	-	-	-	-
- Bright Silver Metallic	-	-	-	-	_	-	S _	-	-	-
White Gold Metallic Body-color (included with Monotone paint and with Chrome Group on	-	⊢	-	⊢		-		_	S	
Laramie Limited)	_	_	_	_	P	_	P	S	P	P
WINDSHIELD WIPERS — Variable / intermittent — Rain-sensing (included in Convenience Group)	S	S -	S	S	S	S	S		S	S
	-		_	-	_	-	P	P	P	_
INTERIOR FEATURES	-		-	-	-	_	Р			S
INTERIOR FEATURES AIR CONDITIONING	_ S	S	_ 	- S	_ 	S		P _	P —	S -
INTERIOR FEATURES	-	\$ _	-	- S -	-	S -	- S		P - S	- S
INTERIOR FEATURES AIR CONDITIONING AIR CONDITIONING WITH DUAL-ZONE CONTROL AUXILLARY INSTRUMENT PANEL SWITCHES — N / A with Comfort Group or with Uconnect® 3.0 or 5.0 systems (late availability)	0	-	S - 0	S - 0	0	s -		P _	P —	S -
INTERIOR FEATURES AIR CONDITIONING AIR CONDITIONING WITH DUAL-ZONE CONTROL AUXILLARY INSTRUMENT PANEL SWITCHES — N / A with Comfort Group or with Uconnect® 3.0 or 5.0 systems (late availability) BEZEL, CENTER STACK — Black	-	\$ - - \$	0 -	S - 0 -	0 -	- - -	- S	P _	P - S	- S
INTERIOR FEATURES AIR CONDITIONING AIR CONDITIONING WITH DUAL-ZONE CONTROL AUXILLARY INSTRUMENT PANEL SWITCHES — N / A with Comfort Group or with Uconnect® 3.0 or 5.0 systems (late availability)	0	-	-	S - 0	0	S S -	- S	P _	P - S	- S
INTERIOR FEATURES AIR CONDITIONING AIR CONDITIONING WITH DUAL-ZONE CONTROL AUXILLARY INSTRUMENT PANEL SWITCHES — N / A with Comfort Group or with Uconnect® 3.0 or 5.0 systems (late availability) BEZEL, CENTER STACK — Black — Color-keyed — Woodgrain — Real wood	- 0 \$ - -	- S - -	- 0 - S -	S - 0 - S	- 0 - S - -	- - - s -	- S 0 - - S	P S S	P	S S 0 - - - S
INTERIOR FEATURES AIR CONDITIONING AIR CONDITIONING WITH DUAL-ZONE CONTROL AUXILLARY INSTRUMENT PANEL SWITCHES — N / A with Comfort Group or with Uconnect* 3.0 or 5.0 systems (late availability) BZEL, CENTER STOCK — Black — Color-keyed — Woodgrain	0	- S -	0 -	- S - 0 - S	0 - S -	_ _ _ S	- S 0 - - S	P - S	P - S 0	S S 0 -
INTERIOR FEATURES AIR CONDITIONING AIR CONDITIONING WITH DUAL-ZONE CONTROL AUXILIARY INSTRUMENT PANEL SWITCHES — N / A with Comfort Group or with Uconnect* 3.0 or 5.0 systems (late availability) BEZEL, CENTER TACK — Black — Color-keyed — Woodgrain — Real wood CIGAR LIGHTER (INCLUDED IN SMOKER'S GROUP) CLUSTER — 3.5-inch Electronic Vehicle Information Center (EVIC) — 7-inch Thin Film Transistor (TFT) (included in Luxury Group)	0 S - - - P	S P	- 0 - S - - P	S - 0 - S P	- 0 - S P - S	- - S - - P	- S O - S - P - S	P S S	P - S 0 S P	S 0 S P
INTERIOR FEATURES AR CONDITIONING WITH DUAL-ZONE CONTROL AUXILIARY INSTRUMENT PANEL SWITCHES — N / A with Comfort Group or with Uconnect" 3.0 or 5.0 systems (late availability) BEZEL, CENTRE STACK — Black — Color-keyed — Woodgrain — Real wood CIGAR LIGHTER (INCLUDED IN SMOKER'S GROUP) CLUSTER — 3.5-inch Electronic Vehicle Information Center (EVIC) — 7-inch Tihn Film Transistor (TFT) (included in Luxury Group) — 7-inch TFT (with Laramie Longhorn filigree)	0 S - - - P	S P	- 0 - S P S	S - 0 - S P S	- 0 - S - - P	- - S - - P	- S O S - P -	P	P	S 0 S P
INTERIOR FEATURES AIR CONDITIONING AIR CONDITIONING WITH DUAL-ZONE CONTROL AUXILIARY INSTRUMENT PANEL SWITCHES — N / A with Comfort Group or with Uconnect* 3.0 or 5.0 systems (late availability) BEZEL, CENTER TACK — Black — Color-keyed — Woodgrain — Real wood CIGAR LIGHTER (INCLUDED IN SMOKER'S GROUP) CLUSTER — 3.5-inch Electronic Vehicle Information Center (EVIC) — 7-inch Thin Film Transistor (TFT) (included in Luxury Group)	- 0 S P S	- S P S	- 0 - S P S P	S - 0 - S P S P	- 0 - S P - S 	- - S - - P S P	- S 0 S - P - S	P - S P - S	P - S 0 S P	S 0
INTERIOR FEATURES AIR CONDITIONING WITH DUAL-ZONE CONTROL AUXILIARY INSTRUMENT PANEL SWITCHES — N / A with Comfort Group or with Uconnect* 3.0 or 5.0 systems (late availability) BEZEL, CENTRE STACK — Black — Color-keyed — Woodgrain — Real wood CIGAR LIGHTER (INCLUDED IN SMOKER'S GROUP) CLUSTER — 3.5-inch Electronic Vehicle Information Center (EVIC) — 7-inch Thin Film Transistor (TFT) (included in Luxury Group) — 7-inch TFT (with Laramie Longhorn filigree) — 7-inch TFT (with unique Laramie Limited detail) CONSOLE — Mini floor console (included with 6-speed manual transmission or manual transfer case)	- 0 S P S P	S P	- 0 - S - P S P - P P	S - 0 - S P S P P	- 0 - S - P - S - P	- - S - - P	- S O S - P - S P P	P S - S - P - S -	P - S 0 S P S	S 0 S P S - S
INTERIOR FEATURES AIR CONDITIONING AIR CONDITIONING WITH DUAL-ZONE CONTROL AUXILIARY INSTRUMENT PANEL SWITCHES — N / A with Comfort Group or with Uconnect" 3.0 or 5.0 systems (late availability) BEZEL, CENTER STACK — Black — Color-keyed — Woodgrain — Real wood CIGAR LIGHTER (INCLUDED IN SMOKER'S GROUP) CLUSTER — 3.5-inch Electronic Vehicle Information Center (EVIC) — 7-inch Thin Film Transistor (TFT) (included in Luxury Group) — 7-inch TFT (with Laramie Longhorn filigree) — 7-inch TFT (with unique Laramie Limited detail) CONSOLE — Mini floor console (included with 6-speed manual transmission	- 0 S P S	- S P S	- 0 - S P S P P	S - 0 - S P S P	- 0 - S P - S 	- - S - - P S P	- S 0 S - P - S	P - S P - S	P	S 0
INTERIOR FEATURES AIR CONDITIONING WITH DUAL-ZONE CONTROL AUXILIARY INSTRUMENT PANEL SWITCHES — N / A with Comfort Group or with Uconnect* 3.0 or 5.0 systems (late availability) BEZEL, CENTER STACK — Black — Color-keyed — Woodgrain — Real wood CIGAR LIGHTER (INCLUDED IN SMOKER'S GROUP) CLUSTER — 3.5-inch Electronic Vehicle Information Center (EVIC) — 7-inch Tim Ir Imarisot (TFT) (included in Luxury Group) — 7-inch TFT (with Laramie Longhorn filigree) — 7-inch TFT (with unique Laramie Limited detail) CONSOLE — Mini floor console (included with 6-speed manual transmission or manual transfer case) — Full-size floor console (included with bucket seats) — Overhead console — Overhead console — Overhead console with Universal Garage Door Opener (included in	- 0 S P S P	- S P S	- 0 - S - P S P - P P	S - 0 - S P S P P P	- 0 - S P - S P P P -		- S O S - P - S P P	P - S P - S	P - S 0 S P S S S S S S S S	S 0 S P S S - S - S S
INTERIOR FEATURES AIR CONDITIONING AIR CONDITIONING WITH DUAL-ZONE CONTROL AUXILIARY INSTRUMENT PANEL SWITCHES — N / A with Comfort Group or with Uconnect* 3.0 or 5.0 systems (late availability) BEZEL, CENTER STACK — Black — Color-keyed — Woodgrain — Real wood CIGAR LIGHTER (INCLUDED IN SMOKER'S GROUP) CLUSTER — 3.5-inch Electronic Vehicle Information Center (EVIC) — 7-inch Thin Film Transistor (TFT) (included in Luxury Group) — 7-inch Trif (with Laramie Longhorn filigree) — 7-inch TFT (with Laramie Longhorn filigree) — 7-inch TFT (with Laramie Longhorn filigree) — 7-inch Transfer case) — Full-size floor console (included with 6-speed manual transmission or manual transfer case) — Full-size floor console (included with bucket seats) — Overhead console — Overhead console with Universal Garage Door Opener (included in Luxury Group)	- 0 S P S P P	- S P S	- 0 - S P S P P P S	S - 0 - S P S P P S S	- 0 - S P - S P P P		- S 0 S - P - S P P	P - S S S S S S S S S S S	P - S 0 S P S	S 0 S P S - S
INTERIOR FEATURES AIR CONDITIONING WITH DUAL-ZONE CONTROL AUXILIARY INSTRUMENT PANEL SWITCHES — N / A with Comfort Group or with Uconnect* 3.0 or 5.0 systems (late availability) BEZEL, CENTRE STACK — Black — Color-keyed — Woodgrain — Real wood CIGAR LIGHTER (INCLUDED IN SMOKER'S GROUP) CLUSTER — 3.5-inch Electronic Vehicle Information Center (EVIC) — 7-inch Thin Film Transistor (TFI) (included in Luxury Group) — 7-inch TFI (with Laramie Longhorn filigree) — 7-inch TFI (with unique Laramie Limited detail) CONSOLE — Mini floor console (included with 6-speed manual transmission or manual transfer case) — Full-size floor console (included with bucket seats) — Overhead console — Overhead console — Overhead console — Overhead console with Universal Garage Door Opener (included in Luxury Group) DOOR LOCKS — Manual door locks (Regular Cab only) — Power door locks (included in Power and Remote Entry Group	- 0 S P S P P S S	- S S S S	- 0 - S P S P P S P P S P P S P P P S P P P S P P P P S P P P P S P P P P S P P P P S P P P P S P P P P S P P P P S P P P P S P P P P S P P P P	S - 0 - S P S P P P S P P P S	- 0 - S P - S P P - S	- - - S - - P S P - - S P - - S	- S O S - P P P P - S S	P - S S S S S S S S S S S S	P - S 0 S P S S - S S S	S O O O O O O O O O O O O O O O O O O O
INTERIOR FEATURES AIR CONDITIONING WITH DUAL-ZONE CONTROL AUXILIARY INSTRUMENT PANEL SWITCHES — N / A with Comfort Group or with Uconnect* 3.0 or 5.0 systems (late availability) BEZEL, CENTRES TACK — Black — Color-keyed — Woodgrain — Real wood CIGAR LIGHTER (INCLUDED IN SMOKER'S GROUP) CLUSTER — 3.5-inch Electronic Vehicle Information Center (EVIC) — 7-inch Thin Film Transistor (TFT) (included in Luxury Group) — 7-inch TFT (with Laramie Longhorn filigree) — 7-inch TFT (with unique Laramie Limited detail) CONSOLE — Mini floor console (included with 6-speed manual transmission or manual transfer case) — Full-size floor console (included with bucket seats) — Overhead console — Overhead console with Universal Garage Door Opener (included in Luxury Group) DOOR LOCKS — Manual door locks (Regular Cab only) — Power door locks (included in Power and Remote Entry Group on Regular Cab Tradesman)	- 0 S P S P P	- S P S	- 0 - S P S P P P S	S - 0 - S P S P P S S	- 0 - S P - S P P P -		- S 0 S P - S S S	P - S S S - S - S S - S	P - S 0 S P S S - S S - S	S 0 0
INTERIOR FEATURES AIR CONDITIONING WITH DUAL-ZONE CONTROL AUXILIARY INSTRUMENT PANEL SWITCHES — N / A with Comfort Group or with Uconnect* 3.0 or 5.0 systems (late availability) BEZEL, CENTRE STACK — Black — Color-keyed — Woodgrain — Real wood CIGAR LIGHTER (INCLUDED IN SMOKER'S GROUP) CLUSTER — 3.5-inch Electronic Vehicle Information Center (EVIC) — 7-inch Thin Film Transistor (TFI) (included in Luxury Group) — 7-inch TFI (with Laramie Longhorn filigree) — 7-inch TFI (with unique Laramie Limited detail) CONSOLE — Mini floor console (included with 6-speed manual transmission or manual transfer case) — Full-size floor console (included with bucket seats) — Overhead console — Overhead console — Overhead console — Overhead console with Universal Garage Door Opener (included in Luxury Group) DOOR LOCKS — Manual door locks (Regular Cab only) — Power door locks (included in Power and Remote Entry Group	- 0 S P S P P S S	S S S S S S	- 0 - S P S P P S P P S P P S P P P S P P P S P P P P S P P P P S P P P P S P P P P S P P P P S P P P P S P P P P S P P P P S P P P P S P P P P	S - 0 - S P S P P S P - S	- 0 - S P - S P P - S	- - - S - - P S P - - S P - - S	- S O S - P P P P - S S	P - S S S S S S S S S S S S	P - S 0 S P S S - S S S	S O O O O O O O O O O O O O O O O O O O
INTERIOR FEATURES AIR CONDITIONING WITH DUAL-ZONE CONTROL AUXILIARY INSTRUMENT PANEL SWITCHES — N / A with Comfort Group or with Uconnect* 3.0 or 5.0 systems (late availability) BEZEL, CENTRES STACK — Black — Color-keyed — Woodgrain — Real wood CIGAR LIGHTER (INCLUDED IN SMOKER'S GROUP) CLUSTER — 3.5-inch Electronic Vehicle Information Center (EVIC) — 7-inch Thin Film Transistor (TFT) (included in Luxury Group) — 7-inch TFT (with Laramie Longhorn filigree) — 7-inch TFT (with unique Laramie Limited detail) CONSOLE — Mini floor console (included with 6-speed manual transmission or manual transfer case) — Full-size floor console (included with bucket seats) — Overhead console — Overhead console with Universal Garage Door Opener (included in Luxury Group) DOOR LOCKS — Manual door locks (Regular Cab only) — Power door locks (included in Power and Remote Entry Group on Regular Cab Tradesman) — Keyless Enter * no Grue FLOOR COVERING — Black vinyl (not available on Mega Cab) — Carpet (included in Popular Equipment Group)	- 0 S P S P P S P/S S		- 0 - S P S P P S P -	S - 0 - S P S P S P - S P - S - S P P - S P P - S P P - S P P - S P P - S P P - S P P - S P P - S P P P - S P P P P	- 0 - S P - S P P - S S - S	S S P S P - S - S P - S - S	- S 0 S P - S S S	P - S S S - S - S S - S	P - S 0 S P S S - S S - S	S 0 0
INTERIOR FEATURES AIR CONDITIONING AIR CONDITIONING WITH DUAL-ZONE CONTROL AUXILIARY INSTRUMENT PANEL SWITCHES — N / A with Comfort Group or with Uconnect* 3.0 or 5.0 systems (late availability) BEZEL, CENTER STACK — Black — Color-keyed — Woodgrain — Real wood CIGAR LIGHTER (INCLUDED IN SMOKER'S GROUP) CLUSTER — 3.5-inch Electronic Vehicle Information Center (EVIC) — 7-inch Thin Film Transistor (TFT) (included in Luxury Group) — 7-inch TFT (with Laramie Longhorn filigree) — 7-inch TFT (with unique Laramie Limited detail) CONSOLE — Mini floor console (included with 6-speed manual transmission or manual transfer case) — Full-size floor console (included with bucket seats) — Overhead console — Overhead console with Universal Garage Door Opener (included in Luxury Group) DOOR LOCKS — Manual door locks (Regular Cab only) — Power door locks (included in Power and Remote Entry Group on Regular Cab Tradesman) — Keyless Enter 'n Go™ FLOOR COVERING — Black vinyl (not available on Mega Cab) — Carpet (included in Popular Equipment Group) FLOOR MATS — Front, carpeted (Regular Cab only); included in Tradesman	- 0 S P S P S P P S S - S P/S		- 0 - S P S P P P S P - S - O	S - 0 - S P S P P S P S - 0	- 0 - S P - S P P - S S O		- S O S P P P - S - S O S	P - S S S - S - S 0	P - S 0 S P S - S - S 0 - S	S 0
INTERIOR FEATURES AIR CONDITIONING WITH DUAL-ZONE CONTROL AUXILIARY INSTRUMENT PANEL SWITCHES — N / A with Comfort Group or with Uconnect* 3.0 or 5.0 systems (late availability) BEZEL, CENTRES STACK — Black — Color-keyed — Woodgrain — Real wood CIGAR LIGHTER (INCLUDED IN SMOKER'S GROUP) CLUSTER — 3.5-inch Electronic Vehicle Information Center (EVIC) — 7-inch Thin Film Transistor (TFT) (included in Luxury Group) — 7-inch TFT (with Laramie Longhorn filigree) — 7-inch TFT (with Laramie Longhorn filigree) — 7-inch TFT (with unique Laramie Limited detail) CONSOLE — Mini floor console (included with 6-speed manual transmission or manual transfer case) — Full-size floor console (included with bucket seats) — Overhead console — Overhead console with Universal Garage Door Opener (included in Luxury Group) DOOR LOCKS — Manual door locks (Regular Cab only) — Power door locks (included in Power and Remote Entry Group on Regular Cab Tradesman) — Keyless Enter * no Gru FLOOR COVERING — Black vinyl (not available on Mega Cab) — Carpet (included in Popular Equipment Group) FLOOR MATS — Front, carpeted (Regular Cab only; included in Tradesman) Popular Equipment Group; requires carpet floor covering) — Front and rear, carpeted (included in Popular Equipment Group; — Front and rear, carpeted (included in Popular Equipment Group; — Front and rear, carpeted (included in Popular Equipment Group; — Front and rear, carpeted (included in Popular Equipment Group;	- 0 S P S P P S P/S - S P		- 0 - S P S P P - S P P - S S P P S S P P S S P P P S S P P P S S P P P P S S P P P P S S P P P P S S P P P P S S P P P P S S P P P P S S P P P P S S P P P P S S P P P P P S S P P P P P S S P P P P P S S P P P P P S S P P P P P S S P P P P P S S P P P P P S S P P P P P S S P P P P P S S P P P P P S S P P P P P P S S P P P P P P S S P P P P P S S P P P P P P S S P P P P P P S S P P P P P P S S P P P P P P S S P P P P P S S P P P P P P S S P P P P P P S S P P P P P P S S P	S - 0 - S P S P P S P S - 0	- 0 - S P - S P P - S S O		- S O S P P P - S - S O S	P - S S S - S - S 0	P - S 0 S P S - S - S 0 - S	S 0
INTERIOR FEATURES AIR CONDITIONING AIR CONDITIONING WITH DUAL-ZONE CONTROL AUXILIARY INSTRUMENT PANEL SWITCHES — N / A with Comfort Group or with Uconnect* 3.0 or 5.0 systems (late availability) BEZEL, CENTER STACK — Black — Color-keyed — Woodgrain — Real wood CIGAR LIGHTER (INCLUDED IN SMOKER'S GROUP) CLUSTER — 3.5-inch Electronic Vehicle Information Center (EVIC) — 7-inch Thin Film Transistor (TFT) (included in Luxury Group) — 7-inch TFT (with Laramie Longhorn filigree) — 7-inch TFT (with unique Laramie Limited detail) CONSOLE — Mini floor console (included with 6-speed manual transmission or manual transfer case) — Full-size floor console (included with bucket seats) — Overhead console — Overhead console with Universal Garage Door Opener (included in Luxury Group) DOOR LOCKS — Manual door locks (Regular Cab only) — Power door locks (included in Power and Remote Entry Group on Regular Cab Tradesman) — Keyless Enter 'n Go™ FLOOR COVERING — Black vinyl (not available on Mega Cab) — Carpet (included in Popular Equipment Group) FLOOR MATS — Front, carpeted (Regular Cab only) included in Tradesman Papular Equipment Group; requires carpet floor covering) — Front and rear, carpeted (included in Popular Equipment Group; requires carpet floor covering)	- 0 S P S P P S P/S - S P P	- S P S S S S P P -	- 0 - S P S P P S P P S S P S S S S	S - 0 - S P S P P - S P P - S S P P - S S - 0 S S S S S S S S S S S S S S - S	- 0 - S P - S P P - S S O		- S O - S - S O - S - S	P - S S S - S - S - S - S - S -	P - S 0 S P S - S - S 0 - S	S 0
INTERIOR FEATURES AIR CONDITIONING WITH DUAL-ZONE CONTROL AUXILIARY INSTRUMENT PANEL SWITCHES — N / A with Comfort Group or with Uconnect* 3.0 or 5.0 systems (late availability) BEZEL, CENTRES STACK — Black — Color-keyed — Woodgrain — Real wood CIGAR LIGHTER (INCLUDED IN SMOKER'S GROUP) CLUSTER — 3.5-inch Electronic Vehicle Information Center (EVIC) — 7-inch Thin Film Transistor (TFT) (included in Luxury Group) — 7-inch TFT (with Laramie Longhorn filigree) — 7-inch TFT (with Laramie Longhorn filigree) — 7-inch TFT (with unique Laramie Limited detail) CONSOLE — Mini floor console (included with 6-speed manual transmission or manual transfer case) — Full-size floor console (included with bucket seats) — Overhead console — Overhead console with Universal Garage Door Opener (included in Luxury Group) DOOR LOCKS — Manual door locks (Regular Cab only) — Power door locks (included in Power and Remote Entry Group on Regular Cab Tradesman) — Keyless Enter * no Gru FLOOR COVERING — Black vinyl (not available on Mega Cab) — Carpet (included in Popular Equipment Group) FLOOR MATS — Front, carpeted (Regular Cab only; included in Tradesman) Popular Equipment Group; requires carpet floor covering) — Front and rear, carpeted (included in Popular Equipment Group; — Front and rear, carpeted (included in Popular Equipment Group; — Front and rear, carpeted (included in Popular Equipment Group; — Front and rear, carpeted (included in Popular Equipment Group;	- 0 S P P S P P S P/S - S P P	- S P S S S S P P -	- 0 - S P S P S P - S S S S	S - 0 - S P S P P - S P P - S S P P - S S - 0 S S S S S S S S S S S S S S - S	- 0 - S P - S P P - S S O		- S O - S - S O - S - S	P - S S S - S - S - S - S - S -	P - S 0 S P S - S - S 0 - S	S 0
INTERIOR FEATURES AIR CONDITIONING WITH DUAL-ZONE CONTROL AUXILIARY INSTRUMENT PANEL SWITCHES — N / A with Comfort Group or with Uconnect* 3.0 or 5.0 systems (late availability) BEZEL, CENTER STACK — Black — Color-keyed — Woodgrain — Real wood CIGAR LIGHTER (INCLUDED IN SMOKER'S GROUP) CLUSTER — 3.5-inch Electronic Vehicle Information Center (EVIC) — 7-inch Thin Film Transistor (TFT) (included in Luxury Group) — 7-inch TFT (with Laramie Lunighror filigree) — 7-inch TFT (with Laramie Longhorn filigree) — 7-inch TFT (with unique Laramie Limited detail) CONSOLE — Mini floor console (included with 6-speed manual transmission or manual transfer case) — Full-size floor console (included with bucket seats) — Overhead console — Overhead console with Universal Garage Door Opener (included in Luxury Group) DOOR LOCKS — Manual door locks (Regular Cab only) — Power door locks (included in Power and Remote Entry Group on Regular Cab Tradesman) — Keyless Enter 'n Go™ FLOOR COVERING — Black vinyl (not available on Mega Cab) — Carpet (included in Popular Equipment Group) FLOOR MATS — Front, carpeted (Regular Cab only; included in Tradesman Popular Equipment Group; requires carpet floor covering) — Front and rear, carpeted (included in Popular Equipment Group; requires carpet floor covering) — Front and rear, Luxury				S - 0 - S - 0 S - 0 - S - 0 - 0 S - 0 - 0	- O O O O O O O O O O O O O O O O O O O		- S O S S O - S S	P - S S S - S - S - S - S - S -	P	S O O O O O O O O O O O O O O O O O O O
INTERIOR FEATURES AIR CONDITIONING WITH DUAL-ZONE CONTROL AUXILIARY INSTRUMENT PANEL SWITCHES — N / A with Comfort Group or with Uconnect* 3.0 or 5.0 systems (late availability) BEZEL, CENTER STACK — Black — Color-keyed — Woodgrain — Real wood CIGAR LIGHTER (INCLUDED IN SMOKER'S GROUP) CLUSTER — 3.5-inch Electronic Vehicle Information Center (EVIC) — 7-inch Thin Film Transistor (TFI) (included in Luxury Group) — 7-inch TFIF (with Laramie Longhorn filigree) — 7-inch TFIF (with Laramie Longhorn filigree) — 7-inch TFIF (with unique Laramie Limited detail) CONSOLE — Mini floor console (included with 6-speed manual transmission or manual transfer case) — Full-size floor console (included with bucket seats) — Overhead console — Overhead console with Universal Garage Door Opener (included in Luxury Group) DOR LOCKS — Manual door locks (Regular Cab only) — Power door locks (Included in Power and Remote Entry Group on Regular Cab Tradesman) — Keyless Enter 'n Go™ FLOOR MATS — Front, carpeted (Regular Cab only; included in Tradesman Popular Equipment Group; requires carpet floor covering) — Front and rear, carpeted (included in Popular Equipment Group; requires carpet floor covering) — Front and rear, luxury MIRRORS — Rearview day / night				S - 0 - S 0 S 0 S 0	- 0 - S P - S P P - S - S S 		- S O - S - S O - S - S - S - S	P - S S S - S - S - S - S - S -	P	S O O O O O O O O O O O O O O O O O O O
INTERIOR FEATURES AIR CONDITIONING WITH DUAL-ZONE CONTROL AUXILIARY INSTRUMENT PANEL SWITCHES — N / A with Comfort Group or with Uconnect* 3.0 or 5.0 systems (late availability) BEZEL, CENTER STACK — Black — Color-keyed — Woodgrain — Real wood CIGAR LIGHTER (INCLUDED IN SMOKER'S GROUP) CLUSTER — 3.5-inch Electronic Vehicle Information Center (EVIC) — 7-inch Thin Film Transistor (TFT) (included in Luxury Group) — 7-inch Trif (with Laramie Longhorn filigree) — 7-inch Trif (with Laramie Longhorn filigree) — 7-inch Trif (with unique Laramie Limited detail) CONSOLE — Mini floor console (included with 6-speed manual transmission or manual transfer case) — Full-size floor console (included with bucket seats) — Overhead console — Overhead console with Universal Garage Door Opener (included in Luxury Group) DOOR LOCKS — Manual door locks (Regular Cab only) — Power door locks (included in Power and Remote Entry Group on Regular Cab Tradesman) — Keyless Enter 'n Go™ FLOOR COVERING — Black vinyl (not available on Mega Cab) — Carpet (included in Popular Equipment Group) FLOOR MATS — Front, carpeted (Regular Cab only; included in Tradesman Popular Equipment Group; requires carpet floor covering) — Front and rear, carpeted (included in Popular Equipment Group; requires carpet floor covering) — Front, rubber (Regular Cab only; requires carpet floor covering) — Front and rear, curbeer — Front and rear, curber of included with Uconnect 3.0, 5.0 and 6.4A systems, without Luxury Group)				S - O S - O S - S - S - S - S S - S - S	- 0 - S S S S		- S O S S O - S S	P - S S S S	P	S O O O O O O O O O O O O O O O O O O O
INTERIOR FEATURES AIR CONDITIONING WITH DUAL-ZONE CONTROL AUXILIARY INSTRUMENT PANEL SWITCHES — N / A with Comfort Group or with Uconnect* 3.0 or 5.0 systems (late availability) BEZEL, CENTER STACK — Black — Color-keyed — Woodgrain — Real wood CIGAR LIGHTER (INCLUDED IN SMOKER'S GROUP) CLUSTER — 3.5-inch Electronic Vehicle Information Center (EVIC) — 7-inch Tifn Film Transistor (TFI) (included in Luxury Group) — 7-inch TFT (with Laramie Longhorn filigree) — 7-inch TFT (with Laramie Longhorn filigree) — 7-inch TFT (with unique Laramie Limited detail) CONSOLE — Mini floor console (included with 6-speed manual transmission or manual transfer case) — Full-size floor console (included with bucket seats) — Overhead console — Overhead console — Overhead console with Universal Garage Door Opener (included in Luxury Group) DOOR LOCKS — Manual door locks (Regular Cab only) — Power door locks (included in Power and Remote Entry Group on Regular Cab Tradesman) — Keyless Enter in Go ^{3M} FLOOR COVERING — Black vinyl (not available on Mega Cab) — Carpet (included in Popular Equipment Group; FLOOR MATS — Front, carpeted (Regular Cab only; included in Tradesman Popular Equipment Group; requires carpet floor covering) — Front and rear, carpeted (included in Popular Equipment Group; requires carpet floor covering) — Front and rear, luxury MIRRORS — Rearview day / night — Rearview day / night with microphone (included with Uconnect 3.0, 5.0 and 8.44 systems, without Luxury Group) — Rearview day - fight with microphone (included with Uconnect 3.0, 5.0 and 8.44 systems, without Luxury Group) — Rearview auto-dimming with microphone (included with Uconnect 3.0, 5.0 and 8.44 systems, without Luxury Group) — Rearview day - fight with microphone (included with Uconnect 3.0, 5.0 and 8.44 systems, without Luxury Group) — Rearview auto-dimming with microphone (included with Uconnect 3.0, 5.0 and 8.44 systems, without Luxury Group) — Rearview auto-dimming with microphone (included with Uconnect 3.0, 5.0 and 8.44 systems, without Lu				S - 0 - S 0 S 0 S 0	- O O O O O O O O O O O O O O O O O O O		- S O S S O - S S	P - S S S - S - S - S - S - S -	P	S O O O O O O O O O O O O O O O O O O O
INTERIOR FEATURES AIR CONDITIONING WITH DUAL-ZONE CONTROL AUXILIARY INSTRUMENT PANEL SWITCHES — N / A with Comfort Group or with Uconnect* 3.0 or 5.0 systems (late availability) BEZEL, CENTER STACK — Black — Color-keyed — Woodgrain — Real wood CIGAR LIGHTER (INCLUDED IN SMOKER'S GROUP) CLUSTER — 3.5-inch Electronic Vehicle Information Center (EVIC) — 7-inch Thin Film Transistor (TFT) (included in Luxury Group) — 7-inch Trif (with Laramie Longhorn filigree) — 7-inch Trif (with Laramie Longhorn filigree) — 7-inch Trif (with unique Laramie Limited detail) CONSOLE — Mini floor console (included with 6-speed manual transmission or manual transfer case) — Full-size floor console (included with bucket seats) — Overhead console — Overhead console with Universal Garage Door Opener (included in Luxury Group) DOOR LOCKS — Manual door locks (Regular Cab only) — Power door locks (included in Power and Remote Entry Group on Regular Cab Tradesman) — Keyless Enter 'n Go™ FLOOR COVERING — Black vinyl (not available on Mega Cab) — Carpet (included in Popular Equipment Group) FLOOR MATS — Front, carpeted (Regular Cab only; included in Tradesman Popular Equipment Group; requires carpet floor covering) — Front and rear, carpeted (included in Popular Equipment Group; requires carpet floor covering) — Front, rubber (Regular Cab only; requires carpet floor covering) — Front and rear, curbeer — Front and rear, curber of included with Uconnect 3.0, 5.0 and 6.4A systems, without Luxury Group)				S - O S - O S - S - S - S - S S - S - S	- 0 - S S S S		- S O S S O - S S	P - S S S S	P	S O O O O O O O O O O O O O O O O O O O
INTERIOR FEATURES AIR CONDITIONING WITH DUAL-ZONE CONTROL AUXILIARY INSTRUMENT PANEL SWITCHES — N / A with Comfort Group or with Uconnect* 3.0 or 5.0 systems (late availability) BEZEL, CENTER STACK — Black — Color-keyed — Woodgrain — Real wood CIGAR LIGHTER (INCLUDED IN SMOKER'S GROUP) CLUSTER — 3.5-inch Electronic Vehicle Information Center (EVIC) — 7-inch Thin Film Transistor (TFT) (included in Luxury Group) — 7-inch TFT (with Laramie Longhorn filigree) — 7-inch TFT (with Laramie Longhorn filigree) — 7-inch TFT (with unique Laramie Limited detail) CONSOLE — Mini floor console (included with 6-speed manual transmission or manual transfer case) — Full-size floor console (included with bucket seats) — Overhead console — Overhead console with Universal Garage Door Opener (included in Luxury Group) DOR LOCKS — Manual door locks (Regular Cab only) — Power door locks (Included in Power and Remote Entry Group on Regular Cab Tradesman) — Keyless Enter in Go™ FLOOR MATS — Front, carpeted (Regular Cab only; included in Tradesman Popular Equipment Group; requires carpet floor covering) — Front and rear, carpeted (included in Popular Equipment Group; requires carpet floor covering) — Front and rear, carpeted (included in Popular Equipment Group; requires carpet floor covering) — Front and rear, luxury MIRRORS — Rearview day / night with microphone (included with Uconnect 3.0, 5.0 and 8.44 systems, without Luxury Group) — Rearview auto-dimming with withor display (included with Cargo-View Camera ^[5] or with Uconnect 3.0 system and back-up camera ^[6] or with Uconnect 3.0 system and back-up camera ^[6] or with Uconnect 3.0 system and back-up camera ^[7]				S S S S S P P P P	- 0 - S S S P		- S O - S S O - S S P P	P - S S S S S S S S S S S S P	P	S O O O O O O O O O O O O O O O O O O O
INTERIOR FEATURES AIR CONDITIONING WITH DUAL-ZONE CONTROL AUXILIARY INSTRUMENT PANEL SWITCHES — N / A with Comfort Group or with Uconnect* 3.0 or 5.0 systems (late availability) BZEEL, CENTER STACK — Black — Color-keyed — Woodgrain — Real wood CIGAR LIGHTER (INCLUDED IN SMOKER'S GROUP) CLUSTER — 3.5-inch Electronic Vehicle Information Center (EVIC) — 7-inch Thir Film Transistor (TFT) (included in Luxury Group) — 7-inch TFT (with Laramie Longhorn filigree) — 7-inch TFT (with unique Laramie Limited detail) CONSOLE — Mini floor console (included with 6-speed manual transmission or manual transfer case) — Full-size floor console (included with bucket seats) — Overhead console — Overhead console with Universal Garage Door Opener (included in Luxury Group) DORN LOCKS — Manual door locks (Regular Cab only) — Power door locks (included in Power and Remote Entry Group on Regular Cab Tradesman) — Keyless Enter in Go* FLOOR COVERING — Black vinyl (not available on Mega Cab) — Carpet (included in Popular Equipment Group; FLOOR COVERING — Black vinyl (not available on Mega Cab) — Carpet (included in Popular Equipment Group; requires carpet floor covering) — Front and rear, carpeted (included in Popular Equipment Group; requires carpet floor covering) — Front and rear, Luxury MIRRORS — Rearview day / night — Rearview day / night with microphone (included with Uconnect 3.0, 5.0 and 8.4 systems, without uxury Group) — Rearview auto-dimming with video display (included with Luxury Group) — Rearview auto-dimming with video display (included with Cargo-View Camera*) in the company of the c				S - O - S - O S - O - S P	- 0 - S S S S S		- S O - S - S S S - S S S - S S S - S S S - S S S - S S S S - S S S S - S	P - S	P	S O O O O O O O O O O O O O O O O O O O

					ı	RAI	M 2	250	0/	350	00 BUYER'S GUIDE
	TRADESMAN REG / CREW	POWER WAGON® TRADESMAN CREW	SLT REG/CREW/MEGA	BIG HORN / LONE STAR CREW / MEGA	OUTDOORSMAN CREW	POWER WAGON CREW	LARAMIE CREW / MEGA	POWER WAGON LARAMIE CREW	LARAMIE LONGHORN CREW / MEGA	ARAMIE LIMITED SREW / MEGA	
CPOS PACKAGE	2TA	2TB		2TZ/2TY	211	2TP	2TH	2TJ	2TK	2TM	CPOS PACKAGE
INTERIOR FEATURES (continued) POWER SUNROOF (NOT AVAILABLE WITH REGULAR CAB)		- I	0	0	0	0	0	0	0	0	TIRES AND WHEELS (c - 20 x 8-inch polished aluminum with
SEATS — Manually adjustable driver and front-passenger seat	Р	Р	S	_	_	s	_	_	_	_	- 20 x 8-inch polished aluminum with
(included with *TX and *V9 seats) — Ten-way power driver's seat and manual front-passenger seat	•	ŀ.									with Monotone paint) — Steel spare
(included with *M9 and *MJ seats)	-	_	Р	S	S	P	-	-	_	-	3500 Single Rear Wheel
 Ten-way power driver's seat with memory and 6-way power front-passenger seat (included with *VL, *GJ, *XJ and *DJ seats) 	-	-	-	-	-	-	S	s	S	s	— 18 x 8-inch steel painted — 18 x 8-inch steel chrome-clad (incl
Two-way power lumbar support (included with *M9 and *MJ seats)	-	-	Р	S	S	Р	S	S	S	S	— 18 x 8-inch polished forged aluminu
Heated front seats (included in Comfort Group) Heated rear seats (Crew Cab and Mega Cab® only; included with *GJ seats)	_	-	_	P	P _	P	S	S	S	S	— 18 x 8-inch polished aluminum
Ventilated front seats	_	-	-	-	=	-	S	S	S	S	 18 x 8-inch polished aluminum with 18 x 8-inch polished aluminum with
— Ram Work-Grade Vinyl	0	0	_ S	=	-	-	_	=	-	-	(included with Monotone paint)
STEERING WHEEL — Urethane — Leather-wrapped with audio controls (included in Luxury Group)	S -	S -	P	S	S	S P	_	=	=	=	 20 x 8-inch aluminum painted Black 20 x 8-inch aluminum painted Satir
- Leather-wrapped, heated with audio controls (included in Comfort Group)	=	=	=	P	P	=	S	S	-	-	— 20 x 8-inch polished aluminum with
Leather-wrapped, heated, with real wood and audio controls STORAGE — Behind the seat (Regular Cab and Mega Cab)	_ S	Η=	_ S	_ 	_ S	-	_ S	_	S	S	— 20 x 8-inch polished aluminum with (optional with Monotone paint)
 Front center-seat-cushion storage (included in *VL and *M9 seats) 	-	-	Р	Р	Р	Р	P	Р	-	-	— Steel spare
Rear, underseat compartment (Crew Cab only) Rear, in-floor storage boxes (Crew Cab only)	S	S	S	S	S	S	S	S	S	S	3500 Dual Rear Wheel — 17 x 6-inch steel painted
Flat-folding load floor (Crew Cab only; included in *M9 seats and above)	-	-	Р	S	S	Р	S	S	S	S	— 17 x 6-inch steel with chrome finish (
VISORS — Passenger-side, with vanity mirror — Driver and passenger-side, with illuminated vanity mirror	_	-	S	S	_	S	_	-	_	-	17 x 6-inch polished aluminum 17 x 6-inch polished aluminum with
(included with Luxury Group)	-	-	Р	P	S	P	S	S	S	S	— 17-inch steel spare (included with [
WINDOWS — Manual windows (Regular Cab only) — Power windows, front one-touch down (Regular Cab; included in	S	-	-	-	_	-	_	-	_	-	SAFETY AND SECURITY AIR BAGS[17] — Multistage front and k
Power and Remote Entry Group)	Р	_	S	_	-	-	-	-	_	_	— Supplemental side-curtain
Power windows, front one-touch up / down (Crew Cab and Mega Cab) Rear fixed window	S	S	S _	S _	S _	S _	S _	S _	<u>s</u>	S -	— Supplemental front-seat side-mour
Rear sliding window, manual (Regular Cab)	0	-	S	=	=	=	=	=		=	BRAKES — Four-wheel antilock disc brackets CARGO-VIEW CAMERA ^[2] (requires Uco
Rear sliding window, power (Crew Cab and Mega Cab)	_	-	S	S	S	S	S	S	S	S	ELECTRONIC STABILITY CONTROL[16]
Rear window defroster (requires rear sliding window) UCONNECT®	_	_	0	0	0	0	0	0	0	0	Roll Mitigation, Hill Start Assist, Rain Bi All-Speed Traction Control and Trailer S
CONNECTIVITY — 12-volt DC auxiliary	S	S	S	S	S	S	S	S	S	S	ELECTRONIC TRAILER BRAKE CONTRO
— II5-volt AC auxiliary (included with *M9 and *MJ seats) — 2.5-amp charging USB port (included with Uconnect 5.0, 8.4A	_	-	P	S	S	P	S	S	S	S	KEY ALIKE (3500 only; N / A with Keyle PARKSENSE® REAR PARK ASSIST ^[2]
and 8.4AN systems, or *M9 and *MJ seats)	Р	P	Р	Р	S	Р	S	S	S	S	PARKVIEW® REAR BACK-UP CAMERA[2] -
MEDIA HUB (included with Uconnect 3.0 and 5.0 systems) — I.5-amp fully functional USB port, auxiliary jack for mobile devices	S	S	S	S	-	S	_	-	-	-	Uconnect 3.0 system or on-screen with Ca REMOTE KEYLESS ENTRY — Controls f
MEDIA HUB (included with Uconnect 8.4A and 8.4AN systems)	-	-	Р	Р	S	Р	S	S	S	S	RamBox® System, illuminated entry sys Tradesman Popular Equipment or Powe
 I.5-amp fully functional USB port, auxiliary jack for mobile devices and SD card slot 											REMOTE START (requires automatic tra
RCALL / ECALL (packaged with Uconnect 8.4A and 8.4AN systems)	-	-	Р	Р	S	Р	S	S	S	S	SECURITY ALARM — Detects break-in
SINGLE-DISC CD PLAYER SIRIUSXM® SATELLITE RADIO ^[5] (included in Tradesman Popular Equipment Group)	0 P	0 P	0	0	0	0 S	0 S	0 S	0	0	SENTRY KEY® THEFT-DETERRENT SYS TIRE PRESSURE INFORMATION SYSTE
SIRIUSXM TRAFFIC ^[5] AND SIRIUSXM TRAVEL LINK ^[14] (included with	Р	P	3	S P	S P	P	P	P	S	S	TIRE PRESSURE MONITORING (TPM) v
Uconnect 8.4AN system) SPEAKER SYSTEMS — Six-speakers	S	S	S	S	S	S	-	P	-	-	PACKAGES / EQUIPMENT BLACK APPEARANCE GROUP — Include
— Six premium speakers (Regular Cab only)	-	-	0	-	-	- 2	_	_	=	=	mirrors, Black Ram tailgate badge, Black
Nine amplified speakers with subwoofer (Surround Sound Surround Sound State (Surround Sound Sound Sound Sound State (Surround Sound Sou	_	-	0	0	0	0	s	s	s	s	projector headlamps and LED taillamps, l Black grille and 20-inch Black painted w
requires ADA and *M9 or higher seat) SYSTEM CONTROLS — Steering wheel-mounted audio controls (included in			Р	s	S	Р	S	s	s	s	BOX DELETE — Regular Cab, Crew Cab
Luxury Group)	S	S	г	,	3	r	3	3	3	-	CHROME APPEARANCE GROUP — Inclu grille surround and steel chrome-clad w
UCONNECT SYSTEMS — Uconnect 3.0 AM / FM — Uconnect 5.0 AM / FM / SAT / Bluetooth® (5-inch touchscreen display)	0	0	S	S	=	S	=	=		=	chrome finish (DRW) CHROME LIMITED APPEARANCE GROU
Uconnect 8.4A AM / FM / SAT / Bluetooth / Access [6] / NAV-ready (9.4 inch to whence a display)	_	-	0	0	s	0	s	s	_	_	body-color wheel flares and chrome bur
(8.4-inch touchscreen display) — Uconnect 8.4AN AM / FM / SAT / Bluetooth / Access ^[6] / NAV (8.4-inch					0		0	_		s	COLD WEATHER GROUP — Includes en cover (diesel only)
touchscreen display)	_	<u> </u>	_	0	0	0	0	0	S	3	COMFORT GROUP — Includes heated cli
UCONNECT VOICE COMMAND ^[4] (included with Uconnect 5.0, 8.4A and 8.4AN systems)	P	P	S	S	S	S	S	S	S	S	wheel (requires *M9 or *MJ seats; inclu remote start (with automatic transmission
TIRES AND WHEELS											CONVENIENCE GROUP — Auto High-Be
TIRES — 2500 — LT245/70R17E BSW All-Season tires	S	-	-	-	-	-	-	-	-	-	rain-sensing wipers (N / A with Cargo-V DOT-CERTIFIED ROADSIDE SAFETY KIT
- LT285/70RI7D OWL All-Terrain tires	-	S	-	-	-	S _	-	S	_	-	three reflecting triangles, two red vinyl
 LT275/70RI8E BSW All-Season tires (included with Chrome Appearance Group) LT275/70RI8E OWL On- / Off-Road tires (included with Popular Equipment) 	P	-	S	S	_	-	S	_	S	-	DUAL REAR WHEEL GROUP — 3500 on (includes clearance lamps for the cab, l
Group)	0	-	P/0	0	S	_	0	_	0	_	FIFTH-WHEEL / GOOSENECK TOWING P
 LT285/60R20E OWL On- / Off-Road tires (included with optional 20-inch wheels) 	-	-	Р	P	Р	-	P	-	Р	s	harness connector and mounting provision LUXURY GROUP — Includes 7-inch EVI
- Full-size spare tire	S	S	S	S	S	S	S	S	S	S	illuminated vanity mirror, auto day / nig
Add full-size spare (requires Box Delete) 3500 Single Rear Wheel	0	-	0	0	_	-	-	-	-	-	with signal and puddle lamps, overhead Opener; for 2TG / 2TP only: leather-wra
- LT275/70RI8E BSW All-Season tires	S	-	S	S	_	_	S	_	S	_	glove box lamp, underhood lamp; for 2T
LT275/70R18E OWL On- / Off-Road tires (included with Popular Equipment Group)	0	-	P/0	0	-	-	0	-	0	-	POPULAR EQUIPMENT GROUP — Includ carpeted flooring, floor mats, remote key
- LT285/60R20E OWL On- / Off-Road tires (included with	_	-	0	0	_	-	0	_	0	s	POPULAR EQUIPMENT GROUP — Prem
optional 20-inch wheels) 3500 Dual Rear Wheel		-									seat, fog lamps, OWL tires (Regular Cal POWER AND REMOTE ENTRY GROUP –
- LT235/80R17E BSW All-Season tires	S	-	S	S	-	-	S	-	S	S	remote keyless entry, power heated mir
LT235/80R17E OWL On- / Off-Road tires (included with Popular Equipment Group)	0	-	0/P	0	-	-	0	-	0	0	(Regular Cab only) PROTECTION GROUP (4x4 ONLY) — In
WHEELS - 2500	s	-	_	_	_	-	_	_	_	_	case skid plate
17 x 7.5-inch steel painted 17 x 8-inch polished forged aluminum	_	S	-	-	_	S	_	S	-	-	SMOKER'S GROUP — Includes removal SNOW CHIEF GROUP — 4x4 SRW mode
- I8 x 8-inch steel painted	0	-	-	-	-	-	-	-	-	-	5.7L HEMI® V8, 220-amp alternator for
18 x 8-inch steel chrome-clad (included with Chrome Appearance Group) 18 x 8-inch polished forged aluminum	P —	-	0	- S	_ S	-	_	-	-	-	antispin differential for 2500 models, tr switches for the instrument panel cente
— 18 x 8-inch polished aluminum	-	-	-	Ĕ	-	-	S	-	-	-	LT275/70RI8 OWL On- / Off-Road tires SNOWPLOW PREP GROUP — I80-amp
- 18 x 8-inch polished aluminum with White Gold pockets	-	-	-	-	-	-	_	-	S	-	transfer case skid plate (4x4 models on
 18 x 8-inch polished aluminum with Silver pockets (included with Monotone paint) 	-	_	-	_	-	_	-	_	P	_	_
20 x 8-inch aluminum painted Black wheel (included with Black Appearance Group)	-	-	-	Р	-	-	Р	-	-	-	C=Standard D=Ontin1 D-D4 ()
20 x 8-inch aluminum painted Satin Carbon with chrome inserts	-	-	0	0	0	_	0	_	-	S	S = Standard. 0 = Optional. P = Part of pack Note: some features and/or applications may

CPOS PACKAGE	TRADESMAN REG/CREW	POWERWAGON TRADESMAN CREW	SLT REG/CREW/MEG	BIG HORN /LONE S	LT CREW	A12 POWERWAGON CREW	HI CREW/MEGA	F12 POWERWAGON LARAMIE CREW	AT CREW/MEGA	MTS LARAMELIMITED CREW/MEGA
TIRES AND WHEELS (continued)	LIA	210	LIU	LILILII	211	211	21111	210	LIK	LIIVI
— 20 x 8-inch polished aluminum with White Gold pockets	_	-	-	-	-	-	_	-	0	-
— 20 x 8-inch polished aluminum with Silver pockets (optional	_	_	_	_	_	_	_	_	0	_
with Monotone paint) — Steel spare	S	S	S	S	S	S	S	S	S	S
3500 Single Rear Wheel	S		Ů	Ů		-		Ů	-	Ť
— 18 x 8-inch steel painted	-	_	_	_	_			_		_
— 18 x 8-inch steel chrome-clad (included in Chrome Appearance Group)	P _	_	S	-	_	_	_	Ε.	_	=
— 18 x 8-inch polished forged aluminum — 18 x 8-inch polished aluminum		-	0	S	_	=	_ S	E	=	H
18 x 8-inch polished aluminum with White Gold pockets	_	_	-	-	_	-	_	-	S	-
— 18 x 8-inch polished aluminum with Silver pockets		_	_						Р	_
(included with Monotone paint)										
— 20 x 8-inch aluminum painted Black (included with Black Appearance Group)	_	=	-	P 0	_	=	P 0	=	_	-
20 x 8-inch aluminum painted Satin Carbon with chrome inserts 20 x 8-inch polished aluminum with White Gold pockets		_	0	_	=	_	U —	\vdash	0	S -
- 20 x 8-inch polished aluminum with Silver pockets									0	
(optional with Monotone paint)		_	_	_	_	_		_	-	二
— Steel spare	S	-	S	S	-	_	S	_	S	S
3500 Dual Rear Wheel - I7 x 6-inch steel painted	S	-	-	-	-	-	-	-	-	-
17 x 6-inch steel painted 17 x 6-inch steel with chrome finish (included in Chrome Appearance Group)	P	_	S	S	_	_	_	-	_	-
- 17 x 6-inch polished aluminum	Ė	-	0	0	-	-	S	-	-	S
— 17 x 6-inch polished aluminum with Laramie Longhorn cap	-	_	-	_	_	-	_	-	S	_
— 17-inch steel spare (included with DRW)	S	-	S	S	-	-	S	-	S	S
SAFETY AND SECURITY AND BACCITY Multiple of front and lines helpton	0	c	-		C		C		0	_
AIR BAGS [17] — Multistage front and knee bolster — Supplemental side-curtain	S	S	S	S	S	S	S	S	S	S
- Supplemental side-currain - Supplemental front-seat side-mounted	S	S	S	S	S	S	S	S	S	S
BRAKES — Four-wheel antilock disc brakes	S	S	S	S	S	S	S	S	S	S
CARGO-VIEW CAMERA ^[2] (requires Uconnect 8.4A or 8.4AN systems)	-	_	0	0	0	0	0	0	0	0
ELECTRONIC STABILITY CONTROL[16] — Includes Brake Assist, Electronic										
Roll Mitigation, Hill Start Assist, Rain Brake Support, Ready Alert Braking, All-Speed Traction Control and Trailer Sway Control ^[16]	S	S	S	S	S	S	S	S	S	S
ELECTRONIC TRAILER BRAKE CONTROLLER	0	0	S	S	S	S	S	S	S	S
KEY ALIKE (3500 only; N / A with Keyless Enter 'n Go™; late availability)	0	0	0	0	0	0	0	0	0	0
PARKSENSE® REAR PARK ASSIST[2]	0	0	0	0	0	0	S	S	S	S
PARKVIEW® REAR BACK-UP CAMERA[2] — Video displayed in rearview mirror with	0	0	0	0	0	0	S	s	S	s
Uconnect 3.0 system or on-screen with Cargo-View Camera [2] with other systems REMOTE KEYLESS ENTRY — Controls for power door locks, tailgate,										
RamBox® System, illuminated entry system, panic alarm (included in	Р	Р	S	s	S	s	S	s	S	s
Tradesman Popular Equipment or Power and Remote Entry Group)										
REMOTE START (requires automatic transmission)	_	_	0	S	S	0	0	0	S	S
SECURITY ALARM — Detects break-in	_	_	0	0	S	0	S	S	S	S
SENTRY KEY® THEFT-DETERRENT SYSTEM — Engine immobilizer TIRE PRESSURE INFORMATION SYSTEM WITHOUT ALERT (3500 models only)	S	S	S	S	S _	S	S	8	S	S
TIRE PRESSURE MONITORING (TPM) with EVIC display and alert (2500 only)	S	S	S	S	S	S	S	S	S	S
PACKAGES / EQUIPMENT GROUPS										
BLACK APPEARANCE GROUP — Includes Black door handles, Black exterior										
mirrors, Black Ram tailgate badge, Black 4x4 badge (4x4 only), blacked-out projector headlamps and LED taillamps, Black painted front and rear bumpers,	-	-	-	0	_	-	0	-	-	-
Black grille and 20-inch Black painted wheels with OWL tires (SRW models only)										
BOX DELETE — Regular Cab, Crew Cab, with 5.7L gas engine	0	-	0	0	-	-	-	_	-	-
CHROME APPEARANCE GROUP — Includes chrome bumpers, chrome										
grille surround and steel chrome-clad wheels (SRW) or steel wheels with chrome finish (DRW)	0	_	_	-	_	_	_	_	_	-
CHROME LIMITED APPEARANCE GROUP — Includes chrome bodyside molding,										
body-color wheel flares and chrome bumpers		_	_	_	_	_	_	_		0
COLD WEATHER GROUP — Includes engine block heater and winter front grille	0	_	0	0	0	_	0	-	0	0
cover (diesel only) COMFORT GROUP — Includes heated cloth seats and heated leather steering			-							
wheel (requires *M9 or *MJ seats; included with Luxury Group); also includes	_	_	_	0/P	0	0	_	_	_	_
remote start (with automatic transmission) and leather-wrapped steering wheel										
CONVENIENCE GROUP — Auto High-Beam Headlamp Control,	_	_ [_	_	_	_	0	0	0	-
rain-sensing wipers (N / A with Cargo-View Camera [2]) DOT-CERTIFIED ROADSIDE SAFETY KIT — Includes DOT fire extinguisher,										
three reflecting triangles, two red vinyl flags and spare fuses	0	0	0	0	0	0	0	0	0	0
DUAL REAR WHEEL GROUP — 3500 only; N / A with Crew Cab 6'4" box	0		0	0			0	_	0	0
(includes clearance lamps for the cab, box and fenders)	U		U	U.		_	U	_	U	U
FIFTH-WHEEL / GOOSENECK TOWING PREP GROUP — Includes in-bed 7-pin	0	_	0	0	0	-	0	_	0	0
harness connector and mounting provisions for 5th-wheel or gooseneck hitches LUXURY GROUP — Includes 7-inch EVIC, switchable dome lamp, ashtray lamp,										
illuminated vanity mirror, auto day / night mirror, exterior power-folding mirrors										
with signal and puddle lamps, overhead console with Universal Garage Door	-	-	0	0	S	0	-	-	-	-
Opener; for 2TG / 2TP only: leather-wrapped steering wheel with audio controls, glove box lamp, underhood lamp; for 2TY / 2TZ only: Comfort Group										
POPULAR EQUIPMENT GROUP — Includes 40 / 20 / 40 cloth bench seat,		_								
carpeted flooring, floor mats, remote keyless entry and SiriusXM Satellite Radio ^[5]	0	0	_	_	_	_	_	_	_	-
POPULAR EQUIPMENT GROUP — Premium cloth 40 / 20 / 40 bench	_		0	_	_	_	_	_		-
seat, fog lamps, OWL tires (Regular Cab only)			Ŭ	_						
POWER AND REMOTE ENTRY GROUP — Includes premium vinyl door trim, remote keyless entry, power heated mirrors, power windows and power locks	0	_	_	_	_	_	_	_		_
(Regular Cab only)										
PROTECTION GROUP (4x4 ONLY) — Includes tow hooks and transfer	0	_	0	0	s	_	0	_	0	0
case skid plate										
SMOKER'S GROUP — Includes removable ashtray and cigar lighter SNOW CHIEF GROUP — 4x4 SRW models only; includes I80-amp alternator for	0	0	0	0	0	0	0	0	0	0
5.7L HEMI® V8, 220-amp alternator for 6.4L HEMI V8 or 6.7L Cummins,®										
antispin differential for 2500 models, transfer case skid plate, auxiliary	0	-	0	0	0	-	0	-	0	0
switches for the instrument panel center stack, cab clearance lamps and										
LT275/70RI8 OWL On- / Off-Road tires				-						-
	0	_	0	0	0	_	0	-	0	0

S = Standard. O = Optional. P = Part of package. — = Not available. Note: some features and/or applications may be late availability.



MOPAR. SUPPORTING YOU AND YOUR RAM—FOR THE LONG HAUL.

Make your new Ram truck the ideal ride—for today, and

The Authentic Ram Parts and Accessories by Mopar are engineered by the same experts who designed your Ram, ensuring perfect fit, function and finish. You'll benefit from trained technicians who know your make and model best and use genuine parts to keep your Ram going strong.

Today, Mopar provides more than just Authentic Accessories for your Ram truck. Our all-inclusive advantages encompass Mopar Express Lane Service to minimize waiting and downtime, Mopar Vehicle Protection® Plans (the only extended protection backed by the manufacturer) and our state-of-the-art Mopar Owner Connect Web site: online access to your service records and vehicle information, with exclusive money-saving offers that give you the best from Mopar—for less. In every way, Mopar support is all about keeping you happy, and your Ram truck at its best. For more, visit us at MOPAR.COM



Hard-Folding Tonneau Cover





Heavy-Duty Splash Guards





[1] Based on latest available competitive information. Class based on 250/2500 and 350/3500 pickups. [2] Always look before proceeding, electronic drive aid is not a substitute for conscientious driving, always be aware of your surroundations. 3) WiFi subscription required. Vehicle must be registered with Uconnect Access and fulfill minimum subscription requirements. Vehicle must be properly equipped and in active and usable cellular range for WiFi usage. WiFi Hotspot does not enable direct communication between multiple in-vehicle devices. Factors affecting the performance of WiFi Hotspot include: cellular network, signal strength and quality, time of day, number of channels used by the service provider, type of connection, number of clients using WiFi Hotspot and client device. This feature is not intended for use by the driver while the vehicle is in motion. Always drive safely, [4] Requires a mobile phone equipped with the Bluetooth Hands-Free Profile. Visit UconnectPhone.com for system and device compatibility, [5] SiriusXM audio and data services each require a subscription after the trial included with the new vehicle purchase, sold separately or as a package, by Sirius XM Radio Inc. If you decide to continue service after your trial, the subscription plan you choose will automatically renew thereafter and you will be charged according to your chosen payment method at then-current rates. Fees and taxes apply. To cancel you must call SiriusXM at 1-866-635-2349. See SiriusXM Customer Agreement for complete terms at siriusxm.com. All fees and programming subject to change. [6] Uconnect Access is available only on equipped vehicles purchased within the continental United States and AK. Services can only be used where coverage is available, see coverage map for details. For a complete list of Uconnect Access services, please visit http://www.driveuconnect.com/features/uconnect_access/packages. Vehicle must be registered for Ucon Access and fulfill minimum subscription requirements. [71 Your new vehicle may come with an included trial period for use of the Uconnect Access Services. Your trial begins the day you take delivery of your vehicle, so register as soon as possible, To activate the trial, you must register with Uconnect Access. [8] Vehicle must be within the United States, have network coverage and must be registered with Uconnect Access with an active subscription that includes the applicable feature and you mus fulfill minimum subscription requirements. It must also be equipped with features that enable remote commands, such as keyless entry, and must be in active and usable cellular range. The Uconnect Access App must be installed and launched on you mobile device to use these remote commands. Remote features are available only on vehicles that are properly equipped. Check state and local laws regarding the use of remote start systems. [9] Voice Text Reply and Voice Texting features require a compatible mobile device enabled with Bluetooth Message Access Profile (MAP). iPhone and some other smartphones do not currently support Bluetooth MAP. Visit UconnectPhone.com for system and device compatibility. Ensure MAP is ON and incoming message notification is enabled. Vehicle must be registered for Uconnect Access and you must fulfill minimum subscription requirements. Also requires the use of a compatible smartphone that supports text messaging and Bluetooth. Visit UconnectPhone.com for system and device compatibility. [10] The 9-1-1 Call button will connect you directly with Emergency Assistance. If you accidentally press the button, you have 10 seconds to cancel the call by either pressing the 9-1-1 button on the rearview mirror or the Cancel button on the Uconnect touchscreen. [11] Provides direct-dial access to Roadside Assistance Service. Vehicle must be within the United States, have network coverage and must be registered with Uconnect Access with an active subscription that includes the applicable feature. Additional roadside assistance charges may apply. Check warranty for details. [12] If you have this feature and have reported your vehicle as stolen to an appropriate law enforcement agency, inect will try to locate your vehicle after receiving proper documents and once law enforcement contacts Úconnect Customer Care. Uconnect may refuse to locate your vehicle if you do not provide the requested infor law enforcement if your vehicle is stolen and do not attempt to recover it on your own. [13] Vehicle must be registered with Uconnect Access and fulfill minimum subscription requirements. Vehicle must also be properly equipped and in active and usable cellular range. Theft Alarm Notification is only available on factory-installed alarms. [14] The SiriusXM Travel Link data displays and individual product availability vary by vehicle hardware. Not all vehicles or devices are capable of receiving all Travel Link services offered by SiriusXM; Weather Forecast, Current Conditions may not be available in all locations and features of individual systems will vary. Images within are for representative purposes only and are not real products. For actual features and images of real products, consult the vehicle manufacturer. SiriusXM is not responsible for any errors or inaccuracies in the SiriusXM Travel Link services or their use. Our satellite service is available only to those at least 18 and older in the 48 contiguou U.S.Ä. and D.C. Our Sirius satellite service is also available in PR (with coverage limitations). Our Internet radio service is available throughout our satellite service area and in AK and HI. [15] Based on latest available competitive info based on all full-size pickups. [16] No system, no matter how sophisticated, can repeal the laws of physics or overcome careless driving actions. Performance is limited by available traction, which snow, ice and other conditions can affect. When the ESC warning lamp flashes, the driver needs to use less throttle and adapt speed and driving behavior to prevailing road conditions. Always drive carefully, consistent with conditions. Always wear your seat belt. [17] The Advanced Front Air Bags in this vehicle are certified to the new U.S. federal regulations for advanced air bags. Children 12 years old and younger should always ride buckled up in a rear seat. Infants in rear-facing child restraints should never ride in the front seat of a vehicle with a passenger front air bag. All occupants should always wear their lap and shoulder belts properly.

About this catalog: Since the time of printing, some of the information you'll find in this catalog may have been updated. Ask your dealer for details. Some of the equipment shown or described throughout this catalog may be available at extra cost. Specifications, descriptions illustrative materials and all competitive comparisons contained herein are as accurate as known at the time this publication was approved for printing. Chrysler Group LLC reserves the right to discontinue models at any time or change specifications without notice or without incurring obligation. All options are required in combination with other options. For the price of the model with the equipment you desire, or verification of specifications contained here, see your Ram dealer. Chrysler, Ram, the Ram's Head logo, Active Air, AllSecure, Big Horn, HEMI, Laramie, Laramie Longhorn, Mega Cab, Mopar, the Mopar Owner Connect design, Mopar Vehicle Protection, Outdoorsman, ParkSense, ParkView, Power Wagon, RamBox, Sentry Key, Tradesman and Uconnect are registered trademarks and Active-Level, Articulink and Keyless Enter in Go are trademarks of Chrysler Group LLC. AISIN is a registered trademark of Aisin Seiki Co., Ltd. Cummins is a registered trademark of Cummins, Inc. Goodyear, Wrangler and DuraTrac are registered trademarks of The Goodyear Tire & Rubber Company. All rights reserved. WARN is a registered trademark of Warn Industries, Inc. iPhone is a registered trademark of Apple Inc. Bluetooth is a registered trademark of Bluetooth SIG, Inc. Bilstein is a registered trademark of August-Bilstein GmbH & Co. Sirius, XM and all related marks and logos are trademarks of Sirius XM Radio Inc. Facebook and logo are trademarks of Facebook, Inc. The Twitter logo is a service mark of Twitter, Inc. The YouTube logo is a trademark of Google Inc. Yelp is a registered trademark of Yelp. NASCAR is a registered trademark of the National Association for Stock Car Auto Racing, Inc. Pandora is a registered trademark of Pandora Media, Inc. All rights reserved. iHeartRadio is a registered trademark of Clear Channel Broadcasting, Inc. NFL is a registered trademark of the National Football League. MLB is a registered trademark of Major League Baseball. Bosch is a registered trademark of Robert Bosch GmbH. © 2014 Chrysler Group LLC. All rights







Join fellow Ram enthusiasts and tell your story by posting comments, participating in discussions and sharing your photos and vid Twitter and check us out on YouTube

THE RAM OUTFITTER

Owning a new 2015 Ram Heavy Duty opens up a world of new apparel, tools and a variety of equipment for work and play. The one place to find it all is the Ram Outfitter site.

This is the online shopping center for gear and gifts for the Ram enthusiast. With the Ram











74-383-2528_9/I4 (II8M)_Litho in U.S.A.



Research

BUILD & PRICE

COMPARE MODELS

SIGN-UP FOR UPDATES

Locate

FIND A DEALER

SCHEDULE A TEST DRIVE

Cost

VIEW INCENTIVES & OFFERS

