











command and capability vying for top of the class.

INTRODUCTION VEHICLE OVERVIEW POWERTRAINS DODGE CHARGER PURSUIT UPFITS RAM 1500 SPECIAL SERVICE DODGE DURANGO SPECIAL SERVICE RAM PROMASTER® RESOURCES 5



What carries weight around here also carries clout. All-new for Dodge Charger Pursuit police vehicles is a factory-installed available integrated touchscreen display that allows relocation of the laptop into the trunk. Measuring 12.1 inches on the diagonal, it's a huge presence that enlarges interior room for front occupants and adds to the safety factor by eliminating hard contact points in the event of a collision.

STANDARD 3.6L PENTASTAR® V6 (RWD) // STANDARD 5.7L HEMI® V8 (AWD) // 5-SPEED AUTOMATIC TRANSMISSION WITH AUTOSTICK // ELECTRIC POWER STEERING (RWD) // HIGH-STRENGTH STEEL FRAME AND ROOF STRUCTURE // STANDARD VEHICLE SYSTEM INTERFACE MODULE // AVAILABLE FLEET PARK ASSIST⁽¹⁾ GROUP // AVAILABLE BALLISTIC DOOR PANELS



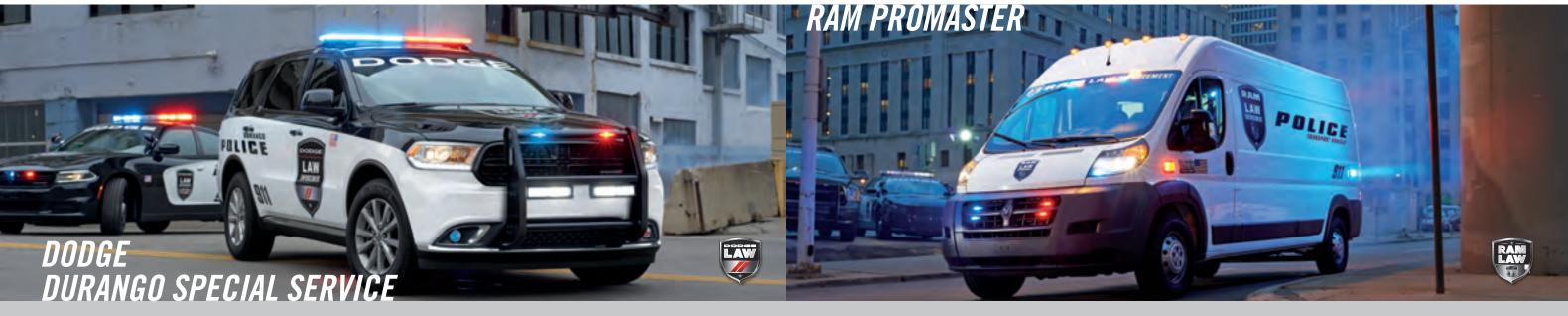


It's a Ram, through and through—and that translates into the total capability you need for Special Service applications. This spacious Crew Cab offers one of the largest interiors in the business with unique in-floor storage bins, bolstered by towing that reaches 10,190 lb* and hauling capacity up to 1,540 lb* with a 5-foot 7-inch bed. This 5.7L HEMI® V8-powered Ram 1500 makes its case with outstanding standard features.

5.7L HEMI V8 WITH VVT AND MDS/FUEL SAVER TECHNOLOGY // 395 HP, 410 LB-FT OF TORQUE // CREW CAB INTERIOR ROOM // 4x4 CAPABILITY, STANDARD // FACTORY-INSTALLED SPRAY-IN BEDLINER // CLASS IV HITCH RECEIVER // 220-AMP ALTERNATOR // AVAILABLE RAMBOX® CARGO MANAGEMENT SYSTEM (SHOWN ABOVE)

*When properly equiposed.

INTRODUCTION VEHICLE OVERVIEW POWERTRAINS DODGE CHARGER PURSUIT UPFITS RAM 1500 SPECIAL SERVICE DODGE DURANGO SPECIAL SERVICE RAM PROMASTER® RESOURCES 7



Multiple improvements over the civilian version of Durango set this Special Service edition apart. Here, it's all about providing extra steps to bolster safety, security and capability—all in a package that ensures superb comfort for people, cargo and even K-9 units. Add an all-wheel-drive version, and you've got every characteristic you need in an SUV.


STANDARD 3.6L PENTASTAR® V6 WITH STOP/START TECHNOLOGY FOR IMPROVED FUEL EFFICIENCY // 290 HP, 260 LB-FT OF TORQUE // TORQUEFLITE® 8-SPEED AUTOMATIC TRANSMISSION // AVAILABLE 5.7L HEMI® V8 // 360 HP, 390 LB-FT OF TORQUE // AVAILABLE TOWING PREP PACKAGE FOR 7,400-LB TRAILERING // UPGRADED 800 COLD CRANKING AMP BATTERY // HEAVY-DUTY ENGINE COOLING // HEAVY-DUTY 220-AMP ALTERNATOR // HEAVY-DUTY BRAKING





With 15 possible configurations, available High Roof and generous 159-inch wheelbase, Ram ProMaster® Cargo Van offers outstanding opportunities for customization—in particular, for detainee transport. Nearly vertical side walls combined with impressive standard safety and security features make this van a natural choice.

STANDARD 3.6L PENTASTAR® V6, BEST-IN-CLASS⁽²⁾ STANDARD V6 280 HP WITH 260 LB-FT OF TORQUE // AVAILABLE 3.0L ECODIESEL I4 // FRONT-WHEEL DRIVE // THREE WHEELBASE OPTIONS // FOUR AVAILABLE BODY LENGTHS // TWO ROOF HEIGHTS // ULTRA-TIGHT TURNING DIAMETER // AVAILABLE HIGH-MOUNTED PARKVIEW® REAR BACK-UP CAMERA⁽¹⁾ // CONVENIENT EASY-ENTRY 21-INCH LOAD FLOOR HEIGHT



3.0L ECODIESEL 14

ENGINES	DODGE CHARGER PURSUIT	RAM 1500 SPECIAL SERVICE	DODGE DURANGO SPECIAL SERVICE	RAM PROMASTER
3.0L EcoDiesel 14	Not available	Not available	Not available	174 hp @ 3,600 rpm 295 lb-ft of torque @ 1,400 rpm
3.6L Pentastar® V6	292 hp @ 6,350 rpm 260 lb-ft of torque @ 4,800 rpm 18 city / 26 hwy / 21 combined mpg ⁽⁹⁾	395 hp @ 5,600 rpm	290 hp @ 6,400 rpm 260 lb-ft of torque @ 4,800 rpm 18 city / 25 hwy / 20 combined mpg ⁽⁹⁾ (RWD) 17 city / 24 hwy / 19 combined mpg ⁽⁹⁾ (AWD)	280 hp @ 6,400 rpm 260 lb-ft of torque @ 4,175 rpm
5.7L HEMI® V8	370 hp @ 5,250 rpm 395 lb-ft of torque @ 4,200 rpm 16 city / 25 hwy / 19 combined mpg ⁽⁹⁾ (RWD) 15 city / 23 hwy / 18 combined mpg ⁽⁹⁾ (AWD)		360 hp @ 5,150 rpm 390 lb-ft of torque @ 4,250 rpm 14 city / 23 hwy / 17 combined mpg ⁽⁹⁾ (RWD) 14 city / 22 hwy / 16 combined mpg ⁽⁹⁾ (AWD)	Not available

DODGE DURANGO SPECIAL SERVICE

TRANSMISSIONS

5-SPEED AUTOMATIC WITH AUTOSTICK (W5A580) — CHARGER PURSUIT

RAM 1500 SPECIAL SERVICE

Exclusive to Dodge Charger Pursuit, AutoStick provides critical up- and downshifting for phenomena control on the highway—while meeting the varying and unpredictable dynamics of typical city and suburban driving. Driver-oriented and racetrack-inspired, it offers convenient, electronically controlled rocker switches on the column-mounted shifter; access and response are instant. Standard on RWD and AWD Charger Pursuit

TORQUEFLITE® 8-SPEED AUTOMATIC (8HP70) — DURANGO SPECIAL SERVICE This larger, more robust version of the 845RE 8-speed offers all of the same features—but enlarges the application to meet the power output of the 5.7L HEMI V8. It's a very real contribution to the impressive Dodge Durango fuel efficiency. This transmission also features the center console-mounted Rotary Shifter. Available on Durango Special Service with the 5.7L HEMI V8.

TORQUEFLITE 8-SPEED AUTOMATIC (845RE) — DURANGO SPECIAL SERVICE Compact, durable, efficient: the 845RE transmission delivers exceptional stats, with smooth shifting, fill-for-life fluid and the center console-mounted Rotary Shifter. All contribute to fuel efficiency. Standard: Dodge Durango Special Service with the 3.6L Pentastar V6.

6-SPEED AUTOMATIC (65RFE) — RAM 1500 SPECIAL SERVICE

This service-grade component reflects made-for-industry engineering, with a super-low sixth-gear ratio of 0.67:1 that functions as an additional overdrive to help reduce engine speeds and mitigate engine wear. Ancillary benefits address the welcome reduction of long-term ownership costs. Standard powertrain partner on Ram 1500 with the 5.7L HEMI V8.

RESOURCES

6-SPEED AUTOMATIC (62TE) - RAM PROMASTER

RAM PROMASTER®

Mated to the 3.6L Pentastar V6 and refined for commercial demands, this long-proven component ensures effortless and economical shifting. Engine speeds change less with each shift, contributing to fuel efficiency. Standard on Ram ProMaster.

6-SPEED DUAL ACTIVE DRIVE AUTOMATED MANUAL — RAM PROMASTER

Exclusive to Ram ProMaster models, this component is all about business, allowing driver-operated (manual) shifting of gears when needed or desired—but with no clutch pedal at all. In automated mode, it delivers all the conveniences of an automatic. Manual or automated control is entirely up to the operator. Mated to the available 3.0L EcoDiesel 14 on Ram ProMaster models only.

^{*}Based on 2015 EPA estimates

INTRODUCTION **VEHICLE OVERVIEW** POWERTRAINS DODGE CHARGER PURSUIT

CHARGER PURSUIT

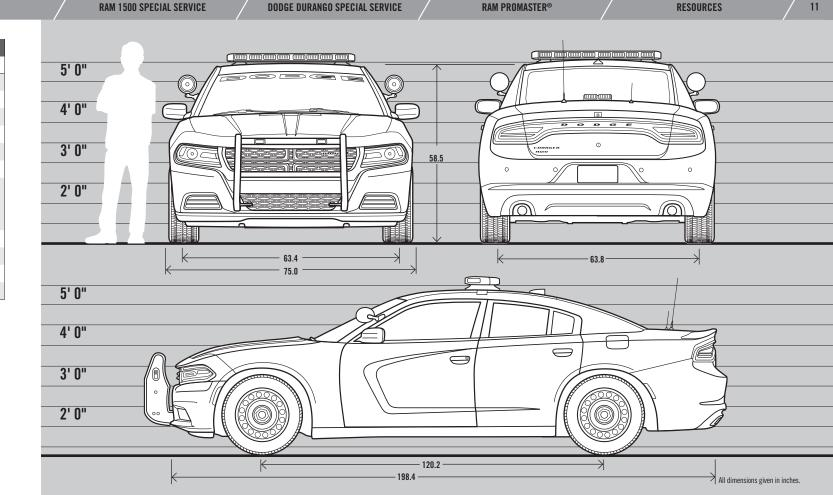
Generous interior space both front and rear for driver and passengers, sculpted front seats that accommodate a full duty belt, and a cavernous trunk. Ready to roll, Dodge Charger Pursuit offers total capability and capacity to do the job right.

	CRITICAL MEASURES	ŧ	
	EPA Passenger Volum	e (cu ft)	104.7
	EPA Total Volume Inde	ex (cu ft)	121.2
	EPA Trunk Volume (cu	ft)	16.5
	Fuel Tank Capacity (g	al)	18.5
	Turning Diameter (ft)	(RWD / AWD)	37.7 / 38.7
	Axle Ratios (:1) 3.6L V6 (std / opt) 5.7L V8 RWD (std) 5.7L V8 AWD		2.62 / 3.07 2.62 3.07
	Head Room	— Front — Rear	38.6 36.6
	Shoulder Room	— Front — Rear	59.5 57.9
	Hip Room	— Front — Rear	56.2 56.1
	Leg Room	— Front — Rear	41.8 40.1
	Seating Capacity	— Front — Rear	2 adults 3 adults

DIMENSIONS/SPECIFICATI	DIMENSIONS/SPECIFICATIONS*						
EXTERIOR							
Wheelbase	Wheelbase						
Overall Length	Overall Length						
Overall Height	Overall Height						
Overall Width	75.0						
Front Track	Front Track						
Rear Track	Rear Track						
	3.6L V6 RWD	4,119					
Curb Weight (lb, est)	5.7L V8 RWD	4,332					
	5.7L V8 AWD	4,485					
Ground Clearance	Ground Clearance						
Fuel Tank Capacity (gal)	Fuel Tank Capacity (gal)						
Turning Diameter (ft) (RWI	Turning Diameter (ft) (RWD / AWD)						
Axle Ratio (:1) (std) (RWD	Axle Ratio (:1) (std) (RWD / AWD)						

UPFITS

RAM 1500 SPECIAL SERVICE



RAM PROMASTER®

^{*}All dimensions are in inches unless otherwise noted.

EXTERIOR COLORS

12







RWD 18-inch Steel Wheel Standard (**WEJ**)



RWD 18-inch Wheel Covers Available (**W8A**)



AWD 18-inch Steel Wheel Standard (**WEG**)

13



AWD 18-inch Wheel Covers Available (**W8B**)

15

STANDARD FEATURES AND OPTIONS	3.6L	5.7L	5.7L AWD	NOTES
MECHANICAL FEATURES (CONTINUED)				
Rear Axle Ratio — 2.62 RWD (DLL)	•	•		
— 3.07 (DMM)	0		•	
Speedometer — 160-mph (JCC)	•	•	•	
Tip Start (XBN)	•	•	•	
WHEELS AND TIRES				
P225/60R18 BSW Goodyear® Performance Tires (TWW)	•	•	•	
P245/55R18 BSW Goodyear Performance Tires (TYL)	0	0	0	
Full-size Spare (TBW) (includes vinyl trunk liner and cover (CKL))	•	•	•	
Full-size Spare Delete (TBF) — Includes Tire Service Kit	F	F	F	
18- x 7.5-inch Steel Wheels on RWD (WEJ)	•	•		
18- x 7.5-inch Steel Wheels on AWD (WEG)			•	
Bright Hub Caps (WMH) (standard on (WEJ) and (WEG) wheels)	•	•	•	
18-inch Wheel Covers (W8A) on RWD (included with Street Appearance Group (AEB))	0/P	0/P		
18-inch Wheel Covers (W8B) on AWD (included with Street Appearance Group (AEB))			0/P	
EXTERIOR FEATURES				
Acoustic Front-door Glass (GAP)	•	•	•	
Acoustic Windshield (GAK)	•	•	•	
All-wheel-drive Badge			•	
Black Exterior Mirrors (LE4) (available with Police special paints (P76), (P79), (PB5), (PB8), (PS2), (PWL) and (P82))	Р	Р	Р	
Black Headlamp Bezels (MFA)	•	•	•	
Body-color Door Handles (MNK) (not available with Police special paints (P76), (P79), (PB5), (PB8), (PS2), (PWL) and (P82))	•	•	•	
Body-color Exterior Mirrors (LEP) (not available with Police special paints (P76), (P79), (P85), (P88), (PS2), (PWL) and (P82))	•	•	•	

DODGE CHARGER PURSUIT

POWERTRAINS

STANDARD FEATURES AND OPTIONS	3.6L	5.7L	5.7L AWD	NOTES
EXTERIOR FEATURES (CONTINUED)				
Body-color Lower Bodyside Cladding (MRC)	•	•	•	
Capless Fuel Filler (XJM)	•	•	•	
Cargo Compartment Dress-up (CKM)	•	•	•	
Charger Badge (MT1)	•	•	•	
Dual Rear Exhaust (NER)	•	•	•	
Dual-note Electric Horns (JJB)	•	•	•	
Equipment Mounting Bracket (XFX) (requires Mini Floor Console (CUM); not available with Full-length Floor Console (CUF) or Police Floor Console (CUG))	0	0	0	
Front and Rear Solar-Control Glass (GBC)	•	•	•	
Front License Plate Bracket (MDA)	•	•	•	
Gloss Black Grille with Gloss Black Crosshairs (MAE)	•	•	•	
Lights and Lamps — Bifunctional halogen projector headlamps (LMC)	•	•	•	
— Black left spot lamp (LNF)	0	0	0	
— CHMSL lamp (LPA)	•	•	•	
— LED spot lamps (LNX) (requires Black left spot lamp (LNF))	0	0	0	
 Matching right spot lamp (LNA) (requires Black left spot lamp (LNF)) 	0	0	0	
— Underhood lamp (LDA)	•	•	•	
Spare Tire Relocation Bracket (TBH)	0	0	0	
Variable/Intermittent Windshield Wipers (JHA)	•	•	•	
White Graphics — All doors (M2C)	F	F	F	
— Deck lid (M3H)	F	F	F	
— Front doors (M2B)	F	F	F	
— Hood (M3F)	F	F	F	
— Roof (M3G)	F	F	F	

STANDARD FEATURES AND OPTIONS	3.6L	5.7L	5.7L AWD	NOTES
INTERIOR FEATURES				
12.1-inch Integrated Touchscreen Display (RDY) — Included with Integrated Display Package (AV2)	Р	Р	Р	
Air Conditioning with Dual-Zone Temperature Control (HAD)	•	•	•	
Air Filtering (JMA)	•	•	•	
Black Interior Accents (XSB)	•	•	•	
Column-mounted Automatic Shift Lever (CV8)	•	•	•	
Compass Gauge (JFA)	•	•	•	
Deactivate Rear Doors and Windows (CW6)	F	F	F	
Floor Covering — Black vinyl (CKJ) not available with Street Appearance Group (AEB)	•	•	•	
 Delete carpet (CK9) (requires Street Appearance Group (AEB) and Black vinyl floor covering (CKI) and replacement of full console with mini console (CM8)) 	F	F	F	
 Floor carpet (CKD) (includes front and rear floor mats (CLZ)) 	0	0	0	
- Front and rear floor mats (CLZ) (included with (CKD))	Р	Р	Р	
Front Height-adjustable Shoulder Belts (CGD)	•	•	•	
Instrument Cluster with Tachometer (JAY)	•	•	•	
Integrated Window Antenna (RDL)	•	•	•	
Leather-wrapped Steering Wheel (SCV)	•	•	•	
Lighting, Interior — Front dome lamp (LCK)	•	•	•	
 Front reading/map lamps (LBG) (included with Street Appearance Group (AEB)) 	0	0	0	
— Glove box lamp (LBC)	•	•	•	
— Trunk lamp (LDC)	•	•	•	

^{• =} Standard. F = Fleet. O = Optional. P = Available within Package noted in parentheses.

STANDARD FEATURES AND OPTIONS	3.6L	5.7L	5.7L AWD	NOTES
INTERIOR FEATURES (CONTINUED)				
Mirrors — Power, heated with manual foldaway (GUK) (included with Sport Appearance Group (AEB))	F	F	F	
— Power mirrors with manual foldaway (GTF)	•	•	•	
— Rearview day/night mirror with microphone (GR4)	•	•	•	
Non-adjustable Pedals (XA8)	•	•	•	
Outside Temperature Display (LAH)	•	•	•	
Passenger Assist Handles (CSR)	•	•	•	
Power Adjustable Pedals — Included with Convenience Group 1 (AHM)	0	0	0	
Power Driver and Front-passenger Seats (JPT/JRN) — Included with Convenience Group 1 (AHM)	0	0	0	
Power Front Windows with One-touch Up and Down (JP3)	•	•	•	
Power Trunk Lid Release (JPC)	•	•	•	
Rear Window Defroster (GFA)	•	•	•	
Remote Fuel Door Release (JKD)	•	•	•	
Seats — Fixed rear (CFW)	•	•	•	
— Heavy-duty cloth bucket and rear bench (*C8)	•	•	•	
— Heavy-duty cloth bucket with vinyl rear (* X5)	F	F	F	
— Power six-way driver's (JPS)	•	•	•	
Solar-Control Glass (GAM)	•	•	•	
Speed Control (NHM)	•	•	•	
Spot Lamp Prep (LNQ)	•	•	•	
Sun Visors with Illuminated Vanity Mirrors (GNC)	•	•	•	
Tilt/Limited Telescoping Steering Column (SUE)	•	•	•	
Tire Pressure Monitoring Display (XGM)	•	•	•	
UCONNECT® MULTIMEDIA				
12-volt Center Console Power Outlet (JKW)	•	•	•	
Audio Jack Input for Mobile Devices (RSU)	•	•	•	

STANDARD FEATURES AND OPTIONS	3.6L	5.7L	5.7L AWD	NOTES
UCONNECT MULTIMEDIA (CONTINUED)				
Customer-defined Color Display Monitor (LAT)	•	•	•	
Five-inch Touchscreen Display (RFU)	•	•	•	
Remote USB Port (RSX)	•	•	•	
Six Speakers (RCG)	•	•	•	
Steering Wheel-mounted Audio Controls (RDZ)	•	•	•	
Uconnect 5.0 AM/FM/Bluetooth® Media Hub (SD card reader/USB port/auxiliary jack) (RA2) and Integrated Voice Command ⁽³⁾ with Bluetooth	•	•	•	
KEYS				
Additional Non Key-alike Fobs (GXQ) (not available with (GXA), (GXE), (GXF) or (GXG))	F	F	F	
Entire Fleet-alike Key — (FREQ 1) (GXF) (not available with (GXG), (GXA) or (GXE))	F	F	F	
— (FREQ 2) (GXA) (not available with (GXE), (GXF) or (GXG))	F	F	F	
— (FREQ 3) (GXE) (not available with (GXF), (GXA) or (GXG))	F	F	F	
— (FREQ 4) (GXG) (not available with (GXF), (GXA) or (GXE))	F	F	F	
CONSOLES				
Full-length Floor Console (CUF) — Included with Street Appearance Group (AEB)	Р	Р	Р	
Mini Floor Console (CUM)	•	•	•	
Police Floor Console (CUG)	F	F	F	
SAFETY & SECURITY				
Advanced Multistage Front Air Bags ⁽⁴⁾ (CG3)	•	•	•	
All-Speed Traction Control (BNP)	•	•	•	
Center Rear Three-point Seat Belt (CG6)	•	•	•	
Child Seat Anchor System (LATCH) (CF4)	•	•	•	
Daytime Running Headlamps, Dedicated (LM5)	•	•	•	
Driver- and Passenger-seat Anti-stab Panels (CBT)	F	F	F	

DODGE CHARGER PURSUIT

STANDARD FEATURES AND OPTIONS	3.6L	5.7L	5.7L AWD	NOTES
SAFETY & SECURITY (CONTINUED)				
Electronic Stability Control (ESC) ⁽⁵⁾ (BNB)	•	•	•	
Front-passenger Seat Belt Alert (LAX)	•	•	•	
Hill Start Assist ⁽⁶⁾ (BNG)	•	•	•	
Hydraulic Assist Brake Booster (BPT)	•	•	•	
Inside Emergency Trunk Lid Release (JKK)	•	•	•	
Keyless Enter 'n Go™ (GX4)	•	•	•	
ParkSense® Rear Park Assist ⁽¹⁾ System (XAA) (included with Fleet Park Assist ⁽¹⁾ Group (AMV))	0	0	0	
Police ABS Four-wheel Heavy-duty Disc Brakes (BR9) (includes All-Speed Traction Control (BMP))	•	•	•	
Rain Brake Support (BHC)	•	•	•	
Reactive Head Restraints ⁽⁷⁾ (CBD)	•	•	•	
Ready Alert Braking (BHD)	•	•	•	
Rear-door Child Protection Locks (GXT)	•	•	•	
Remote Proximity Keyless Entry (GXD)	•	•	•	
Secure Park (AXR)	•	•	•	
Security Alarm (LSA)	F	F	F	
Sentry Key® — Theft Deterrent System (GXX)	•	•	•	
Speed-sensitive Power Door Locks (JPH)	•	•	•	
Supplemental Front Seat-mounted Side Air Bags ⁽⁴⁾ (CJ1)	•	•	•	
Supplemental Side-curtain Front and Rear Air Bags ⁽⁴⁾ (CJ2)	•	•	•	
PACKAGES & EQUIPMENT GROUPS				
Convenience Group 1 (AHM) — Includes power adjustable pedals (XAP), power driver and front-passenger seats (JPT), and power driver/passenger four-way lumbar adjuster (JRN)		F	F	
Driver- and Passenger-side Ballistic Door Panels (XDV/XDG)	F	F	F	
Fleet Park Assist Group (AMV) — Includes ParkSense Rear Park Assist ⁽¹⁾ System (XAA) with ParkView® Rear Back-Up Camera ⁽¹⁾ (XAC)	F	F	F	

STANDARD FEATURES AND OPTIONS	3.6L	5.7L	5./L AWD	NOTES
PACKAGES & EQUIPMENT GROUPS (CONTINUED)				
Integrated Display Package (AV2) — Includes 12.1-inch touchscreen display (RDY), Uconnect® 8.4 radio (RA3), navigation-capable with GPS input (JLA/JLP) and Integrated Voice Command ⁽³⁾ with Bluetooth® (XRB)	F	F	F	
Max Flow Package (AYJ) — Includes lower grille texture — Police	F	F	F	
Patrol Package Base Prep (AYE) — Includes front and rear wire harness (XPW), Power Distribution Center (XWK), siren speaker and bracket (XWP), and trunk tray and cooling fan (XWQ)	F	F	F	
Patrol Package Wiring Prep Package (AYW) — Includes front and rear wire harness (XPW) and Power Distribution Center (XWK)	F	F	F	
Police Group (AHB)	•	•	•	
Special Service Group (AHV)	•	•	•	
Street Appearance Group (AEB) — Includes 18-inch wheel covers (W8A), exterior mirrors with heating element (NHJ), front/rear climate control outlets (XGA), front reading/map lamps (LBG), full-length floor console (CUF), illuminated front cup holders (CWP) and power, heated mirrors with manual foldaway (GUK) (requires Redline Red Tri-Coat, Bright White, Pitch Black, Granite Crystal Metallic, Billet Silver Metallic, Jazz Blue, Ivory Tri-Coat or Phantom Black Tri-Coat Pearl exterior colors)	0	0	0	
• - Standard F - Fleet 0 - Ontional P - Available within Package noted in page	ntheses			

 ⁼ Standard. F = Fleet. 0 = Optional. P = Available within Package noted in parentheses.

UPFITS RAM 1500 SPECIAL SERVICE DODGE DURANGO SPECIAL SERVICE RESOURCES **VEHICLE OVERVIEW POWERTRAINS** DODGE CHARGER PURSUIT RAM PROMASTER®



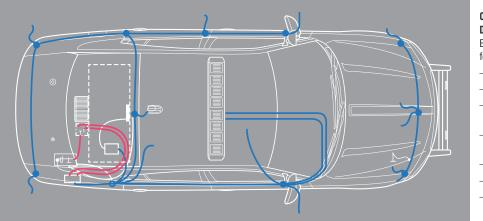
FOR UPFITS

PATROL PACKAGE BASE PREP (AYE)

Our comprehensive Police Prep Package is the start; all options build on this. Included:

- Front and Rear Wire Harness
- Power Distribution Center
- Siren Speaker and Bracket
- Slide-out Trunk Equipment Tray
- Cooling Fan





COMPREHENSIVE: THE WIRE PREP PACKAGE (AYW) AND POWER DISTRIBUTION CENTER (XWK)

Electrical engineering at its best: full wiring harness and distribution center for fast, economical upfits and add-ons.

- 220-amp Power Distribution Center
- Two 100-amp main fuses and relays for all added circuits
- Thirteen pre-wired light head locations with power for lightbars and interior lighting needs
- Clearly labeled circuits for all police equipment, with coded wires and connectors throughout the system
- Complete system grounding points for easy and reliable connections
- Horn Sense circuits with trunk accessibility to this frequently used device
- Timer jumper wire with Ignition Sense—a design that simplifies the installation of cameras, computers, ticket printers and modems

ONCE YOU'RE ARMED WITH THE BASE PREP PACKAGE. UPFITS ARE EASY, OUR À LA CARTE ORDERING SYSTEM FROM THE MOPAR® CUSTOM SHOP SIMPLIFIES AND SPEEDS UP THE PROCESS.

One important aspect of Charger Pursuit is **not** the same: **our new turnkey solution to** customize your cruiser to your exact needs. Easy-to-order à la carte aftermarket products from established suppliers give you competitive pricing, faster responses and convenient invoicing through your dealer. Every one is specifically engineered for Pursuit and covered by our 3-Year/36.000-Mile Warranty(8)

POLICE CENTER CONSOLE (CUG) Aluminum and steel console measures 24 inches in length, with a tilt-and-swivel armrest, cup holder, filler plates to enclose console top and two ports for 12-volt ignition power; includes standard USB and auxiliary input jacks for mobile devices.

BALLISTIC DOOR PANELS (XDV/XDG) Our available ballistic front-door panels are so robust, they can repel calibers with such strength that exceeds the standards established by the National Institute of Justice (NIJ) for Level III protective devices.

STEEL SEATBACK PANELS (CBT)

These solid inserts significantly reduce the chances of injury to officers should a detainee in the rear seat possess a hidden sharp object.

VINYL GRAPHIC VEHICLE WRAPS

Chip-resistant, ready to protect and under warranty, these wraps personalize the identity of your Charger Pursuit, and fit with custom-cut accuracy. Wraps can be applied to the front doors only (M2B), all doors (M2C), roof (M3G), hood (M3F) and deck lid (M3H).

WIRE PREP PACKAGE (AYW)

Indispensable to police operations, the Wire Prep Package includes all harnesses for easy aftermarket installation of electronics. Complete details above.

SPARE TIRE RELOCATION BRACKET (TBH)

Required with the Base Prep Package. Spare tire is relocated to fit neatly beneath the trunk tray.

DIMENSIONS*/SPECIFICATIONS† RAM 1500 (SWB)					
EXTERIOR	CREW CAB 4x4				
Wheelbase	140.5				
Box Length	5' 7"				
Overall Length including Rear Bumper	229				
Overall Height — Empty	77.5				
Overall Width	79.4				
Track (front / rear)	68.2 / 67.5				
Tailgate Load Height	34.9				
Max GVWR (lb)	6,900				
Max Payload (lb)	1,540				
Fuel Tank Capacity (gal)	26 / 32				
Fuel Economy (city / highway) ⁽⁹⁾	13 / 19				
INTERIOR					
Head Room (front / rear)	41 / 39.9				
Hip Room (front / rear)	63.2 / 63.2				
Shoulder Room (front / rear)	66 / 65.7				
Leg Room (front / rear)	41.0 / 40.3				

RAMBOX® SYSTEM BIN SIZES	5'7" CARGO BED
Height at A	14.4
Length at B	51.6
Height at C	18.9
TOTAL VOLUME (both bins) (cu ft)	7.3

Seating Capacity (max)

DIMENSIONS*/SPECIFICATIONS† RAM 1500 (SWB)	
PICKUP BOX*	
Number of Stake Pockets (per side)	2
Back of Cab to Pickup Box	0.6
Maximum Length at Floor	67.4
Max Length with Open Tailgate	91.5
Depth of Box	20.0
Box Floor to Top of Cab	43.5
Back of Cab to Center of Rear Axle	28.0
Cargo Volume [‡] (cu ft)	50.3
Width between Wheelhousings	51
Stake Pocket Size	2.0 x 1.3
Maximum Width, Wall-to-Wall	66.4

^{*}All dimensions are in inches unless otherwise noted. †All specifications shown are based on 2015 MY vehicle information. *Manufacturer's estimate. Depending on powertrain combination; will vary depending on driving habits.

POWERTRAIN	TRANSMISSION	TRANSFER CASE
	65RFE 6-SPEED AUTOMATIC	PART-TIME BW 44-45
5.7L HEMI® V8 with Multi-Displacement System (MDS)/Fuel Saver Technology and Variable Valve Timing (VVT): 395 hp @ 5,600 rpm 410 lb-ft of Torque @ 3,950 rpm	•	•

R	AM 1500 SPECIAL SERVICE GROUP	
5	.7L HEMI® V8 with MDS/Fuel Saver Technology and VVT: 395 hp and 410 lb-ft of Torque	•
2	20-amp Alternator (BAJ)	•
L	ow-back 40/40 Front Cloth Bucket Seats with 10-way Power Driver's Seat; Vinyl Fold-up Rear Bench Seat; Center Console Delete (* D5)	•
C	olumn-mounted Shifter	•
1	15-volt Auxiliary A/C Outlet	•
S	pot Lamp Wiring Prep	•
R	einforced Door Hinges	•

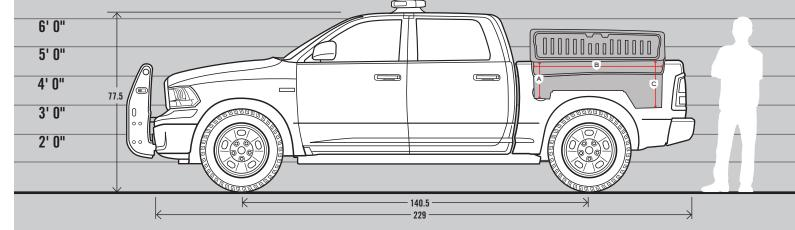
DODGE DURANGO SPECIAL SERVICE

RAM 1500 SPECIAL SERVICE

RAM 1500 SPECIAL SERVICE GROUP	
Engine Oil Cooler (NHA)	•
Additional Key Fob (XCG)	•
Remote Keyless Entry (GXM)	•
Instrument Cluster with Certified Speedometer and Engine Hour/Idle Meter (JA4)	•
Cruise Control ⁽¹⁰⁾ (NHM)	•
Unique Headliner and Auxiliary Red/White Dome Lamp	•

RESOURCES

RAM PROMASTER®



RamBox® dimensions (both sides): A: 14.4 in. B: 51.6 in. C: 18.9 in. Shown with aftermarket front push bumper.

All dimensions given in inches.

EXTERIOR COLORS SPECIAL LOW-VOLUME PAINTS ARE ALSO AVAILABLE. SEE YOUR DEALER FOR DETAILS.

22







17-inch Argent Steel Standard (WFP)



17-inch Painted Aluminum Available (WFE)

SELECTED FEATURES AND OPTIONS		NOTES
POWERTRAIN		
5.7L HEMI® V8 with Multi-Displacement System (MDS) Fuel Saver Technology and Variable Valve Timing (VVT) (EZH) 6-speed Automatic (DG1)	25D	
MECHANICAL FEATURES		
Alternator — 220-amp (BAJ)	•	
Axle — 3.55 ratio, standard (DMD); 3.92 ratio, available (DMH)	•/0	
Battery — 730-amp (BCN)	•	
Engine Cooling — Heavy-duty (NMC)	•	
Fuel Tank — 26-gallon, standard (NFW); 32-gallon, available (NFX)	•/0	
Shock Absorbers — Heavy-duty front (SFB) and rear (SGB)	•	
Smart Start Control — Prevents starter operation while engine is running	•	
Stabilizer Bars — Front (SHA) and rear (SHF)	•	
Steering — Electronic power rack and pinion (SBA)	•	
Suspension — Front, upper and lower A-arms, coil springs, twin-tube shocks	•	
— Rear, multilink, coil springs, twin-tube shocks	•	
Trailer Hitch — Class IV with 4- and 7-pin harness connector (XFH)	•	
Transfer Case — Electronic part-time (DH9)	•	
Winch — Tire carrier (TBM)	•	
EXTERIOR FEATURES		
Air Dam — Flexible 38-mm	•	
Bed Rail Caps — Top covers for bed sides	•	
Body Model — Crew Cab 5'7" box	•	
Bumpers — Black, front (MB1) and rear (MBN)	•	
Door Handles — Black (MNA)	•	
Fascia — Front, upper Black (MCL)	•	
Glass — Tinted windows (GAC)	•	
Grille — Black surround, Black hex-link (MFF)	•	

SELECTED FEATURES AND OPTIONS		NOTE
EXTERIOR FEATURES (CONTINUED)		
Headlamps — Automatic (LMG)	•	
— Quad lens, halogen (LME)	•	
RamBox® Cargo Management System — Includes two locking, lighted, drainable bins, cargo bed extender/divider and cargo rails with adjustable tie-down cleats (XB9)	0	
Tailgate — Locking, removable, with lift assist (XJJ)	•	
Tires — P265/70R17 BSW All-Season (TTM)	•	
— LT265/70R17E OWL On/Off-Road (TXN)	0	
— Spare, full-size (TBB)	•	
Wheels — Steel spare	•	
— 17- x 7-inch styled steel, painted Argent (WFP)	•	
— 17- x 7-inch aluminum (included with Exterior Appearance Group) (WFE)	Р	
Windshield Wipers — Variable/intermittent (JHA)	•	
INTERIOR FEATURES		
Air Conditioning (HAA)	•	
Assist Handle — Driver and passenger-side (CSP)	•	
Bezel — Center stack, Black (JBF)	•	
Cluster — Instrument, with certified speedometer (JA4)	•	
Defroster — Rear window (GFA)	0	
Door Locks — Power (JPB)	•	
Floor Covering — Heavy-duty vinyl (CKI)	•	
Lighting — Ambient, switches, interior mirror, Blue LED	•	
— Courtesy, dome light, incandescent	•	
Mirrors, Interior Rearview — Day/night manual (GNA)	•	
Power Accessory Delay (JKY)	•	
Power Outlets — Two, 12-volt auxiliary (JJJ)	•	
— 115-volt auxiliary (JKV)	•	

SELECTED FEATURES AND OPTIONS		NOTES
INTERIOR FEATURES (CONTINUED)		
Seats — 10-way power driver's	•	
 Cloth bucket front seats with 10-way power adjustment for driver, 115-volt auxiliary power outlet, center console delete, folding rear bench seat trimmed in vinyl (*D5) 	•	
 Cloth 40/20/40 front bench seat with 10-way power adjustment for driver, 115-volt auxiliary power outlet, folding rear seat trimmed in vinyl (*D7) 	0	
Speed Control (NHM)	•	
Steering — Tilt column (SUA)	•	
Steering Wheel — Urethane (SCF)	•	
Storage — Rear, in-floor storage bins, two with removable liners (CB9)	•	
— Rear, underseat compartment (CUE)	•	
Tip Start — One-step starting feature (XBN)	•	
Turn Signals — One-touch/three-blink lane-change feature	•	
Windows — Power, front and rear with driver's one-touch up and down (JP3)	•	
UCONNECT® MULTIMEDIA		
Connectivity — Auxiliary input jack for mobile devices (included with bench seat (*D7))	Р	
 1.5-amp fully functioning USB port (included with bench seat (*D7)) 	Р	
Radio — 3.0 AM/FM (RA1)	•	
— Uconnect 5.0 AM/FM/Bluetooth® (RA2)	0	
Speaker System — Six (RCG)	•	

	NOTES
•	
•	
•	
•	
•	
•	
•	
•	
•	
0	
0	
•	
	•

^{• =} Standard. P = Available within Package noted in parentheses. 0 = Optional. NOTE: some features and/or applications may be late availability.

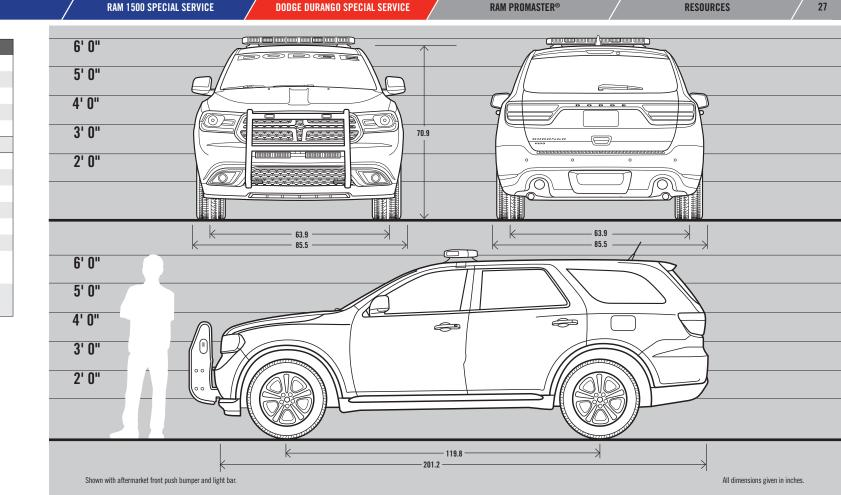
DODGE DURANGO SPECIAL SERVICE GROUP		
5.7L HEMI® V8 with Multi-Displacement System (MDS) Fuel Saver Technology and Variable Valve Timing (VVT): 360 hp and 390 lb-ft of Torque	•	
115-volt Auxiliary A/C Outlet (JJM)	•	
220-amp Alternator (BAJ)	•	
Additional Key Fob (XCH)	•	
Cruise Control ⁽¹⁰⁾ (NHM)	•	
Daytime Running Lamps (LM1)	0	
Engine Oil Cooler (NHA)	•	
Reinforced Door Hinges	•	
Remote Keyless Entry (GXM)	•	
Spot Lamp Wiring Prep (LNQ)	•	
Unique Headliner and Auxiliary Red/White Dome Lamp	•	

 ⁼ Standard, 0 = Optional.

= Standard. 0 = Optional.	
DIMENSIONS/SPECIFICATIONS*	
Approach Angle (degrees)	16.3
Breakover Angle (degrees)	18.1
Cargo Volume Behind 1st Row with Rear Seats Folded (cu ft)	84.5
Cargo Volume Behind 2nd Row (cu ft)	47.7
Departure Angle (degrees)	21.5
Track (front)	63.9
Fuel Tank Capacity (gal)	24.6
Ground Clearance	8.1

DIMENSIONS/SPEC	IFICATIONS* (CONTINUED)	
Overall Length		201.2
Overall Height (at	roof panel / at antenna)	70.9 / 71.9
Overall Width (at r	mirrors)	85.5
Track (rear)		64.1
Wheelbase		119.8
INTERIOR		
Head Room — 1st	t / 2nd Row	39.9 / 39.8
Hip Room — 1st /	2nd Row	57.0 / 42.8
Leg Room — 1st /	2nd Row	40.3 / 38.6
Seating Capacity ((adults) — 1st / 2nd Row	2/3
Shoulder Room —	- 1st / 2nd Row	58.5 / 50.4
Trailer Towing (lb)		
AWD	3.6L V6	6,200
AWD	5.7L V8	7,200
RWD	3.6L V6	6,200
עווע	5.7L V8	7,400

^{*}All dimensions are in inches unless otherwise noted.



EXTERIOR COLORS WHEEL





NOTE: some features and/or applications may be late availability.

SELECTED FEATURES AND OPTIONS

SELECTED FEATURES AND OPTIONS		NOTES
EXTERIOR FEATURES (CONTINUED)		
Lighting, Exterior — Round fog lamps, integral with front fascia (LNN)	•	
 Automatic headlamps (on/off) actuate when ambient light is at low levels, includes headlamps-on-with-wipers feature (LMG) 	•	
— Halogen headlamps (LMB)	•	
— Chrome headlamp bezels (MFP)	•	
Mirrors, Exterior — Power, manual, foldaway with heating element (GTS)	•	
Sill Moldings — Accent-color with bright insert (MRF)	•	
Wheel Lip Moldings — Accent-color (MRD)	•	
Wheels — 18-inch painted Tech Silver wheels (WPH)	•	
Wiper System — Front, variable/intermittent with one-gallon fluid capacity (JHA)	•	
 Rear, with fixed intermittent and continuous speeds, with washer (JHB) 	•	
INTERIOR FEATURES		
Air Conditioning — Tri-Zone Automatic Temperature Control, includes infrared sensors and rear-seat outlets (HAH)	•	
Air Filtration System (JMA)	•	
Cargo Area — Carpeted, with storage tray and cargo tie-down loops in floor, driver's-side storage bin, 12-volt auxiliary power outlet	•	
Console — Overhead front with two LED map lamps, dome lamp with red and white lighting (CUN)	•	
 Full-length front floor console with two illuminated cup holders, two-tier armrest storage (CUF) 	•	

DODGE CHARGER PURSUIT

POWERTRAINS

SELECTED FEATURES AND OPTIONS		NOTES
INTERIOR FEATURES (CONTINUED)		
Lighting, Interior — Glove box lamp, front fixed LED map lamps, 2nd-row directional LED map lamps, courtesy door lamps, overhead console, rear passenger overhead reading/courtesy lamps, cargo compartment lamp, Sapphire Blue interior switch lighting and Sapphire Blue ambient LED lighting for the front door, inside handles and map pockets	•	
Rearview Mirror — Day/night (GN5)	•	
Seating — Five-passenger configuration only (CYD)	•	
Seats — Gradual mesh cloth low-back bucket seats with Carolina cloth bolsters (*K7)	•	
— Power eight-way adjustable driver's seat (JPR)	•	
— Power four-way driver's lumbar adjuster (JPU)	•	
— Manual-adjusting passenger seat	•	
— Front-passenger fold-flat seat (CDW)	•	
Seats, 2nd-row — 60/40 split Fold-and-Tumble, with head restraints ⁽⁷⁾ for the outboard seating positions (CFN)	•	
Steering Wheel — Leather-wrapped, with audio and speed controls (RDZ)	•	
— Tilt/telescoping steering column (SUD)	•	
SAFETY & SECURITY		
Air Bags ⁽⁴⁾ — Advanced multistage, ⁽⁴⁾ driver and front-passenger, inflate with a force appropriate to the severity of the frontal or near-frontal impact (CG3)	•	
 Advanced side-curtain⁽⁴⁾ provide additional protection to front and rear outboard occupants in the event of a rollover (CJ5) 	•	
 Advanced supplemental front-seat-side,⁽⁴⁾ provide additional protection in the event of a side-impact collision (CGS) 	•	
— Driver's-side-inflatable knee bolster ⁽⁴⁾ (CGY)	•	

SELECTED LEGICKES AND OLLIONS		NOTE2
SAFETY & SECURITY (CONTINUED)		
Electronic Stability Control (ESC) ⁽⁵⁾ — Includes Vehicle Stability Management System, Electronic Roll Mitigation, All-Speed Traction Control, Brake Assist and four-channel antilock brake system (ABS) (BNB)	•	
Hill Start Assist ⁽⁶⁾ — Prevents vehicle from rolling back for two seconds when starting on an incline (BNG)	•	
Power Outlets — Two 12-volt, located on the instrument panel and in the rear cargo compartment (JKP) (JJM)	•	
Ready Alert Braking — Anticipates situations when the driver may initiate an emergency stop and uses the ESC ⁽⁵⁾ pump to set the brake pads against the rotors, decreasing the time required for full brake application (BHD)	•	
Sentry Key® Antitheft Engine Immobilizer — Electronic transponder in key determines if valid key is being used to start the vehicle (GXX)	•	
Speakers — Six (two instrument panel-mounted 2.5-inch tweeters, two front door 6- x 9-inch full-range speakers, two rear-door 6.5-inch full-range speakers) (RCG)	•	
Trailer Sway Control ⁽⁵⁾ — Works in tandem with ESC ⁽⁵⁾ to help improve handling in adverse towing conditions caused by crosswinds and traffic (BNT)	•	
Uconnect® 5.0 Radio — With AM/FM, Bluetooth® and auxiliary input (RA2)	•	
PACKAGES AND EQUIPMENT GROUPS		
ParkView® Rear Back-Up Camera(1) (XAC)	0	
Skid Plate Group — Includes skid plates for the fuel tank, transfer case, front suspension and front tow hooks (AWD models only) (ADL)	0	
Trailer Tow Group IV — Includes Class IV hitch receiver, 4- and 7-pin wiring harness, and a full-size spare tire (AHX)	0	
• = Standard. 0 = Optional.		

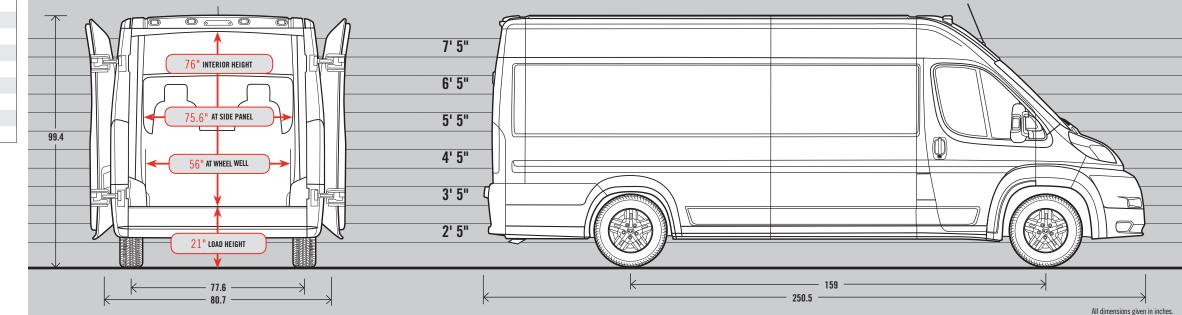
VEHICLE OVERVIEW POWERTRAINS DODGE CHARGER PURSUIT UPFITS RAM 1500 SPECIAL SERVICE DODGE DURANGO SPECIAL SERVICE RAM PROMASTER® RESOURCES

DIMENSIONS* RAM PROMASTER® 3500 CARGO VAN High Roof 159-inch extended wheelbase	
GVWR (Ib)	9,350
Load Floor Length	160.2
Max Payload (Ib) (gas engine)	4,340
Overall Length	250.5
Overall Roof Height	99.4
Rear Door Swing (degrees)	260
Rear Doors Opening Height	70.5
Rear Doors Opening Width	61.5
Side Door Opening Height	69.0
Side Door Opening Width	49.2
Track (rear)	77.6
Vertical Interior Height	76.0
Vehicle Width with Mirrors Extended	105.9
Vehicle Width without Mirrors	80.7
Wheelbase	159.0

INTERIOR DIMENSIONS*	HIGH ROOF
Interior Height	76.0
Total Cargo Volume (cu ft)	462.8
Width at Side Panel	75.6
Width at Wheel Well	56.0
*All dimensions are in inches unless otherwise noted. Dimensions are	based on 2016 model-year vehicle.

ENGINES	TRANSMISSIONS	AVI E DATIO	CVIVID	PAYLOAD*† -	BASE CURB WEIGHT	GAWR		cewp	MAX	CURB-TO-CURB
ENGINES		AXLE RATIO	GVWR	PATLUAD" -	TOTAL	FRONT	REAR	GCWR‡	TOWINGST	TURNING (FT)
3.6L Gasoline V6 VVT	6-speed Automatic 62TE	3.86	9,350	4,340	5,009	4,629	5,291	11,500	5,100	46.8
3.0L Diesel 14 Turbo	6-speed Dual Active Drive Automated Manual	4.56	9,350	4,020	5,322	4,629	5,291	12,500	5,100	46.8

Notes: all the Payload and Maximum Trailer Weights are ESTIMALED Values. All dimensions are in pounds (Ib) unless otnerwise noted. "Payload is rounded down to the nearest ID Ib. Payload = SVMY — Base Wt. "Payload and Maximum Trailer Weight are mutually exclusive." GOVEN is a defined value from vehicle development in Ib. "The recommended tongue weight is 10% for a conventional hitch and 20% for 5th-wheel or gooseneck." "Aftermarket hitch weight is not included in the Maximum Trailer Weight. Additionally, the hitch rating and the GAWRs and GVWRs should never be exceeded.







16-inch Steel Wheel with Center Cap Standard (WCS) and (WMN)



16-inch Aluminum Wheel Optional **(WDN)**



16-inch Wheel Cover Optional (W6A)

37

SELECTED FEATURES AND OPTIONS	Cargo	Windowed	Chassis Cab	Cutaway	Notes
EXTERIOR FEATURES (CONTINUED)					
Roof Clearance Lamps — Front (LNC)	•	•	•	•	
— Rear (LNG)	•	•			
— Delete front clearance lamps (LT8)			0	0	
Step — Rear bumper extension (MDM)	0	0			
— Side sliding door (right) (MRZ)	0	0			
— Side sliding door (left) (requires left side sliding door) (MR3)	0	0			
INTERIOR FEATURES					,
12-volt Auxiliary Power Outlet — Front (JJJ)	•	•	•	•	
— Rear (JKP)	0	0			
Air Conditioning — Manually controlled, with heat (HAA)	•	•	•	•	
 Delete air conditioning; heater only (HCD) 	0	0	0	0	
Cargo Compartment Floor Mat (CKL)	0				
Cargo Lamps — Rear (LPE)	•	•			
Cargo Area Lighting — LED (LCP)	0	0			
Cargo Partition — None (CTP)	•	•			
— With sliding window (XJ1)	0				
— Without window (CWC)	0				
Cargo Tie-downs — Floor	•	•			
Rear Heater and Air Conditioning Prep (HDG)	0	0	0	0	
Seating Surfaces — Cloth (*A7)	•	•	•	•	
— Cloth/vinyl (*B7)	0	0	0	0	
Seats — 4-way manually adjustable driver and front- passenger bucket (CDN) (CDT)	•	•	•	•	
 Driver 6-way adjustable with lumbar (not available with driver suspension seat or passenger swivel seat) (CDL) 	0	0	0	0	

SELECTED FEATURES AND OPTIONS	Cargo	Windowed	Chassis Cab	Cutaway	Notes
INTERIOR FEATURES (CONTINUED)					
 Driver/passenger 6-way adjustable with lumbar adjuster (not available with passenger double seat or driver suspension seat) (CDU) 	0	0	0	0	
 Driver suspension (not available with driver swivel seat, heated driver seat or 6-way adjustable seat) (CXX) 	0	0	0	0	
 Driver swivel (requires cloth seating surfaces, not available with passenger double seat, cargo partition or heated seat) (CEA) 	0	0	0	0	
— Heated driver (requires 6-way adjustable driver seat) (CMB)	0	0	0	0	
 Heated passenger (requires 6-way adjustable driver/ passenger seats) (CMC) 	0	0	0	0	
— Passenger double (CAA)	0		0		
— Passenger seat delete (CD9)	0	0	0	0	
 Passenger swivel (requires cloth seating surfaces and driver swivel seat; not available with cargo partition or heated seat) (CHR) 	0	0	0	0	
Spray-on Floor Liner (XMF)	0	0			
Steering Column — Telescoping (SUC)	•	•	•	•	
Steering Wheel — Leather-wrapped (SCC)	0	0	0	0	
Tire Pressure Monitoring Light (XGM)	•	•	•	•	
Upfit Interface Connectors (BC3)	0	0	0	0	
Wall Panels — Full side (CTE)	0				
— Lower side (CMG)	0	0			
Windows — Power (JPY)	•	•	•	•	
Wood Floor — Rear (CME)	0	0			
MULTIMEDIA					
AM/FM/MP3 (RH3)	•	•	•	•	

SELECTED FEATURES AND OPTIONS	Cargo	Windowed	Chassis Cab	Cutaway	Notes
MULTIMEDIA (CONTINUED)					
Uconnect® 5.0 (includes steering wheel-mounted audio controls and Integrated Voice Command ⁽³⁾ with Bluetooth®) (RA2)	0	0	0	0	
SiriusXM® Satellite Radio(11) (requires Uconnect system) (RSD)	0	0	0	0	
Navigation (requires Uconnect 5.0) (JLN)	0	0	0	0	
Uconnect Web (XG5)	0	0	0	0	
SAFETY & SECURITY					
Air Bags ⁽⁴⁾ — Six (CG3) (CJ1) (CJ4)	•	•	•	•	
DOT-certified Roadside Safety Kit (ACL)	0	0	0	0	
ParkSense® Rear Park Assist ⁽¹⁾ (XAA)	0	0			
ParkView® Rear Back-Up Camera ⁽¹⁾ (requires Uconnect 5.0) (XAC)	0	0			
Rear Camera Wiring Prep (XA3)	•	•	0	0	
Security Alarm (LSA)	0	0	0	0	
Rear Back-Up Alarm ⁽¹⁾ (XAW)	0	0	0	0	
Remote Start (requires 3.6L V6 engine) (JJL)	0	0	0	0	
PACKAGES AND EQUIPMENT GROUPS					
Cargo Convenience Group — Includes side-wall cargo tie-down rings and cargo net (AWF)	0	0			
Cold Weather Front Grille Cover — 3.0L EcoDiesel 14 only (XD6)	0	0	0	0	
Interior Convenience Group — Includes non-locking underseat storage tray, windshield document holder, shelf above roof trim and locking glove box (AJV)	0	0	0	0	
Premium Appearance Group — Includes Chrome grille and fog lamps (ALU)	0	0	0	0	
Smoker's Group — Includes removable ashtray and cigar lighter (AWS)	0	0	0	0	
Trailer Tow Group — Class IV hitch receiver and 4- and 7-pin wiring harness (AHT)	0	0			
 Standard 0 - Ontional P - Available within Package noted in parentheses 					

Standard. 0 = Optional. P = Available within Package noted in parentheses

