ALL-NEW MITSUBISHI LANEW MITSUBISHI















YOU MAY NOT SEE IT FROM THE OUTSIDE FOR A WHILE



FUNCTIONAL, CLASS-UP STYLING DETAILS

Mitsubishi prototypes, like Prototype X, aren't just showpieces – they reveal innovative technology and styling before they hit the street. Narrow, clear-lens headlamps, for example, aren't just sharp looking, they provide efficient, focused illumination. The swept-forward hood and front bumper provide smooth over and under airflow for high-speed stability and fuel economy. Distinctive, high-mounted tail lights are handsome and highly visible. And accents like a rear spoiler and 18-inch alloy wheels are not only sporty, they improve performance.







You might be content to just sit and stare at Lancer's sculpted exterior - the chiseled lines through its midsection, the aggressive, shark-like front end, the headlamps that impart a piercing intensity - but it's not just visually striking, it's aerodynamically efficient as well. To be sure, this is a sports sedan of uncommon character. But as striking as it is on the outside, it's even better looking with you behind the wheel.



NAVI - MUSIC SERVER

Lancer has the smarts to match its great looks and excellent performance. An available 30gigabyte hard disc navigation system with touch screen offers a multitude of innovative features like map storage that uses the hard disc drive instead of a DVD for ultra-fast data access, It also includes a DVD player and a multi-format music system with six gigabytes (up to 1,200 songs) of dedicated music storage. And why not? A ride this nice deserves a proper soundtrack.













AVAILABLE NAVIGATION-MUSIC SERVER AND MORE

Lancer's available, bright 7-inch LCD screen is more than just a navigation system. It's your interface to the car's central nervous system. When equipped with the available navigation system, the display controls a DVD player (when the vehicle is stationary). It also allows you to customize functions such as central locking and lighting. Other features include an available music server and MP3 player.

The available Rockford Fosgate® performance audio system includes SIRIUS® Satellite Radio* with six months of pre-paid service. With over 130 channels of programming, including 69 commercial-free music channels, you're bound to find

*© SIRIUS Satellite Radio Inc. 'SIRIUS', the SIRIUS dog logo and related marks are trademarks of SIRIUS Satellite Radio Inc.

the perfect soundtrack for the perfect road.







MULTI-INFORMATION DISPLAY

You can never have too much information. Every Lancer comes standard with a backlit LCD multiinformation display that gives drivers critical trip information. The configurable display shows distance to empty, current gear position (CVT only), fuel level, service reminder and more.



FAST-KEY

Lancer GTS can be equipped with

Mitsubishi's FAST-Key (Freehand Advanced Security Transmitterkey) for easy access. When the FAST-Key comes within 2.5 feet

of a front door, just grip the

handle to unlock the door, get in,

and start the car with a twist. The

whole time the keys can be kept

conveniently tucked away in your

pocket or purse.

Bluetooth

Multitasking requires integration and nothing integrates your compatible cell phone with your audio system better than Lancer's available Bluetooth®*hands-free cellular phone interface with voice recognition. After setting up a phone, you can place calls answer them, and even look up phone numbers and names without moving your hands from the steering wheel.

*The Bluetooth® word mark and logos are owned by the Bluetooth SIG, Inc. and any use of such marks by Mitsubishi is under license.



This rockin' available performance sound system is not just loud — it's refined. The nine Rockford Fosgate® speakers in seven locations (including a 10-inch long-throw PUNCH® subwoofer) are driven by a 650watt amplifier with a Digital Signal Processor for control of deep bass and crashing highs. The system is tightly integrated with the car, too. Volume and equalizer levels adjust automatically based on vehicle speed, and Lancer's doors and other body panels were designed with premium sound quality in mind. Stiff inner door panels and precisely-designed speaker housings accentuate the system's sound quality.











PADDLE SHIFTERS

Lightweight, racing-inspired magnesium paddle shifters on Lancer GTS are for more than just show. In Sportronic® 6-step shifting mode, pull the right one to upshift the CVT transmission and the left

STEERING WHEEL-MOUNTED **AUDIO CONTROLS**

Audio controls mount neatly in the steering wheel spokes on ES and GTS models, allowing the driver to change audio settings without letting go of the steering wheel.

CRUISE CONTROL

Standard on ES and GTS, Lancer's cruise control also finds a home near your hands. With shifters, audio controls and cruise control all so tightly integrated on the steering wheel, you might never want to let go.



From the moment you acquaint yourself with Lancer's interior, you'll be taken in. Its clean and spacious layout has a gratifying, upscale feel. As well it should - high-quality materials have been employed throughout. Tight finish tolerances and innovative design contribute to a quiet environment. The controls are precisely designed and well-located. On GTS, firm sport bucket seats are bolstered for performance driving and available with 4-way adjustability for the front passenger and 6-way adjustability for the driver. With so many thoughtful features, you'll feel like the Lancer was made just for you. It was.



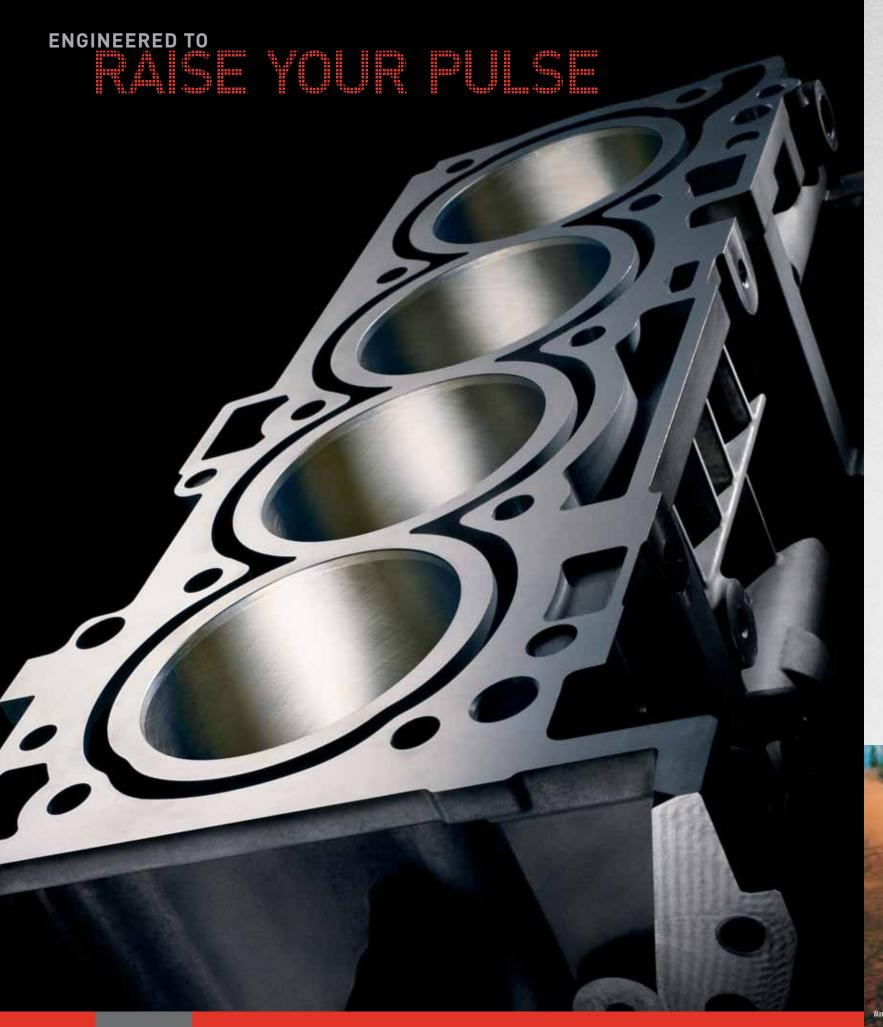
DOUBLE-SEALED DOORS
Lancer's doors keep the outside
world – and outside noise – at bay,
with two seals around each opening
instead of one. It's a little thing,
but it makes a big difference.

AUTOMATIC CLIMATE CONTROL

This one's just right. Lancer GTS comes standard with automatic climate control, so you can concentrate on the drive — not the temperature. The system automatically adjusts temperature, fan speed and air source, so you don't have to.





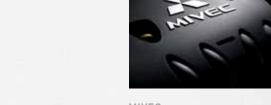


Powering Lancer is a standard 2.0-liter DOHC Mitsubishi Innovative Valve-timing Electronic Control (MIVEC) engine featuring an aluminum block. This advanced design results in a power plant that is both lightweight and powerful. Coupled to an available Continuously Variable Transmission (CVT) that keeps the engine near its level of peak efficiency, the powertrain achieves excellent fuel economy as well as smooth, quiet operation.



TORQUE & HORSEPOWER
How does 152 horsepower from
2.0 liters sound? Almost as
good as 146 lb-ft of torque from
the same engine.* Most of that
torque is available right away
too, so you don't have to wait to
experience Lancer's outstanding
performance.

*143 horsepower and 143 lb-ft of torque for PZEV engines sold in California and other low emissions states.



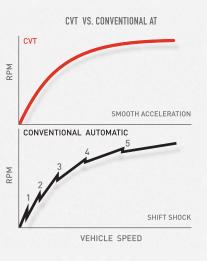


IVEC

In the past, engines had valve timing designed for either better low-speed torque or more high-speed horse-power, but not both. With MIVEC electronically controlling both intake and exhaust valve timing, Lancer's engine moves beyond that compromise.

SPORTRONIC® SHIFT MODE

Lancer GTS's magnesium paddle shifters command its CVT automatic transmission to deliver crisp, lightning-fast upshifts and downshifts. The Sportronic® shift mode gives the driver an added level of control with six close steps neatly dividing the CVT's gear range.




CVT WITH INVECS-III

A traditional automatic transmission has big gaps between its gears, so the engine isn't always in sync with the driver, or the road. In contrast, Lancer's computer-controlled CVT helps keep the engine running near its optimum speed. The transmission's advanced INVECS-III adaptive shift control system even tailors its response to your driving habits, so it can anticipate your next move. That makes for a better driving experience — and a more



RALLY DN

When we talk about Lancer's performance, it isn't just idle chatter. The rally-inspired Lancer and Lancer Evolution have played a large role in our proud motorsports history. A perennial winner on the FIA World Rally Championship circuit, the Lancer Evolution continues to drive automotive innovation. And every time we win on the track, you win too. Because many of the advancements we make in competition, we take into production.



A BEAUTIFUL THING

A sports sedan that holds a curve is a sight to behold, and just what we envisioned for the all-new Lancer. We gave it a rigid body, providing enormous torsional strength. We gave it a suspension to match, with MacPherson struts up front and an independent multi-link system in the rear. The result is level handling in the corners and reassuring ride comfort – not to mention added durability. This Lancer is not about to let the forces of nature push it around.

ABS WITH EBD

Both brakes and steering are important for optimal performance, so we gave Lancer an available Anti-lock Braking System (ABS) with Electronic Brakeforce Distribution (EBD). EBD electronically adjusts braking force between front and rear axles to help reduce stopping distance, while ABS helps prevent individual wheels from locking up under hard braking. The combination helps the driver keep the car in control and steer out of trouble.

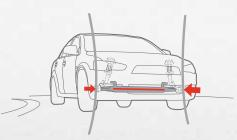



Lancer's suspension was developed with handling and performance in mind. It has a front and rear suspension that's as effective as it is high tech — MacPherson struts

up front and independent links out back help keep the wheels going right where you want them.

RIGID BODY AND SUBFRAMES

A flat front subframe helps resist flex-inducing forces, which helps the wheels keep their precise relationship to the road for impressive grip. This also allows the suspension to do its job – keep bumps and potholes out of the passenger compartment. So Lancer's great roadholding doesn't come at the expense of comfort.







OUR A section of the partnership when fe

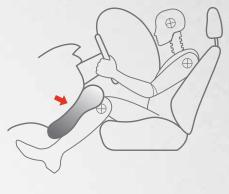
Among Lancer's many capabilities is a readiness to perform when faced with the unexpected. All Lancer models come standard with an advanced Supplemental Restraint System (SRS) featuring seven total airbags: two front, two seat-mounted side, roof-mounted side curtains and first-in-class driver's knee airbag.* In addition, the 2008 Lancer is built around our Reinforced Impact Safety Evolution (RISE) unibody.



ADVANCED FRONT
AIRBAGS*
Lancer uses advanced front
airbags with driver's seat position
sensors and front passenger's
seat weight sensors. The information gathered from these
systems is used to tailor the
airbag deployment energy in
the event of a collision.



ACTIVE FRONT SEAT BACKS
Lancer's front seats are designed
to help reduce whiplash injuries
resulting from certain rear-end
collisions. The head rests, seat
backs and seat frames are all optimized to help protect occupants
in these collisions.



DRIVER'S KNEE AIRBAG*

Among compact sedans, Lancer is the first to come equipped with a standard driver's side knee airbag. In certain frontal collisions, it helps prevent injury by stabilizing the legs and lower body of the driver.



SEAT BELT PRETENSIONERS AND FORCE LIMITERS

Driver and front passenger seat belts are attached to the body via pretensioners and force limiters that combine to help protect occupants in certain moderate to severe collisions. If the airbag system senses a moderate to severe frontal collision, the pretensioners quickly draw back the seat belt webbing and increase seat belt performance. Force limiters help reduce the force applied to the driver and front seat passenger during an accident.



RISE BODY

Lancer's safety design and stiffness both come from Mitsubishi's RISE unibody design. The RISE body utilizes high-tensile-strength steel in strategic locations to increase stiffness. It also disperses energy loads during side and rear crash impacts, enhancing occupant protection and helping to protect the fuel system's integrity.

*Airbags are part of a Supplemental Restraint System (SRS). To decrease the risk of injury from a deploying airbag, always wear your seat belt, sit upright in the middle of the seat, and do not lean against the door. Always place children 12 and under in the rear seat and use appropriate child restraints. Never place a rear-facing infant restraint in the front seat. See your Owner's Manual and instructions provided with your child restraint for additional information.

SPECIFICATIONS

	DE	ES	GTS		
ENGINE					
Engine Type	2.0-liter (1,998 cc) inline-4,	2.0-liter (1,998 cc) inline-4,	2.0-liter (1,998 cc) inline-4,		
Liigille Type	aluminum-alloy block and head (4B11)	aluminum-alloy block and head (4B11)	aluminum-alloy block and head (4B11)		
Valvetrain	DOHC, 16-valve with Mitsubishi Innovative Valve-timing Elec- tronic Control (MIVEC)	DOHC, 16-valve with Mitsubishi Innovative Valve-timing Elec- tronic Control (MIVEC)	DOHC, 16-valve with Mitsubishi Innovative Valve-timing Elec- tronic Control (MIVEC)		
Horsepower	152 hp @ 6,000 rpm (PZEV: 143 hp) ¹		152 hp @ 6,000 rpm (PZEV: 143 hp)¹		
Torque	146 lb-ft @ 4,250 rpm (PZEV: 143 lb-ft)¹	146 lb-ft @ 4,250 rpm (PZEV: 143 lb-ft)¹	146 lb-ft @ 4,250 rpm (PZEV: 143 lb-ft)¹		
Emissions Rating	Federal Tier 2 bin 5 (PZEV for California)¹	Federal Tier 2 bin 5 (PZEV for California)¹	Federal Tier 2 bin 5 (PZEV for California)¹		
EPA-Est City/Hwy Fuel Economy ² Recommended Fuel	MT: 21/29 mpg ³ CVT: 22/29 mpg ³ Regular Unleaded	MT: 21/29 mpg ³ CVT: 22/29 mpg ³ Regular Unleaded	MT: 21/29 mpg ³ CVT: 22/29 mpg ³ Regular Unleaded		
TRANSMISSION					
Manual	5-speed	5-speed	5-speed		
Automatic	Continuously Variable Transmission (CVT) with INVECS-III adaptive shift control system	Continuously Variable Transmission (CVT) with INVECS-III adaptive shift control system	Sportronic® 6-step shifting CVT with INVECS-III adaptive shift control system		
	DE	ES	GTS		
SUSPENSION					
Front	MacPherson strut with	MacPherson strut with	MacPherson strut with strut tower		
Tront	stabilizer bar	stabilizer bar	bar and stabilizer bar		
Rear	Independent multi-link	Independent multi-link with stabilizer bar	Sport-tuned independent multi- link with stabilizer bar		
STEERING					
Туре	Power rack-and-pinion	Power rack-and-pinion	Power rack-and-pinion		
Turning Circle	32.8 ft curb to curb	32.8 ft curb to curb	32.8 ft curb to curb		
BRAKES					
Front	10.9 in ventilated disc	10.9 in ventilated disc	11.6 in ventilated disc		
Rear	8.0 in drum	10.3 in solid disc	11.9 in solid disc		
Control System	Available ABS with EBD	Standard ABS with EBD	Standard ABS with EBD		
WHEELS AND TIRES			18x7 in 10-spoke alloy P215/45R18		
Wheels	16x6.5 in steel with full covers	16x6.5 in 5-spoke alloy			
Tires	P205/60R16	P205/60R16			
11103	F205/00K10		1 213/431(10		
	DE	ES	GTS		
EXTERIOR					
Wheelbase	103.7 in	103.7 in	103.7 in		
Length	180.0 in	180.0 in	180.0 in		
Width	69.4 in	69.4 in	69.4 in		
Height	58.7 in	58.7 in	58.7 in		
Track Width	Front: 60.2 in Rear: 60.2 in	Front: 60.2 in Rear: 60.2 in	Front: 60.2 in Rear: 60.2 in		
	110Ht. 50.2 H	11011t. 00.2 III 11cd1. 00.2 III	110Ht. 00.2 H 11cut. 00.2 H		
INTERIOR		- · · · · · · · · · · · · · · · · · · ·	5		
Head Room	Front: 39.6 in Rear: 36.9 in	Front: 39.6 in (38.5 in w/sunroof) Rear: 36.9 in	Front: 39.6 in (38.5 in w/sunroof) Rear: 36.9 in		
Shoulder Room	Front: 54.7 in Rear: 54.3 in	Front: 54.7 in Rear: 54.3 in	Front: 54.7 in Rear: 54.3 in		
Hip Room	Front: 53.3 in Rear: 54.1 in	Front: 53.3 in Rear: 54.1 in	Front: 53.3 in Rear: 54.1 in		
Leg Room	Front: 42.2 in Rear: 36.1 in	Front: 42.2 in Rear: 36.1 in	Front: 42.2 in Rear: 36.1 in		
Interior Volume	106.3 cu ft	106.3 cu ft (104.8 cu ft w/sunroof)	106.3 cu ft (104.8 cu ft w/sunroof)		
Passenger Volume	94.8 cu ft	94.8 cu ft (93.3 cu ft w/sunroof)	94.8 cu ft (93.3 cu ft w/sunroof)		
Cargo Volume	11.6 cu ft	11.6 cu ft (11.15 cu ft w/subwoofer)	11.6 cu ft (11.15 cu ft w/subwoofer)		
WEIGHT AND CAPACITY					
Curb Weight	MT: 2,922 lbs CVT: 2,999 lbs	MT: 2,944 lbs CVT: 3,021 lbs	MT: 3,032 lbs CVT: 3,109 lbs		
Fuel Tank Capacity	15.3 gal	15.3 gal	15.3 gal		

¹Partial Zero Emissions Vehicle (PZEV) vehicles are sold in California and other low emissions states. ²EPA estimates are to be used as a standardized comparison with other vehicles. Your actual mileage will vary depending on how you drive and maintain your vehicle. ³These estimates reflect new EPA methods beginning with 2008 models. Under the old methods, the estimates would be MT: 25/31 mpg, CVT: 25/31 mpg.

- - S Chrome inside door handles

- S S Dual map lights

armrest

S S Cup holders in center console S S Bottle holders in front doors

S S - Sun visors with passenger covered vanity mirror - - S Sun visors with dual covered vanity mirrors

S S S Storage compartment in lower instrument panel - S S Front center console with concealed storage under center

S S S 12-volt power outlet in front floor console

S S Carpeted, lighted trunk with remote release

EQI	JIP	ME	NT					
DE E	DE ES GTS				DE ES GTS			
PERFORMANCE				SAI	SAFETY AND SECURITY			
S S O S S S S S S S S S	S S O - - S - S S S S A S S S S S	S S O S S	152 horsepower ⁴ 2.0-liter MIVEC engine (4B11) 5-speed manual transmission Continuously Variable Transmission (CVT) with INVECS-III Sportronic® 6-step shifting with magnesium steering wheel paddle shifters (CVT only) Sport-tuned suspension with front strut tower bar 16-inch steel wheels with full wheel covers 16-inch 5-spoke alloy wheels 18-inch 10-spoke alloy wheels Reflector-type halogen headlamps Auto-off headlamps with Daytime Running Lights (DRL) Fog lights Clear tail light clusters with chrome reflectors Variable-intermittent windshield wipers UV blocking windshield Rear window defroster	S S S S S S S P S -	S S S S S S S S S S S S S S S S S S S	5 5 5 5 5 5 5 5 5 5 5 5 5 5 5 5 5 5 5 5	Reinforced Impact Safety Evolution (RISE) unibody construction with front and rear crumple zones Dual advanced front airbags with seat position and occupant sensors ⁵ Front seat-mounted side airbags ⁵ Front and rear roof-mounted side-curtain airbags ⁵ Driver's knee airbag ⁵ Interior head impact protection 3-point front seat belts with pretensioners and force limiters Height-adjustable front shoulder belts 3-point seat belts in all three rear-seat positions Lower Anchors and Tethers for Children (LATCH) system Active front seat structure designed to help reduce whiplash injury Tire Pressure Monitoring System (TPMS) ABS with Electronic Brakeforce Distribution (EBD) Engine immobilizer Theft-deterrent alarm system	
- S	S S	S S	Black slotted-mesh grille with black surround Black slotted-mesh grille with chrome surround Dual power side view mirrors (manual folding)	S	S	S	Emergency inside trunk release	
A A A	A	S S S P	Color-keyed door handles and side view mirrors Color-keyed aero package (front bumper extension and side sill extensions) Color-keyed rear spoiler Chrome exhaust tip Power glass sunroof	COI S P	S S	S - S	ND CONVENIENCE Micron air filtration Manual air conditioning Automatic climate control with silver-trimmed dials	
	S	OR S	Sculpted cockpit-style dash with amber red illumination and dial-type climate controls Black instruments with silver meter bezels	S P P A	S - S S	S - S S	Rear-seat heating ducts Power windows with auto-down driver's window Power windows with auto-up and down driver's window Power door locks with selective unlocking Remote keyless entry	
		S	Two-color multi-information display showing fuel level, CVT gear selection, outside temperature, plus driver-selectable screens for coolant temperature, driving range, service reminder, trip computer, warning messages and programmable settings	AU I		AND -	TECHNOLOGY 140-watt (max) Mitsubishi CD/MP3 audio system with four speakers, speed-sensitive volume/	
- - - A	S - - S S	S S S S	Tilt steering column Steering wheel-mounted cruise control Leather-wrapped steering wheel with silver accents Leather-wrapped shift knob Carpeted floor mats Contoured front bucket seats with height-adjustable head rests Sport front bucket seats with height-adjustable head rests	- S - -	S S S A	S S S	equalization, and Digital Signal Processor (DSP) 140-watt (max) Mitsubishi CD/MP3 audio system with six speakers, speed-sensitive volume/ equalization, and Digital Signal Processor (DSP) SIRIUS® Satellite Radio pre-wiring Steering wheel-mounted audio controls Bluetooth® hands-free phone interface pre-wiring Bluetooth® hands-free cellular phone interface	
S	-	-	4-way adjustable driver's seat				system with voice control	
- S S		S S S S	6-way adjustable driver's seat Seat-back pocket (driver's side) 4-way adjustable front passenger's seat Height-adjustable head rests in all three rear seat positions 60/40-split rear seat with center armrest; cup holders inside	OP ³	TION -	N PAC	CKAGES A/C & Power Package: ABS with EBD; manual air	
			armrest				conditioning; auto-up and down driver's power window; power door locks with selective unlocking	
-	-	- S - S	Premium interior fabric Sports suede interior fabric Dark silver trim on dash and front doors Geometric printed trim on dash and front doors	-	0	0	Sun & Sound Package: Power sunroof; 650-watt (max) Rockford Fosgate® high-performance 6-CD/MP3 audio system, nine speakers including trunk-mounted 10-inch dual-voice coil subwoofer,	

trunk-mounted 10-inch dual-voice coil subwoofer, speed-sensitive volume/equalization, auxilliary audio input jack, Digital Signal Processor (DSP), and PUNCH® control; SIRIUS® Satellite Radio with six months' pre-paid subscription

- - 0 Navigation and Tech Package⁶: Mitsubishi Multi Communication System; GPS navigation; 30GB hard disc drive with Digital Music Server; in-dash DVD/CD player; multi-function 7-inch color LCD touch screen; FAST-Key electronic entry and starting system

S = Standard P = Available in package <math>O = Option

A = Accessory - = Not available

⁴143 horsepower for Partial Zero Emissions Vehicle (PZEV) engines sold in California and other low emissions states. ⁵Airbags are part of a Supplemental Restraint System (SRS). To decrease the risk of injury from a deploying airbag, always wear your seat belt, sit upright in the middle of the seat, and do not lean against the door. Always place children 12 and under in the rear seat and use appropriate child restraints. Never place a rear-facing infant restraint in the front seat. See your Owner's Manual and instructions provided with your child restraint for additional information. ⁶Requires Sun & Sound Package.

BUILD YOUR OWN




SPORT-TUNED PERFORMANCE, FULLY EQUIPPED

Lancer GTS includes all ES standard features plus: Sportronic® 6-step shifting with magnesium steering wheel paddle shifters (CVT only); 18-inch alloy wheels with P215/45R18 tires; fog lights; rear spoiler and aero package; chrome exhaust tip; leather-wrapped steering wheel and shift knob; sport front bucket seats; sports suede interior fabric; geometric print interior accents; chrome inside door handles; dual sun visor vanity mirrors; automatic climate control; six speakers; Bluetooth® hands-free phone interface with voice recognition



SPORTS SUEDE BLACK





Lancer ES includes all DE standard features plus: engine cover; 4-wheel disc brakes; front and rear stabilizer bar; 16-inch alloy wheels; chrome grille surround; color-keyed outside door handles and side view mirrors; carpeted floor mats; height-adjustable driver's seat; 60/40-split rear seat; premium interior fabric; dark silver interior accents; map lights; ABS with EBD; air conditioning; rear-seat heating ducts; power door locks and keyless entry; steering wheel-mounted cruise control and audio controls





PREMIUM BLACK

PREMIUM BEIGE



FUN WITHOUT SACRIFICE

Lancer DE includes: 2.0-liter MIVEC engine; 5-speed manual or Continuously Variable Transmission (CVT); front stabilizer bar; 16-inch steel wheels with P205/60R16 tires; Daytime Running Lights (DRL); multi-information display; seven standard airbags; Tire Pressure Monitoring System (TPMS); micron air filtration; power windows and mirrors; CD/MP3 audio system with four speakers





BLACK FABRIC

BEIGE FABRIC

COLORS



APEX SILVER METALLIC / BLACK INTERIOR



DESERT SAND METALLIC1/ BLACK OR BEIGE2 INTERIOR



AQUA METALLIC1 / BLACK OR BEIGE2 INTERIOR



RALLY RED METALLIC / BLACK OR BEIGE² INTERIOR



GRAPHITE GRAY PEARL / BLACK INTERIOR



ELECTRIC BLUE PEARL¹ / BLACK INTERIOR







WICKED WHITE / BLACK OR BEIGE³ INTERIOR

ACCESSORIES

Lancer's available accessories let you make it your own. Plus, when you buy Mitsubishi Genuine Accessories, you know they'll fit right and work right. The following accessories are available from your Mitsubishi Retailer: HDD navigation system • 6-disc CD changer • SIRIUS® Satellite Radio • Bluetooth® hands-free phone interface

- Aux audio input cable Keyless entry Cigar lighter Carpeted floor mats Scuff plates (four pieces) Aluminum shift knob Trunk mat Cargo organizer Cargo tray
- Fog lights Front bumper extension Side sill extensions Rear wing spoiler Front mudguards Rear mudguards Chrome exhaust tip Side window air deflector
- Sunroof air deflector Hood protector License plate frame with logo Wheel locks



REAR WING SPOILER



FOG LIGHTS



HDD NAVIGATION SYSTEM



10^{YEAR}/100,000 MILE

5^{YEAR} / 60,000 MILE 7 YEAR / 100,000 M




¹Not available on DE. ²Available on ES only. ³Not available on GTS.

Technical data, equipment and options shown are based on the latest information available at the time of printing and are subject to change without notice. Colors may vary due to the printing process. Exterior and interior lights on vehicles shown may be illuminated for illustration purposes only. Vehicles are shown with optional equipment. Not all equipment is available on every model. For complete details about equipment configuration and Mitsubishi Genuine Accessories, please contact your Mitsubishi Retailer.

© 2007 Mitsubishi Motors North America, Inc., 6400 Katella Ave., Cypress, CA 90630-0064 mitsubishicars.com 1-888-MITSU2008

Litho in U.S.A. on recycled paper.









ENGINEERING PASSION

Every Mitsubishi is performance engineered to get your heart racing. But our passion for performance is deeper than sheet metal – it's in our blood, in our DNA. It can be felt in every engine, exhaust note, suspension and transmission that goes into every car, SUV and truck we build. Whether you're on a road trip with the windows down and the sound system up, driving to the market or commuting, we believe getting behind the wheel of a Mitsubishi vehicle should be the equivalent of being the only vehicle on the road. Because at Mitsubishi, we strive not only to build the world's most high-performance vehicles, but also provide an exhilarating driving experience every time you turn the key.

ECLIPSE Coupe and spyder	LANCER / LANCER EVOLUTION / GALANT SPORT SEDANS	OUTLANDER / ENDEAVOR SUV'S	RAIDER PICKUP
			27.11
			State .



