

INDIVIDUALS, YOUR LANE IS READY.

Does it seem like the world is developing one big "me too" culture? That too many people fall in line with each new pop craze? If you're one of the few who dares to be different, you're in luck. At Mitsubishi Motors, we don't make bandwagons. We build cars for discerning drivers who have the confidence to go their own way. And while we're proud of our automotive heritage, we continue to move forward, pushing the boundaries of innovation. The fact is, anyone can follow. To lead takes vision and courage. And when you break free from the crowd, you make one thing undeniably clear: who you are.

FIND YOUR OWN LANE. MITSUBISHICARS.COM

DESIGN

PASSION NEVER RESTS

We're always looking for ways to improve our products. The 2016 Mitsubishi Outlander, for example, received over 100 improvements. And for 2017, we've just continued to refine. More advanced safety features. More convenience features. More standard equipment. From its eye-catching exterior and its array of state-of-the-art technology to its thrilling performance, the 2017 Outlander is the most impressive CUV we've ever built. Then again, when a commitment to quality meets a tradition of innovation, great things are bound to happen.





ATTENTION, MEET DETAIL

Outlander presents a wealth of tasteful exterior highlights.
Up front, you'll find bold LED positioning lights, a handsome grille, distinctive front bumper and stylish fog light bezels.
In back, you'll notice LED taillights and a sharp rear garnish.
Along with sporty 18 in. alloy wheels, Outlander features an aerodynamic shark-fin antenna, available power folding side mirrors and chrome beltline molding.

FINDING BEAUTY WITHIN

Outlander's spacious cabin is a study in ergonomic attention. The many new comfort and convenience highlights for 2017 include a redesigned center console, an available heated steering wheel, a new electric parking brake switch on all models with Super All-Wheel Control, and a standard cargo area 12-volt power outlet. Outlander also offers an available touchscreen display, compatible with most smartphones, that lets you use voice commands to access your smartphone's native apps, including navigation, maps, music, texts, calls and more.

RIDE REFINEMENTS

Outlander is undeniably easy on the eyes. With its extraordinary ride quality, it appeals to your other senses as well. To reduce ambient noise, the windshield features sound-dampening acoustic glass. To combat wind noise, internal body panels are streamlined. And to help soften road noise and vibration, dynamic dampers muffle suspension cross members and the rear differential. The large rear shock absorbers further enhance the experience for everyone inside. But those behind the wheel have even more to appreciate. Body and suspension rigidity make for more accurate handling, and a meticulously calibrated electric power steering unit delivers precise steering feedback.





ECOLOGY

ENGINEERING FOR THE ROAD AHEAD

The Outlander is one of the most fuel-efficient standard 7-passenger CUVs in its class! How did we do it? We started by engineering a rigid, but lightweight frame that's not only easier to move, but also takes better advantage of engine power by minimizing body flex. Next, we reduced wind resistance by streamlining the front fascia and the body panels. And, along with a sleek exterior, we gave Outlander an advanced ECO Mode feature that helps improve fuel economy and reduce CO₂ emissions.









ECO DRIVE SUPPORT SYSTEM

When its ECO mode is engaged, the Outlander helps you drive in a more environmentally-friendly fashion by slightly reducing engine power on initial acceleration and the air-flow volume of the air conditioner. Plus, on vehicles equipped with Super All-Wheel Control (S-AWC), the ECO mode allows Outlander to function as a 2WD vehicle until sensors determine that 4WD is necessary. The result is not only better fuel economy, but also lower CO₂ emissions.

2.4-LITER MIVEC ENGINE

Outlander's standard 2.4-liter, 166 horsepower aluminumblock 4-cylinder engine features a continuously variable valve lift system. This advanced technology is called MIVEC (Mitsubishi Innovative Valve timing Electronic Control) and employs a single mechanism to vary the valve lift and timing for optimum engine "breathing." The result is more responsive acceleration, reduced emissions, and enhanced fuel economy.

3.0-LITER V6 ENGINE

The sporty Outlander GT boasts a 24-valve, 3.0-liter V6 MIVEC engine that produces a full 224 horsepower at 6250 rpm and 215 lb.-ft. of torque at 3750 rpm. This powerful engine utilizes low viscosity engine oil and iridium spark plugs to help maximize fuel efficiency. Plus, a refined 6-speed automatic transmission helps deliver improved torque and fuel efficiency.

CONTINUOUSLY VARIABLE TRANSMISSION

To help enhance shift quality and acceleration, our engineers developed an efficient Continuously Variable Transmission (CVT). By delivering more power to the wheels, this advanced CVT offers better torque performance and efficiency.

SAFETY

JOB ONE: THE SAFETY OF SEVEN

The Outlander is a clinic in advanced safety technologies. In fact, Outlander has been an IIHS Top Safety Pick+ recipient for 2014, 2015 and 2016.* To begin with, it's built with Mitsubishi's RISE construction (Reinforced Impact Safety Evolution). Into this strong foundation we then added an array of available and standard safety features, such as seven standard airbags,² automatic high beam headlights, Forward Collision Mitigation³ with pedestrian detection capability, Blind Spot Warning⁴ with Lane Change Assist⁵ and Rear Cross Traffic Alert, Adaptive Cruise Control, Lane Departure Warning³ and the new Multi-View Camera³ system, which provides both 360 degree and bird's-eye images. We believe you can't be over-prepared for the unexpected.



10 MITSUBISHICARS.COM

REINFORCED IMPACT SAFETY EVOLUTION

RISE engineering helps provide occupant protection in the event of a collision. RISE combines energy-absorbing front and rear structures with a rigid occupant cell. Along with reinforcing bars in the doors and energy-absorbing materials in the side pillars, the Outlander's RISE body features high-tensile strength steel that reduces weight while helping to protect occupants in the event of a collision.

SEVEN STANDARD AIRBAGS

Outlander's standard Supplemental Restraint System (SRS) features seven airbags, including dual-stage front airbags with a driver's seat position sensor, driver and passenger seat-mounted side airbags, side curtain airbags, and a driver's knee airbag?

LED HEADLIGHTS

When it comes to illumination, available LED headlights and fog lights are the cutting edge. They enhance your ability to see potential road hazards or obstructions ahead, and at greater distances. Plus, LED lights draw less power from the battery and are generally more reliable than conventional lights.

FORWARD COLLISION MITIGATION

The available Forward Collision Mitigation (FCM) system utilizes both laser radar and camera technology to determine if a frontal collision with a vehicle or pedestrian is imminent. If so, it warns the driver with audible and visual signals, and automatically applies moderate to emergency braking to reduce the severity of the collision and, if possible, avoid the collision.³







BLIND SPOT WARNING WITH LANE CHANGE ASSIST AND REAR CROSS TRAFFIC ALERT

These active safety features are all designed to monitor areas in your blind spots as you drive down the road, change lanes or back out of a parking spot. These advanced features help check for hard-to-see vehicles that are too close to or approaching your Outlander. Should a vehicle be detected, the systems warn you both audibly and visually. Nice to know they've got your back.

ADAPTIVE CRUISE CONTROL

The available Adaptive Cruise Control (ACC) uses radar to detect a car ahead and maintain a preset distance between you and that car.⁷ If the car ahead speeds up, slows down or moves out of your lane, the system will adjust your speed accordingly, returning to the speed you've selected when it's safe to do so.

LANE DEPARTURE WARNING

Most traffic accidents are due to driver error or simple inattention. Outlander's available Lane Departure Warning (LDW) feature helps reduce the potential dangers associated with drifting out of your lane, warning you with both a display and audible warning if the system senses your Outlander departing from its established lane.⁸

MULTI-VIEW CAMERA SYSTEM

This available feature displays what's seen by cameras mounted on the front, rear and sides of the vehicle. Views from these multiple angles — including a bird's-eye view — can be shown in various combinations on the Outlander's audio display screen to help you park or back up more safely.

12





ACCOMMODATION

ALL THE COMFORTS, AWAY FROM HOME

Outlander is the compact utility vehicle that's big on amenities. With the impressive list of technologies and conveniences it offers, you can be sure that, when you're in an Outlander, you'll never be out of your comfort zone.

SMARTPHONE LINK DISPLAY AUDIO SYSTEM

With all the communication and entertainment options offered by our smartphones these days, we can sometimes get distracted while driving. Our available Smartphone Link Display Audio system offers a smarter and safer way to use your smartphone in your car. This advanced feature supports Apple CarPlay™ and lets you access Apple Music®, and Maps, make phone calls, and send messages all through the touchscreen, or with your voice using Siri®!¹¹ The system also supports Android Auto™!¹¹ Simply press the Push To Talk button to talk to Google and access all the most commonly used features on the Android™ platform, such as Google Play™ Music, Google Maps™, and Hangouts™!¹¹

USB CONNECTIVITY

If you're like most, you appreciate the right driving soundtrack when you hit the highway. A standard USB port lets you plug in your iPod® or other compatible MP3 devices, and enjoy access to your library of road trip tunes!²









THIRD-ROW SEAT VERSATILITY

The standard third-row seats enhance not only vehicle occupancy, but also versatility. They're split 50/50 and can be easily stowed with the pull of a single fold-and-store strap, or quickly returned to their upright position by raising the seatback. Additionally, the 60/40 split and fold second-row seats give you numerous passenger and pay-load configurations to choose from.

FAST-KEY PASSIVE ENTRY SYSTEM WITH PUSH BUTTON START

Outlander's FAST-Key (Free-hand Advanced Security
Transmitter) makes vehicle entry easy. Unlock the doors by
simply pressing the button on either front door or the trunk
lever. Starting the engine is also push-button easy with the
keys tucked safely away in a pocket or purse.

WELL-APPOINTED STEERING WHEEL

Outlander's handsome steering wheel offers a host of amenities right at your fingertips. Mounted on the wheel are controls that allow you to operate the vehicle's audio system, Bluetooth® and cruise control features. There's also an available heated steering wheel option, and standard tilt and telescoping functionality, which makes it easy for those who share their Outlander with other drivers to find that perfect driving position.

ELECTRIC PARKING BRAKE WITH BRAKE AUTO HOLD

To help keep your Outlander from moving while parked, S-AWC models are equipped with an Electric Parking Brake. A convenient, simple switch on the center console replaces the traditional manual parking brake lever. Auto Hold, when activated, is an extension of the Electric Parking Brake system, holding the Outlander stationary at traffic lights—even if you release your foot from the brake pedal. Pressing the accelerator releases the brakes, and you're on your way.

POWER REMOTE LIFTGATE

Adding to Outlander's many conveniences is an available automatic power remote liftgate. Conveniently open or close the liftgate with either the key fob, or with buttons mounted on the dashboard or the liftgate.

ROCKFORD FOSGATE® PREMIUM AUDIO SYSTEM

Outlander's available Rockford Fosgate® 710-watt audio system powers nine premium speakers, including a 10 in. dual-voice coil subwoofer.¹³ The system incorporates an advanced Digital Signal Processor (DSP) and offers the listener PUNCH® control over the subwoofer, sound field control over the image and staging of the system, and the latest DTS Neural Surround® technology. The system is also equipped with state-of-the-art technologies, such as Dolby® Volume, PremiDIA HD® surround and PremiDIA-Wide® for dynamic audio performance.

SIRIUSXM® SATELLITE RADIO

Enjoy over 150 channels of the best commercial-free music, plus every major sport and the biggest names in entertainment, news and comedy. Listen in your car, on the app, and online with a 90-day All Access trial subscription.¹⁴









DUAL-ZONE AUTOMATIC CLIMATE CONTROL

This standard feature gives front-seat occupants customized comfort. The front vents are divided into separate systems with separate temperature controls, so the driver and front passenger can each adjust the environment on their side of the vehicle to their comfort level.

STANDARD TOUCH-PANEL DISPLAY AUDIO SYSTEM

Equipped with a standard 6.1 in. touchscreen, this sleek display audio system sports a high-gloss black finish. Hard keys and simple app-like icons make it functional and user friendly. Features include HD Radio® and rearview camera.

BLUETOOTH® HANDS-FREE SYSTEM WITH USB PORT

Standard on Outlander, Bluetooth technology lets you play music from your iPod® or other MP3 player and USB devices, wirelessly and hands free.^{15,12} Along with buttons on the steering wheel, the system also utilizes advanced speech recognition technology, so you can operate selected features with voice commands. It recognizes up to seven different mobile phones, syncing up with contact lists from each phone that's been paired with the system, and keeping the lists private to each user.



HERITAGE

FOR THREE DECADES, WE'VE BEEN FINDING OUR OWN LANE

At Mitsubishi Motors, we're proud to be a part of the automotive tradition in America. Since the day we sold our first U.S. vehicle back in 1982, we've been committed to building vehicles that offer a unique blend of style, durability and performance. Our available Super All-Wheel Control system is a perfect example of our commitment to innovation. To this day, it's one of the most advanced vehicle dynamics control systems in the segment. Our vehicles are far more than merely a means of transportation. They are a moving expression of the driver within.



ALL-WHEEL CONTROL AND SUPER ALL-WHEEL CONTROL

With a long history of all-wheel drive systems, our road-handling credentials are legendary. Outlander's available All-Wheel Control (AWC) system continually monitors the road, and intelligently transfers power and braking to the wheels with the most traction to improve handling and performance without drastically reducing efficiency. Super All-Wheel Control (S-AWC), available on SE, SEL and standard on GT, is our most advanced form of vehicle control systems. It's an integration of several advanced technologies that together take full advantage of the engine's power. The Active Front Differential (AFD) distributes engine power between left and right on the front axle. Active Stability Control (ASC) helps keep the vehicle on its intended path when cornering, and the Anti-lock Braking System (ABS), along with Electronic Brakeforce Distribution (EBD), improves control and stability under hard braking. With the push of a button, the driver can select from four S-AWC modes to help achieve maximum available traction regardless of surface conditions. Those modes include Normal Mode, Snow Mode, Lock Mode and AWC ECO Mode.





NORMAL MODE

Normal Mode is employed to help maximize fuel efficiency and driving comfort on regular asphalt roads, wet or dry.

SNOW MODE

Snow Mode is engaged on ice and snow, or whenever the road surface conditions are extremely slippery.

LOCK MODE

Lock Mode locks in full 4-wheel drive capability to help maximize traction on unpredictable road surfaces.

AWC ECO MODE

AWC ECO Mode helps maximize fuel economy by making more efficient 2-wheel drive the priority, engaging the 4-wheel drive only if the wheels begin to slip.

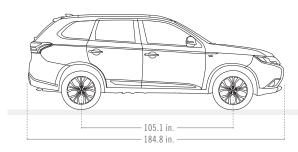
WORLD-CLASS WARRANTIES

What we build, we stand behind. Period. Our vehicles are backed with a 10-year/100,000-mile Powertrain Limited Warranty, a 5-year/60,000-mile fully transferable New Vehicle Limited Warranty, a 7-year/100,000-mile Anti-Corrosion/Perforation Limited Warranty and 5-year/Unlimited Miles Roadside Assistance. They are some of the most comprehensive warranties in the industry. Like our cars, we intend to serve you well for many years to come.



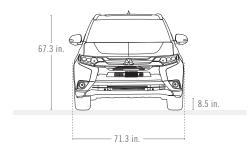
SPECIFICATIONS

EXTERIOR COLORS	ES 2WD / ES AWC	SE 2WD / SE S-AWC	SEL 2WD / SEL S-AWC	GT S-AWC	EXTERIOR COLORS	ES 2WD / ES AWC	SE 2WD / SE S-AWC	SEL 2WD / SEL S-AWC	GT S-AWC
Diamond White					Quartz Brown				
	1	1/2	3/4	3/4		1	1/2	3/4	3/4
Cool Silver					Cosmic Blue				
	1	1	3	3		1	1/2	3/4	3/4
Mercury Gray					Labrador Black				
	1	1	3	3		1	1/2	3/4	3/4
Rally Red					INTERIOR COLORS				
	1	1/2	3/4	3/4		n Bir Eli	100	orester.	exexe.
	1	1/2	3/4	3/4	1) Black Fabric 2	2) Beige Fabric			
					3) Black Leather	1) Beige Leather			



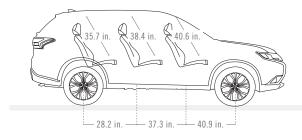
EXTERIOR DIMENSIONS

Overall length	184.8 in.
Wheelbase	105.1 in.
Wheel tread, front	60.6 in.
Wheel tread, rear	60.6 in.

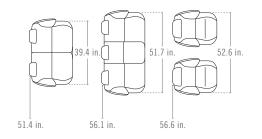


EXTERIOR DIMENSIONS

Overall height	67.3 in.
Overall width	71.3 in.
Ground clearance	8.5 in.



INTERIOR DIMENSIONS	Head Room (with sunroof)	Shoulder Room	Legroom	Hip Room	
Front	40.6 in. (39.9 in.)	56.6 in.	40.9 in. (MAX)	52.6 in.	
2nd row	38.4 in. (37.2 in.)	56.1 in.	37.3 in.	51.7 in.	
3rd row	35.7 in. (35.7 in.)	51.4 in.	28.2 in.	39.4 in.	



SAE passenger volume	128.2 cubic ft.
SAE cargo volume — behind front seats (est.)	63.3 cubic ft.
SAE cargo volume — behind 2nd row seats (est.)	34.2 cubic ft.
SAE cargo volume — behind 3rd row seats (est.)	10.3 cubic ft.

25

ENGINE	ES 2WD / ES AWC	SE 2WD / SE S-AWC	SEL 2WD / SEL S-AWC	GT S-AWC
Drivetrain	Front-Wheel Drive (2WD) All-Wheel Control (AWC)	Front-Wheel Drive (2WD) Super All-Wheel Control (S-AWC)	Front-Wheel Drive (2WD) Super All-Wheel Control (S-AWC)	Super All-Wheel Control (S-AWC)
Туре	2.4L MIVEC SOHC 16-valve Inline 4-cylinder	2.4L MIVEC SOHC 16-valve Inline 4-cylinder	2.4L MIVEC SOHC 16-valve Inline 4-cylinder	3.0L MIVEC SOHC 24-valve V6
Materials	Aluminum block/aluminum cylinder heads			
Compression ratio	10.5	10.5	10.5	10.5
Displacement	2.4L/2,360 cc	2.4L/2,360 cc	2.4L/2,360 cc	3.0L/2,998 cc
Horsepower	166 @ 6,000 rpm	166 @ 6,000 rpm	166 @ 6,000 rpm	224 @ 6,250 rpm
Torque	162 lb-ft @ 4,200 rpm	162 lb-ft @ 4,200 rpm	162 lb-ft @ 4,200 rpm	215 lb-ft @ 3,750 rpm
Redline	6,500 rpm	6,500 rpm	6,500 rpm	6,500 rpm
Recommended fuel	Regular unleaded	Regular unleaded	Regular unleaded	Premium unleaded
TRANSMISSION / DRIVE SYSTEM				
Туре	Continuously Variable Transmission (CVT)	Continuously Variable Transmission (CVT)	Continuously Variable Transmission (CVT)	6-speed electronic automatic transmission (6AT)
Active front differential transmission (S-AWC only)		- / STD	- / STD	STD
Sportronic® steering wheel paddle shifters	-	-	-	STD
SUSPENSION				
Front	MacPherson strut with stabilizer bar			
Rear	Multi-link with stabilizer bar			
STEERING				
Туре	Electric Power Steering	Electric Power Steering	Electric Power Steering	Electric Power Steering
Turns, lock to lock	3.3	3.3	3.3	3.3
Turning circle (curb to curb)	34.8 ft.	34.8 ft.	34.8 ft.	34.8 ft.
BRAKES/TIRES/WHEELS				
Brakes - Front (in.)	Ventilated single piston disc, 11.6 in.			
Brakes - Rear (in.)	Solid single piston disc, 11.9 in.			
Brakes - ABS	4-wheel, 4-channel, 4-sensor with Electronic Brake-force Distribution (EBD) and Brake Assist	4-wheel, 4-channel, 4-sensor with Electronic Brake-force Distribution (EBD) and Brake Assist	4-wheel, 4-channel, 4-sensor with Electronic Brake-force Distribution (EBD) and Brake Assist	4-wheel, 4-channel, 4-sensor with Electronic Brake-force Distribution (EBD) and Brake Assist
Wheels	18 x 7.0 aluminum alloy			
Tires	P225/55 R18	P225/55 R18	P225/55 R18	P225/55 R18
CAPACITIES				
Passenger seating	7	7	7	7
Fuel	16.6 gallons / 15.8 gallons (AWC)	16.6 gallons (2WD) / 15.8 gallons (S-AWC)	16.6 gallons (2WD) / 15.8 gallons (S-AWC)	15.8 gallons
Oil	4.5 quarts	4.5 quarts	4.5 quarts	4.2 quarts
Tow capacity (MAX)	1,500 lbs.	1,500 lbs.	1,500 lbs.	3,500 lbs.
WEIGHTS				
Curb weight	3,351lbs. / 3,472 lbs.	3,373 lbs. / 3,505 lbs.	3,373 lbs. / 3,505 lbs.	3,626 lbs.
GVWR	4,795 lbs.	4,795 lbs.	4,795 lbs.	5,005 lbs.
FUEL ECONOMY ¹⁸				
City / Highway / Combined See www.fueleconomy.gov for EPA estimates. Your mileage will vary.	25 / 30 / 27 mpg (2WD) / 24 / 29 / 26 mpg (AWC)	25 / 30 / 27 mpg (2WD) / 24 / 29 / 26 mpg (S-AWC)	25 / 30 / 27 mpg (2WD) / 24 / 29 / 26 mpg (S-AWC)	20 / 27 / 23 mpg
200 mm. action only. Sov for El A confinates. Tour fillicage will vary.		70 (10 (10 (10 (10 (10 (10 (10 (10 (10 (1		

Part	STD STD OPT OPT STD STD — — STD STD
Auto-and/off headlights - - OPT	STD STD OPT OPT STD STD — — STD STD
Automatic high beam headlights	STD STD STD STD STD STD STD STD STD STD STD STD OPT OPT STD STD — — STD STD
STD	STD STD STD STD STD STD STD STD STD STD OPT OPT STD STD — — STD STD
State Stat	STD STD STD STD STD STD STD STD STD STD OPT OPT STD STD — — STD STD
LED fog lights with chrome accents	STD STD STD STD STD STD STD STD OPT OPT STD STD — — STD STD
Micron air filtration STD STD STD STD STD STD Leather-wapped steering wheel STD ST	STD STD STD STD STD STD OPT OPT STD STD - - STD STD
Heated power side-view mirrors	STD STD STD STD OPT OPT STD STD - - STD STD
Power folding side-view mirrors	STD STD OPT OPT STD STD - - STD STD
Professional Communication Lail Lights STD STD STD STD STD STD Leather-wrapped shift known STD	OPT OPT STD STD - - STD STD
Chrome beltitine molding	STD STD - - STD STD
Shark fin antenna STD STD STD STD STD STD STD ST	STD STD
Power glass surmord with bill & slide and one-touch open/close switch Front windshield speed-sensitive variable intermittent wipers Front windshield speed-sensitive variable intermittent wipers Front windshield rain-sensing wipers Fr	STD STD
Front windshield speed-sensitive variable intermittent wipers Front windshield speed-sensitive variable intermittent wipers Front windshield rain-sensing wipers STD STD STD Carpeted floor mats STD STD STD STD STD STD Rear window intermittent wiper/washer with defroster Front window intermittent wiper/washer with defroster - / STD	
Front windshield rain-sensing wipers Rear window intermittent wiper/washer with defroster Front winger de-icer Front winger de-icer Rear privacy glass STD STD STD STD STD STD STD STD STD ST	OTP OTP
Rear window intermittent wiper/washer with defroster	010
Font wiper de-icer Font wi	STD STD
Rear privacy glass STD STD STD STD STD STD STD STD STD ST	STD STD
Wheel arch moldings STD	STD –
The strict of t	
Temporary spare tire STD STD STD STD STD STD STD ST	SEL 2WD/S-AWC GT S-AWC
Roof carrier plug-in accommodation STD STD STD STD STD STD STD And Dobby® Volume ¹³ SIVER roof rails ES 2WD / AWC SE 2WD/S-AWC SEL 2WD/S-AWC STD	
Roof carrier plug-in accommodation STD STD - - and Dolby® Volume ¹³	OPT STD
INTERIOR FEATURES ES 2WD / AWC SE 2WD/S-AWC SEL	
Audio system head unit) Audio system whead unit) Audio system with Apple Color multi-information display STD	
Color multi-information display STD STD STD STD STD STD STD ST	
Color multi-information display STD STD STD STD STD STD STD STD STD CarPlay™ and Android Auto™ 10,11 High-contrast meter gauge cluster STD STD STD STD STD STD STD USB port Gloss black instrument panel STD	OTD OTD
Gloss black instrument panel STD STD STD STD Dual USB ports — STD STD STD STD Dual-visor vanity mirrors with illumination STD	STD STD
Dual-visor vanity mirrors with illumination STD	
Front map lights STD STD STD STD Digital HD Radio® STD	STD STD
Rear cargo area light STD STD STD STD Hands-free Link System® with Bluetooth® technology and STD STD STD STD STD	STD STD
Tights—first system with bluetouth techniques and STD STD STD	STD STD
ECO indicator light STD STD STD STD Steering wheel controls 15 Steering wheel controls 15 StD ST	CTD CTD
	STD STD
7-passenger seating STD STD STD STD STD Rearview camera STD STD STD STD	STD STD
Drive mode selector (4WD ECO, 4WD AUTO, 4WD LOCK) - / STD Multi-View Camera system ⁹ OPT	OPT OPT
Drive mode selector (AWC ECO, NORMAL, SNOW, LOCK) / STD - / STD STD Auto-dimming rearview mirror with Homelink® universal	0.70
Leather seating surfaces - STD STD garage door opener	STD STD
Fabric seating surfaces STD STD Steering wheel mounted audio controls STD STD STD	STD STD
Heated front seats – STD STD STD Power remote liftgate – – OPT	
Gloss black shifter panel STD STD STD STD FAST-Key passive entry system with panic alarm feature – STD STD STD	OPT STD
Leather-wrapped door armrest and trim panel insert - STD STD Remote keyless entry with panic feature STD	
8-way Power adjustable driver's seat with seat back pocket - STD STD One-touch Start/Stop (OSS) engine switch - STD STD STD	STD STD

[-] NOT AVAILABLE [STD] STANDARD [OPT] FACTORY PACKAGE FEATURES AND OPTIONS SUBJECT TO CHANGE WITHOUT NOTICE.

CONVENIENCE FEATURES (CONT.)	ES 2WD/AWC	SE 2WD/S-AWC	SEL 2WD/S-AWC	GT S-AWC
ECO Mode switch	STD	STD	STD	STD
Cruise control	STD	STD	STD	STD
Power door locks and side-view mirrors	STD	STD	STD	STD
Power windows with driver's side auto up/down feature	STD	STD	STD	STD
12-volt accessory outlets (x3)	STD	STD	STD	STD
Floor center console box with armrest and cup holders	STD	STD	STD	STD
Instrument panel lower-center storage	STD	STD	STD	STD
Door trim pockets with bottle holder	STD	STD	STD	STD
Rear seat center armrest with cupholders	STD	STD	STD	STD
3rd row cupholder and storage space	STD	STD	STD	STD
Underfloor cargo area storage	STD	STD	STD	STD
Cargo tie-down utility hooks	STD	STD	STD	STD
Retractable assist grips	STD	STD	STD	STD
Coat hanger at rear assist grip	STD	STD	STD	STD

SAFETY AND SECURITY	ES 2WD/AWC	SE 2WD/S-AWC	SEL 2WD/S-AWC	GT S-AWC
Adaptive Cruise Control ⁷	_	_	OPT	OPT
Forward Collision Mitigation ³	_	_	OPT	OPT
Lane Departure Warning ⁸	_	_	OPT	OPT
Blind Spot Warning with Lane Change Assist and Rear Cross Traffic Alert ^{4,5,6}	_	_	OPT	STD
Hill Start Assist	STD	STD	STD	STD
Anti-lock Braking System with Electronic Brakeforce Distribution and brake assist	STD	STD	STD	STD
Electronic parking brake	_	— / STD	— / STD	STD
Active Stability Control	STD	STD	STD	STD
Traction Control Logic	STD	STD	STD	STD
Tire Pressure Monitoring System	STD	STD	STD	STD
Side SRS curtain airbags ²	STD	STD	STD	STD
Front seat-mounted SRS side airbags ²	STD	STD	STD	STD
Driver's SRS knee airbag ²	STD	STD	STD	STD
Advanced dual-stage SRS front airbags ²	STD	STD	STD	STD
Three-point seatbelts and head restraints for all seating positions	STD	STD	STD	STD
Height adjustable front shoulder belts with pretensioner	STD	STD	STD	STD
LATCH child-restraint system	STD	STD	STD	STD
Child safety rear door locks	STD	STD	STD	STD
Anti-theft security alarm system	STD	STD	STD	STD
Anti-theft engine immobilizer	STD	STD	STD	STD
RISE body construction	STD	STD	STD	STD
Front pedestrian impact crumple zones	STD	STD	STD	STD

FACTORY PACKAGES

Sunroof Package: Optional for SE 2WD and SE S-AWC

• Power glass sunroof with tilt & slide and one-touch open/close switch

SEL Premium Package: Optional for SEL 2WD and SEL S-AWC

- 710-watt Rockford Fosgate® premium sound system with 9 speakers including 10 in. dual-voice coil subwoofer with Punch Control®, DTS® Neural Surround, PremiDIA-WIDE surround, and Dolby® Volume¹³
- Blind Spot Warning w/ Lane Change Assist and Rear Cross Traffic Alert^{4,5,6}
- Power glass sunroof with tilt & slide and one-touch open/close switch
- Power remote liftgate

SEL Touring Package: Optional for SEL 2WD and SEL S-AWC

- Multi-View Camera system9
- Adaptive Cruise Control⁷
- Forward Collision Mitigation³
- Lane Departure Warning⁸
- · Automatic high beam
- LED Headlights
- · Heated steering wheel
- 710-watt Rockford Fosgate® premium sound system with 9 speakers including 10 in. dual-voice coil subwoofer with Punch Control®, DTS® Neural Surround, PremiDIA-WIDE surround, and Dolby® Volume 13
- Blind Spot Warning w/ Lane Change Assist and Rear Cross Traffic Alert^{4,5,6}
- Power glass sunroof with tilt & slide and one-touch open/close switch
- Power remote liftgate

GT Touring Package: Optional for GT S-AWC

- · Multi-View Camera system9
- Adaptive Cruise Control⁷
- Forward Collision Mitigation³ Lane Departure Warning⁸
- Automatic high beam
- · Heated steering wheel

[-] NOT AVAILABLE [STD] STANDARD [OPT] FACTORY PACKAGE FEATURES AND OPTIONS SUBJECT TO CHANGE WITHOUT NOTICE.

ACCESSORY PACKAGES

Cargo Mat Package Cargo mat

- Cargo net
- · 3rd row floormats

· Aluminum/leather shift knob

· Front, side, and rear airdams

· Piano black accent panels and door switch panels

Exterior Package · Large rear spoiler

Interior Package

Protection Package

· Alloy fuel door

- Scuff plates
- · Body side moldings
- · Rear bumper step protector
- Liftgate protector

- LED Illumination Package . Floor illumination (Blue LED)
- Tailgate illumination (Blue LED)
- Interior lights

Cargo Tray Package

- Cargo trav
- Cargo net

Entertainment Package

Rear seat DVD player

· 3rd row floormats

- Remote control
- · Infrared wireless headphones

All Weather Package

- · Remote engine start
- · All-weather floor mats (4)

ACCESSORIES

LED Fog Lights Available on SE, SEL and GT

Halogen Fog Lights Available on ES

Piano Black Accent Panels Available on all trims

Hood Protector Available on all trims

Sunroof Wind Deflector Available on SE, SEL and GT Mudguards Available on all trims (front and rear mudguards)

Roof Rack Crossbars Available on all trims

All-Weather Floormats (4) Available on all trims

Third Row Floormat Available on all trims

Tonneau Cover Available on all trims

Alloy Fuel Door Available on all trims Body Side Moldings Available on all trims (color-keyed)

Rear Park Assist Sensors Available on all trims

Wheel Locks Available on all trims

FOOTNOTES

- 1. Based on EPA highway mileage rating. Actual mileage may vary.
- 2. Airbags are part of a Supplemental Restraint System (SRS). To decrease the risk of injury from a deploying airbag, always wear your seat belt, sit upright in the middle of the seat, and do not lean against the door. Always place children 12 and under in the rear seat and use appropriate child restraints. Never place a rear-facing infant restraint in the front seat. See your Owner's Manual and instructions provided with your child restraint for additional information.

Towing Package

Trailer tow wire harness

Wind Deflector Package

· Side wind deflectors

Park Assist Sensor Package

Hood protector

Front and rear

Chrome Package

· Door handle covers

Floor illumination

· Shift gate illumination

· Side-view mirror covers

Blue LED Illumination Package

Tow hitch

- 3. The Forward Collision Mitigation (FCM)/Pedestrian Detection (PD) system is a driver aid only and is not a substitute for safe and careful driving. Under certain circumstances, the system may not detect other vehicles and/or pedestrians correctly.
- 4. The Blind Spot Warning (BSW) system is a driver aid only and is not a substitute for safe and careful driving. Under certain circumstances, this system may not detect other vehicles correctly.
- 5. The Lane Change Assist (LCA) system is a driver aid only and is not a substitute for safe and careful driving. Under certain circumstances, this system may not detect other vehicles correctly.
- 6. The Rear Cross Traffic Alert (RCTA) system is a driver aid only and is not a substitute for safe and careful driving. Under certain circumstances, this system may not detect other vehicles correctly.
- 7. The Adaptive Cruise Control system is not a collision avoidance system or an automatic driving system. It is designed to use only limited braking and is never a substitute for safe and careful driving. Never rely solely on the Adaptive Cruise Control system.
- 8. The Lane Departure Warning system is designed to read the lane marks under certain conditions. It is not a collision avoidance system and is not a substitute for safe and careful driving.
- 9. The Multi-View Camera system is a driver aid only and is not a substitute for visual confirmation. The view on the screen is limited and objects outside that view will not be seen.
- 10. Apple CarPlay™ and Siri® are trademark of Apple Inc., registered in the U.S. and other countries.
- 11. Android, Android Auto, Google and other marks are trademarks of Google Inc.
- 12. ©2015 Rockford Corporation. All Rights Reserved. ROCKFORD FOSGATE, PUNCH and associated logos where applicable are registered trademarks of Rockford Corporation in the United States and/or other countries. Specifications subject to change without notice.
- 13. Sirius® services require subscriptions, sold separately after 3-month trial included with vehicle purchase. See our Customer Agreement for complete terms at www.siriusxm.com, If you decide to continue your Sirius services at the end of your trial subscription, the plan you choose will automatically renew and bill at then current rates until you call SiriusXM® at 1-866-635-2349 to cancel. Programming subject to change. Sirius® satellite service available only to those at least 18 and older in the 48 contiguous USA, D.C., and PR (with coverage limitations). SiriusXM® and all related marks and logos are trademarks of SiriusXM® Radio Inc.
- 14. The Bluetooth® word mark and logos are owned by the Bluetooth SIG, Inc., and any use of such marks by Mitsubishi is under license.
- 15. iPod® is a registered trademark of Apple Inc.
- 16. EPA estimates are to be used as a standardized comparison with other vehicles. Your actual mileage will vary depending on how you drive and maintain your vehicle.

WARRANTY See retailer for limited warranty and roadside assistance terms and conditions.

5-year/60,000-mile limited warranty Limited powertrain 10-year/100.000-mile limited warranty 7-year/100,000-mile limited warranty Anti-corrosion Roadside assistance 5-year/unlimited miles

Log on to our website and browse our full lineup of new vehicles, get MSRP and customer rebate information and "build" the Mitsubishi that's right for you. The site can help you locate your nearest dealer - or even have a dealer contact you.

The 10-year/100,000-mile Powertrain Limited Warranty applies only to the original owner of new, retailed 2017 models purchased from an authorized Mitsubishi dealer. Subsequent owners receive the 6400 Katella Ave., Cypress, CA 90630-0064 balance of the New Vehicle Limited Warranty of 5 years/60,000 miles. Different coverage applies to the Mitsubishi i-MiEV. The Mitsubishi i-MiEV has 3-year/36.000-mile coverage for new vehicles and 5-year/60,000-mile coverage for Limited Powertrain Warranty.

Technical data, equipment and options shown are based on the latest information available at the time of printing and are subject to change without notice. Colors may vary due to the printing process. Exterior and interior lights on vehicles shown may be illuminated for illustration purposes only. Vehicles are shown with optional equipment. Not all equipment is available on every model. For more complete details about equipment configuration and Mitsubishi Genuine Accessories, please

Mitsubishi Motors North America, Inc. 1-888-MITSU2017

contact your Mitsubishi Retailer. MITSUBISHICARS.COM

