

EACH ONE IS LOADED WITH SPONTANEITY, INTENSITY AND FUN.

GO AHEAD, OPEN IT UP.

Life has a way of putting barriers in your way. Freedom comes courtesy of the Civic Sedan. It's a leading-edge combination of killer looks, next-big-thing technology and huge driving fun. Plus, you can raise your green factor with the Civic Hybrid. Or burn up the pavement with the Civic Si Sedan. Quick – your Civic is ready to run.

FIND YOUR FUN QUICKER.

Select Civic models are available with the Honda Satellite-Linked Navigation System.¹¹ It has an 8-gig DVD database to provide maps and directions across the contiguous U.S.* And there's a listing of over 7,000,000 points of interest, like gas stations, ATMs and restaurants, to help you find what you need on the road.



MAPOLO

MENU

SETUP

CANCEI



Astrees Astreetion Praces Map Input Praces Map Input Praces Astreetion Contrology Astrees Book



The system can respond to more than 600 voice commands. It will provide a moving map display, voice prompts and even turnby-turn directions. So you won't have to stop and ask strangers anymore.

The 6.5" display can show info for the XM[®] Satellite Radio² standard on navigationequipped models, plus folders and playlists for the digital audio-card reader that can play your downloaded music files.

*Some roads unverified. See the navigation system owner's manual for more details on coverage.

CDIXM

1000

ini

N

VC

12

W

à

AA)

VOL RENPWR

(((XM)))

For the first time ever, there's a Civic Sedan with genuine leather trim and heated front seats: the Civic EX-L. Of course, every Civic offers formfitting front bucket seats, comfortably wide rear seats and a flat rear floor. The fold-down rear seatback expands your cargo-carrying capability, and it's split 60/40 in EX and Si models – which offer a center armrest with beverage holders as well.

PRESENTING THE LATEST CIVIC BREAKTHROUGH-LUXURY.

Civic EX-L Sedan interior shown in Ivory Leather with available Honda Satellite-Linked Navigation System.¹


*Honda reminds you to properly secure items stored in the cargo area.

The Civic LX Sedan carries tunes with an AM/FM/CD audio system that is MP3- and Windows Media® Audio³ (WMA)-capable and has an MP3/aux input jack. The EX and Si come with all that plus more speakers. And navigation-equipped models add XM Satellite Radio?

18. S. 1. 2 IS

H

With the 2-spoke steering wheel's tilt and telescopic adjustability, you can fine-tune its position to your ideal position. Cruise-control switches on most models are right at your fingertips. And the EX and Si also put audio-system controls close at hand.



Civic EX Sedan shown in Tango Red Pearl.

LOTS OF THRUST, LITTLE THIRST.

This is Honda engineering at its best. The latest i-VTEC^{*}, a Drive-by-Wire[™] throttle system, 16 valves and 1.8 liters let the Civic Sedan engine make 140 peak horses while using amazingly little fuel.⁴ The power flows through a precise 5-speed manual transmission. Or you can opt to go with Civic's sophisticated 5-speed automatic.



The Civic's suspension and steering systems have been engineered from the ground up for quick, precise response and a highly refined ride quality. Confident stopping is provided on DX and LX models by front disc and rear drum brakes, while the rest sport discs all around. On top of the power-spreading benefits of variable valve timing and lift electronic control (i-VTEC), Civic adds a brilliant new twist. Under light engine loads, this nextgeneration i-VTEC system delays valve closing and reduces entry of exhaust gases into the cylinder.

HYBRID: A SMARTER WAY TO DRIVE.

1

Smart thinking meets smart styling in the Honda Civic Hybrid. Its sophisticated gasoline-electric powertrain helps you save plenty of money on fuel-with up to 45 mpg⁴ in highway driving. The air benefits from its status as an Advanced Technology Partial Zero-Emission Vehicle (AT-PZEV)⁵-the most stringent emissions standard yet achieved by a gasoline-powered vehicle in the U.S. And all along, you get to enjoy the Civic's top-flight style, comfort and convenience. With interior amenities like automatic climate control, a powerful 6-speaker audio system, cruise control and power windows, mirrors and door locks, driving smart feels good inside.

Civic Hybrid shown in Alabaster Silver Metallic.

HYBRID TECHNOLOGY

What exactly is a hybrid powertrain?

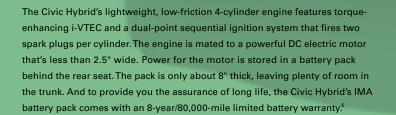
The Civic Hybrid employs Honda's Integrated Motor Assist IMA[®] System – a super-efficient 1.3-liter gasoline engine paired with a lightweight, high-output electric motor. The motor adds extra power when needed, such as during acceleration. It works seamlessly and automatically, so it feels just like a normal, responsive Civic. And its continuously variable transmission (CVT) blends the ease of an automatic with the efficiency of a manual.

I never have to plug it in, right?

ASSIS

That's right-never. In fact, there isn't even a plug to plug in. The IMA System's recharging function is completely self-sufficient. The hybrid powertrain automatically recharges the onboard battery pack while you drive the car.

CHARGE



The Civic Hybrid's engine usually uses the IMA System's motor to start. If the IMA battery-pack charge is low or if it's very cold outside, the system has a separate battery and starter motor to back it up.


At steady speeds below 35 mph on level roads and under light throttle, fuel injection can cease and the car can be propelled solely by the IMA System's electric motor. The Hybrid's unique 3-stage i-VTEC system stops opening both the intake and exhaust valves to help reduce engine drag.

Thanks to an advanced generation of regenerative-braking technology, the Hybrid's IMA System can tap into the kinetic energy of the car with excellent efficiency. The system's motor turns itself into a generator during braking, helping to slow the car while it builds up the energy stored in the batteries.



Any time the engine needs a burst of power-like while accelerating, passing or climbing hills-the IMA System's electric motor can add its torque automatically to the engine's to give instant, ample response.

At higher cruising speeds, such as on the highway, the Civic Hybrid's efficient gasoline engine provides the motive power. A marvel of low-friction engineering, it provides plenty of horsepower while still sipping fuel and having a near-zero effect on air quality.



Under most conditions, an idle-stop feature automatically shuts off the Hybrid's gasoline engine when you stop, so gas consumption ceases. A special electric air-conditioning compressor and electric water pump handle cabin cooling and heating. Lift your foot off the brake, and the engine restarts automatically.

We know that big driving fun isn't reserved just for the 2-door types. So we took all the high-performance goodness of the Si Coupe, and combined it with the comforts and conveniences a Civic Sedan offers. You can tell your rational side it's all about practicality. But we all know Si drivers live for power, thrills and totally ignoring the call of the mild.

Civic Si Sedan shown in Habanero Red Pearl with available Honda Satellite-Linked Navigation System¹ and summer tires.



The Si's i-VTEC technology offers torquey low-end grunt in addition to high-rpm horsepower. The engine's balance shafts and lightweight pistons make for smooth revving all the way up to 8000 rpm. And a high 11:1 compression ratio is more than a hint at the exhilaration under foot.

> Snap through the gears of the close-ratio 6-speed manual transmission. A helical, limited-slip differential helps get all that power to pavement. The Si suspension comes with firmer spring rates and damping as well as beefier stabilizer bars-all designed to make for razor-sharp corner carving.

The Civic Si Sedan is a whole new kind of beast. It has everything that makes the Si a scorcher: 197 hp, a low stance, 17-inch alloys, gobs of hightech – and an exhaust specially tuned to make powerful, spine-tingling music.

Civic Si Sedan shown in Fiji Blue Pearl with available Honda Satellite-Linked Navigation System.¹

CONTROL. ROOM.

1

The Si's red backlit gauges put you in a performance mood right away. Keep your eyes forward, and an LED shift light next to the speedometer makes for blistering blasts through the six gears. Enjoy other race-inspired details like drilled aluminum pedals and seats that hug your form. And of course, the Si Sedan offers a nice big rear seat so you can share the thrills. If you take your driving seriously, come on in. Sink into the Si-only deep-bolstered seats finished with black cloth and sporty red stitching. Thumb the controls on the leather-wrapped 3-spoke steering wheel. The aluminum shifter begs for some hands-on attention, too. Get in gear. Go.

Civic Si Sedan interior with available Honda Satellite-Linked Navigation System.¹

IT'S STRONG ON SAFETY.

Civic embodies our **Safety for Everyone** philosophy. Honda seeks to provide a high level of occupant and pedestrian protection in our cars and trucks, regardless of size or price, as well as increased crash compatibility with other vehicles.



The Advanced Compatibility Engineering[™] (ACE[™]) body enhances the Civic's ability to deal with crash energy in frontal impacts with vehicles of differing size. And helps it achieve a 5-star frontal crash-test rating from the National Highway Traffic Safety Administration.*

Through ingenious engineering and liberal use of high-tensile steel, the Civic Sedan body structure forms a strong, rigid passenger safety cell.

In a sufficient rear impact, active front-seat head restraints move up and forward to help reduce whiplash injuries.

Standard on the Si, the Vehicle Stability Assist^w (VSA[•]) system can brake individual wheels and/or reduce engine power to help you overcome understeer or oversteer and restore your intended path. The safest decision you can make is to buckle up, so the Civic offers 3-point seat belts at every seating position.

The Lower Anchors and Tethers for Children (LATCH) system makes installing and using compatible child seats easy and convenient.

As an added measure of security for little ones, the rear doors feature child-proof door locks.

All four doors feature side-impact beams designed to help prevent intrusion into the passenger space.

In a sufficient frontal impact, front seat-belt pretensioners remove belt slack to help hold occupants firmly.

The standard Tire Pressure Monitoring System (TPMS) monitors the pressure in all four tires, and alerts the driver before the air pressure in any tire becomes significantly low.

The Civic Sedan enhances your visibility to others by incorporating Daytime Running Lights (DRL) up front.

*Government star ratings are part of the National Highway Traffic Safety Administration's (NHTSA's) New Car Assessment Program (www.safercar.gov). To help lessen head and neck injuries in sufficient side collisions, all Honda Civic models come with side curtain airbags. The Civic's dual-stage, dual-threshold front airbags are designed to deploy at one of two rates and thresholds, depending upon impact severity and seat-belt use. The passenger's front side airbag features our Occupant Position Detection System (OPDS) to prevent the side airbag from deploying if its sensors detect a child or small-statured person in the airbag's path of deployment.†



[†]Honda reminds you and your passengers to always buckle up. Children 12 and under are safest when properly restrained in the rear seat.

HONDA DNA.

As integral to every Honda as the materials used to build it are the ideas and values that inspired it. As an automotive leader in **Clean** technology, our commitment to being environmentally responsible is second to none. Equally important is our desire to help keep drivers and passengers **Safe**. This is evident from the impressive list of safety features that comes standard on every vehicle. Of course, take one spin in a Civic and you'll become intimately aware of a third value. Since day one, it's been a Honda mandate that every vehicle has to be **fun** to drive.



Honda began racing motorcycles in the 1950s, and then cars in the '60s. In addition to the obvious motivation of firstplace trophies, we race to learn, taking innovative technology developed for the track and applying it to everyday use.





Looking beyond government regulations, Honda studies realworld situations to develop new safety technology. Our cutting-edge engineering and testing facilities in Japan and America help us develop the next generation of safety features and further evolve our Safety for Everyone concept.



Honda's legacy of environmental leadership includes world-changing advances in fuel economy and lowemission and hybrid technologies. Our latest contributions include the natural gas-powered Civic GX, the world's cleanest internal-combustion vehicle,' and the next-generation FCX hydrogen fuel cell car, set for production in 2008.



Honda's formidable ability to invent the future can be seen on the land, in the water and, now, above the clouds. Our HondaJet[™] is an ideal showcase for Honda's fundamental approach to design, maximizing performance and comfort while minimizing the surrounding machine.

Civic Mugen Si, shown in Fiji Blue Pearl, features forged-aluminum 18" wheels, body kit, Mugen-tuned suspension and sports exhaust. For more information, please visit Mugen. Honda.com.

NGINEERING	DX	LX	EX/EX-L	HYBRID	Si
gine Type	In-Line 4-Cylinder	In-Line 4-Cylinder	In-Line 4-Cylinder	In-Line 4-Cylinder	In-Line 4-Cylinder
gine Block/Cylinder Head	Aluminum-Alloy	Aluminum-Alloy	Aluminum-Alloy	Aluminum-Alloy	Aluminum-Alloy
placement (cc)	1799	1799	1799	1339	1998
rsepower @ rpm (SAE net)	140 @ 6300	140 @ 6300	140 @ 6300	110 @ 6000	197 @ 7800
rque (Ibft. @ rpm)	128 @ 4300	128 @ 4300	128 @ 4300	123 @ 1000-2500	139 @ 6100
mpression Ratio	10.5:1	10.5:1	10.5:1	10.8:1	11.0:1
lve Train	16-Valve SOHC i-VTEC®	16-Valve SOHC i-VTEC	16-Valve SOHC i-VTEC	8-Valve SOHC i-VTEC	16-Valve DOHC i-VTEC
ve-by-Wire™ Throttle System	•	•	•	•	•
RB Emissions Rating	ULEV-2	ULEV-2	ULEV-2	AT-PZEV ⁵	LEV-2
ect Ignition System with Immobilizer	•	•	•	•	•
IK +/- Miles No Scheduled Tune-Ups*	•	•	•	•	•
		•	•	•	•
rmanent Magnet Electric Motor					
ckel-Metal Hydride (Ni-MH) Battery				•	
tput (volts)				158	
ANSMISSIONS					
Speed Manual Transmission	•	•	•		
se-Ratio 6-Speed Manual Transmission					•
mpact 5-Speed Automatic Transmission (available)	٠	•	٠		
ntinuously Variable Transmission (CVT)				•	
lical Limited-Slip Differential					•
DDY/SUSPENSION/CHASSIS					
it-Body Construction	•	•	٠	٠	•
acPherson Strut Front Suspension	•	•	•	•	•
Iti-Link Rear Suspension	•	•	•	•	•
					27.0 (solid)/17.0
abilizer Bar <i>(mm, front/rear)</i>	24.2/10.0	24.2/10.0	24.2/10.0	24.2/12.0	
wer-Assisted Rack-and-Pinion Steering	•	•	•	Electric	Electric
eering Wheel Turns, Lock-to-Lock	2.67	2.67	2.67	2.71	2.65
rning Diameter, Curb-to-Curb (ft.)	34.8	35.4	35.4	34.8	35.4
wer-Assisted Ventilated Front Disc/					
ar Drum Brakes (in., front/rear)	10.3/7.9	10.3/7.9		10.3/8.7	
ower-Assisted Ventilated Front Disc/					
lid Rear Disc Brakes (in., front/rear)			10.3/10.2		11.8/10.2
heels	15" with Full Covers	10"	10 10 10	1501 Selected and Allered	17" All
		16" with Full Covers	16" Alloys	15" Lightweight Alloys	17" Alloys
-Season Tires	P195/65 R15 89H	P205/55 R16 89H	P205/55 R16 89H	P195/65 R15 89S	P215/45 R17 87V
chelin® Pilot® Exalto® PE2™ Summer Tires					215/45 ZR17 91W (availab
TERIOR MEASUREMENTS					
eadroom (in., front/rear)	39.4/37.4	39.4/37.4	38.1/36.7	39.4/37.4	38.1/36.7
groom (in., front/rear)	42.2/34.6	42.2/34.6	42.2/34.6	42.2/34.6	42.2/34.6
oulder Room <i>(in., front/rear)</i>	53.7/52.4	53.7/52.4	53.6/52.3	53.6/52.3	53.6/52.3
proom (in., front/rear)	51.9/51.0	51.9/51.0	51.9/51.0	51.9/51.0	51.9/51.0
rgo Volume (<i>cu. ft.</i>)	12.0	12.0	12.0	10.4	12.0
ssenger Volume (<i>cu. ft.</i>)	90.9	90.9	88.4	90.9	88.4
songer volume (eu. n.)	JU.J	30.3	00.4	JU.J	00.4
TERIOR MEASUREMENTS					
neelbase (in.)	106.3	106.3	106.3	106.3	106.3
	106.3	176.7	106.3	106.3	106.3
ngth (in.)					
ght (in.)	56.5	56.5	56.5	56.3	56.5
dth (in.)	69.0	69.0	69.0	69.0	69.0
ick (in., front/rear)	59.0/60.2	59.0/60.2	59.0/60.2	59.1/60.2	59.0/60.2
b Weight (Ibs., MT/AT)	2628/2690	2685/2751	2738/2806	NA/2877	2945/NA
	·				
A MILEAGE ESTIMATES/FUEL CAPACITY					
Speed Manual (City/Highway) ⁴	26/34	26/34	26/34		
speed Manual (City/Highway) ⁴	·	·			21/29
Speed Automatic (<i>City/Highway</i>) ⁴	25/36	25/36	25/36		
T (Citv/Highway) ⁴	20/00	25/00	20/00	40/45	
, , , , , , , , , , , , , , , , , , ,	10.0	10.0	19.9		10.0
el (gal.)	13.2	13.2	13.2	12.3	13.2
quired Fuel	Regular Unleaded	Regular Unleaded	Regular Unleaded	Regular Unleaded	Premium Unleaded
ATING					
			EX-L		
			EX-L		
ated Front Seats					•
ather-Trimmed Seats ated Front Seats iver's Seat with Manual Height Adjustment	•	•	•	•	•
ated Front Seats iver's Seat with Manual Height Adjustment	•	•	•	•	•
ated Front Seats					

*Does not apply to fluid and filter changes. May vary with driving conditions. See your owner's manual for more details.

SAFETY	DX	LX	EX/EX-L	HYBRID	Si
3-Point Seat Belts at All Seating Positions	•	•	EX/EX-L	- HTBRID	•
				•	•
Front 3-Point Seat Belts with Automatic Tensioning System	•	•	•		
Driver's and Front Passenger's Seat-Belt Reminder	•	•	•	•	•
Adjustable Front Seat-Belt Anchors	•	•	•	•	•
Dual-Stage, Dual-Threshold Front Airbags (SRS)	•	•	•	•	•
Front Side Airbags with Passenger-Side Occupant	•	•	•		•
Position Detection System (OPDS)	•	•	•	•	•
Side Curtain Airbags	•	•	•	•	٠
Driver's and Front Passenger's Active Head Restraints	•	•	•	•	•
Advanced Compatibility Engineering™ (ACE™) Body Structure	•	•	•	•	•
	•	•	•	•	•
Anti-Lock Braking System (ABS)					
Electronic Brake Distribution (EBD)	•	•	•	•	•
Vehicle Stability Assist™ (VSA®) with Traction Control					•
Brake Assist				•	
Tire Pressure Monitoring System (TPMS)	•	•	•	•	•
Daytime Running Lights (DRL)	•	•	•	•	•
Outboard Lower Anchors and Tethers for Children (LATCH)	•	•	•	•	•
Child-Proof Rear Door Locks	•	•	•	•	•
Emergency Trunk Opener	•	•	•	•	•
EXTERIOR FEATURES					
One-Touch Power Moonroof with Tilt Feature			•		•
Integrated Rear-Window Antenna	•	•	•	Roof-Mounted	•
Security System with Remote Entry		•	with Trunk Release	with Trunk Release	with Trunk Release
Body-Colored Power Side Mirrors	Black/Manual	•	Heated (EX-L)	with Integrated Turn Indicators	•
					Variable
Intermittent Windshield Wipers	2-Speed	2-Speed	Variable	Variable	
Body-Colored Rear Spoiler				Decklid Spoiler	Low-Profile Wing Spoiler
Chrome Exhaust Finisher					•
Multi-Reflector Halogen Headlights	•	•	•	•	•
COMFORT & CONVENIENCE					
Air Conditioning with Air-Filtration System		٠	•	Automatic Climate Control	•
Honda Satellite-Linked Navigation System ^{™ 1}			Available	Available	Available
with Voice Recognition			Available	Available	Available
Power Windows	•				
Power Windows with Auto-Up/Down Driver's Window		•	•	•	•
Power Door Locks with Auto-Lock Feature		•	•	•	•
Cruise Control		•	•	•	•
Perforated Leather-Wrapped Steering Wheel			EX-L		•
Aluminum Shift Knob with Leather					•
Textured Aluminum Pedals					•
Textured Aldininani Ledais			Cruise/Audio/	Cruise/Audio/	Cruise/Audio/
Steering Wheel-Mounted Controls		Cruise	Navi (<i>available</i>)		
The difference of the content of the				Navi (available)	Navi (available)
Tilt and Telescopic Steering Column	•	•			•
Beverage Holders	Front	Front	Front and Rear	Front	Front and Rear
Center Console with Sliding Armrest		•	•	•	•
and Storage Compartment		-	-	-	
Passenger-Side Seatback Pocket			•	Driver- and Passenger-Side	٠
Driver's and Front Passenger's Vanity Mirrors	•	٠	•	•	•
Ambient Console Lighting					Red
Map Lights		•	•	•	•
12-Volt Power Outlet	Front	Front	Front and Center Console	Front and Center Console	Front and Center Console
AUDIO SYSTEMS					
160-Watt AM/FM/CD Audio System with 4 Speakers		•			
160-Watt AM/FM/CD Audio System with 6 Speakers			•	•	
350-Watt AM/FM/CD Premium Audio System			-	-	
with 7 Speakers, Including Subwoofer					•
· · · · · · · · · · · · · · · · · · ·		-			
MP3/Windows Media® Audio (WMA) ³ Playback Capability		•	•	•	•
MP3/Auxiliary Input Jack		•	•	•	•
XM® Satellite Radio²/Digital Audio-Card Reader			Navigation Models	Navigation Models	Navigation Models
CD Text Display Capability		•	•	•	•
Speed-Sensitive Volume Control (SVC)		•	•	•	•
INSTRUMENTATION					
Blue Backlit Gauges	•	•	•	•	Red
Idle-Stop Indicator				•	
Maintenance Minder™ System	•	•	•	•	•
Entering Terresconting Indiantes					
Exterior Temperature Indicator			•	•	•
IMA® Charge and Assist Indicators			•	•	•
			•		•



Your dealer's team of trained technicians is at the ready to help keep your Honda in superb shape. All 2008 Honda vehicles – and any Honda Genuine Accessories installed at the time of purchase – are covered by the 3-year/36,000-mile New-Vehicle Limited Warranty.⁸ Plus, Honda cars and trucks are covered by a 5-year/60,000-mile Limited Powertrain Warranty, too.⁸ For more information or assistance, see your Honda dealer or please give us a call at 1-800-33-Honda.

HONDA

Financial Services

Whether you buy or lease a Honda vehicle, Honda Financial Services can assist you with the process. Please ask your dealer which lease or purchase plan best suits your needs.

Care

Honda Care® is an affordable, comprehensive vehicle and travel protection plan backed by Honda reliability, service and parts. Please see your Honda dealer for details.





Want your own look? Ask your dealer about Honda Genuine Accessories. They're designed,

engineered and tested to meet the same exacting standards as your new vehicle – and a high-quality way to make your new Honda

a reflection of your one-of-a-kind personality.

¹The Honda Satellite-Linked Navigation System is available only in the 48 contiguous United States on EX, Hybrid and Si models. ² Pequired XM⁺ radio monthly subscription sold separately after 90-day trial period. Installation costs and other fees and taxes may apply after initial trial period, including a one-time activation fee. Subscription fee is consumer only, All fees and programming subject to Customer Agreement available at xmradio.com. XM service only available in the 48 contiguous United States and/or other countries. ⁴Based on 2008 EPA mileage estimates, reflecting new EPA fuel economy methods before 2008. You raturd methods before 2008. You raturd methods before 2008. You raturd methods before 2008 EPA mileage estimates, reflecting new EPA fuel economy methods before 2008. You raturd methods before 2008. Year 40,000- Mile Limited Powertrain Warranty. Drofinary maintenance or adjustments, parts subject to normal wear and replacement, and certain times are excluded. See your Honda dealer for Vearranty. Ordinary maintenance or adjustments, parts bubiect to normal wear and replacement, and certain times are excluded. See your Honda dealer for details. Always use seat belts are accuracy cannot be quarated and media and printing. Although descriptions are believed to be correct, accuracy cannot be quarated and models. Some features mentioned herein are entither owned by American Honda Motor Co., Inc., or used under a valiable inframed and models. Some vehicles may be shown in this brochure are based upon the latest available information at the time or available in a either owned by American