


YOU DON'T BUILD A TRUCK LIKE THIS TO HAUL FERTILIZER.



Take a backbone forged from massive one-piece frame rails, eight equally strong cross members and a fully boxed front sub-frame. Bolt on a body and a Sheet-Molded Composite (SMC) bed built for abuse and supported by a leaf spring suspension with staggered outboard-mounted gas shocks. Offer additional tough stuff like the available TRD Off-Road Package¹ with Bilstein® shocks, 16-inch alloy wheels with P265/70R16 BFGoodrich® tires, Hill Start Assist Control (HAC),².³ Downhill Assist Control (DAC)².³ and electronically locking rear differential. Now put it all to work with a choice of 4-cylinder or V6 engines that use Variable Valve Timing with intelligence (VVT-i) to pump maximum power from minimal fuel. You don't equip a truck with all this if the worst it's going to see are speed bumps and shopping carts. You assume it's going to be put to the test in the kinds of go-for-broke gathering spots where the roads look like the surface of Mars, and everything in your path is an obstacle of sand, mud or snow that you'll need to outhustle, outmuscle and outsmart. The 2011 Toyota Tacoma. Moving Forward.

MORE MUSCLE. LESS MASS.

Pop the hood of a Tacoma and you'll see a powertrain that's mean yet lean. Whether you choose the 2.7-liter DOHC 16-valve 4-cylinder with VVT-i, or the available 4.0-liter DOHC 24-valve V6 with VVT-i, you'll get a highly efficient engine that has the key characteristic of a strong motor: the torque needed to push you back into your seat. The 159-hp 4-cylinder churns out its peak torque of 180 lb.-ft. at 3800 rpm, while the 236-hp V6 hits a plateau of 266 lb.-ft. at 4000 rpm. And whether you go manual or automatic, Tacoma gives you a transmission with the guts to make the most of every gear.





AVAILABLE TRD COLD AIR INTAKE SYSTEM Hot air robs engines of their power. The accessory TRD Cold Air Intake feeds cooler, denser air into the engine, increasing both horsepower and torque. It uses a conical air filter that can be cleaned of dust and dirt and reused for the life of the truck.

1 BUILT TO BEAT THE HEAT


Available Bilstein® shocks know how to keep their cool for consistent performance under pressure. Same goes for the ventilated front disc brakes.

2 POWERFUL AND STRONG

The design of Tacoma's available V6 engine puts the spark plugs in the center of the combustion chamber. This pentroof combustion creates a cleaner, more efficient burn and increases both performance and efficiency.

3 IT'S GOT BACKBONE

A truck's frame is its source of strength. Tacoma is built on a rugged frame strengthened with 8-in. cross members, beefed-up center side rails, and rear inner-channel reinforcements.











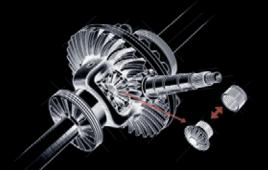
3 RIGID FRAME CONSTRUCTION





lets you take on the trickiest low-traction scenarios with confidence. It's an off-road experience you'l savor. Unlike those behind you.

4x4 Access Cab V6 shown in Magnetic Gray Metallic with available TRD Off-Road Package, accessory bed extender and tube steps.



MASTER OF CONTROL

Say you're knee-deep in sand. Wouldn't some extra traction come in real handy? Tacoma's available electronically controlled locking rear differential¹ sends the flow of power distribution evenly to both rear wheels. The result? In super-slippery, low-traction conditions, you'll get more grip and less slip.

HOW IT WORKS

A steel sleeve actuator locks the slide gear to the ring gear, locking the rear axles. Once locked, the rear axle can apply all its traction to getting the truck moving in the right direction.





STOPPING POWER, INTELLIGENTLY APPLIED

Tacoma comes standard with an Anti-lock Brake System (ABS) with Electronic Brake-force Distribution (EBD) and Brake Assist (BA)? It's technology that helps ensure braking effectiveness by determining how much brake force should be distributed between the front and rear axles, depending on surface conditions and whether or not a "panic' braking situation exists. It's part of the Star Safety System™ that comes standard on every 2011 Tacoma.

¹V6 only. ²See footnote 15 in Disclaimers section.

RUGGED OUTSIDE. REFINED INSIDE.

Underneath, Tacoma's built to take abuse. Inside, it's all about taking it easy. Slide into the driver's seat and adjust the tilt/telescopic steering wheel. Adjust the available driver's-seat lumbar support. Hooking up a trailer? Tacoma can turn that task from a burden to a breeze, thanks to an available backup camera¹ that displays in the rearview mirror what the tailgate-mounted camera sees. And Tacoma knows how much you enjoy your music. So it comes standard with an auxiliary audio jack for your MP3 player, and there's available XM® Radio² and an available JBL® audio system³ with a rear subwoofer for deep, rich bass.

¹See footnote 8 in Disclaimers section. ²See footnote 7 in Disclaimers section. ³Double Cab only





1 GET READY TO PLUG IN

Every one of Tacoma's available audio systems allows you to plug in your iPod $^{\odot 1}$ or other compatible digital music player and enjoy MP3/WMA playback capability.

2 NOW HEAR THIS

Access Cab features an available subwoofer mounted between the rear seats, adding extra oomph to the audio.

3 EXTRA STRENGTH

The fiber-reinforced Sheet-Molded Composite (SMC) material in the bed of the Tacoma isn't a bedliner, it's the bed itself. And it's not just there to look pretty. This rugged material actually provides better impact strength than steel.



4 EASY ACCESS TO STORAGE

Double Cab features rear seats that fold up or fold down to reveal storage areas ideal for stashing stuff out of sight, but within easy reach.

5 EXTRA STORAGE

Use Tacoma's available Deck Rail System in conjunction with its available accessory cargo divider to help keep bulky items you haul around in the back of your truck securely in place. And adjustable cleats add even more versatility.












ADVENTUROUS. BUT NOT FOOLHARDY.

All Tacoma models feature the Toyota Star Safety System,™ a suite of safety technologies that includes Vehicle Stability Control (VSC),¹ Traction Control (TRAC) to help reduce wheelspin and prevent traction loss while cornering, Anti-lock Brake System (ABS) with Electronic Brake-force Distribution (EBD) and Brake Assist (BA).² Also standard on every 2011 Tacoma: driver and front passenger airbags,³ front and rear side curtain airbags,³ a Tire Pressure Monitor System (TPMS),⁴ and side-impact door beams in all doors.

See footnote 9 in Disclaimers section. See footnote 15 in Disclaimers section. See footnote 16 in Disclaimers section. See footnote 20 in Disclaimers section.





4x2 Access Cab shown in Magnetic Gray Metallic with available TRD Off-Road Package, AM/FM CD audio system with subwoofer and accessory bed extender.

4x2 Double Cab shown in Barcelona Red Metallic with available SR5 Package, accessory cargo divider and V6 Tow Package.

GET EXACTLY THE TRUCK YOU WANT.

When you've been making rugged and capable trucks as long as Toyota has, you know the kinds of things truck buyers want. Many of Tacoma's innovative features, like our integrated Deck Rail System, come standard. You can choose others from the long list of available Genuine Toyota Accessories.







1 STRAP IT

1 STANDARD DECK RAIL SYSTEM

Tacoma's Sheet-Molded Composite (SMC) bed features a standard Deck Rail System with four adjustable tie-down cleats to help ensure your gear stays put.

2 PROTECT IT

The front underside of your Tacoma is home to some pretty important components. Help to protect them with this available accessory front skid plate.

3 STEP ON IT

Dress your Tacoma with a pair of our Genuine Toyota Accessory tube steps and you're dressed for success.









1 POWER IT

Mounted in the bed of Tacomas with the available TRD Off-Road or Sport Packages, this 115-volt outlet enables you to pull power when and where you need it. Even when you're miles from civilization.

2 STASH IT

While there's plenty of storage inside Tacoma, this in-bed storage compartment comes in handy for stashing the messier stuff like rags, spray lube and the like.

3 EXTEND IT

Hard to believe Tacoma could be made to work any harder than it already does. But the available accessory bed extender does just that, letting you use the extra space when the tailgate is lowered.



MODELS





REGULAR CAB: 4x2/4x4

Standard 2.7-liter DOHC 16-valve 4-cylinder engine with VVT-i 159 hp @ 5200 rpm, 180 lb.-ft. @ 3800 rpm

Standard 5-speed manual transmission 15-in. steel wheels with P215/70R15 tires 16-in. styled steel wheels with P245/75R16 tires (4x4)

ACCESS CAB: 4x2 & PreRunner/4x4

Standard 2.7-liter DOHC 16-valve 4-cylinder engine with VVT-i 159 hp @ 5200 rpm, 180 lb.-ft. @ 3800 rpm

Standard 5-speed manual transmission 15-in. styled steel wheels with P215/70R15 tires

Available 4.0-liter DOHC 24-valve V6 engine with VVT-i 236 hp @ 5200 rpm, 266 lb.-ft. @ 4000 rpm

4x2/PRERUNNER DOUBLE CAB SHORT BED

Standard 2.7-liter DOHC 16-valve 4-cylinder engine with VVT-i 159 hp @ 5200 rpm, 180 lb.-ft. @ 3800 rpm

Standard 4-speed Electronically Controlled automatic Transmission with intelligence (ECT-i) 15-in. styled steel wheels with P215/70R15 tires

PRERUNNER/4x4 DOUBLE CAB LONG AND SHORT BED

Standard 4.0-liter DOHC 24-valve V6 engine with VVT-i 236 hp @ 5200 rpm, 266 lb.-ft. @ 4000 rpm

Standard 5-speed Electronically Controlled automatic Transmission with intelligence (ECT-i)

16-in. styled steel wheels with P245/75R16 tires

Available 6-speed manual transmission





15-in. STYLED STEEL WHEEL

with P215/70R15 tires (Standard on 4x2 Regular Cab, 4x2 Access Cab and 4x2 Double Cab)



16-in. ALLOY WHEEL

with P245/75R16 tires (Available as part of package¹ on Access Cab/Double Cab PreRunner/4x4 models only)



18-in. ALLOY WHEEL

with P255/45R18 Bridgestone Potenza RE 050A tires³ (Available on Access Cab X-Runner models only)



16-in. STYLED STEEL WHEEL

with P245/75R16 tires (Standard on all PreRunner/ 4x4 models only)



17-in. ALLOY WHEEL

with P265/65R17 tires (Available as part of package² on Access Cab/Double Cab PreRunner/4x4 models only)

PACKAGES

V6 Tow Package: ^{4,5} Class-4 hitch, transmission and supplemental oil coolers (transmission cooler not available on manual transmission models), 130A alternator, heavy-duty battery, 7-pin connector with converter

JBL® Audio System: Double Cab models equipped with SR5, TRD Off-Road or Sport Packages also available with JBL® audio which includes AM/FM CD with 6-disc in-dash CD changer, MP3/WMA playback capability, six speakers and subwoofer, auxiliary audio jack, leather-wrapped steering wheel with audio and *Bluetooth*®6 controls, *Bluetooth*®6 and XM® Radio⁷ (includes 90-day trial subscription) (Double Cab models only)

Access Cab Convenience Package: Power mirrors, remote keyless entry system, cruise control, sliding rear window with privacy glass, steering wheel audio controls

Double Cab Convenience Extra Value Package: Remote keyless entry system, cruise control, sliding rear window with privacy glass, steering wheel audio controls

SR5 Extra Value Package: Power outside mirrors (Access Cab models only), remote keyless entry system, cruise control, variable-speed wipers, chrome grille surround and rear bumper, color-keyed front bumper and overfenders, fog lamps (V6 models only), sliding rear window with privacy glass, bucket seats with driver's lumbar support, SR5 fabric trim, metallic-tone instrument panel trim, leather-wrapped steering wheel with audio controls and leather-wrapped shifter (AT models only), dual sun visors with mirrors and extenders, tailgate-handle integrated backup camera⁸ linked with an auto-dimming rearview mirror with monitor,⁸ SR5 badge

TRD Off-Road Extra Value Package: Off-road-tuned suspension with Bilstein® shocks, electronically controlled locking rear differential, 16-in. alloy wheels with P265/70R16 BFGoodrich® tires, VSC® + Active Traction Control (A-TRAC) in place of standard VSC® + TRAC (4x4 models only) with Hill Start Assist Control (HAC)¹0 and Downhill Assist Control (DAC)¹0 (HAC and DAC available on 4x4 automatic transmission models only), engine skid plate, front tow hook, 115V/400W deck powerpoint, fog lamps, power outside mirrors (Access Cab models only), remote keyless entry system, cruise control, variable-speed wipers, overhead console with compass and temperature gauge, chrome grille surround and rear bumper, color-keyed front bumper and overfenders, smoked headlamp trim, sliding rear window with privacy glass, Sport seats with driver's lumbar support and Sport fabric trim in place of standard bucket seats (passenger-side fold-flat feature delete), metallic-tone instrument panel trim, leather-wrapped steering wheel with audio controls and leather-wrapped shifter (AT models only), dual sun visors with mirrors and extenders, tailgate-handle integrated backup camera® linked with an auto-dimming rearview mirror with monitor,® TRD Off-Road graphics

TRD Sport Extra Value Package: Sport suspension with Bilstein® shocks, 17-in. alloy wheels with P265/65R17 tires, hood scoop, color-keyed grille surround/bumpers/power outside mirrors (Access Cab models only)/door handles/overfenders, smoked headlamp trim, sliding rear window with privacy glass, 115V/400W deck powerpoint, fog lamps, remote keyless entry, cruise control, variable-speed wipers, overhead console with compass and temperature gauge, Sport seats with driver's lumbar support and Sport fabric trim in place of standard bucket seats (passenger-side fold-flat feature delete), metallic-tone instrument panel trim, leather-wrapped steering wheel with audio controls and shifter (AT models only), dual sun visors with mirrors and extenders, tailgate-handle integrated backup camera® linked with an auto-dimming rearview mirror with monitor, TRD Sport graphics



Convenience Package



SR5 Package



TRD Off-Road Package



TRD Sport Package



TACOMA T|X and T|X PRO11

Take your Tacoma V6 Access or Double Cab to the extreme with our new value-packaged Tacoma T|X and T|X Pro. The T|X setup starts with the TRD Off-Road Package, so you'll have all the hardware you need to drive to the ends of the earth and back. Unique 16-in. TRD beadlock wheels with BFGoodrich® Rugged Trail tires, a stainless steel exhaust tip and black tube steps complete the picture. The T|X Pro offers the same off-road package, wheels and tires as the T|X, plus a TRD performance exhaust and unique body side graphics that let everyone know this Tacoma is nobody's toy.

FEATURES ¹²		S = Standard O = Optional - = Not available P = Available as part of a package							
		AR CAB		ACCESS CA			LE CAB		
		4x4	4x2	PRERUNNER. 4x4	/ X-RUNNER	4x2	PRERUNNER 4x4		
EXTERIOR									
Fiber-reinforced Sheet-Molded Composite (SMC) inner bed with steel outer panels, storage compartments, rail caps and removable tailgate	s	s	s	s	s	s	s		
Deck Rail System with four adjustable tie-down cleats	S	S	S	s	S	S	S		
115V/400W deck-mounted power outlet (V6 only)	-	-	-	P	s	-	P		
Dual rear-hinged access doors	-	-	S	S	S	-	-		
Argent grille insert/surround, black door handles, mirrors, front and rear bumpers	S	S	S	S	-	S	S		
Black overfenders	-	S	-	S	-	S	S		
Front skid plate	-	S	-	S	-	-	S		
Engine skid plate	_	S	-	Р	-	-	Р		
Fog lamps (V6 only)	-	-	-	Р	S	-	Р		
Power outside mirrors	-	-	Р	Р	s	s	S		
Color-keyed hood scoop	-	-	-	Р	s	-	Р		
Color-keyed front bumper, overfenders and chrome rear bumper	-	-	Р	Р	-	Р	Р		
Front and rear mudguards	-	S	-	S	-	-	S		
Rear mudguards only	S	-	S	-	-	S	-		
Color-keyed bumpers, overfenders, grille surround, door handles	-	-	-	Р	-	-	Р		
Color-keyed bumpers, overfenders, grille insert/surround, door handles, power mirrors									
and body kit X-brace-tuned suspension with gas-filled Bilstein® shock absorbers and rear stabilizer bar	-	_	_	-	S	-	_		
Two-speed windshield wipers	s	S	s	s	s	S	s		
Variable-speed windshield wipers		_	P	P	s	P	P		
Sliding rear window	0	0		<u> </u>			<u> </u>		
Sliding rear window Sliding rear window with privacy glass	_	_	P	P	s	P	P		
Two fixed cargo bed tie-down points	s	S	S	S	S	S	S		
15-in. styled steel wheels with P215/70R15 tires	S	_	S	-		S	3		
16-in. styled steel wheels with P245/75R16 tires		s	_	s		_	s		
16-in. alloy wheels with P245/75R16 tires		_	_	0		_	0		
16-in. alloy wheels with P245/75R16 tires 16-in. alloy wheels with P265/70R16 tires (V6 only)		_		0		_	0		
				0	_	_	0		
17-in. alloy wheels with P265/65R17 tires (V6 only)		_	_	_		_	_		
18-in. alloy wheels with P255/45R18 Bridgestone Potenza RE 050A tires					S				
Full-size spare tire	S	S	S	S	5	S	S		
INTERIOR									
Air conditioning	S	S	S	S	S	S	S		
Cruise control		-	Р	P	S	P	P		
Cloth-faced tilt-forward bench seat with adjustable headrests	s	S ¹³	-	-	-	-	_		
Fabric-trimmed front bucket seats with passenger-side fold-flat seat, adjustable headrests		S ¹⁴							
and center console	-	-	S	S		S	S		
Driver's seat with adjustable lumbar support	-	-	Р	Р		S	S		
Sport seats with Sport fabric trim and driver's-seat adjustable lumbar support (passenger-side fold-flat feature delete) (V6 only)	_	_	_	P	s	P	P		
Fold-up rear seats with under-seat storage	-	_	s	s	s	_	_		
60/40 split rear bench seat with adjustable headrests and under-seat storage	_	_	-	-	_	s	s		
Rear bulkhead storage	_	_	_	_	_	S	s		
Overhead console with maplamps, garage door opener bin and sunglasses holder	_	_	s	s	s	S	s		
Full carpeting	s	s	S	s	s	S	S		
Power windows and door locks	-	-	s	s	s	s	s		
Remote keyless entry system	 -	_	P	P	s	P	P		
Leather-wrapped steering wheel and shift lever	_	_	P	P	s	P	P		
LED-illuminated gauges with speedometer, tachometer, coolant temperature gauge,									
fuel gauge, digital clock and tripmeter	S	S	S	S	S	S	S		
Tailgate-handle integrated backup camera ⁸ linked with an auto-dimming rearview mirror with monitor ⁸	_	_	P	P	s	P	P		
Tilt/telescopic steering wheel	s	S	S	S	S	s	S		
AM/FM CD with MP3/WMA playback capability, six speakers (including two ceiling-mounted									
speakers on Access Cab, four speakers on Regular Cab), and auxiliary audio jack AM/FM CD with MP3/WMA playback capability, seven speakers including two ceiling-mounted	S	S	s	S	-	S	S		
speakers and subwoofer, and auxiliary audio jack AM/FM CD with 6-disc in-dash CD changer, MP3/WMA playback capability, seven speakers including two ceiling-mounted speakers and subwoofer, auxiliary audio jack, and XM® Radio ⁷	-	_	0	0	S	_	_		
(includes 90-day trial subscription) AM/FM CD with 6-disc in-dash CD changer, MP3/WMA playback capability, six speakers,	-	-	О	0	0	-	-		
auxiliary audio jack, and XM® Radio ⁷ (includes 90-day trial subscription) JBL® audio with AM/FM CD with 6-disc in-dash CD changer, MP3/WMA playback capability,	-	_	-	-	-	0	0		
Six speakers and subwoofer, auxiliary audio jack, Bluetooth, and XM® Radio (includes 90-day trial subscription) (V6 only)	_	_	_	_	_	_	0		
Rear-seat heater vents	-	-	-	-	-	S	S		
				-					

FEATURES	REGUL	AR CAB	ACCESS CAB			DOUBLE CAB	
	4x2	4x4	4x2	PRERUNNER/ 4x4	X-RUNNER	4x2	PRERUNNER/ 4x4
INTERIOR (continued)							
Dual 12V auxiliary power outlets (one, plus cigarette lighter)	S	S	S	S	S	S	S
Sun visors with passenger-side vanity mirror	s	s	s	s	s	S	s
Fabric-trimmed sun visors with sliding extensions and vanity mirror	_	_	P	P	s	Р	0
Sculpted door trim with two bottle holders	s	S	s	s	s	S	s
Three front cup holders (two on Regular Cab with bench seat)	s	S	s	s	s	S	s
Dual rear cup holders	-	-	S	S	S	S	S
SAFETY AND CONVENIENCE							
Star Safety System TM – includes Vehicle Stability Control (VSC), Traction Control (TRAC), Anti-lock Brake System (ABS) with Electronic Brake-force Distribution (EBD) and Brake Assist ¹⁵	s	s	s	s	s	s	s
Driver and front passenger airbags with Advanced Airbag System ¹⁶	s	S	s	S	s	S	S
Front passenger airbag cutoff switch ¹⁷	_	-	s	S	s	_	_
Driver and front passenger seat-mounted side airbags, front and rear side curtain airbags ¹⁶	s	S	s	S	s	S	S
Active headrests ¹⁸	s	S	s	S	s	S	S
3-point seatbelts for all seating positions; driver-side Emergency Locking Retractor (ELR) and Automatic/Emergency Locking Retractor (ALR/ELR) on all passenger belts	s	s	s	s	s	s	s
Side-impact door beams in all doors	s	s	s	s	s	S	S
LATCH (Lower Anchors and Tethers for CHildren) includes lower anchors for front passenger seat on Regular Cab 4x4 Automatic, Access Cab, and rear outboard seats on Double Cab	_	s	s	s	s	s	s
LATCH (Lower Anchors and Tethers for CHildren) includes top tether anchor for passenger and center front seat on Regular Cab with bench seat, front passenger seat on Regular Cab 4x4 Automatic, Access Cab, and all rear seating positions on Double Cab	s	s	s	s	s	s	s
Child-protector rear door locks	-	-	_	-	- 1	S	S
Power window lockout	-	-	-	-	-	S	S
Daytime Running Lights (DRL)	0	0	0	0	0	0	0
Engine immobilizer (V6 only) ¹⁹	-	-	-	s	s	-	s
Tire Pressure Monitor System (TPMS) ²⁰	s	S	s	s	S	S	s

SPECIFICATIONS

MECHANICAL/PERFORMANCE

ENGINE 2.7L DOHC 16-Valve 4-cylinder with VVT-i, 159 hp @ 5200 rpm, 180 lbft. @ 3800 rpm 4.0L DOHC 24-Valve V6 with VVT-i, 236 hp @ 5200 rpm, 266 lbft. @ 4000 rpm	s -	s -	s -	0 0	- S	s -	s s
EMISSIONS RATING: Low Emission Vehicle (LEV-II)	S	s	s	S	S	S	S
TRANSMISSION 5-speed manual transmission 6-speed manual transmission (V6 only)	s -	s -	s -	s o	- S	- -	_ 0
4-speed Electronically Controlled automatic Transmission with intelligence (ECT-i)	0	0	0	0	_	s	s
5-speed Electronically Controlled automatic Transmission with intelligence (ECT-i) (V6 only)	_	_	_	0	_	-	0
Clutch start-cancel switch (MT only)	_	s	_	s	_	-	s
4WDemand: part-time 4-wheel-drive system with 2-speed electronically controlled transfer case	-	s	-	S	-	-	s
Automatic Limited-Slip Differential (Auto LSD)	S	s	s	S	S	S	S
Electronically controlled locking rear differential (V6 only)	-	-	-	Р	-	-	Р
Hill Start Assist Control (HAC) ¹⁰ and Downhill Assist Control (DAC) ¹⁰ (4x4 and AT only)	-	-	-	Р	-	-	Р
Active Traction Control (A-TRAC) (4x4 only)	-	-	-	Р	-	-	Р
Final axle ratio – MT (4-cylinder)	3.31	4.10	3.31	-/4.10	-	-	-/-
Final axle ratio – AT (4-cylinder)	3.58	4.10	3.58	3.58/4.10	-	3.58	3.58/-
Final axle ratio – MT (V6)	-	-	-	-/ 3.73	3.15	-	-/ 3.73
Final axle ratio – AT (V6)	-	_	-	3.73/3.73	-	-	3.73/3.73
BODY CONSTRUCTION One-piece frame rails with eight cross members and fully boxed front sub-frame	s	s	s	s	s	s	s
SUSPENSION Front suspension Coil-spring double-wishbone suspension	S	s	s	s	s	s	s
Rear suspension Leaf spring suspension with staggered outboard-mounted gas shock absorbers	s	s	s	s	s	s	s
Front stabilizer bar (dia., in.)	1.18	1.18	1.18	1.18	1.18	1.18	1.18
STEERING Variable-assist power rack-and-pinion steering	s	s	s	s	s	s	s
Steering wheel turns, lock-to-lock	3.43	3.64	3.43	3.64	3.43	3.43	3.64
BRAKING Front brakes Power-assisted ventilated front disc brakes	s	s	s	s	s	s	s
Rear brakes 10-in. drum brakes with tandem booster	S	s	s	s	s	s	s

CDECIFICATIONS / 12 15						- = Not available P = Available as part of a package				
SPECIFICATIONS (continued)	REGULAR CAB 4x2 4x4		4:2	PRERUNNER/		42	DOUBLE CAL			
	4x2	4x4	4x2	4x4	X-RUNNER	4x2	PRERUNNER/	PRERUNNER/		
EXTERIOR MEASUREMENTS							SHORT BED	LONG BED		
Overall height (in.)	65.8	69.9	66.1	70.3	65.6	66.1	70.1	70.1		
Overall width (in.)	72.2	74.6	72.2	74.6	74.0	74.6	74.6	74.6		
Overall length (in.)	190.4	190.4	208.1	208.1	208.1	208.1	208.1	221.3		
Wheelbase (in.)	109.6	109.6	127.4	127.4	127.4	127.4	127.4	140.6		
Bed length (in.)	73.5	73.5	73.5	73.5	73.5	60.3	60.3	73.5		
Bed height (in.)	18.0	18.0	18.0	18.0	18.0	18.0	18.0	18.0		
Bed width (in., total/between wheelwells)	56.7/41.5	56.7/41.5	56.7/41.5	56.7/41.5	56.7/41.5	56.7/41.5	56.7/41.5	56.7/41.5		
Track (in., front/rear)	61.0/61.0	63.0/63.4	61.0/61.0	63.0/63.4	62.2/62.2	61.0/61.0	63.0/63.4	63.0/63.4		
Turning circle diameter, curb-to-curb (ft.)	36.7	36.1	42.3	40.7	42.0	40.7	40.7	44.0		
INTERIOR MEASUREMENTS										
Head room (in., front/rear)	40.0	40.0	40.0/35.2	40.0/35.2	40.0/35.2	40.2/38.5	40.2/38.5	40.2/38.5		
Hip room (in., front/rear)	53.6	53.6	53.6/53.6	53.6/53.6	53.6/53.6	53.6/55.2	53.6/55.2	53.6/55.2		
Leg room (in., front/rear)	41.3	41.3	41.7/28.2	41.7/28.2	41.7/28.2	41.7/32.6	41.7/32.6	41.7/32.6		
Shoulder room (in., front/rear)	58.1	58.1	57.7/57.7	57.7/57.7	57.7/57.7	57.7/59.3	57.7/59.3	57.7/59.3		
Interior passenger volume (cu. ft., front/rear)	56.1	56.1	55.6/33.1	55.6/33.1	55.6/33.1	55.8/43.1	55.8/43.1	55.8/43.1		
Maximum seating capacity	3	221/3	4	4	4	5	5	5		
OFF-HIGHWAY										
Approach/departure angle (degrees)	27/20	35/26	27/20	35/26	19/19	27/20	35/26	35/25		
Ramp breakover angle (degrees)	21	27	20	24	15	20	21	20		
Minimum running ground clearance	8.1	9.3	8.1	9.3	7.5	8.1	9.3	9.3		
4x4 transfer case ratio (high/low, 4x4 models)	_	1.00/2.57	-	1.00/2.57	-	-	1.00/2.57	1.00/2.57		
WEIGHTS AND PAYLOAD/TOWING CAPACITIES (LBS.)										
Curb weight (4-cylinder)	+									
Manual transmission Automatic transmission	3250 3270	3665 3720	3560 3580	-/3955 3740	- -	- 3665	3825/-	- -		
Curb weight (V6) Manual transmission Automatic transmission		- -	- -	-/4045 3835/4070	3820 -	- -	-/4130 3920/4155	-/- 3975/4190		
Payload ²² (4-cylinder) Manual transmission Automatic transmission	1350 1380	1435 1380	1340 1320	-/1395 1510/1315	- -	_ 1235	-/- 1425/-	- -		
Payload ²² (V6)	1300	1500	1320	1510/1515		1255	1425/			
Manual transmission Automatic transmission		-	-	-/1305 1415/1280	880 -	- -	-/1320 1430/1295	_ 1375/1260		
Tongue load (4-cylinder)	350	350	350	350	-	340	350/-	-		
Tongue load (V6 with Tow Package ^{4.5})	-	-	-	650	350 ²³	-	640	630		
Maximum towing capacity ^{4,5}	3500	3500	3500	3500	3500	3400	340024/-	-		
Maximum towing capacity ^{4,5} (V6 with Tow Package)	-	-	-	6500	-	-	6400	6300		
Gross Combined Weight Rating (GCWR) (4-cylinder) V6 (with Tow Package ^{4,5})	7500 -	8000 -	7500 -	8000 8100 (11,100)	NA NA	7500 -	8000 8100 (11,100)	- 8100 (11,100		
MILES PER GALLON (CITY/HIGHWAY)										
2.7-liter engine with 5-speed manual	21/25	18/20	21/25	-	_ (4x4: 18/20)	-	-	-		
2.7-liter engine with 4-speed automatic	19/25	18/21	19/25	19/25	- (4x4: 18/21)	19/25	19/25	- (4x4: -)		
4.0-liter V6 engine with 6-speed manual	-	-	-	15/19	15/19 (4x4: 14/18)	-	-	- (4x4: 14/18		
4.0-liter V6 engine with 5-speed automatic	-	-	-	17/21 (4x4: 16/20)	-	-	17/21 (4x4: 16/20)	17/21 (4x4: 16/20		
Fuel tank (gal.)	21.1	21.1	21.1	21.1	21.1	21.1	21.1	21.1		



BLACK with Graphite or Sand Beige interior



PYRITE MICA with Graphite or Sand Beige interior (NA on X-Runner or TRD Sport Package)



SPEEDWAY BLUE with Graphite interior (X-Runner, TRD Sport, Off-Road and SR5 Packages)



TIMBERLAND MICA with Graphite or Sand Beige interior (NA on X-Runner or TRD Sport Package)



BARCELONA RED METALLIC with Graphite or Sand Beige interior



MAGNETIC GRAY METALLIC with Graphite or Sand Beige interior (NA on X-Runner)



SILVER STREAK MICA with Graphite or Sand Beige interior (NA on X-Runner)



SUPER WHITE with Graphite or Sand Beige interior (NA on X-Runner)



Regular Cab bench seat with Base Grade fabric in Graphite



Bucket seat with Base Grade fabric in Graphite



SR5 fabric available in Sand Beige



SR5 fabric available in Graphite



Sport seat with Sport fabric in Graphite

WARRANTIES

Every Toyota Car, Truck and SUV is built to exceptional standards. And that's not idle boasting. We back it up with these Limited Warranty Coverages:

Basic: 36 months/36,000 miles (all components other than normal wear and maintenance items).

Powertrain: 60 months/60,000 miles (engine, transmission/transaxle, front-wheel drive, rear-wheel drive, seatbelts and airbags).

Rust-Through: 60 months/unlimited miles (corrosion perforation of sheet metal).

Emissions: Coverages vary under Federal and California regulations. Refer to applicable Warranty and Maintenance Guide for details.

Accessories: For Genuine Toyota accessories purchased at the time of the new vehicle purchase, the Toyota Accessory Warranty coverage is in effect for 36 months/36,000 miles from the vehicle's in-service date, which is the same coverage as the Toyota New Vehicle Limited Warranty. For Genuine Toyota accessories purchased after the new vehicle purchase the coverage is 12 months, regardless of mileage, from the date the accessory was installed on the vehicle, or the remainder of any applicable new vehicle warranty, whichever provides greater coverage, with the exception of car covers. Car covers are warranted for 12 months from the date of purchase and do not assume any coverage under the Toyota New Vehicle Limited Warranty.

You may be eligible for transportation assistance if it's necessary that your vehicle be kept overnight for repairs covered under warranty. Please see your authorized Toyota dealership for further details.

For complete details about Toyota's warranties, please visit www.toyota.com, refer to the applicable Warranty and Maintenance Guide or see your Toyota dealer.

DISCLAIMERS

1. Requires TRD Off-Road Package. 2. Requires TRD Sport Package. 3. Performance tires are expected to experience greater tire wear than conventional tires. Tire life may be substantially less than 24,000 miles, depending upon driving conditions. 4. Before towing, confirm your vehicle and trailer are compatible, hooked up and loaded properly and that you have any necessary additional equipment. Do not exceed any Weight Ratings and follow all instructions in your Owner's Manual. The maximum you can tow depends on the total weight of any cargo, occupants and available equipment. 5. Calculated with new SAE 12807 method. 5. The Bluetooth word mark and logos are registered trademarks owned by Bluetooth SIG, Inc. and any use of such marks by Toyota is under license. Other trademarks and trade names are those of such marks by Toyota cale for compatibility with Toyota vehicles. Performance will vary based on phone software version, coverage and your wireless carrier. Phones are warranted by their manufacturer, not Toyota. 7. Satellite radio requires an XM monthly service fee. See your Toyota clean for further details. Reception of the satellite signal may vary depending on location. All fees and programming subject to change. Subscriptions subject to the terms and conditions available at www.xmradio.com. Available only in the 48 contiguous United States. 8. The backup camera does not provide a comprehensive view of the rear area of the vehicle. You should also look around outside your vehicle and use your mirrors to confirm rearward clearance. Cold weather will limit effectiveness and view may become cloudy. 9. Vehicle Stability Control (VSC) is an electronic system designed to help the driver maintain vehicle control under adverse conditions. It is not a substitute for safe driving practices. Factors including speed, road conditions and driver input change and the substitution of the speed on steep, downhill Assist Control (PAC) is designed to help mirror by combinil Assist Control (PAC) is designed to help mirror by c

The Toyota Tacoma is designed to meet most off-road driving requirements. Abusive use may result in bodily harm or damage. Toyota encourages responsible operation to protect you, your vehicle and the environment. Seatbelts should be worn at all times. Please do not allow passengers to ride in the cargo area. Towing hitch receivers/ball mount kits are not intended to provide crash protection. For details on vehicle specifications, standard features and available equipment in your area, contact your Toyota dealer. A vehicle with particular equipment may not be available at the dealership. Ask your Toyota dealer to help locate a specifically equipped vehicle.

All information presented herein is based on data available at the time of posting, is subject to change without notice and pertains specifically to mainland U.S.A. vehicles only.



