



UNCOMPROMISED LIKE A PRO

The 2018 Canyon is the midsize pickup that goes all in on efficiently powerful performance, premium accommodations and bold design. And if that isn't enough, Canyon Denali takes premium a step further with distinctive styling, leather-appointed heated and ventilated front seats and exceptional standard features. It's a reminder that the same passion and purpose that drive you also drive us. We're setting our own standards and proving that Professional Grade isn't merely a label, it's a way of life. Canyon is a shining example of how we take a strong stance for what we believe in and pursue it like a pro.





DESIGN

WHEN YOUR GRILLE CARRIES THE THREE MOST RESPECTED LETTERS IN TRUCKS, YOU WEAR THAT CONFIDENCE LIKE A BADGE. OURS SAYS GMC.



DENALI

THE ONE AND ONLY

That's quite a statement. Yet when you combine precision engineering with premium design, materials and appointments, the result is truly unique: Canyon Denali. The iconic grille lets you know that what follows carries the legacy of Professional Grade. And the tasteful use of chrome artfully elevates Canyon Denali to the sole position of premium midsize pickup. These additional features provide further proof.

- + 20" Ultra-Bright Machined Aluminum Wheels
- + 5" Chrome Assist Steps
- + Spray-On Bedliner With Denali Logo
- + Chrome Fog Lamp Bezels
- + Polished Exhaust Tip (V-6 Only)



THE ENVY OF MOST SEDANS

In here, you'll find Denali premium materials everywhere you look and feel. The results are embroidered Denali front head restraints and supportive heated and ventilated leather-appointed front seats accentuated by unique contrasting stitching. We selected the Denali-exclusive leather specifically for its smooth feel. And because it's a Denali, many other premium features are standard.

- + Hand-Stitched and Heated Leather-Wrapped Steering Wheel
- + GMC Infotainment System¹ With 8" Diagonal Color Touch-Screen and Navigation²
- + Bose® Premium Seven-Speaker Audio System
- + Burnished Aluminum Trim
- + Center Console With Wireless Charging Mat³









SLT

PREMIUM. INSIDE AND OUT.

Trucks are built to be rough and tough. But there's no rule that says they have to sound, feel and look that way on the inside. In Canyon SLT, you'll find an exceptionally quiet and roomy interior; supportive, comfortably sculpted dual-firmness foam seats; premium materials such as aluminum trim, a soft-touch instrument panel and hand-stitched leather-wrapped steering wheel and additional premium features. To complement its well-appointed cabin, Canyon SLT displays GMC signature projector-beam lighting as well as purposefully designed body lines sculpted for efficiency and a quiet interior.

- + Leather-Appointed Heated Front Seats
- + 18" Polished Aluminum Wheels
- + Sliding Rear Window
- + Power Driver and Passenger Seats With Power Lumbar
- + Chrome Door Handles and Mirror Caps









ALL TERRAIN

ALL TERRAIN OUTSIDE. ALL COMFORT INSIDE.

Venturing off the beaten (and often unpaved) path in Canyon All Terrain means you're doing it all from the comforts of a supportive, purposefully crafted interior. You'll find these unique All Terrain features in the cabin: exclusive contrasting red stitching, specific All Terrain seating with logo, special dark aluminum trim on the instrument panel, carbon-fiber-inspired interior accents and, new for 2018, optional leather-appointed heated front seats.

- + Automatic Locking Rear Differential
- + Hill Descent Control
- + Off-Road Suspension









ALL TERRAIN X

PAVED ROADS ARE MERELY A SUGGESTION

To help you conquer more challenging environments with confidence, Canyon offers the available All Terrain X Package. It starts with the Canyon All Terrain and adds black 3" round step bars, all-weather floor liners, spray-on bedliner and Goodyear® Wrangler DuraTrac® all-terrain tires.

- + Transfer Case Shield
- + All Terrain Wheels
- + Automatic Locking Rear Differential
- + Body-Color Accents
- + Hill Descent Control



NIGHTFALL EDITION

THE ONLY THING STEALTH ABOUT IT IS THE COLOR

The Canyon Nightfall Edition offers a striking combination of black and bright exterior styling elements. Available with the SLE Crew Cab, it tells the world something unique is coming their way.

Body-Color Design Its monochromatic appearance is created with body-color bumpers, grille, door handles and mirror caps.

Exclusive Satin Graphite Painted Aluminum Wheels These 18" Satin Graphite painted aluminum wheels feature a multi-spoke design with black caps and raised GMC logos.

Rugged Spray-On Bedliner It provides a durable nonskid surface. The black liner covers the entire bed below the side rails, including the tailgate, front box top rail and lower tie-down loops.

Polished Exhaust Tip This dual-walled, angle-cut exhaust tip complements the chrome CornerStep rear bumper (gas engines only).

Remote Start A bold attitude doesn't mean having to give up the convenience of starting your Canyon with your key fob.

Automatic Climate Control This heating and air-conditioning system allows you to set your desired temperature and have it maintained automatically.





ENGINEERING

POWERFUL YET EFFICIENT. TRUCK CAPABILITY WITH CAR-LIKE AGILITY. WHAT BEGAN AS CONTRASTING QUALITIES HAS BECOME THE SEAMLESSLY CRAFTED CANYON.



DREAM: A PICKUP YOU'RE NOT ALWAYS FILLING UP. REALITY: THE BEST FUEL ECONOMY OF ANY PICKUP.

Canyon offers the available Duramax 2.8L I-4 Turbo Diesel engine to offer pickup-leading efficiency of 22/30 mpg city/highway¹ with a maximum highway range of up to 630 miles² and class-leading torque of 369 lb-ft. In fact, all of Canyon's engine options combine efficient power and torque. Learn more about Canyon's powertrain technologies at gmc.com.

Direct Injection (DI) By injecting fuel directly into the combustion chamber at high pressure, fast and efficient combustion is achieved DI enables higher torque, greater power and improved vehicle performance while improving efficiency.

Variable-Geometry Turbocharger The variable-geometry turbocharger on the Duramax 2.8L I-4 boasts power and efficiency and features exhaust braking capability to help slow the truck down.



2.8L CLASS-LEADING TORQUE OF 369 LB-FT

Available Crew Cab SLE/SLT/All Terrain/Denali

Duramax 2.8L I-4 Turbo Diesel

Duramax 2.8L I-4 Turbo Diesel The available Duramax 2.8L I-4 Turbo Diesel packs 181 hp at 3,400 rpm and 369 lb-ft of torque at 2,000 rpm. It's B20 biodiesel capable and mated to a 6-speed automatic transmission that features a Centrifugal Pendulum Vibration Absorber (CPVA) in the torque converter designed to control vibration and noise. When this absorbing damper is energized, it helps to cancel out the Duramax diesel's torsional vibrations.

3.6L V-6 VVT The available 3.6L with Active Fuel Management (AFM) is engineered for responsiveness with the ideal blend of horsepower (308), torque (275 lb-ft) and efficiency. Its direct-injected 24-valve, dual-overhead-cam design allows it to accelerate smoothly and quickly for confident highway passing and merging, and AFM switches to four cylinders when less power is needed. Included with the available V-6 is Canyon's 8-speed automatic transmission.

2.5L I-4 Engine The large-displacement four-cylinder engine generates surprising horsepower (200) and torque (191 lb-ft) to produce robust capability. The engine is also tuned to deliver more torque at a lower rpm for strong acceleration.

NIMBLE TRUCKTWO WORDS NEVER USED TOGETHER UNTIL NOW

Another benefit of Canyon's midsize wheelbase and track is its ability to move nimbly in and around tight turns and spaces. That's why we engineered Canyon with electric power steering and an independent front suspension. We also added an available automatic locking rear differential to help you maximize traction and an available AutoTrac 4WD transfer case so all wheels are empowered.

AutoTrac 4WD Transfer Case This available 4WD system is ideal when traction conditions are variable. When driving in AUTO, the front axle is engaged and power is sent to the front and rear wheels automatically based on the driving situation.

Rear Suspension Canyon includes two-stage multi-leaf springs and twin-tube shocks.

Automatic Locking Rear Differential Canyon offers this available feature that can lock both rear wheels so they can gain traction on loose gravel or slippery surfaces.

Electric Power Steering This feature helps improve efficiency versus engine-powered systems. The variable assist is tuned to provide less assist at highway speeds for a solid on-center feel, and more assist for less steering effort when you're maneuvering in tight spaces.

Active Aero Grille Shutters Included on all models with a gas engine, grille shutters automatically close to maximize aerodynamic efficiency when conditions are right. The shutters are designed to remain open in situations where max airflow is needed.

Front Suspension Both 2WD and 4WD models feature independent coil-over-twin-tube shocks to enhance agility when encountering uneven surfaces. And a large front sway bar helps reduce body roll during cornering or over road irregularities.

Hydraulic Engine Mounts These mounts reduce engine vibrations for a smoother, quieter ride.

PULLS MORE THAN ITS WEIGHT

Canyon defies its size by being strong enough to trailer up to 7,700 lbs¹ when equipped with the Duramax 2.8L I-4 Turbo Diesel and the available Trailering Package. It trailers up to 7,000 lbs¹ with the V-6 engine and the available Trailering Package. The gas I-4 and V-6 models can trailer up to 3,500 lbs¹ with a bumpermounted ball hitch. Choose the Duramax engine, and an integrated Trailer Brake Controller and Diesel Exhaust Brake are included to make Canyon the first in its class to offer these vital control features.

Fully Boxed Frame Canyon's frame is constructed with at least 70 percent high-strength steel for maximum people- and cargo-carrying capability.

Auto Grade Braking Included with the available automatic transmission, it senses when you want to slow your Canyon and engages a Grade Braking shift pattern to help maintain your desired speed.

Trailering Package On V-6 and Duramax Diesel models, achieve max trailering capacity with this available feature. Includes trailer hitch and seven pin and four-pin connectors.

Hill Start Assist Sensors automatically detect when Canyon is on a 5 percent grade or more. The system holds the brakes momentarily or until the accelerator is pressed, helping to prevent rollback.

Rear Vision Camera and Active Tow System The center screen serves as your monitor for the camera. Its dynamic grid lines help when hitching a trailer. The available Active Tow System adds a center grid line to help when backing up or hitching a trailer and real-time viewing of your trailer while you're moving.

TapShift For command over Canyon's shifting, TapShift puts controls on the shift lever. It's available only on automatic-transmission models.

Diesel Exhaust Brake System The available Diesel Exhaust Brake System works with Tow/Haul mode and Automatic Grade Braking to reduce the amount of braking needed while towing or traveling downhill.

Trailer Sway Control This feature helps keep both you and your trailer heading in the same direction, automatically. It detects a swaying trailer and applies both Canyon's and the trailer's brakes (if properly equipped) to help bring it back in line.

Trailer Brake Controller For control and easy monitoring of your trailer brakes, Canyon offers an integrated Trailer Brake Controller. It's located within easy reach of the steering wheel for quick adjustments. We include it with the available Duramax Diesel, and it is available with the 3.6L V-6 engine equipped with the available Trailering Package.

Tow/Haul Mode To give you even more power to accelerate when trailering or hauling heavy loads, Tow/Haul mode on V-6 and Duramax Diesel models raises automatic-transmission upshift points.





FUNCTIONALITY

NEW DAY. NEW CHALLENGES. HOW DO YOU INCREASE FUNCTIONALITY WITHOUT INCREASING A TRUCK'S SIZE? SIMPLE. START WITH PURPOSEFULNESS AT THE CORE AND YOU FINISH WITH CANYON.

IN TOUCH, OUT ON THE ROAD.

In Canyon, your always-connected life shouldn't stop because you're on the go.

Connect from almost anywhere with an available 4G Wi-Fi® hotspot¹ and stay in touch.



Driver Information Center To make information easy to view at a glance, GMC designers created an available 4.2" diagonal multicolor Driver Information Center (DIC). Canyon's DIC menu can be navigated with steering-wheel-mounted controls.

4G Wi-Fi Hotspot¹ The available built-in Wi-Fi hotspot means a fast internet connection for up to seven devices when Canyon is on. It's reliable, powerful and easy to use, and can connect up to 50 feet away from Canyon. Visit onstar.com for details.





Rear-Seat Reminder This feature is activated when a second-row door is opened or closed during or just before a trip. When Canyon is turned off, under certain conditions, an audible chime and a message in the Driver Information Center remind you to check the second row.²



GMC Infotainment System³ The

8" diagonal full-color touch-screen with Apple CarPlay™ and Android Auto™ compatibility⁴ is the perfect display for the available system. A separate system is also available with Navigation,⁵ which displays 2-D or 3-D map graphics on the center-mounted screen. NavTraffic⁴ (3 trial months of SiriusXM⁵) incorporates real-time traffic and road conditions, directing you toward the most efficient route. Both feature natural voice recognition.

Rear Vision Camera And Active Tow System The center screen serves as your monitor for the camera. The available Active Tow System adds a center grid line to help when backing up or hitching a trailer and real-time viewing of your trailer while you're moving.





Bose Premium Sound The optional Bose audio system is engineered to get you closer to the realism of a live performance with seven speakers to make sure you hear every note.

Requires a compatible mobile device, active OnStar service and data plan. 4G service available in select markets. Visit onstar.com for coverage map, details and system limitations. Data plan provided by AT6T. ○ 20oes not detect people or items. Always check rear seat before exiting. ③Full functionality requires compatible Bluetooth ○ and smartphone. Some devices require USB connectivity. Data plan rates apply. ④Vehicle user interfaces are products of Apple ○ and Google ○ and their terms and privacy statements apply. Requires compatible smartphone. Data plan rates apply. ⑤Map coverage available in the United States, Puerto Rico and Canada. ⑤If you decide to continue service after your trial, the subscription plan you choose playment method at then-current rates. Fees and taxes apply. To cancel, you must call SiriusXM at 1-866-635-2349. See SiriusXM Customer Agreement for complete terms at siriusxm.com. All fees and programming subject to change. For more information about NavTraffic, visit siriusxm.com/navtraffic. For more information about Travel Link, visit siriusxm.com/travellink. Siriusx M, Siriusx M and all related marks and logos are trademarks of SiriusXM Radio, Inc.

IT'S LOADED WITH SMART IDEAS

The thought was, "How can a cargo box do more than just carry your gear?" That's how we arrived at innovations that help you easily get into the bed as well as organize and secure cargo. In addition, Canyon is engineered to deliver exceptional payload capability, thanks to its large cargo box.

Spray-On Bedliner To provide a permanent, nonskid surface, the available black liner covers the entire bed below the side rails, including the tailgate, front box top rail and lower tie-down loops.

EZ-Lift and Lower Tailgate Loading the cargo box takes less effort thanks to an available EZ-Lift and Lower Tailgate.

Removable and Locking Tailgate The tailgate can be removed when you need a wide-open cargo box. It locks to secure cargo and help prevent tailgate theft.

High-Strength Steel Unlike the stamped-steel approach, a roll-formed process is used in Canyon's cargo bed, which allows for a higher-grade steel that's stronger, lighter and more durable.

CornerStep Rear Bumper Integrated into the corners, the bumper steps make it easy to access the cargo box. The deep tread of the step accommodates large boots, and hand assists on the top of the side rails help give you a boost into the bed.

Rail Protectors Box rail protectors at the top of the box and across the top of the tailgate improve damage resistance.

Two-Tier Loading Standard two-tier loading allows a platform to split the load into upper and lower sections, making it easier to haul and store items.

Movable Tie-Down Hooks Four patented, load-bearing upper tie-down hooks are available. They can be repositioned in 13 locations around the box depending on the cargo being secured.



HELPS SENSE TROUBLE BEFORE YOU DO

Canyon's available collision-avoidance technologies are engineered to help enhance your awareness of the road and surrounding vehicles.

Rear Vision Camera System The center screen serves as your monitor for the rear camera. It helps you see what's behind you when backing up.

Tire Pressure Monitoring System¹ It uses sensors inside the wheels to alert you to the tires' status and inflation level through the Driver Information Center.

Safety features are no substitute for the driver's responsibility to operate the vehicle in a safe manner. The driver should remain attentive to traffic, surroundings and road conditions at all times. Read the vehicle Owner's Manual for important feature limitations and information.

¹Does not monitor spare tire. ²A NOTE ON CHILD SAFETY: Always use safety belts and the correct child restraint for your child's age and size, even with air bags. Even in vehicles equipped with the Passenger Sensing System, children are safer when properly secured in a rear seat in the appropriate infant, child or booster seat. Never place a rear-facing infant restraint in the front seat of any vehicle equipped with an active frontal air bag. See your vehicle Owner's Manual and child safety seat instructions for more safety information.

Theft Deterrence To help ensure that it remains in your possession, Canyon offers theft-deterrent technologies to keep potential thieves at bay.

StabiliTrak Canyon's electronic stability control system helps improve stability by detecting and reducing traction loss.

Forward Collision Alert The available Forward Collision Alert helps warn you if the system detects that a front-end collision situation is imminent while following a detected vehicle.

Lane Departure Warning This available technology alerts you if you wander from your lane without signaling while traveling at speeds faster than 35 mph.

Air Bags² Six standard bags provide protection, including dual-stage frontal, head-curtain with rollover protection, front-seat-mounted side-impact and a 360-degree sensor system to ensure proper bag deployment.





Gloss-Black Grille With Body-Color Surround Personalize your vehicle with the gloss-black grille featuring a body-color surround (shown above). Available in a variety of exterior colors, it's designed for a perfect fit and easily replaces the existing grille.

Bed-Mounted Bicycle Carrier This is the upright bike carrier that sets the standard for bike-carrying flexibility and ease of use. It accommodates bike frames up to 31/8" in diameter. Requires GearOn Cross Rails. Non-GM warranty. Warranty by Thule.®1

Assist Steps Stylish steps with textured step pads make it easier to get into and out of your Canyon. They're available in 3" round step bars in black finish or 5" rectangular, with either chrome or black powder-coat finish. Both finishes add great style and excellent corrosion protection.

GearOn Packages Canyon is all about helping carry more of your gear with you, so GearOn combines individual accessories into comprehensive packages. For enhanced cargo versatility, the new GearOn Rack System features interchangeable parts to meet your lifestyle and work needs. Your dealer can provide the specifics for the following packages:

GearOn Divider Package—Cargo tie-down rings and a bed cargo divider allow you to divide gear into compartments.

GearOn Bar Package—Cargo tie-down rings and tiered storage cross rails help you secure cargo of varying shapes and sizes.

Bedliner Protect the bed of your Canyon with this durable bedliner. It's fully ribbed, with a skid-resistant floor to help minimize load shifting. Black with GMC logo.

Non-GM warranty. Thule® provides a 3-year/36,000-mile manufacturer's warranty. For details on the warranty provided by Thule,® please call [800] 238-2388. ²Cargo and load capacity limited by weight and distribution. ³Use only GM-approved tire and wheel combinations. Unapproved combinations may change the vehicle's performance characteristics. For approved tire and wheel combinations and other important information, go to gmcaccessories.com or see your dealer for details.



Premium Floor Liners Canyon's floor liners take all-weather floor mat coverage further with raised edges to protect floor and trim contours (shown above). The rear liners feature an easy-to-install and -remove two-piece design.

Toolbox Canyon's hardworking toolbox can handle up to 250 lbs of storage.² It mounts securely to the bed of your Canyon without drilling. It features a removable sliding tray and an integrated handle that make it easy to remove and carry.

Hood Protector Canyon's custom-designed and -molded hood protector deflects road debris while helping to shield the hood of your Canyon. It provides a precise fit by following the contour of the hood.

Tonneau Cover The soft folding tonneau cover is constructed of durable, lightweight black-grained vinyl to help protect truck bed cargo from the elements. The tri-folding design allows for guick and easy installation and removal.

Wheels³ Personalize your Canyon with 18" or 20" wheels. Stand out from the crowd with accessory wheels (shown on page 40) designed, engineered, tested and approved by GMC Accessories. The wheels feature a brilliant, durable finish with GMC logo center caps.


Polished Exhaust Tip Add a sporty appearance to your Canyon with a dual-walled, angle-cut exhaust tip. Available for gas-engine models only.

Bed Mat Reduce cargo shifting with this easy-to-install, nonskid, nylon-reinforced rubber bed mat designed to fit the contours of your Canyon. Fully ribbed construction helps protect your cargo and the truck bed and simplifies cleaning. Withstands extreme temperatures. Tailgate liner available separately.

INTERIOR COLORS/ SEATING SURFACES INSTRUMENT PANEL ACCENTS DOOR AND CONSOLE ACCENTS LEATHER APPOINTMENTS VINYL CLOTH Axiom Aluminum Burnished Aluminum Off-Road Carbon Accent Smoked Mahogany Hanon Oak Wood Tone Jet Black/Dark Ash Vinyl Jet Black/Dark Ash Cloth Jet Black/Jet Black Cloth Cocoa/Dune Cloth Jet Black/Jet Black Cloth Jet Black/Jet Black Leather- Jet Black/Jet Black Leather- Cocoa/Dune Jet Black/Jet Black Perforated Appointed with Spice Red Appointed Wood Tone with Spice Red Accents Leather-Appointed Leather-Appointed Accents MODELS CANYON -SLE ALL TERRAIN • --_ -SLT --DENALI

EXTERIOR COLORS See your GMC dealer for more exterior color details.

KEY ● STANDARD ○ AVAILABLE - NOT AVAILABLE



Not available on SL trim. Not available with All Terrain or Denali. Additional charge, premium paint. Not available on Canyon trim. Available on Denali models only.

Summit White

PROFESSIONAL GRADE FROM THE GROUND UP

Building the 2018 Canyon means precisely engineering every inch of it from the ground up—including its wheels. That's why you'll find GMC wheels in a range of styles. See your dealer for more wheel availability details.

16" Ultra-Silver Metallic (RS1) Standard on SL and Canyon



17" Blade Silver Metallic Cast Aluminum (Q5W) Standard on SLE



17" Dark Argent Metallic Cast Aluminum (R1U) Included and only available on All Terrain









20" Ultra-Bright Machined Aluminum With Painted Accents (RQ9) Standard on Denali

18" Polished Cast Aluminum (RT5) Standard on SLT





20" Low-Gloss-Black Aluminum (RZO) Accessory Wheel.¹ Available on Denali models only.

¹Use only GM-approved tire and wheel combinations. Unapproved combinations may change the vehicle's performance characteristics. For approved tire and wheel combinations and other important information, go to gmcaccessories.com or see your dealer for details.

CANYON SPECIFICATIONS

GVWR⁵ (Gross Vehicle Weight Rating, lbs)

KEY ● STANDARD ○ AVAILABLE - NOT AVAILABLE

5,400-5,700

5,500-5,800

6,000

Extended Cab (Gas)

Crew Cab (Gas)

Crew Cab (Diesel)

SPECIFICATIONS											
ENGINES	2.5L I-4 VVT [DI (LCV)	3.6L V-6 VV	/T DI (LGZ)		DURAMAX 2.8L	I-4 TURBO DIESEL (LWN)				
FUEL TYPE	Gasoline		Gasoline			Diesel (B20 biodiesel capable)					
CAPACITY	2.5 liters (150 d	cu. in.)	3.6 liters (21	7 cu. in.)		2.8 liters (168 cu. in.)					
SAE NET HORSEPOWER @ RPM	200@6,300		308@6,800			181@3,400					
SAE NET TORQUE @ RPM (LB-FT)	191@4,400		275@4,000			369@2,000					
ENGINE/MODEL AVAILABILITY Extended Cab, 2WD	•		O(Not avai	lable on SL trim)		_	_				
Extended Cab, 4WD	•		0			_					
Crew Cab, Short Box 2WD	•		0			0					
Crew Cab, Short Box 4WD	_		•			0					
Crew Cab, Long Box 2WD	_		•			0					
Crew Cab, Long Box 4WD	_		•			0					
	Electronically o	controlled 6-speed automatic transmissic controlled 6-speed automatic transmissic controlled 8-speed automatic transmissic	n with overdrive, electr	ronic engine grade br	aking and Tow/Haul mod		nodels				
TRAILERING AND PAYLOAD											
CAB TYPE	EXTENDED CA	AВ	CREW CAB,	CREW CAB, SHORT BOX		CREW CAB, LON	IG BOX				
Engine	2.5L I-4	0 (1) ((
Engine	2.5L I-4	3.6L V-6	2.5L I-4	3.6L V-6	2.8L I-4 (Diesel)	3.6L V-6	2.8L I-4 (Diesel)				
Maximum Payload¹ (lbs) (2WD/4WD)	1,463/1,428	3.6L V-6 1,599/1,559	2.5L I-4 1,471/—	3.6L V-6 1,605/1,528	2.8L I-4 (Diesel) 1,499/1,464	3.6L V-6 1,555/1,459	2.8L I-4 (Diesel) 1,455/1,389				
					. , ,		· '				
Maximum Payload¹ (lbs) (2WD/4WD)	1,463/1,428	1,599/1,559	1,471/—	1,605/1,528	1,499/1,464	1,555/1,459	1,455/1,389				
Maximum Payload¹ (lbs) (2WD/4WD) Axle Ratio (2WD/4WD) Maximum Trailer Weight² (lbs) (2WD/4WD)	1,463/1,428 4.10/4.10	1,599/1,559 3.42/3.42	1,471/— 4.10/—	1,605/1,528 3.42/3.42	1,499/1,464 3.42/3.42	1,555/1,459 3.42/3.42	1,455/1,389 3.42/3.42				
Maximum Payload¹ (lbs) (2WD/4WD) Axle Ratio (2WD/4WD) Maximum Trailer Weight² (lbs) (2WD/4WD) DIMENSIONS	1,463/1,428 4.10/4.10	1,599/1,559 3.42/3.42 7,000 ³ /7,000 ³	1,471/— 4.10/—	1,605/1,528 3.42/3.42 7,000 ³ /7,000 ³	1,499/1,464 3.42/3.42	1,555/1,459 3.42/3.42	1,455/1,389 3,42/3,42 7,700 ³ /7,550 ³				
Maximum Payload¹ (lbs) (2WD/4WD) Axle Ratio (2WD/4WD) Maximum Trailer Weight² (lbs) (2WD/4WD) DIMENSIONS CARGO DIMENSIONS	1,463/1,428 4.10/4.10 3,500/3,500	1,599/1,559 3.42/3.42 7,000 ³ /7,000 ³	1,471/— 4.10/— 3,500/—	1,605/1,528 3.42/3.42 7,000 ³ /7,000 ³	1,499/1,464 3.42/3.42	1,555/1,459 3.42/3.42 7,000 ³ /7,000 ³	1,455/1,389 3,42/3,42 7,700 ³ /7,550 ³				
Maximum Payload¹ (lbs) (2WD/4WD) Axle Ratio (2WD/4WD)	1,463/1,428 4.10/4.10 3,500/3,500	1,599/1,559 3.42/3.42 7,000 ³ /7,000 ³	1,471/— 4.10/— 3,500/— CREW CAB,	1,605/1,528 3.42/3.42 7,000 ³ /7,000 ³	1,499/1,464 3.42/3.42	1,555/1,459 3.42/3.42 7,000 ³ /7,000 ³ CREW CAB, LON	1,455/1,389 3,42/3,42 7,700 ³ /7,550 ³				
Maximum Payload¹ (lbs) (2WD/4WD) Axle Ratio (2WD/4WD) Maximum Trailer Weight² (lbs) (2WD/4WD) DIMENSIONS CARGO DIMENSIONS Cargo Volume (cu. ft.)⁴ Inside Width Between Wheelhousing (in.)	1,463/1,428 4.10/4.10 3,500/3,500 EXTENDED CA	1,599/1,559 3.42/3.42 7,000 ³ /7,000 ³	1,471/- 4.10/- 3,500/- CREW CAB, 41.3	1,605/1,528 3.42/3.42 7,000 ³ /7,000 ³	1,499/1,464 3.42/3.42	1,555/1,459 3.42/3.42 7,000 ³ /7,000 ³ CREW CAB, LON	1,455/1,389 3,42/3,42 7,700 ³ /7,550 ³				
Maximum Payload¹ (lbs) (2WD/4WD) Axle Ratio (2WD/4WD) Maximum Trailer Weight² (lbs) (2WD/4WD) DIMENSIONS CARGO DIMENSIONS Cargo Volume (cu. ft.)⁴ Inside Width Between Wheelhousing (in.) Box Length at Floor (in.)	1,463/1,428 4.10/4.10 3,500/3,500 EXTENDED CA 49.9 44.4	1,599/1,559 3.42/3.42 7,000 ³ /7,000 ³	1,471/— 4.10/— 3,500/— CREW CAB, 41.3 44.4 61.7	1,605/1,528 3.42/3.42 7,000 ³ /7,000 ³	1,499/1,464 3.42/3.42	1,555/1,459 3.42/3.42 7,000 ³ /7,000 ³ CREW CAB, LON 49.9 44.4	1,455/1,389 3.42/3.42 7,700 ³ /7,550 ³				
Maximum Payload¹ (lbs) (2WD/4WD) Axle Ratio (2WD/4WD) Maximum Trailer Weight² (lbs) (2WD/4WD) DIMENSIONS CARGO DIMENSIONS Cargo Volume (cu. ft.)⁴ Inside Width Between Wheelhousing (in.) Box Length at Floor (in.) EXTERIOR DIMENSIONS	1,463/1,428 4.10/4.10 3,500/3,500 EXTENDED CA 49.9 44.4 74.0	1,599/1,559 3.42/3.42 7,000 ³ /7,000 ³	1,471/— 4.10/— 3,500/— CREW CAB, 41.3 44.4 61.7	1,605/1,528 3.42/3.42 7,000 ³ /7,000 ³ SHORT BOX	1,499/1,464 3.42/3.42	1,555/1,459 3.42/3.42 7,000 ³ /7,000 ³ CREW CAB, LON 49.9 44.4 74.0	1,455/1,389 3.42/3.42 7,700 ³ /7,550 ³				
Maximum Payload¹ (lbs) (2WD/4WD) Axle Ratio (2WD/4WD) Maximum Trailer Weight² (lbs) (2WD/4WD) DIMENSIONS CARGO DIMENSIONS Cargo Volume (cu. ft.)⁴ nside Width Between Wheelhousing (in.) Box Length at Floor (in.) EXTERIOR DIMENSIONS Height (in.)	1,463/1,428 4.10/4.10 3,500/3,500 EXTENDED CA 49.9 44.4 74.0 EXTENDED CA	1,599/1,559 3.42/3.42 7,000 ³ /7,000 ³	1,471/— 4.10/— 3,500/— CREW CAB, 41.3 44.4 61.7 CREW CAB,	1,605/1,528 3.42/3.42 7,000 ³ /7,000 ³ SHORT BOX	1,499/1,464 3.42/3.42	1,555/1,459 3.42/3.42 7,000 ³ /7,000 ³ CREW CAB, LON 49.9 44.4 74.0 CREW CAB, LON	1,455/1,389 3.42/3.42 7,700 ³ /7,550 ³				
Maximum Payload¹ (lbs) (2WD/4WD) Axle Ratio (2WD/4WD) Maximum Trailer Weight² (lbs) (2WD/4WD) DIMENSIONS CARGO DIMENSIONS Cargo Volume (cu. ft.)⁴ Inside Width Between Wheelhousing (in.) Box Length at Floor (in.) EXTERIOR DIMENSIONS Height (in.) Overall Length (in.)	1,463/1,428 4.10/4.10 3,500/3,500 EXTENDED CA 49.9 44.4 74.0 EXTENDED CA 70.4	1,599/1,559 3.42/3.42 7,000 ³ /7,000 ³	1,471/— 4.10/— 3,500/— CREW CAB, 41.3 44.4 61.7 CREW CAB, 70.7	1,605/1,528 3.42/3.42 7,000 ³ /7,000 ³ SHORT BOX	1,499/1,464 3.42/3.42	1,555/1,459 3.42/3.42 7,000 ³ /7,000 ³ CREW CAB, LON 49.9 44.4 74.0 CREW CAB, LON 70.6	1,455/1,389 3.42/3.42 7,700 ³ /7,550 ³				
Maximum Payload¹ (lbs) (2WD/4WD) Axle Ratio (2WD/4WD) Maximum Trailer Weight² (lbs) (2WD/4WD) DIMENSIONS CARGO DIMENSIONS Cargo Volume (cu. ft.)⁴ nside Width Between Wheelhousing (in.) Box Length at Floor (in.) EXTERIOR DIMENSIONS Height (in.) Overall Length (in.) Body Width (in.)	1,463/1,428 4.10/4.10 3,500/3,500 EXTENDED CA 49.9 44.4 74.0 EXTENDED CA 70.4 212.4	1,599/1,559 3.42/3.42 7,000 ³ /7,000 ³	1,471/— 4.10/— 3,500/— CREW CAB, 41.3 44.4 61.7 CREW CAB, 70.7 212.4	1,605/1,528 3.42/3.42 7,000 ³ /7,000 ³ SHORT BOX	1,499/1,464 3.42/3.42	1,555/1,459 3.42/3.42 7,000 ³ /7,000 ³ CREW CAB, LON 49.9 44.4 74.0 CREW CAB, LON 70.6 224.6	1,455/1,389 3.42/3.42 7,700 ³ /7,550 ³				
Maximum Payload¹ (lbs) (2WD/4WD) Axle Ratio (2WD/4WD) Maximum Trailer Weight² (lbs) (2WD/4WD) DIMENSIONS CARGO DIMENSIONS Cargo Volume (cu. ft.)⁴ Inside Width Between Wheelhousing (in.) Box Length at Floor (in.) EXTERIOR DIMENSIONS Height (in.) Overall Length (in.) Body Width (in.) Wheelbase (in.)	1,463/1,428 4.10/4.10 3,500/3,500 EXTENDED CA 49.9 44.4 74.0 EXTENDED CA 70.4 212.4 74.3	1,599/1,559 3.42/3.42 7,000 ³ /7,000 ³	1,471/— 4.10/— 3,500/— CREW CAB, 41.3 44.4 61.7 CREW CAB, 70.7 212.4 74.3	1,605/1,528 3.42/3.42 7,000 ³ /7,000 ³ SHORT BOX	1,499/1,464 3.42/3.42	1,555/1,459 3.42/3.42 7,000 ³ /7,000 ³ CREW CAB, LON 49.9 44.4 74.0 CREW CAB, LON 70.6 224.6 74.3	1,455/1,389 3.42/3.42 7,700 ³ /7,550 ³				
Maximum Payload¹ (lbs) (2WD/4WD) Axle Ratio (2WD/4WD) Maximum Trailer Weight² (lbs) (2WD/4WD) DIMENSIONS CARGO DIMENSIONS Cargo Volume (cu. ft.)⁴	1,463/1,428 4.10/4.10 3,500/3,500 EXTENDED CA 49.9 44.4 74.0 EXTENDED CA 70.4 212.4 74.3	1,599/1,559 3.42/3.42 7,000 ³ /7,000 ³	1,471/— 4.10/— 3,500/— CREW CAB, 41.3 44.4 61.7 CREW CAB, 70.7 212.4 74.3	1,605/1,528 3.42/3.42 7,000 ³ /7,000 ³ SHORT BOX	1,499/1,464 3.42/3.42	1,555/1,459 3.42/3.42 7,000 ³ /7,000 ³ CREW CAB, LON 49.9 44.4 74.0 CREW CAB, LON 70.6 224.6 74.3	1,455/1,389 3.42/3.42 7,700 ³ /7,550 ³				
Maximum Payload¹ (lbs) (2WD/4WD) Axle Ratio (2WD/4WD) Maximum Trailer Weight² (lbs) (2WD/4WD) DIMENSIONS CARGO DIMENSIONS Cargo Volume (cu. ft.)⁴ Inside Width Between Wheelhousing (in.) Box Length at Floor (in.) EXTERIOR DIMENSIONS Height (in.) Overall Length (in.) Body Width (in.) Wheelbase (in.)	1,463/1,428 4.10/4.10 3,500/3,500 EXTENDED CA 49.9 44.4 74.0 EXTENDED CA 70.4 212.4 74.3 128.3	1,599/1,559 3.42/3.42 7,000 ³ /7,000 ³	1,471/— 4.10/— 3,500/— CREW CAB, 41.3 44.4 61.7 CREW CAB, 70.7 212.4 74.3 128.3	1,605/1,528 3.42/3.42 7,000 ³ /7,000 ³ SHORT BOX	1,499/1,464 3.42/3.42 7,700 ³ /7,600 ³	1,555/1,459 3.42/3.42 7,000 ³ /7,000 ³ CREW CAB, LON 49.9 44.4 74.0 CREW CAB, LON 70.6 224.6 74.3	1,455/1,389 3.42/3.42 7,700 ³ /7,550 ³				
Maximum Payload¹ (lbs) (2WD/4WD) Axle Ratio (2WD/4WD) Maximum Trailer Weight² (lbs) (2WD/4WD) DIMENSIONS CARGO DIMENSIONS Cargo Volume (cu. ft.)⁴ Inside Width Between Wheelhousing (in.) Box Length at Floor (in.) EXTERIOR DIMENSIONS Height (in.) Overall Length (in.) Body Width (in.) Wheelbase (in.) STANDARD TECHNICAL DATA DRIVE TYPE	1,463/1,428 4.10/4.10 3,500/3,500 EXTENDED CA 49.9 44.4 74.0 EXTENDED CA 70.4 212.4 74.3 128.3 2WD Front disc/rea	1,599/1,559 3.42/3.42 7,000³/7,000³ AB	1,471/— 4.10/— 3,500/— CREW CAB, 41.3 44.4 61.7 CREW CAB, 70.7 212.4 74.3 128.3 4WD Front disc/r	1,605/1,528 3.42/3.42 7,000³/7,000³ SHORT BOX	1,499/1,464 3.42/3.42 7,700 ³ /7,600 ³	1,555/1,459 3.42/3.42 7,000 ³ /7,000 ³ CREW CAB, LON 49.9 44.4 74.0 CREW CAB, LON 70.6 224.6 74.3	1,455/1,389 3.42/3.42 7,700 ³ /7,550 ³				

These maximum payload ratings are intended for comparison purposes only. Before you buy a vehicle or use it to haul people or carefully review the vehicle loading section of the Owner's Manual and check the carrying capacity of your specific vehicle on the label on the inside of the driver's door jamb. ²Before you buy a vehicle or use it for trailering, carefully review the trailering section of the Owner's Manual. The weight of passengers, cargo and options or accessories may reduce the amount you can tow. ³Requires Trailering Package. ⁴Cargo and load capacity limited by weight and distribution. 5When properly equipped; includes weight of vehicle, passengers, cargo and equipment.

5,600-5,900

6.000

6,200

P. 41 | SELECTION | SPECIFICATIONS

TRIM LEVELS	SL	CANYON	SLE	ALL TER	SLT	DENALI
CONFIGURATIONS						
EXTENDED CAB, 2WD	•	0	0	-	-	-
EXTENDED CAB, 4WD	-	0	0	0	-	-
CREW CAB, SHORT BOX 2WD	-	0	0	-	0	0
CREW CAB, SHORT BOX 4WD	-	-	0	0	0	0
CREW CAB, LONG BOX 2WD	-	0	0	-	0	0
CREW CAB, LONG BOX 4WD	-	-	0	0	0	0
MECHANICAL						
BRAKES 4-wheel antilock, 4-wheel disc with Duralife rotors	•	•	•	•	•	•
CAPLESS FUEL FILL Not available with Duramax Diesel	•	•	•	•	•	•
EATON® HEAVY-DUTY AUTOMATIC LOCKING REAR DIFFERENTIAL On Canyon 2WD models, not available with 6-speed manual transmission. On 2WD SLE models, requires Trailering Package when Duramax 2.8L Turbo Diesel engine is ordered. Included on 4WD Crew Cab SLE models.	-	0	0	•	•	•
ENGINE 2.5L I-4, DI, DOHC, VVT. Not available on Crew Cab Long Box or 4WD Crew Cab configurations.	•	•	•	-	-	-
Duramax 2.8L Turbo Diesel, DI, I-4. Not available on Extended Cab configurations. On SLE models, requires SLE Convenience Package, Trailering Package and Driver Alert Package. On All Terrain, requires Trailering Package. On SLT and Denali models, requires Trailering Package and Driver Alert Package.	-	-	0	0	0	0
3.6L direct-injection V-6 VVT with Active Fuel Management. Standard on all Crew Cab Long Box models and 4WD Crew Cab SLE configurations.	-	0	0	•	•	•
ENGINE BLOCK HEATER	0	0	0	0	0	0
EXHAUST BRAKE, SWITCH-ACTIVATED Included and only available with Duramax 2.8L Turbo Diesel engine	-	-	0	0	0	0
HILL DESCENT CONTROL	-	-	-	•	-	-
INTEGRATED TRAILER BRAKE CONTROLLER Requires available 3.6L V-6 and Trailering Package. Included with available Duramax 2.8L Turbo Diesel engine.	-	0	0	0	0	0
STABILITRAK Stability control system. Includes Trailer Sway Control.	•	•	•	•	•	•
OFF-ROAD SUSPENSION PACKAGE	-	-	-	•	-	-
TOW/HAUL MODE Includes Active Tow System with grid lines. Included and only available with Duramax 2.8L Turbo Diesel or 3.6L V-6 engines. Standard on all Crew Cab Long Box models and 4WD Crew Cab SLE configurations.	-	0	0	•	•	•
TRACTION CONTROL Electronic	•	•	•	•	•	•
TRAILERING PACKAGE Includes trailer hitch and 7-pin and 4-pin connector. On Canyon models, requires automatic locking rear differential. On SLE models, requires 3.6L V-6 engine or Duramax 2.8L Turbo Diesel engine and automatic locking rear differential. On All Terrain and SLT models, requires 3.6L V-6 engine or Duramax 2.8L Turbo Diesel engine. See your dealer for more availability details.	_	0	0	0	0	•
TRANSFER CASE Electric, 2-speed AutoTrac (standard on 4WD models)	-	0	0	•	0	0
TRANSFER CASE SHIELD	-	-	-	•	-	-
TRANSMISSION 6-speed manual. Standard on SL and Canyon Extended Cab 2WD models only. On Canyon Extended Cab 2WD model, requires 2.5L I-4 engine.	•	•	-	-	-	-
6-speed automatic, electronically controlled with overdrive. Includes Cruise Grade Braking and Powertrain Grade Braking. Standard on Canyon 2WD Crew Cab models and Canyon 4WD models with 2.5L I-4 engine. Included with Duramax 2.8L Turbo Diesel engine.	-	0	•	0	0	0
8-speed automatic, electronically controlled with overdrive. Includes Cruise Grade Braking and Powertrain Grade Braking. Included with 3.6L V-6 engine only on Canyon and SLE trims. Standard on all Crew Cab Long Box models and 4WD Crew Cab SLE configurations.	-	0	0	•	•	•

TRIVI FUEL O	_	CANYON	SLE	ALL TERRAI	SLT	DENALI
INSTRUMENTATION AND CONTROLS	<u>co</u>	0	co	⋖	S	_
	_	0	•	•	•	•
CRUISE CONTROL Electronic, automatic. On Canyon models, included and only available with Canyon Convenience Package.		_				
DEFOGGER Rear-window electric. On Canyon models, included and only available with Canyon Convenience Package.	_	O	•	•	•	•
DRIVER INFORMATION CENTER With monochromatic display. Provides warning messages, odometer, trip odometer and basic vehicle information.	•	•	-	-	-	-
With multicolor display. Includes driver personalization, warning messages, odometer, trip odometer and vehicle information.	-	-	•	•	•	•
STEERING COLUMN Manual tilt and telescopic. Tilt only on SL and Canyon trims.	•	•	•	•	•	•
STEERING WHEEL Leather-wrapped with mounted audio controls	-	-	•	•	•	-
Heated, leather-wrapped with mounted audio controls	-	-	-	-	-	•
TEEN DRIVER A configurable feature that lets you activate customizable vehicle settings associated with a key fob, to help encourage better driving behavior. It can limit certain vehicle features, and it automatically turns on certain available safety systems in the vehicle. An in-vehicle report card gives you information on your teen's driving habits and helps you to continue to coach your new driver.	•	•	•	•	•	•
SEATING						
SEATS Vinyl front buckets	•	0	-	-	-	-
Cloth front buckets	-	•	•	•	-	-
Leather-appointed front buckets	-	-	-	0	•	-
Perforated leather-appointed front bucket seats	-	-	-	-	-	•
Driver and passenger-side, forward-facing, flat-folding rear seats. Includes under-seat storage. Extended Cab models only. Not available on SL Extended Cab model.	-	•	•	•	-	-
Rear folding split bench. Crew Cab models only. Includes under-seat storage.	-	•	•	•	•	•
Driver 4-way power seat adjuster with manual recline and front-passenger 2-way manual, fore/aft with manual recline	•	•	•	-	-	-
Driver 4-way power seat adjuster with front-passenger 4-way power seat adjuster and power driver and front-passenger lumbar control	-	-	-	•	•	•
Heated driver and front-passenger seats. On SLE models, includes power driver lumbar control, power front-passenger lumbar control and 4-way power front-passenger seat adjuster.	-	-	0	•	•	-
Heated and ventilated driver and front-passenger seats	-	-	-	-	-	•
INTERIOR DETAILS						
CLIMATE CONTROL Single-zone manual climate control	•	•	•	_	_	_
Single-zone automatic climate control. On SLE models, included and only available with SLE Convenience Package.	-	-	0	•	•	•
CONSOLE Overhead	_	_	•	•	•	•
Floor, includes front compartment	•	•	•	•	•	•
FLOOR COVERING Color-keyed carpeting	_	•	•	•	•	•
Full-length vinyl. On Canyon trim, removes color-keyed carpeted floor mats.	•	0	_	_	_	_
Color-keyed carpeted first- and second-row floor mats. Includes Denali logo on first row with Denali models.	-	•	•	•	•	•
HANDLES Door release, Jet Black	•	•	_	_	_	_
Chrome	_	_	•	•	•	•
MIRROR Inside rearview auto-dimming	_	_	•	•	•	•
REMOTE KEYLESS ENTRY On Canyon models, included and only available with Canyon Convenience Package	-	0	•	•	•	•
REMOTE VEHICLE START SYSTEM On SLE models, included and only available with SLE Convenience Package	-	-	0	•	•	•
WINDOWS Power with driver express-up and -down	•	•	•	•	•	•
Rear sliding window. On SLE models, included and only available with SLE Convenience Package.	-	_	0	•	•	•
WIRELESS CHARGING MAT¹ Not compatible with all phones	-	-	-	-	-	•

TRIM LEVELS	SL	CANYON	SLE	ALL TER	SLT	DENALI
OPTION PACKAGES	0,			_	0,	<u> </u>
CANYON CONVENIENCE PACKAGE Includes remote keyless entry, cruise control, rear-window defogger, theft-deterrent system and EZ-Lift and Lower Tailgate	-	0	-	-	-	-
SLE CONVENIENCE PACKAGE Includes single-zone automatic climate control, rear sliding window and remote vehicle start system	-	-	0	-	-	-
DRIVER ALERT PACKAGE Includes Forward Collision Alert and Lane Departure Warning. On SLE models, requires SLE Convenience Package.	-	-	0	-	0	•
ALL TERRAIN X PACKAGE Includes black 3" round step bars, all-weather floor liners, spray-on bedliner and 17" Goodyear® Wrangler DuraTrac® all-terrain tires. Requires 3.6L V-6 engine or 2.8L Duramax Turbo Diesel engine.	-	-	-	0	-	-
NIGHTFALL EDITION Includes polished exhaust tip, body-color grille, 18" Satin Graphite painted aluminum wheels, Blackout Exterior Trim Package, spray-on bedliner and Black body-color rear bumper. Requires Crew Cab model, Onyx Black exterior paint and SLE Convenience Package.	-	-	0	-	-	-
ENTERTAINMENT/COMMUNICATION/NAVIGATION						_
7" DIAGONAL COLOR TOUCH-SCREEN WITH GMC INFOTAINMENT SYSTEM ² Includes AM/FM, USB ports, ³ auxiliary jack, Bluetooth ⁸⁴ streaming audio for music and select phones, hands-free smartphone integration and voice-activated technology for radio and phone	•	•	-	-	-	-
8" DIAGONAL COLOR TOUCH-SCREEN WITH GMC INFOTAINMENT SYSTEM ² Includes AM/FM/ SIriusXM ⁵ (with 3-month trial) with USB ³ port, auxiliary jack, functionality through voice command, Bluetooth ⁴ streaming audio for music and most phones, hands-free smartphone integration and voice-activated technology for radio and phone	-	-	•	•	•	-
8" DIAGONAL COLOR TOUCH-SCREEN NAVIGATION® WITH GMC INFOTAINMENT SYSTEM2 Includes AM/FM/SiriusXM® (with 3-month trial) with USB3 port, auxiliary jack, functionality through voice command, Bluetooth® streaming audio for music and most phones, hands-free smartphone integration and voice-activated technology for radio and phone. On All Terrain and SLT models, requires Bose® premium 7-speaker system.	-	-	-	0	0	•
6-speaker system	•	•	•	•	•	-
Bose premium 7-speaker system on All Terrain and SLT models. Requires 8" diagonal color touch-screen Navigation ⁶ with GMC Infotainment System. ²	-	-	-	0	0	•
AUDIO SYSTEM USB ³ PORT	•	•	•	•	•	•
Audio system USB³ port located inside center console	-	-	•	•	•	•
USB3 CHARGING PORTS 2 located on rear of center console	-	-	•	•	•	•
4G ⁷ WI-FI® HOTSPOT CAPABILITY See your dealer for more details	-	0	•	•	•	•
SIRIUSXM SATELLITE RADIO ⁵ Includes 3 trial months of service	-	-	•	•	•	•

RIM LEVELS	SL	CANYON	SLE	ALL TER	SLT	DENALI
EXTERIOR STYLING AND FUNCTIONALITY						
" CHROME RECTANGULAR ASSIST STEPS	-	-	-	-	-	•
BUMPER Rear chrome with integrated corner steps	•	•	•	-	•	-
Rear body-color with integrated corner steps. On SLE models, included and only available with Nightfall Edition.	-	-	0	•	-	•
DOOR HANDLES Black	•	•	-	-	-	-
Body-color	-	-	•	•	-	-
Chrome	-	-	-	-	•	•
FOG LAMPS Front	-	-	•	•	•	•
HEADLAMPS Projector-type with signature lighting	•	•	•	•	•	•
LIGHTING Overhead cargo box	•	•	•	•	•	•
Jnder-rail LED cargo box	-	-	-	-	-	•
EXTERIOR MIRRORS Outside remote with manual-folding, black	•	•	-	-	-	-
Heated, power-adjustable, body-color, manual-folding with driver-side spotter mirror	-	-	•	•	-	-
Heated, power-adjustable, chrome, manual-folding with driver-side spotter mirror	-	-	-	-	•	•
MOLDINGS Black beltline	•	•	-	-	-	-
Chrome beltline	-	-	•	•	•	•
POLISHED EXHAUST TIP Dealer-installed. On SLE, included with available Nightfall Edition. Not available with Duramax 2.8L Turbo Diesel.	-	0	0	0	0	•
RECOVERY HOOKS Front. Standard on 4WD models only.	-	0	0	•	0	•
SPRAY-ON BEDLINER Black with GMC logo or Denali logo. On SLE, included with Nightfall Edition. On All Terrain, included with All Terrain X Package.	-	0	0	0	0	•
FAILGATE EZ-Lift and Lower Tailgate. On Canyon models, included and only available with Canyon Convenience Package.	-	0	•	•	•	•
ocking feature	•	•	•	•	•	•
SAFETY AND SECURITY						
AIR BAGS® Dual-stage frontal and front-seat-mounted side-impact for driver and front passenger, nead-curtain for front and rear outboard seating positions and front Passenger Sensing System	•	•	•	•	•	•
FORWARD COLLISION ALERT AND LANE DEPARTURE WARNING Included and only available with Driver Alert Package	n –	-	0	-	0	•
DAYTIME RUNNING LAMPS With automatic lamp control	•	•	•	•	•	•
REAR VISION CAMERA SYSTEM With dynamic grid lines	•	•	•	•	•	•
THEFT-DETERRENT SYSTEM Immobilization	•	•	•	•	•	•

THEFT-DETERRENT SYSTEM Unauthorized entry. On Canyon models, included and only available

TIRE PRESSURE MONITORING SYSTEM Does not monitor spare tire

_ 0 • • • •

.

KEY • STANDARD O AVAILABLE - NOT AVAILABLE

The system wirelessly charges one PMA- or Qi-compatible mobile devices. Some devices require an adapter or back cover. To check for phone or other device compatibility, visit my.gmc.com/learn for details.

Not compatible with all devices.
Go to my.gmc.com/learn to find out which phones are compatible with the vehicle.

Flyou decide to continue service after your trial, the subscription plan you choose will automated at then-current rates. Fees and taxes apply. To cancel, you must call SiriusXM at 1-866-635-2349. See SiriusXM Customer Agreement for coverage available in the United States, Puerto Rico and Canada.
Requires a compatible with the Vehicle.

Requires a compatible with the United States, Puerto Rico and Canada.
Requires a compatible mobile device, active OnStar service and data plan. 4G service available in select markets. Visit onstar.com for coverage map, details and system limitations. Data plan provided by ATGT.

ANOTE ON CHILLD SAFETY. Always use safety belts and the correct child restraint for your child's age and size, even with air bags. Even in vehicles equipped with the Passenger Sensing System, children are safer when properly secured in a rear seat in the appropriate infant, child or booster seat. Never place a rear-facing infant restraint in the front seat of any vehicle equipped with an active frontal air bags. See your Owner's Manual and child safety seat instructions for more safety information.

with Canyon Convenience Package.

WIRELESS CHARGING MAT¹ Not compatible with all phones - - - - - - •

P. 43 | SELECTION | SPECIFICATIONS

PEACE OF MIND

Pro Grade Protection is standard on every 2018 Canyon. From maintenance to protecting your entire vehicle, you can drive with confidence.

INCLUDES 2 MAINTENANCE VISITS DURING THE FIRST 2 YEARS/24,000 MILES¹


3-YEAR/36,000-MILE BUMPER-TO-BUMPER LIMITED WARRANTY²

5-YEAR/60,000-MILE POWERTRAIN LIMITED WARRANTY²

5-YEAR/60,000-MILE ROADSIDE ASSISTANCE/COURTESY TRANSPORTATION²







WE'RE AS CLOSE AS THE BLUE BUTTON

Connect to a specially trained OnStar¹ Advisor just by pushing the blue OnStar button in your Canyon.

Emergency: Help When It Matters Most. OnStar protects you and your passengers in the event of an emergency with the right help, right when you need it.

Automatic Crash Response. Using built-in sensors, Automatic Crash Response can connect you to an OnStar Advisor immediately after a crash to help get you the care you need even if you can't ask for it. Using Injury Severity Prediction technology, professionally trained Advisors can notify first responders about the likelihood of serious injury so they can provide the right help, right away. You can feel confident knowing you have a team, 24/7, to get you the assistance you need.

Roadside Assistance.³ If you've got a flat tire or are low on gas, just push the blue OnStar button, and an Advisor will get things moving with Roadside Assistance. We can use GPS technology to pinpoint where you are and send a tow truck or whatever help you need. No matter how far you are from home, you're empowered with solutions that keep you moving.

Crisis Assist. During severe weather or a crisis, OnStar can provide critical guidance during your time of need. With Crisis Assist,² our Advisors provide a fast, knowledgeable resource for emergency assistance, special routing assistance and other services. We're a 24-hour connection and central point of contact for help when you need it most.

Security: Protection You Can Count On. Breathe easy knowing a comprehensive suite of Stolen Vehicle Assistance services is available to help protect your vehicle.

Stolen Vehicle Assistance.⁴ If your vehicle is stolen, you can be assured OnStar Advisors are ready to take action. Once you report your vehicle stolen, they can pinpoint its location, work with the police to quickly recover it, slow the vehicle if the conditions are safe to do so and even prevent it from restarting. And with Theft Alarm Notification,⁵ if your vehicle alarm sounds, we'll let you know via text, email and/or a phone call. One simple call puts a team into action to help recover your vehicle quickly and safely.

Visit onstar.com for coverage map, details and system limitations. Some service providers. Not all vehicles may transmit all crash data. Proadside Service provided by Allstate Roadside Services. Services vary by model and conditions. Visit onstar.com for vehicle availability, details and system limitations. Services vary by model and conditions. Visit onstar.com for vehicle availability, details and system limitations. Theft Alarm Notification features vary by vehicle. Requires factory-installed theft-deterrent system. Security or Guidance Plan or Stolen Vehicle Assistance Plan Add-On; and selection of notification communication preference(s). Vehicles must be locked electronically to arm the factory-installed theft-deterrent system. Messaging and data rates may apply.

CONVERSATION STARTER

At GMC, we'd like to start a dialogue with you so we can learn more about each other. Join the conversation and share your passion for all things Professional Grade.











IMPORTANT WORDS

PRO GRADE PROTECTION

mile Bumper-to-Bumper Limited Warranty² and 5-year/60,000-mile Powertrain Limited Warranty,² Roadside Assistance and Courtesy Transportation.

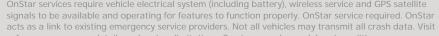
Starting with the owner orientation—and full tank of gas—you receive when you take possession of your Canyon, to the 24-Hour Roadside Assistance, Courtesy Transportation and Travel Benefits, you receive a portfolio of owner services, call 1-800-GMC-8782.

TRAVEL BENEFITS AND ROADSIDE ASSISTANCE Available around the clock: trip routing service, a program for reimbursement for trip interruption due to necessary warranty repairs, towing, flat tire change, jump-starts and more for 5 years or 60,000 miles (whichever comes first).

COURTESY TRANSPORTATION Available at participating dealers: shuttle service, reimbursement of certain public transportation or fuel expenses for overnight warranty repairs and courtesy rental for overnight work repairs. See your

GMC OWNER CENTER A complimentary, one-stop resource to enhance your GMC ownership experience. It's easy to sign up. Just go to gm.com/gmownercenter/gmc.

ONSTAR



SIRIUSXM SATELLITE RADIO

(SiriusXM)) SiriusXM Satellite Radio³ is standard on select Canyon models. It includes 3 trial months of channels from virtually every genre, artist-dedicated channels, live performances and more. Tune in to live play-byplay from the biggest sports, exclusive entertainment from top personalities, compelling talk, hilarious comedy, world-class news, local traffic and weather and family-friendly programming. Welcome to the world of satellite radio.

General Motors, its subsidiaries or suppliers to GM worldwide. We sometimes find it necessary to produce GMC

GMC CERTIFIED SERVICE

engineering excellence in Canyon, GM-trained technicians have the expertise to care for all of it.

ADDITIONAL NOTES

A NOTE ON CHILD SAFETY Always use safety belts and the correct child restraint for your child's age and size, even with air bags. Even in vehicles equipped with the Passenger Sensing System, children are safer when properly secured in a rear seat in the appropriate infant, child or booster seat. Never place a rear-facing infant restraint in the front seat

TRAILERING AND OFF-ROAD INFORMATION Please carefully review the Owner's Manual for important safety

FLEET ORDERS Some standard content may be deleted with fleet orders. See dealer for details.

ENGINES GMC products are equipped with engines produced by GM Powertrain or other suppliers to GM worldwide.

GMC.COM See more of Canyon on our website: gmc.com/canyon. More photos and information; hot links to related

BUYPOWFR CARD™ Now it's even easier to get into the GMC of your dreams. Every purchase gives you Earnings redeemable toward part or even all of a new GMC, Chevrolet, Buick or Cadillac. Every year, enjoy 5 percent Earnings on your first \$5,000 in purchases and 2 percent unlimited Earnings after that. No expiration on Earnings and no limit on

how much you can earn or redeem. Learn more at buypowercard.com/catalog. YOUR CARD IS THE KEY.TM

IMPORTANT WORDS ABOUT THIS CATALOG We have tried to make this catalog comprehensive and factual. We reserve the right, however, to make changes at any time, without notice, in prices, colors, materials, equipment, this catalog and other printed materials provided at the dealership or affixed to vehicles are approximates based upon design and engineering drawings and prototypes and laboratory tests. Your vehicle may differ due to variations in manufacture and equipment. Since some information may have been updated since the time of printing, please check with your GMC dealer for complete details. GMC reserves the right to lengthen or shorten the model year for any product for any reason, or to start and end model years at different times. All competitive claims are based on the latest information available at the time of printing and GM Midsize Truck segment.

AN IMPORTANT NOTE ABOUT ALTERATIONS AND WARRANTIES Installations or alterations to the original Limited Warranty. The special body company, assembler, equipment installer or upfitter is solely responsible for warranties on the body or equipment and any alterations (or any effect of the alterations) to any of the parts, components, systems or assemblies installed by GM. General Motors is not responsible for the safety or quality of design features, materials or workmanship of any alterations by such suppliers.

NEW-VEHICLE LIMITED WARRANTY All GMC Canyon models come with a fully transferable, no-deductible covered for 3 years or 36,000 miles (whichever comes first). Coverage includes tires and towing to your nearest GMC dealership. Repairs will be made to correct any vehicle defect and most warranty repairs will be made at no charge. In addition, rust-through corrosion will be covered for 6 years or 100,000 miles (whichever comes first). Canyon also comes with two maintenance visits within the first 2 years/24,000 miles (whichever comes first). See dealer for details.

ASSEMBLY GMC vehicles and their components are assembled or produced by different operating units of you ordered or, if there are changes, that they are acceptable to you.

GMMOBILITY.COM (1-800-323-9935) GM Mobility offers financial assistance for eligible adaptive equipment to

Maintenance visits must occur within 2 years or 24,000 miles of vehicle delivery, whichever comes first. Does not include air filters. See participating dealer siriusxm.com/travellink. Sirius, XM, SiriusXM and all related marks and logos are trademarks of SiriusXM Radio, Inc.

VISIT US AT GMC.COM