

AMBITION

It's an attitude true to Mitsubishi since our first car was manufactured a century ago. With 100 years of redefining the driving experience, our heritage has become our foundation as we look to tomorrow.

Like you, we're motivated by ambitious, uncompromising passion, which is exactly how the all-new Eclipse Cross came to be. Feel what it's like to blur the line between stimulating design and confidence-inspired driving. Blend sophistication with attitude. Balance vibrancy with defiance.

We are for the ambitious. The determined go-getters. The ones who seize opportunities that lead to long-lasting experiences. And methodically crafting cars in an unyielding chase of excellence is our way of showing it. Because to us, ambition has always been reserved for the driven.

DRIVE YOUR AMBITION









DESIGN

LOVE AT FIRST SIGHT

The sharply sculpted character line creates the appearance that the all-new Eclipse Cross was carved from a single block of metal.

IT'S NOT MAGIC: IT'S SCIENCE

Engineered with stimulating design, the Eclipse Cross blurs the line between wedge-shaped coupe styling and the practicality of space and comfort. Equipped with a higher hip point and lower windows for added visibility, it gives purpose to style.

DYNAMIC SHIELD DESIGN

With sharp and muscular front fenders, the all-new Eclipse Cross expresses true sportiness and style. And the advanced Dynamic Shield front-face design makes a statement—on the highway, and in the driveway.

AVAILABLE PANORAMIC GLASS SUNROOF

There's always more to see, inside and out. With Mitsubishi's first dual-pane power sliding panoramic glass sunroof, gazing just took on a whole new meaning.

REAR WEDGE DESIGN

High-mounted stop lights and double rear windows express dynamic rear design characteristics.

PREMIUM METALLIC PAINT

Expressive with a purpose. Our newly developed multilayer Red Diamond premium paint produces a vibrantly rich color with higher intensity and brightness.

LED HEADLIGHTS

The distinctive lighting and headlamp design on the Eclipse Cross make it easy to look on the bright side. Its available LED headlights and fog lights enhance your ability to see potential road hazards or obstructions ahead, and at greater distances. Plus, LED lights draw less power from the battery and are generally more reliable than conventional lights.

LED REAR COMBINATION TAIL LIGHTS

Day or night, defiant rear LED lights display a commanding personality. The unique tail lamp lighting on Eclipse Cross wraps the rear wedge and emphasizes its aggressive stance, while emitting light in a vivid, straight line.

















COMFORT

COMFORT ZONES

Eclipse Cross makes it easy to expand your comfort zone with its thoughtfully designed interior. With careful attention to detail, the dynamically crafted cockpit wraps drivers in premium gloss-black and luminous silver accents. And bold, colorful stitching complements the available premium leather-trimmed seats and leather-wrapped shift knob.

VIBRANT STEERING WHEEL

Eclipse Cross is packed with available features, all of which are within reach. In addition to its refined and dynamic design, drivers will also find ample controls on its steering wheel that operate the vehicle's hands-free Bluetooth®13, voice controls and cruise control features. There's also an available heated steering wheel option and standard tilt/telescoping functionality, making it easier for those who share their Eclipse Cross with other drivers to find that perfect driving position.

HEATED FRONT AND REAR SEATS

With available front and rear heated seats, comfort is no longer exclusive to the front row.

HEATED POWER SIDE-VIEW MIRRORS

Standard heated side-view mirrors help provide peace of mind and clear visibility on those frosty mornings.

HEATED STEERING WHEEL

It's no secret Eclipse Cross gets the blood pumping. But for those with chilly fingers, the available heated steering wheel greets all hands with warmth.

FAST-KEY PASSIVE ENTRY SYSTEM WITH PUSH BUTTON START

The FAST-Key passive entry system makes for an easy entry into Eclipse Cross. Unlock the doors by simply pressing the lock/unlock switch on either front door or the liftgate OPEN switch. You can even start or stop the engine with the keys tucked away in a pocket or purse with a press of the push-button ignition.

DUAL-ZONE CLIMATE CONTROL

This standard feature gives front-seat occupants customized comfort. The front vents are divided into separate systems with separate temperature controls, so the driver and the front passenger can each adjust the environment on their side of the vehicle to their comfort level.













LOW PROFILE, HIGH RESOLUTION

The available 7 inch HD Smartphone Link Thin Display Audio system is compatible with Apple CarPlay and Android Auto. CarPlay is the smarter, safer way to use your iPhone to access Apple Music and Maps, send messages, and make calls with Siri or the car's touch screen. Android Auto delivers safety and convenience with larger touch targets, a simplified interface, and Google Assistant to minimize distractions so you can stay focused on the road.^{9,10}

CARGO VERSATILITY

No matter who or what you're hauling, the space inside Eclipse Cross makes it easy to balance rear seat room with storage. The 60:40 split rear seat allows for the rear seats to be folded in different configurations to accommodate various shapes and sizes of cargo.

Balancing rear seat legroom and rear cargo room is easy with a rear seat that has the ability to recline in 9 different positions and slide up to 7.8" to accommodate more cargo or to provide more rear seat legroom.











TECHNOLOGY

FULL-COLOR HEAD-UP DISPLAY (HUD)

Keep both hands on the wheel and both eyes on the road. Full-Color Head-Up Display (HUD) rises close to your line of sight, allowing easier driving without compromising safety. By displaying various vehicle information, like miles per hour, cruise control, Forward Collision Mitigation, seatbelt reminders and more—allowing fuller visibility and uncompromised safety.

CONTROL. AT YOUR FINGERTIPS

Control more than just the road. Eclipse Cross allows your fingers to do more swiping and tapping with the available Touchpad Controller when connected to your Apple CarPlay. Effortlessly traverse its intuitive audio display, phone controls and more.

STYLE THAT SPEAKS TO YOU

Bluetooth® wireless technology¹³ lets you play music from your smartphone and USB devices, wirelessly and hands free. Along with buttons on the steering wheel, the system also utilizes advanced speech recognition technology, so you can operate selected features with voice commands, if available. It recognizes up to seven different mobile phones, syncing up with contact lists from each phone that's been paired with the system and keeping the lists private to each user.

SIRIUSXM® SATELLITE RADIO

Enjoy over 150 channels of the best commercial-free music, plus every major sport and the biggest names in entertainment, news and comedy. Listen in your car, on the app and online with a 90-day All Access trial subscription.¹²

ROCKFORD FOSGATE® PREMIUM AUDIO SYSTEM

Eclipse Cross' available Rockford Fosgate® 710-watt audio system powers nine premium speakers, including a 10-inch, dual-voice-coil subwoofer. 11 The system incorporates an advanced Digital Signal Processor (DSP) and offers the listener PUNCH® Control over the subwoofer, sound field control over the image and staging of the system, and the latest DTS® Neural Surround.

MITSUBISHI CONNECT

In an increasingly connected world, Mitsubishi strives to set and exceed the standard of innovative technology. Which is why we're proud to introduce Mitsubishi Connect, a connected car service that provides a personalized, safer and enriched driving experience.

Mitsubishi Connect packages Safeguard Services and Remote Services into one convenient experience. With innovative services like in-dash apps, support services and smart home features through Amazon Alexa, and Google Home, Mitsubishi Connect subscribers find that every drive is inspired by confidence.





























PERFORMANCE

1.5L DIRECT INJECTION TURBO ENGINE

New turbo technology has been reengineered to focus on low-end torque for improved acceleration at city speeds, while maintaining the efficiency and MPG of a small displacement engine.

In Sport Mode, the available paddle shifters perfectly complement the 8-step CVT transmission for a more engaged driving experience.

18" ALLOY WHEELS

The available two-tone 18-inch alloy wheels do more than just look great—they also enhance performance. Their tall profile allows for a shorter tire sidewall, which helps minimize side-to-side tire flex when cornering.

HILL START ASSIST (HSA)

When accelerating from a standstill on a steep incline, Hill Start Assist helps prevent the vehicle from rolling backward. This standard feature, when activated, holds the brakes for approximately two seconds to give you time to move your foot from the brake pedal to the accelerator.



SUPER ALL-WHEEL CONTROL (S-AWC)

Standard on the LE, SE and SEL models, the available Super All-Wheel Control (S-AWC) system combines several advanced technologies to give you maximum traction. Active Stability Control (ASC) helps keep your Eclipse Cross on its intended path when cornering and the Anti-lock Braking System (ABS) along with Active Yaw Control (AYC) distributes driving torque to the rear wheels and between right and left wheels by additional brake force. Even choose from different driver-selected modes for optimal 4WD performance in various conditions, while balancing efficiency.

AUTO MODE

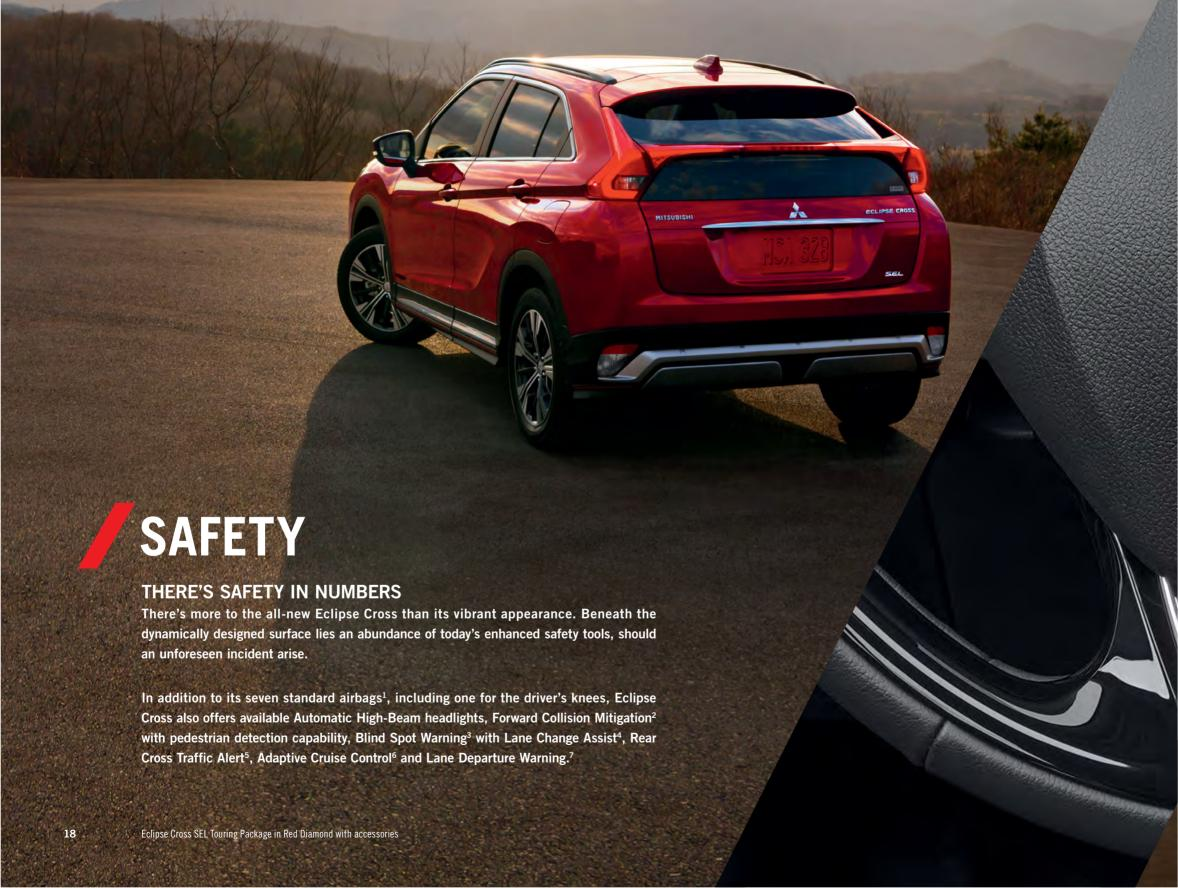
Auto Mode achieves 4WD performance in various conditions.

SNOW MODE

Snow Mode is ideal for ice and snow, or whenever the road surface conditions are extremely slippery.

GRAVEL MODE

Gravel Mode excels on rough road driving and when pulling out of stuck conditions.





SAFETY

CONTROLLING THE UNCONTROLLABLE

From Automatic High Beam headlights (AHB), Forward Collision Mitigation (FCM)², Blind Spot Warning (BSW)³ and Lane Change Assist (LCA)⁴ to Rear Cross Traffic Alert (RCTA)⁵, Lane Departure Warning (LDW)⁷, Adaptive Cruise Control (ACC)⁶ and Active Stability Control (ASC), Eclipse Cross puts safety in numbers, allowing you to remain in control when unforeseen circumstances arise.

AUTOMATIC HIGH-BEAM HEADLIGHTS (AHB)

Available Automatic High-Beam Headlights (AHB) automatically switch to low beam when other vehicles are detected on the road ahead. When the driver assistance camera detects objects in front of the vehicle, it automatically switches operation between high and low beams.

FORWARD COLLISION MITIGATION (FCM)

The available Forward Collision Mitigation (FCM) system utilizes both radars and camera technology to determine if a frontal collision with a vehicle or pedestrian is imminent. If so, it warns the driver with audible and visual signals, and automatically applies moderate to emergency braking to reduce the severity of the collision and, if possible, avoid the collision.²

BLIND SPOT WARNING (BSW) AND LANE CHANGE ASSIST (LCA)

Available Blind Spot Warning (BSW) and Lane Change Assist (LCA) helps you safely change lanes by alerting you when a vehicle is in or approaching your blind spot.³



















SAFETY

REAR CROSS TRAFFIC ALERT (RCTA)

Available Rear Cross Traffic Alert (RCTA) helps you safely back out of a parking space or driveway by alerting you if another vehicle is about to cross your path.⁵

REARVIEW CAMERA

There's a lot to see, and even more to look at. The standard rearview camera provides a measure of assurance by showing what the naked eye doesn't always see. In Eclipse Cross, visibility comes standard.

MULTI-VIEW CAMERA SYSTEM

This available feature displays what's seen by cameras mounted on the front, rear and sides of the vehicle. Views from these multiple angles — including a bird's-eye view — can be shown in various combinations that create a virtual 360° image on Eclipse Cross audio display screen to help you park or back up more safely.⁸

LANE DEPARTURE WARNING (LDW)

The available Lane Departure Warning (LDW) system uses onboard camera to monitor lane position ahead. Eclipse Cross will audibly and visually alert the driver if it detects the vehicle leaving its lane unintentionally.⁷

ACTIVE STABILITY CONTROL (ASC)

When the advanced Active Stability Control (ASC) system in the Eclipse Cross detects a loss of traction, braking force is applied at one or more wheels. Plus, engine output is automatically adjusted to help you remain in control.

ADAPTIVE CRUISE CONTROL (ACC)

The available Adaptive Cruise Control (ACC) uses radar to detect a vehicle ahead and maintain a preset distance between you and that vehicle. If the vehicle ahead speeds up, or slows down, the system will adjust your speed accordingly. If the vehicles moves out of the lane, it will return to the speed previously selected.

SEVEN STANDARD AIRBAGS

A standard Supplemental Restraint System (SRS) features seven airbags: dual-stage front airbags with seat position sensors, front side airbags, side curtain airbags and a driver's knee airbag.¹



CONNECTIVITY

MITSUBISHI CONNECT

Mitsubishi Connect provides innovative connected services, while Eclipse Cross Connected Vehicle Service (CVS) and mobile app bring valuable vehicle information to your smartphone.

SAFEGUARD and **REMOTE SERVICES**

Every Mitsubishi Connect vehicle includes a 2-year trial subscription and third year discount for Safeguard and Remote Services.

Safeguard helps maintain the vehicle 24/7 with:

- Roadside Assistance
- Automatic Collision Notification
- SOS Emergency Assistance
- Information Assistance
- Alarm Notification
- Stolen Vehicle Assistance
- Mileage Tracker

Remote services helps control your Eclipse Cross remotely through an app on your smartphone. Along with smart homes with Amazon Echo/ Google Home, you can do the following:

- . Adjust climate settings
- Unlock/lock doors
- Control, lights, the horn, and location and vehicle settings
- Control parental settings like geofencing, speed alerts and curfew alerts



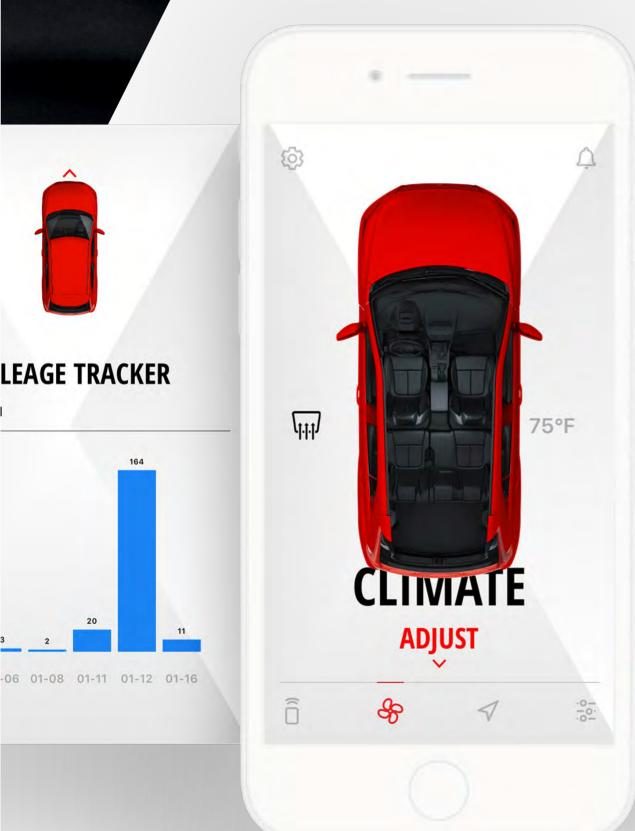


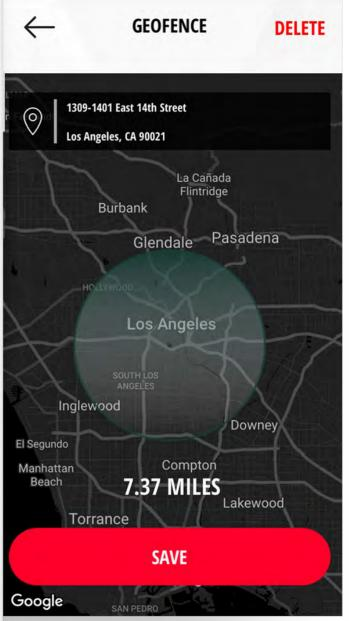


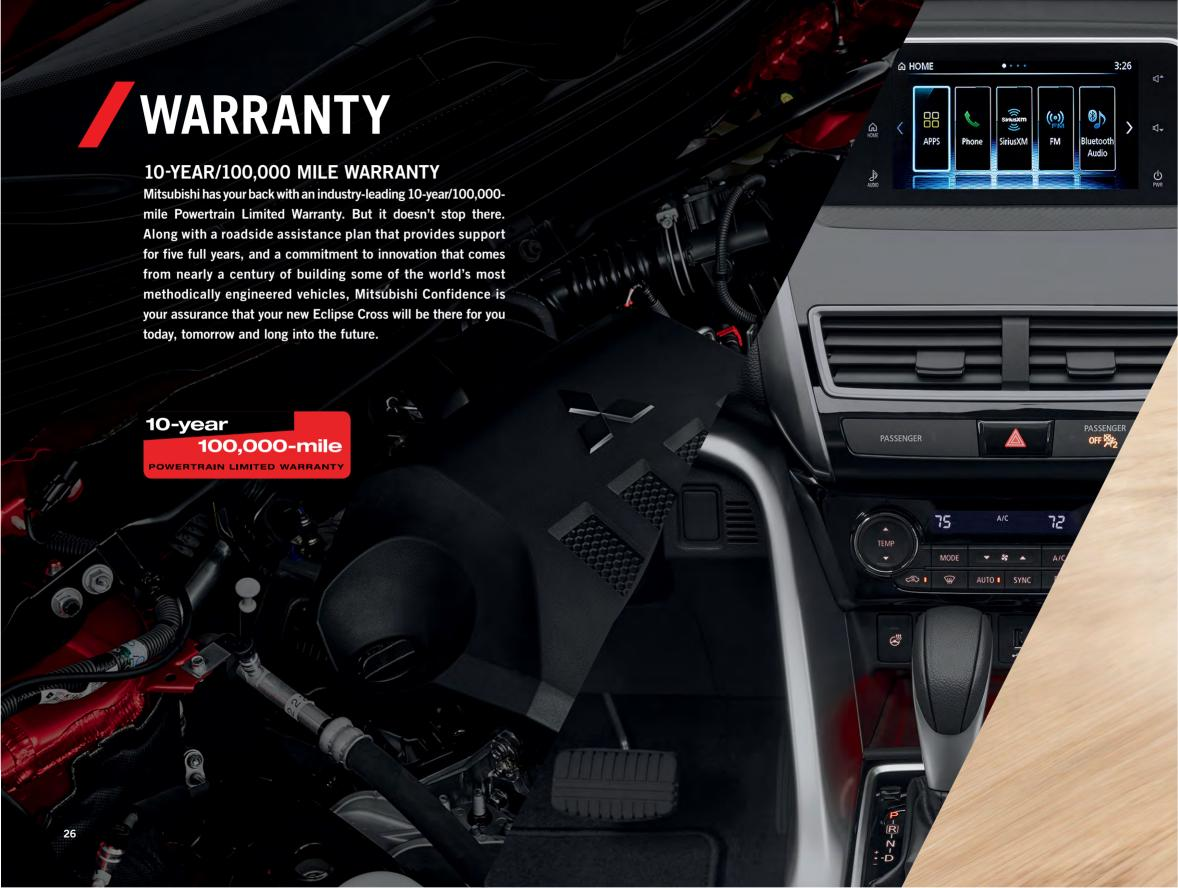














SPECIFICATIONS

2) Premium Black Fabric with

Silver Stitching

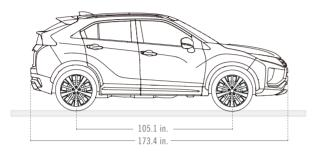
3) Premium Gray Fabric with

Silver Stitching

EXTERIOR COLORS	ES 2WD / ES S-AWC	LE S-AWC	SE S-AWC	SEL S-AWC	EXTERIOR COLORS	ES 2WD / ES S-AWC	LE S-AWC	SE S-AWC	SEL S-AWC
Diamond White Metallic					Bronze Metallic				
	1	1	2/3	4		1	1	2/3	4
Alloy Silver Metallic					Octane Blue Metallic				
	1	1	2/3	4		1	1	2/3	4
Mercury Gray Metallic					Tarmac Black Metallic				
	1	1	2/3	4		1	1	2/3	4
Rally Red Metallic					Red Diamond				
	1	1	2/3	4		1	1	2/3	4
ne numbers indicate interior colors / trims available with exterior vehicle color.									
KKKKKKKKKKKKKKKKK	111			1/11/					

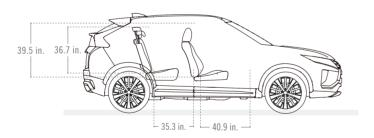
4) Black Leather with Orange Stitching

1) Black Fabric

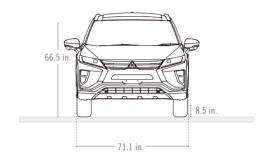


EXTERIOR DIMENSIONS

Overall length	173.4 in.
Wheelbase	105.1 in.

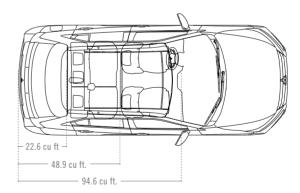


INTERIOR DIMENSIONS	Head Room (with sunroof)	Shoulder Room	Legroom	Hip Room
Front	39.5 in. (39.5 in.)	56.2 in.	40.9 in.	53.0 in.
2nd row	37.3 in. (36.7 in.)	55.1 in.	35.3 in.	52.0 in.



EXTERIOR DIMENSIONS FOR S-AWC MODELS

Overall height	66.5 in.
Overall width	71.1 in.
Ground clearance	8.5 in.
Track, front	60.6 in.
Track, rear	60.6 in.



1/	Λ	ı.	п	n	л	r
٧	U	L	U	I١	/1	E

SAE Passe	nger volu	ıme	94.6 cubic ft.
SAE Cargo	volume -	– behind front seats (est.	.) 48.9 cubic ft.

SAE Cargo volume — behind 2nd row seats (est.) 22.6 cubic ft.

SPECIFICATIONS

FEATURE DESCRIPTION	ES 2WD	ES S-AWC	LE S-AWC	SE S-AWC	SEL S-AWC
MECHANICAL FEATURES ENGINE		_			
1.5L Direct-Injection Turbo Engine Transmission/Drive System	STD	STD	STD	STD	STD
Continuously Variable Transmission (CVT) with 8-step Sport Mode	STD	STD	STD	STD	STD
Super All-Wheel Control (S-AWC)	_	STD	STD	STD	STD
Front-Wheel Drive (FWD)	STD	_	_	_	_
Paddle shifters	_	_	_	_	STD
SUSPENSION					
MacPherson front strut suspension with stabilizer bar	STD	STD	STD	STD	STD
Multi-link rear suspension with stabilizer bar	STD	STD	STD	STD	STD
STEERING					
Electric power steering	STD	STD	STD	STD	STD
EXTERIOR FEATURES					
LED headlights					STD
Halogen headlights	STD	STD	STD	STD	
Fog lights	STD	STD	STD	STD	STD
LED running lights	STD	STD	STD	STD	STD
Auto on/off headlights				STD	STD
LED rear combination tail lights	STD	STD	STD	STD	STD
LED high mount stop light	STD	STD	STD	STD	STD
Color-keyed front and rear bumpers	STD	STD	STD	STD	STD
Chrome upper grille Front Bumper Center (material black)	- STD		- STD	STD	STD
	- 21D	_		STD	STD
Front Bumper Center (gloss black) Silver front and rear bumper under garnish				STD	STD
	STD	STD	STD	STD	STD
Color-keyed outside door handles Chrome side-window molding surround trim	STD	STD	STD	STD	STD
Wheel arch moldings	STD	STD	STD	STD	STD
Black lower door trim	STD	STD	STD	310	310
Black lower door trim with silver accent	<u> </u>			STD	STD
Color-keyed side-view mirrors with turn indicators	STD	STD		STD	STD
Black side-view mirrors with turn indicators	-	-	STD	- 010	- 010
Power folding side-view mirrors	_			STD	STD
Heated power side-view mirrors	STD	STD	STD	STD	STD
Dual pane power panoramic sunroof	_				OPT
Front windshield variable intermittent wipers	STD	STD	STD	STD	STD
Front windshield rain-sensing wipers	_	_	_	STD	STD
Rear window intermittent wiper/ washer with defroster	STD	STD	STD	STD	STD
Rear privacy glass	STD	STD	STD	STD	STD
Roof spoiler	STD	STD	STD	STD	STD
Black roof rails	_	_	_	_	OPT
Shark-fin antenna	STD	STD	STD	STD	STD
ES badge	STD	STD			
Limited Edition badge	_	_	STD		
SE badge	_			STD	
SEL badge	_				STD
S-AWC	_	STD	STD	STD	STD
18-inch two-tone alloy wheels	_			STD	STD
18-inch black alloy wheels	_		STD		
16-inch alloy wheels	STD	STD			
225/55R18 all-season tires			STD	STD	STD
215/70R16 all-season tires	STD	STD			
Temporary spare tire	STD	STD	STD	STD	STD
INTERIOR FEATURES					
LCD Color multi-information display	STD	STD	STD	STD	STD
High-contrast meters	STD	STD	STD	STD	STD
Dual sun-visor vanity mirrors with illumination				STD	STD
Dual sun-visor vanity mirrors	STD	STD	STD		

FEATURE DESCRIPTION INTERIOR FEATURES (CONT.)	ES 2WD	ES S-AWC	LE S-AWC	SE S-AWC	SEL S-AWC
Extendable sun-visors	STD	STD	STD	STD	STD
Front map lights	STD	STD	STD	STD	STD
Rear dome light	STD	STD	STD	STD	STD
Cargo light	STD	STD	STD	STD	STD
8-way power adjustable driver's seat	_				STD
6-way adjustable driver's seat	STD	STD	STD	STD	-
4-way adjustable front passenger seat	STD	STD	STD	STD	STD
Heated front seats	_		_	STD	STD
Heated rear seats	_	_		-	OPT
Fabric seating surfaces	STD	STD	STD		
High-grade fabric seating with contrast stitching	_			STD	
Leather seating surfaces	_	_	_		STD
60/40 split fold-down rear seatback	STD	STD	STD	STD	STD
Rear seat slide and recline functions	STD	STD	STD	STD	STD
Rear seat center armrest with cupholders	_			STD	STD
5 Passenger seating	STD	STD	STD	STD	STD
Driver's seat back pocket	_				STD
Passenger front seat back pocket	STD	STD	STD	STD	STD
Heated steering wheel	-		-	-	OPT
Leather-wrapped steering wheel	_			STD	STD
Urethane steering wheel	STD	STD	STD	010	- 010
Tilt and telescopic steering wheel	STD	STD	STD	STD	STD
Leather-wrapped shift knob	-			STD	STD
Urethane shift knob	STD	STD	STD		
Soft-touch door trim insert	-	-	-		STD
Chrome-finished inner door handles		_ =	- =	STD	STD
Remote hood and fuel door release lever	STD	STD	STD	STD	STD
	OID	010	OID	010	010
CONVENIENCE FEATURES			OTD	OTD	OTD
7.0" Smartphone Link Thin-Display Audio (SDA)	_	_	STD	STD	STD
System with touchpad controller	OTD				
7.0" Touch panel display audio system	STD	STD			
Apple Carplay™ and Android Auto™ Compatibility			STD	STD	STD
SiriusXM® Satellite Radio with 3-month subscription			STD	STD	STD
Mitsubishi Connect Telematics System with Safeguard and Remote services for 2 year trial subscription (mobile app enrollment required)	_	_	_	STD	STD
AM/FM audio system	STD	STD	STD	STD	STD
Digital HD Radio®	STD	STD	STD	STD	STD
710-watt 9-speaker Rockford-Fosgate® premium	210				0PT
	_	_	_	_	UPT
audio system Six speakers				STD	STD
Four speakers	STD	STD	STD		
	STD	STD	STD	STD	STD
Bluetooth® wireless technology	STD	STD	STD	STD	STD
Steering wheel audio controls					
Steering wheel phone controls	STD	STD	STD	STD	STD
Steering wheel voice controls	- CTD		STD	STD	STD
USB port	STD	STD			
Dual USB ports			STD	STD	STD
Rearview camera	STD		STD	STD	
Multi-view camera system					STD
Head-Up Display (HUD)					STD
ECO indicator	STD	STD	STD	STD	STD
ECO drive mode switch	STD	STD	STD	STD	STD
S-AWC drive mode selector		STD	STD	STD	STD
Cruise control	STD	STD	STD	STD	STD
Automatic climate control	STD	STD	STD		
Dual-zone automatic climate control	_			STD	STD
Micron air filtration	STD	STD	STD	STD	STD

FEATURE DESCRIPTION	ES 2WD	ES S-AWC	LE S-AWC	SE S-AWC	SEL S-AWC
CONVENIENCE FEATURES (CONT.)					
Rear heater floor ducts	STD	STD	STD	STD	STD
FAST-Key passive entry system with push button start	_			STD	STD
and panic feature					
Remote keyless entry with panic feature	STD	STD	STD	_	
Power door locks	STD	STD	STD	STD	STD
Power windows with driver's auto up/down	STD	STD	STD	STD	STD
Auto-dimming rearview mirror with Homelink®	_				OPT
Day/night rearview mirror	STD	STD	STD	STD	STD
12-volt accessory outlets (x2)	STD	STD	STD	STD	STD
Center console cupholders (x2) with illumination	STD	STD	STD	STD	STD
Center console box	STD	STD	STD	STD	STD
Center console box compartment tray	-		STD	STD	STD
Instrument panel lower storage space	STD	STD	STD	STD	STD
Front door panel storage pockets	STD	STD	STD	STD	STD
Front and rear door panel bottle holders	STD	STD	STD	STD	STD
Glove box	STD	STD	STD	STD	STD
	STD		STD		STD
Retractable assist grips (x4)	210	STD	210	STD	210
CAPETY O OFOURITY					
SAFETY & SECURITY	OTD	OTD	OTD	OTD	OTD
Anti-lock Braking System (ABS) with Electronic	STD	STD	STD	STD	STD
Brakeforce Distribution (EBD) and Brake Assist (BA)		_			
Electronic Parking Brake (EPB) with auto hold				STD	STD
Traction Control	STD	STD	STD	STD	STD
Active Stability Control (ASC)	STD	STD	STD	STD	STD
Hill Start Assist (HSA)	STD	STD	STD	STD	STD
Tire Pressure Monitoring System (TPMS)	STD	STD	STD	STD	STD
Blind Spot Warning (BSW) with Rear Cross Traffic Alert	-	-	_	STD	STD
(RCTA) and Lane Change Assist (LCA)		_			
Automatic High Beam (AHB) headlights	_	_	_	_	OPT
Forward Collision Mitigation (FCM)	_	_	_	_	OPT
Lane Departure Warning (LDW)	_	_	_	_	OPT
Adaptive Cruise Control (ACC)	_	_	_	_	OPT
Side curtain SRS airbags	STD	STD	STD	STD	STD
Front seat-mounted side SRS airbags	STD	STD	STD	STD	STD
Driver's knee SRS airbag	STD	STD	STD	STD	STD
MECHANICAL FEATURES					
Advanced dual-stage SRS front airbags	STD	STD	STD	STD	STD
Adjustable front shoulder belts with pretensioner	STD	STD	STD	STD	STD
Three-point seatbelts and head restraints for all	STD	STD	STD	STD	STD
seating positions	0.0	0.5	0.15	0.15	0.15
Seat belt reminder for front seats	STD	STD	STD	STD	STD
LATCH child-restraint system	STD	STD	STD	STD	STD
Child safety rear door locks	STD	STD	STD	STD	STD
Anti-theft alarm system	STD	STD	STD	STD	STD
Anti-theft engine immobilizer	STD	STD	STD	STD	STD
RISE body construction	STD	STD	STD	STD	STD
NIOL DOUG CONSTRUCTION	JID	טוט	SID	SID	JID

Touring Package OPT	FACTORY OPTION PACKAGES	ES 2WD	ES S-AWC	LE S-AWC	SE S-AWC	SEL S-AWC
- Black roof rails - Auto-dimming rearview mirror with Homelink® - Heated steering wheel - Lane Departure Warning (LDW) - Heated steering wheel - Fort Additional Equipment - Fort Additional Equipment - Towhitch - Trailer tow wire door medicing - Side view mirror covers - Chrome Package - OPT -		_	_			OPT
- Auto-dimming rearview mirror with Homelink® - Heated steering wheel - Heated rear seats - 710-watt 9-speaker Rockford-Fosgate® premium sound system - Automatic High Beam (AHB) headlights - Foroward Collision Mitigation (FOM) system - Lane Departure Warning (LDW) - Adaptive Cruise Control (ACC) - Port Additional Equipment Exterior Package	 Dual pane power panoramic sunroof 					
- Heated steering wheel - Heated rear seats - Floward Coapeaker Rockford-Fosgate® premium sound system - Automatic High Beam (AHB) headlights - Forward Collision Mitigation (FCM) system - Lane Departure Warning (LDW) - Adaptive Cruise Control (ACC) - Port Additional Equipment Exterior Package	Black roof rails					
- Heated rear seats - 710-watt 9-speaker Rockford-Fosgate® premium sound system - Authomatic ligh Beam (AHB) headlights - Forward Collision Mitigation (FCM) system - Lane Departure Warning (LDW) - Adaptive Cruise Control (ACC) - Port Additional Equipment Exterior Package	• Auto-dimming rearview mirror with Homelink®					
- 710-watt 9-speaker Rockford-Fosgate® premium sound system - Automatic High Beam (AHB) headlights - Forward Collision Mitigation (FCM) system - Lane Departure Warning (LDW) - Adaptive Cruise Control (ACC) - Port Additional Equipment Exterior Package	Heated steering wheel					
- Automatic High Beam (AHB) headlights - Forward Collision Mitigation (FCM) system - Lane Departure Warning (LDW) - Adaptive Cruise Control (ACC) - Port Additional Equipment Exterior Package	Heated rear seats					
- Automatic High Beam (AHB) headlights - Forward Collision Mitigation (FCM) system - Lane Departure Warning (LDW) - Adaptive Cruise Control (ACC) - Port Additional Equipment Exterior Package	• 710-watt 9-speaker Rockford-Fosgate® premium sour	nd system				
- Lane Departure Warning (LDW) - Adaptive Cruise Control (ACCC) - Port Additional Equipment Exterior Package						
- Lane Departure Warning (LDW) - Adaptive Cruise Control (ACCC) - Port Additional Equipment Exterior Package	Forward Collision Mitigation (FCM) system					
- Adaptive Cruise Control (ACC) - Port Additional Equipment Exterior Package	Lane Departure Warning (LDW)					
Port Additional Equipment Exterior Package Front & rear corner extensions and side extensions Towing Package OPT	Adaptive Cruise Control (ACC)					
Exterior Package Front & rear corner extensions and side extensions Towing Package Tow hitch Trailer tow wire harness Chrome Package Bright lower door molding Side view mirror covers Chrome door handle covers Protection Package Protection Package OPT	•					
Front & rear corner extensions and side extensions Towing Package OPT OPT OPT OPT OPT Tow hitch Trailer tow wire harness Chrome Package OPT OPT OPT OPT OPT Bright lower door molding Side view mirror covers Chrome door handle covers Protection Package OPT OPT OPT OPT OPT Rear bumper step protector Tailgate garnish LED Illumination Package OPT OPT OPT OPT OPT Floor illumination (blue) Illuminated door sills Tailgate light Cargo Package OPT OPT OPT OPT OPT OPT Cargo mat Cargo net Premium Exterior Package — — OPT OPT OPT OPT Front garnish Rear garnish Black lug nuts & wheel locks Front & rear corner extensions and side extensions Garnish Package OPT OPT OPT OPT OPT OPT	4.7					
Front & rear corner extensions and side extensions Towing Package OPT OPT OPT OPT OPT Tow hitch Trailer tow wire harness Chrome Package OPT OPT OPT OPT OPT Bright lower door molding Side view mirror covers Chrome door handle covers Protection Package OPT OPT OPT OPT OPT Rear bumper step protector Tailgate garnish LED Illumination (blue) Illumination (blue) Illuminated door sills Tailgate light Cargo Package OPT OPT OPT OPT OPT OPT Cargo mat Cargo net Premium Exterior Package — — OPT OPT OPT OPT Front garnish Rear garnish Black lug nuts & wheel locks Front & rear corner extensions and side extensions Garnish Package OPT OPT OPT OPT OPT OPT	Exterior Package	OPT	OPT	OPT	OPT	OPT
- Tow hitch - Trailer tow wire harness Chrome Package - Bright lower door molding - Side view mirror covers - Chrome door handle covers Protection Package - OPT	Front & rear corner extensions and side extensions					
- Tow hitch - Trailer tow wire harness Chrome Package - Bright lower door molding - Side view mirror covers - Chrome door handle covers Protection Package - OPT						
Chrome Package Bright lower door molding Bright lower door molding Cide view mirror covers Chrome door handle covers Protection Package OPT	Towing Package	OPT	OPT	OPT	OPT	OPT
Chrome Package Bright lower door molding Side view mirror covers Chrome door handle covers Protection Package Rear bumper step protector Tailgate garnish LED Illumination Package OPT OPT OPT OPT OPT OPT OPT OP	Tow hitch					
Bright lower door molding Side view mirror covers Chrome door handle covers Protection Package OPT	Trailer tow wire harness					
Bright lower door molding Side view mirror covers Chrome door handle covers Protection Package OPT						
Side view mirror covers Chrome door handle covers Protection Package Rear bumper step protector Tailgate garnish LED Illumination Package OPT	Chrome Package	OPT	OPT	OPT	OPT	OPT
• Chrome door handle covers Protection Package • Rear bumper step protector • Tailgate garnish LED Illumination Package OPT	Bright lower door molding					
Protection Package Rear bumper step protector Tailgate garnish LED Illumination Package OPT OPT OPT OPT OPT OPT Floor illumination (blue) Illuminated door sills Tailgate light Cargo Package OPT OPT OPT OPT OPT OPT OPT OPT Premium Exterior Package OPT OPT OPT Front garnish Rear garnish Black lug nuts & wheel locks Front & rear corner extensions and side extensions Carnish Package OPT OPT OPT OPT OPT OPT OPT	Side view mirror covers					
Rear bumper step protector Tailgate garnish LED Illumination Package Floor illumination (blue) Illuminated door sills Tailgate light Cargo Package OPT	Chrome door handle covers					
Rear bumper step protector Tailgate garnish LED Illumination Package Floor illumination (blue) Illuminated door sills Tailgate light Cargo Package OPT						
• Tailgate garnish LED Illumination Package • Floor illumination (blue) • Illuminated door sills • Tailgate light Cargo Package • OPT	Protection Package	OPT	OPT	OPT	0PT	OPT
LED Illumination Package Floor illumination (blue) Illuminated door sills Tailgate light Cargo Package OPT OPT OPT OPT OPT OPT OPT OP	Rear bumper step protector					
Fremium Exterior Package Premium Exterior Package Front garnish Black lug nuts & wheel locks Front & rear corner extensions and side extensions Floor illumination (blue) OPT OPT OPT OPT OPT OPT OPT OPT OPT OPT OPT OPT OPT OPT	Tailgate garnish					
Fremium Exterior Package Premium Exterior Package Front garnish Black lug nuts & wheel locks Front & rear corner extensions and side extensions Floor illumination (blue) OPT OPT OPT OPT OPT OPT OPT OPT OPT OPT OPT OPT OPT OPT						
• Illuminated door sills • Tailgate light Cargo Package OPT		OPT	OPT	OPT	OPT	OPT
- Tailgate light Cargo Package OPT OPT OPT OPT OPT OPT OPT OPT - Cargo mat - Cargo net Premium Exterior Package OPT - Front garnish - Rear garnish - Black lug nuts & wheel locks - Front & rear corner extensions and side extensions Garnish Package OPT OPT OPT OPT OPT OPT						
Cargo Package OPT OPT OPT OPT OPT Cargo mat Cargo net Premium Exterior Package — — OPT OPT OPT OPT Front garnish Rear garnish Black lug nuts & wheel locks Front & rear corner extensions and side extensions Garnish Package OPT OPT OPT OPT OPT OPT						
Cargo mat Cargo net Premium Exterior Package — — OPT OPT OPT Front garnish Rear garnish Black lug nuts & wheel locks Front & rear corner extensions and side extensions Garnish Package OPT OPT OPT OPT OPT	Tailgate light					
Cargo mat Cargo net Premium Exterior Package — — OPT OPT OPT Front garnish Rear garnish Black lug nuts & wheel locks Front & rear corner extensions and side extensions Garnish Package OPT OPT OPT OPT OPT	0 0 1	ODT			OPT	OPT
- Cargo net Premium Exterior Package OPT OPT OPT Front garnish Rear garnish Black lug nuts & wheel locks Front & rear corner extensions and side extensions Garnish Package OPT OPT OPT OPT OPT OPT		UPI			<u> </u>	<u> </u>
Premium Exterior Package – – OPT OPT OPT Front garnish Rear garnish Black lug nuts & wheel locks Front & rear corner extensions and side extensions Garnish Package OPT OPT OPT OPT OPT OPT	_					
Front garnish Rear garnish Black lug nuts & wheel locks Front & rear corner extensions and side extensions Garnish Package OPT OPT OPT OPT OPT OPT	Gargo net					
Front garnish Rear garnish Black lug nuts & wheel locks Front & rear corner extensions and side extensions Garnish Package OPT OPT OPT OPT OPT OPT	Premium Exterior Package	_		OPT	OPT	OPT
 Rear garnish Black lug nuts & wheel locks Front & rear corner extensions and side extensions Garnish Package OPT OPT OPT OPT OPT 			_		<u> </u>	
Black lug nuts & wheel locks Front & rear corner extensions and side extensions Garnish Package OPT OPT OPT OPT OPT OPT OPT	_					
Front & rear corner extensions and side extensions Garnish Package OPT OPT OPT OPT OPT OPT OPT OP	_					
Garnish Package OPT OPT OPT OPT OPT	_					
<u></u>	Tronc & roar corner extensions and side extensions					
<u></u>	Garnish Package	OPT	OPT	OPT	OPT	OPT
			_			

Rear garnish

FACTORY OPTION PACKAGES LED Interior Enhancement Package	ES 2WD OPT	ES S-AWC LE	S-AWC	SE S-AWC	SEL S-AWC	FACTORY OPTION PACKAGES ACCESSORY OPTIONS (PIO)	ES 2WD	ES S-AWC	LE S-AWC	SE S-AWC	SEL S-AWC
LED room, map, & cargo lights	011	011			011	Rear Park Assist Sensors	ACC	ACC	ACC	ACC	ACC
						Hood Protector	ACC	ACC	ACC	ACC	ACC
• Door switch panels - Gloss Black						Tonneau Cover	ACC	ACC	_	_	_
						Wheel Locks	ACC	ACC	_	_	_
All Weather Package	OPT	OPT OP	Τ	OPT	OPT	Front and Rear Mudguards	ACC	ACC	ACC	ACC	ACC
All-weather floormats (4)						Roof Rack Crossbars	_	_	_	_	ACC
						Black Lug Nuts & Wheel Locks		_	ACC	ACC	ACC
Cargo tray									7.00	7100	7.00
Quick Value Package	OPT	<u>OPT</u> <u>OP</u>	Т	OPT	<u>OPT</u>	Tonneau cover			ACC	ACC	ACC
 Black lug nuts & wheel locks 						Carpeted floormats and portfolio	ACC	ACC	ACC	ACC	ACC
 Rear bumper step protector 											
Tailgate garnish											
• Cargo mat											
 Cargo net 											
ENGINE	ES 2WD			ES S-AWC		LE S-AWC	SE S-AWC		SEL S-AW	C	
Туре		+ Direct Injection		1.5L L4 MIVEC +	Direct Injection	1.5L L4 MIVEC + Direct Injection	1.5L L4 MIVEC + Direct	t Injection		IVEC + Direct Inj	ection
.,,,,,	Turbo Charger	. Birocc injection		Turbo Charger	biroot injootion	Turbo Charger	Turbo Charger	c mjootion	Turbo Cha		0001011
Engine Code	4B40 TC			4B40 TC		4B40 TC	4B40 TC		4B40 TC	11801	
Materials		k/aluminum cylinder l	anad		aluminum cylinder head	Aluminum block/aluminum cylinder head	Aluminum block/alumi	num oulinder heed		block/aluminum	oulinder head
		k/arummum cymnuer i	leau		alullillulli cyllilder llead			num cynnaer neau			cyllilder llead
Bore x Stroke (mm)	75.0 x 84.8			75.0 x 84.8		75.0 x 84.8	75.0 x 84.8		75.0 x 84.	8	
Compression Ratio	10.0			10.0		10.0	10.0		10.0		
Displacement (cc)	1,499			1,499		1,499	1,499		1,499		
Horsepower	152 hp			152 hp		152 hp	152 hp		152 hp		
Torque	184 lb ft			184 lb ft		184 lb ft	184 lb ft		184 lb ft		
Redline RPM	6000			6000		6000	6000		6000		
Emissions	TIER 3 BIN 70 ((50S) LEV III ULEV70		TIER 3 BIN 70 (5	OS) LEV III ULEV70	TIER 3 BIN 70 (50S) LEV III ULEV70	TIER 3 BIN 70 (50S) LE	V III ULEV70	TIER 3 BII	N 70 (50S) LEV III	ULEV70
Engine Oil Type	0W 20			0W 20		0W 20	0W 20		0W 20		
Recommended Fuel Type	Regular Unlead	ded		Regular Unleade	d	Regular Unleaded	Regular Unleaded		Regular U	nleaded	
Radiator Core size	687.3×400×27			687.3×400×27	-	687.3×400×27	687.3×400×27		687.3×40		
Madator Gold Glzg	007.071.007127			007.071.007127		007.071.007.27	007.071.0071.27		007.071.0	07127	
TRANSMISSION											
8-speed CVT with Sport Mode	STD			STD		STD	STD		STD		
CVT Automatic Ratios	2.631 0.378			2.631 0.378		2.631 0.378	2.631 0.378		2.631 0.	270	
	2.631			2.631 0.378		2.631 0.378	2.631 0.378		2.631	3/0	
1st 2nd							1.765		1.765		
	1.765			1.765		1.765					
3rd	1.313			1.313		1.313	1.313		1.313		
4th	1.046			1.046		1.046	1.046		1.046		
5th	0.843			0.843		0.843	0.843		0.843		
6th	0.664			0.664		0.664	0.664		0.664		
7th	0.518			0.518		0.518	0.518		0.518		
8th	0.404			0.404		0.404	0.404		0.404		
Reverse	1.960			1.960		1.960	1.960		1.960		
Final Drive	6.386			6.386		6.386	6.386		6.386		
SUSPENSION											
Front	MacPherson str	rut with stabilizer bar		MacPherson stru	t with stabilizer bar	MacPherson strut with stabilizer bar	MacPherson strut with	stabilizer bar	MacPhers	on strut with sta	bilizer bar
Rear	Multi link with			Multi link with st		Multi link with stabilizer bar	Multi link with stabiliz		Multi link	with stabilizer b	ar
							min occubilit				-
STEERING											
Туре	Electric Power	Steering		Electric Power St	eering	Electric Power Steering	Electric Power Steering	ſ	Flectric P	ower Steering	
Overall Ratio	14.7	ottooring		14.6	oomig	14.6	14.6		14.6	ower eteering	
Turns, lock to lock	2.9			2.9		2.9	2.9		2.9		
	35.0 ft			34.8 ft		34.8 ft	34.8 ft		34.8 ft		
Turning circle	JJ.U IL			J4.0 IL		J4.0 IL	J4.0 IL		J4.0 II		
BRAKES/ TIRES/ WHEELS											
	Ventileted dies	11 0 :-0:!:-		Vandilated dies.	11.0:-0:1:-4	Vantilated disc. 11 C in Circle also sisters	V	· C: I : - I	V	I J: 11 C:-C:-	ala alakan
Front		, 11.6 inSingle piston			11.6 inSingle piston	Ventilated disc, 11.6 inSingle piston	Ventilated disc, 11.6 in	15ingle piston		l disc, 11.6 inSin	gie piston
- <u>-</u>	caliper			caliper		caliper	caliper		caliper		
Rear		9 inSingle piston calip	er		nSingle piston caliper	Solid disc, 11.9 inSingle piston caliper	Solid disc, 11.9 inSing			, 11.9 inSingle p	
ABS		nnel, 4 sensors with			el, 4 sensors with	4 wheel, 4 channel, 4 sensors with	4 wheel, 4 channel, 4 s			l channel, 4 sens	
	Electronic Brak	ke force Distribution (E	BD)	Electronic Brake	force Distribution (EBD)	Electronic Brake force Distribution (EBD)	Electronic Brake force	Distribution (EBD)	Electronic	Brake force Dist	ribution (EBD)
Wheels	16 x 61/2 J Alui			16 x 61/2 J Alum		18 x 7 J Aluminum alloy	18 x 7 J Aluminum allo			luminum alloy	
Tires	P215/70 R16	,		P215/70 R16		P225/55 R18	P225/55 R18		P225/55 F		
Temporary Spare Tire	T155/90D16 11	LOM		T155/90D16 110	M	T155/90D16 110M	T155/80D17 100M		T155/80D		
· · · · · · · · · · · · · · · · · · ·	00, 000 10 11								0 0, 0 0 0		

CAPACITIES	ES 2WD	ES S-AWC	LE S-AWC	SE S-AWC	SEL S-AWC
Passenger Seating	5	5	5	5	5
Fuel	16.6 gallons	15.8 gallons	15.8 gallons	15.8 gallons	15.8 gallons
Oil	4.5 qt				
Towing Capacity (lbs.)	1,500	1,500	1,500	1,500	1,500
Trailer Tongue Weight (lbs.)	150	150	150	150	150
Weights					
Curb Weight	3,307	3,450	3,483	3,516	3,516
GVWR	4,630	4,630	4,630	4,630	4,630
Weight distribution	59/41	58/42	58/42	58/42	58/42
FUEL ECONOMY					
City	26	25	25	25	25
Highway	29	28	26	26	26
Combined	27	26	25	25	25

FOOTNOTES

- 1. Airbags are part of a Supplemental Restraint System (SRS). To decrease the risk of injury from a deploying airbag, always wear your seat belt, sit upright in the middle of the seat, and do not lean against the door. Always place children 12 and under in the rear seat and use appropriate child restraints. Never place a rear-facing infant restraint in the front seat. See your Owner's Manual and instructions provided with your child restraint for additional information.
- 2. The Forward Collision Mitigation (FCM) system is a driver aid only and is not a substitute for safe and careful driving. Under certain circumstances, the system may not detect other vehicles and/or pedestrians correctly.
- 3. The Blind Spot Warning (BSW) system is a driver aid only and is not a substitute for safe and careful driving. Under certain circumstances, this system may not detect other vehicles correctly.
- 4. The Lane Change Assist (LCA) system is a driver aid only and is not a substitute for safe and careful driving. Under certain circumstances, this system may not detect other vehicles correctly.
- 5. The Rear Cross Traffic Alert (RCTA) system is a driver aid only and is not a substitute for safe and careful driving. Under certain circumstances, this system may not detect other vehicles correctly.
- 6. The Adaptive Cruise Control system is not a collision avoidance system or an automatic driving system. It is designed to use only limited braking and is never a substitute for safe and careful driving. Never rely solely on the Adaptive Cruise Control system.
- 7. The Lane Departure Warning system is designed to read the lane marks under certain conditions. It is not a collision avoidance system and is not a substitute for safe and careful driving.
- 8. The Multi-View Camera system is a driver aid only and is not a substitute for visual confirmation. The view on the screen is limited and objects outside that view will not be seen.
- 9. Apple CarPlay™ and Siri® are trademark of Apple Inc., registered in the U.S. and other countries.
- 10. Requires the Android Auto app on Google Play and an Android compatible smartphone running Android™ 5.0 Lollipop or higher. Google, Android, Android Auto and other marks are trademarks of Google LLC.
- 11. ©2015 Rockford Corporation. All Rights Reserved. ROCKFORD FOSGATE, PUNCH and associated logos where applicable are registered trademarks of Rockford Corporation in the United States and/or other countries. Specifications subject to change without notice.
- 12. Sirius® services require subscriptions, sold separately after 3-month trial included with vehicle purchase. See our Customer Agreement for complete terms at www.siriusxm.com. If you decide to continue your Sirius services at the end of your trial subscription, the plan you choose will automatically renew and bill at then current rates until you call SiriusXM® at 1-866-635-2349 to cancel. Programming subject to change. Sirius® satellite service available only to those at least 18 and older in the 48 contiguous USA, D.C., and PR (with coverage limitations). SiriusXM® and all related marks and logos are trademarks of SiriusXM® Radio Inc.
- 13. The Bluetooth® word mark and logos are owned by the Bluetooth SIG, Inc., and any use of such marks by Mitsubishi is under license.

WARRANTIES	ES 2WD	ES S-AWC	LE S-AWC	SE S-AWC	SEL S-AWC
Basic	5 year / 60,000 miles				
Limited Powertrain	10 year / 100,000 miles				
Anti-corrosion	7 year / 100,000 miles				
Roadside Assistance	STD	STD	STD	STD	STD

WARRANTY See retailer for limited warranty and roadside assistance terms and conditions.

Basic 5-year/60,000-mile limited warranty
Limited powertrain 10-year/100,000-mile limited warranty
Anti-corrosion 7-year/100,000-mile limited warranty
Roadside assistance 5-year/unlimited miles

Log on to our website and browse our full lineup of new vehicles, get MSRP and customer rebate information and "build" the Mitsubishi that's right for you. The site can help you locate your nearest dealer — or even have a dealer contact you.

MITSUBISHICARS.COM

The 10-year/100,000-mile Powertrain Limited Warranty applies only to the original owner of new, retailed 2017 models purchased from an authorized Mitsubishi dealer. Subsequent owners receive the balance of the New Vehicle Limited Warranty of 5 years/60,000 miles. Different coverage applies to the Mitsubishi i-MiEV. The Mitsubishi i-MiEV has 3-year/36,000-mile coverage for new vehicles and 5-year/60,000-mile coverage for Limited Powertrain Warranty.

Technical data, equipment and options shown are based on the latest information available at the time of printing and are subject to change without notice. Colors may vary due to the printing process. Exterior and interior lights on vehicles shown may be illuminated for illustration purposes only. Vehicles are shown with optional equipment. Not all equipment is available on every model. For more complete details about equipment configuration and Mitsubishi Genuine Accessories, please contact your Mitsubishi Retailer.

Mitsubishi Motors North America, Inc. 6400 Katella Ave., Cypress, CA 90630-0064 1-888-MITSU2017

UNIQUELY DISTINCT

Blend your style with Eclipse Cross and customize yours with meticulously measured accessories. From cargo mats and tonneau covers, to all-weather and entertainment packages, it doesn't take much to enhance its prominent and distinctive design.



ACCESSORIES

ALL-WEATHER FLOOR MATS



WHEEL LOCKS



TOW HITCH



ALL-WEATHER PACKAGE • ENTERTAINMENT PACKAGE

BODY SIDE MOLDINGS



CARGO MAT



FOG LIGHTS, LED UPGRADE / FOG LIGHTS, HALOGEN

