



IT DOESN'T JUST LEAD AN INDUSTRY.





From the day it launched the Lexus brand, innovation has continued to set the LS apart. And with multiple world's first technologies featured in the 2010 LS, you might say that surpassing tradition is becoming a tradition in itself. As our flagship, the LS is now offered in four unique versions. From the unparalleled luxury of the LS 460 and the long-wheelbase LS 460 L, to the exhilaration of the all-new LS 460 Sport, to the advanced hybrid technology in the LS 600h L–all are steps forward in our pursuit of perfection, each remarkable in its own way. Because while being an industry leader can be an incredibly gratifying experience, being an LS driver should be even more so.

LS 460 RWD + AWD LS 460 L RWD + AWD LS 600h L

LS 460 Sport

DISCOVER THAT REFINEMENT IS ANYTHING BUT RESERVED.

The LS, being as refined and indulgent as it is, is still more than willing to let loose when given the opportunity. And without question, it is fully equipped to do just that. The LS 460 and LS 460 L feature a V8 that delivers 380 horsepower¹ and an eight-speed automatic transmission that set the bar for the industry. The LS 600h L is a hybrid that takes power to the next level with 438 total system horsepower¹ and a 0 to 60 of just 5.5 seconds.¹² Brembo[®] brakes,³ 19-in forged-alloy wheels⁴ and a sporttuned air suspension are offered exclusively on the LS 460 Sport. Other features such as direct and port fuel injection and a multi-link rear suspension are offered on all models and are just a few of the many features that provide drivers with an incredibly capable ride.

WELCOME TO THE BACK SEAT. CARE FOR A TOUR?

Few automobiles are so well-appointed that they warrant guided exploration. But the LS Line is the exception, especially when you consider the LS 460 L's and LS 600h L's Executive-Class Seating Package* It easily turns your ride into something closely resembling the feel of a private jet. To help you enjoy the extra legroom offered by the longer wheelbase, it replaces the rear bench with two individual seats. The right rear seat has power-reclining capability, a built-in ottoman-style leg rest^{5,6} and an indulgent shiatsu massager. Other available amenities include infrared sensors that measure body surface temperature and automatically adjust the four-zone climate control, an available Mark Levinson® Reference Surround Sound Audio System⁷ that orchestrates 19 speakers for a crystal-clear listening experience, and semi-aniline leather-trimmed seating so supple it must be experienced firsthand.









PURE POWER used to be AN OXYMORON.

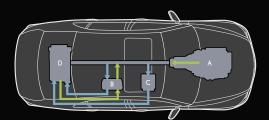


Through innovation, Lexus has helped reshape how the world views the automobile. First and foremost, how to power them. The LS 600h L, for example, was the world's first V8 hybrid. By pairing a 5.0-liter V8 gasoline engine with fifth-generation hybrid technology, the vehicle delivers smoother, quieter acceleration; greater responsiveness; and 438 total system horsepower! Which is about what you'd get from a far less considerate 6.0-liter V12. The LS 600h L now features an ECO indicator gauge on the instrument panel that helps guide you to the most efficient use of fuel. And there's also an ECO mode function that, when engaged, automatically reduces the throttle response and switches the climate-control system to an energy-saving mode. All the performance with a more efficient use of fuel? It's no longer a contradiction. It's the LS 600h L.



THIN-FILM TRANSISTOR DISPLAY The instrument cluster in the LS 600h L uses an electronic, LEDbacklit TFT display to provide the driver with a variety of information, from turn-by-turn directions and hybrid energy consumption to menus where you can personalize select settings for your vehicle.





The V8 gasoline engine (A) and/or the electric motor (B) primarily provide the power necessary during acceleration. The engine-driven generator (C) predominantly produces electricity that is captured and then stored in the hybrid battery (D). During braking or coasting, energy is regenerated and the motor-generator (B) recharges the hybrid battery (D), helping to ensure that it never runs out of energy.

Q would be IMPRESSED.

Everyone loves a gadget. But when it's in an automobile, does it make for a better driving experience? It's a question we ask every day. When the answer is yes, we strive to make it seamless, intuitive and, of course, just a little bit awe-inspiring. The LS showcases many of our most advanced innovations. Available features like the Advanced Parking Guidance System⁸ that uses sonar to help drivers parallel park-hands-free; and Lane Keep Assist with Lane Departure Warning? which helps keep drivers from accidentally veering out of their lane of travel. And you can connect 24 hours a day with available Lexus Enform's™^{10,11} Destination Assist–which offers a live response center agent to assist with navigation details. Similarly, Safety Connect^{™10,12} can help link you to an agent who can provide emergency assistance at a moment's notice. Among its features, Automatic Collision Notification calls for help if the LS is in a severe rear-end collision or the airbags¹³ have been deployed.

LANE KEEP ASSIST WITH DRIVER ATTENTION MONITOR

a la la l

Part of the available Advanced Pre-Collision System,¹⁵ available Lane Keep Assist with Lane Departure Warning⁹ uses a camera to watch lane markings. When the system determines you are drifting, the feature warns, then physically steers the vehicle back into place. Available Driver Attention Monitor¹⁶ uses a camera and near-infrared illumination to continuously monitor the position of your face. If your face is turned away from the road when the LS's radar detects an object ahead, you're instantly alerted.

MODE

AVAILABLE ADVANCED PARKING GUIDANCE SYSTEM⁸

Once the vehicle's frame is aligned on the navigation screen, put the LS in reverse and remove your hands from the wheel. A push of a button engages the system, and the vehicle, assisted only by your braking, eases expertly into place.



DYNAMIC RADAR CRUISE CONTROL¹⁴

This available feature uses radar technology to measure the distance between your LS and the vehicle traveling directly ahead. Should your vehicle get closer than your pre-set following distance, the throttle is automatically reduced and brakes are applied. As soon as the road clears, your vehicle returns to your pre-selected speed. ADAPTIVE FRONT LIGHTING SYSTEM AND INTELLIGENT HIGH-BEAM HEADLAMPS

At night, to help illuminate more of the road while cornering, the Adaptive Front Lighting System pivots the left headlamp up to 20 degrees and the right up to 10 degrees. Available intelligent high-beam headlamps,¹⁷ meanwhile, continuously monitor the lights of approaching cars. If an oncoming vehicle is detected, they automatically switch from high to low beam out of consideration for other drivers.

XM NavWeather[™] AND XM NavTraffic[®]

3:00

Time Received 04:01 PM (PDT)

Frida

Sat

72

Depart Serveral TUNE-FI

Oct 31 Nov 01

October 2

Sun

Nov 02

DFSI

TEMP

Forecast

ALBANY, NY

Current

8°C/46°F

70 OUT 77.

The LS comes equipped with a standard backup camera¹⁸ and offers available XM[®] Radio;^{19,20,21} XM NavTraffic^{19,21} and XM NavWeather^{19,21} capabilities. These features can provide helpful, real-time traffic and weather updates to the Navigation System¹⁹ including warnings for drivers about upcoming storms and road congestion.

FOR WHEN THE ROAD PLAYS HARD TO GET.

Roads can be coy and difficult. They can be slippery, hide under snow and twist and turn away. So, for this purpose, the LS Line comes prepared—including the LS 600h L, the world's first all-wheel drive V8 hybrid. This system uses a sophisticated torque-sensing TORSEN® limitedslip center differential²² to automatically distribute power as needed between the front and rear axles. All-wheel drive then works in conjunction with Traction Control to transfer power to the wheel with the best grip. This helps enhance the vehicle's traction

and control during acceleration and cornering.

AWD

With the all-wheel drive (AWD) system available on the LS, the torque distribution between the front and rear wheels changes in accordance to the current driving situation. For example, during straight-line driving, the torque distribution ratio remains at 40/60 (front/rear). However, when the LS is accelerating through a turn, the torque distribution ratio changes to help suppress understeer of the vehicle as well as enhance control.

SOME DETAILS REQUIRE THE ONE THING ROBOTS LACK: PASSION.

As forward-thinking as the LS is, building it to our standards required returning to a time when passion and craftsmanship prevailed. We did it by recruiting 10 experts to become master craftsmen to oversee all aspects of the LS's development. Their passion is apparent throughout. The steering wheel's leather is hand-buffed for hours with a soft bristle. The headlamps were painstakingly developed to accurately mimic the look and effect of Baccarat crystal. And for consistency in color and grain, all the interior wood trim is hand-selected. As a final quality check, each LS is individually track tested before release–extraordinary for any production vehicle. Our thinking? Designers who are passionate about their automobiles lead to drivers who are passionate about their LS.



LS 460 PACKAGES*

SPORT PACKAGE (RWD only)

Brembo³ brakes

19-in 10-split-spoke forged alloy wheels⁴ with summer tires

Sport-tuned air suspension

Sport exterior trim and grille

Black with Saddle Tan Accent perforated leather interior trim, matte dark brown ash burl wood interior trim, Sport front seats and heated Sport steering wheel with paddle shifters

COMFORT PACKAGE

Wood- and leather-trimmed heated steering wheel (Standard on AWD)

Climate-comfort front seats with heat/cool knob, heated rear seats

Intuitive Parking Assist

Power rear sunshade

Headlamp washers

Power door closers and one-touch power trunk open/close

COMFORT PLUS PACKAGE

Includes all Comfort Package features plus:

Semi-aniline leather-trimmed interior

Climate-comfort power rear seats with power-adjustable butterfly headrests, memory and power lumbar massage and adjustment for outboard seats Rear-seat side airbags (SRS)¹³

NAVIGATION SYSTEM/MARK LEVINSON REFERENCE SURROUND SOUND AUDIO SYSTEM PACKAGE

HDD Navigation System¹⁹ including voice command, color LCD display and Enhanced Bluetooth® technology²³

Lexus Enform^{10,11} offers Destination Assist, eDestination and Lexus Insider. Subscription required after one year

XM NavTraffic,^{19,21} XM NavWeather^{19,21} and XM[®] Sports and Stocks.^{19,21} Subscription required after 90 days

Mark Levinson 19-speaker Reference Surround Sound Audio System⁷ with in-dash, single-feed, six-disc DVD/CD auto-changer

NAVIGATION SYSTEM/MARK LEVINSON REFERENCE SURROUND SOUND AUDIO SYSTEM/ADVANCED PARKING GUIDANCE SYSTEM PACKAGE

Includes all Navigation System/Mark Levinson Reference Surround Sound Audio System Package features plus:

Advanced Parking Guidance System⁸

LS 460 & LS 460 L PACKAGES

APPEARANCE PACKAGE

19-in five-spoke alloy wheels (RWD)⁴ or 18-in 10-spoke alloy wheels (AWD)⁴ Sport exterior trim and grille

COLD WEATHER PACKAGE

- Windshield-wiper deicer
- Enhanced interior heater

Higher-capacity battery

LS 460 L PACKAGES*

REAR-SEAT UPGRADE PACKAGE24

Semi-aniline leather-trimmed interior with Alcantara[®] headliner

Power rear-door sunshades

Four-zone automatic climate control with interior air filter, smog sensor, automatic recirculation mode, rear-seat Air Purifier and cool box

Climate-comfort power rear seats with power-adjustable butterfly rear headrests, memory and power lumbar massage and adjustment for outboard seats

Rear-seat audio controls

Rear-seat side airbags (SRS)¹³

LUXURY PACKAGE

Semi-aniline leather-trimmed interior with Alcantara® headliner Power rear-door sunshades

EXECUTIVE-CLASS SEATING PACKAGE (special order only)²⁴

interior air filter, automatic recirculation mode and rear-seat Air Purifier

butterfly headrests, memory and left-rear power lumbar massage and adjustment

Rear-seat wood-trimmed table and cool box

audio controls and wireless headphones²⁵

Power rear-door sunshades

Rear-seat side airbags (SRS)¹³

LS 600h L PACKAGES*

PREMIUM PACKAGE II

Four-zone automatic climate control with interior air filter, smog sensor, automatic recirculation mode and rear-seat Air Purifier

Rear-Seat Entertainment System (RSES) with power nine-inch screen, rear-seat audio controls and wireless headphones²⁵

Climate-comfort power rear seats with power-adjustable butterfly headrests, memory and power lumbar massage and adjustment for outboard seats Rear-seat side airbags (SRS)¹³

EXECUTIVE-CLASS SEATING PACKAGE (special order only)

Four-person seating with rear fixed console⁶

Four-zone automatic climate control with rear-seat infrared temperature sensor, interior air filter, smog sensor, automatic recirculation mode and rear-seat Air Purifier

Climate-comfort power rear seats with power-adjustable butterfly headrests, memory and left-rear power lumbar massage and adjustment

Right-rear power recliner with multifunction massager, adjustment and leg rest^{5,6} Rear-seat wood-trimmed table

DVD Rear-Seat Entertainment System (RSES) with power nine-inch screen, audio controls and wireless headphones²⁵

18 x 7.5-in 10-spoke alloy wheels⁴ with 235/50VR18 all-season tires⁴ Rear-seat side airbags (SRS)¹³

FNGINE

LS 460. LS 460 L

DISPLACEMENT 4.6 liters (281 cubic inches) HORSEPOWER AT RPM

LS 600h L

DISPLACEMENT 5.0 liters (303 cubic inches) ELECTRIC-DRIVE MOTOR TOTAL SYSTEM HORSEPOWER 438 hp1

PERFORMANCE

LS 460. LS 4

0-60 MPH ACCELERATION 5.4 seconds^{1,2} 1/4-MILE ACCELERATION 13.9 seconds^{1,2} TOP TRACK SPEED (electronically limited) 130 mph^{1,2} EPA FUEL ECONOMY ESTIMATES (city/highway) 16/24 mpg²⁶ AERODYNAMIC DRAG COEFFICIENT 0.26 TURNING CIRCLE 36.1 ft (LS 460)

LS 460. LS 4

0-60 MPH ACCELERATION 5.9 seconds^{1,2} 1/4-MILE ACCELERATION 14.3 seconds^{1,2} TOP TRACK SPEED (electronically limited) 130 mph^{1,2} EPA FUEL ECONOMY ESTIMATES (city/highway) 16/23 mpg²⁶ TURNING CIRCLE 37.4 ft (LS 460 38.7 ft (LS 460

LS 600h L

0-60 MPH ACCELERATION	5.5 seconds ^{1,2}
1/4-MILE ACCELERATION	13.8 seconds ^{1,2}
TOP TRACK SPEED (electronically limited)	130 mph ^{1,2}
EPA FUEL ECONOMY ESTIMATES (city/highway)	20/22 mpg ²⁶
AERODYNAMIC DRAG COEFFICIENT	0.27
TURNING CIRCLE	39.4 ft

Four-person seating with rear fixed console⁶

Semi-aniline leather-trimmed interior with Alcantara headliner

Four-zone automatic climate control with rear-seat infrared temperature sensor,

Right-rear power recliner with multifunction massager, adjustment and leg rest^{5,6}

Climate-comfort front and rear seats, power rear seats with power-adjustable

DVD Rear-Seat Entertainment System (RSES) with power nine-inch screen,

- **TYPE** 90° V8, aluminum block and heads, direct and port fuel injection
- VALVETRAIN Four cam, four valves per cylinder, with dual Variable Valve Timing with intelligence and Electronic intake valve timing (VVT-iE)
 - 380 hp @ 6,400 (RWD)¹; 357 hp @ 6,400 (AWD)¹
- TORQUE AT RPM 367 lb-ft @ 4,100 (RWD)¹; 344 lb-ft @ 4,100 (AWD)¹
- EMISSION RATING Certified Ultra-Low Emission Vehicle (ULEV II)
 - TYPE 90° V8, aluminum block and heads, direct and port fuel injection
 - VALVETRAIN Four cam, four valves per cylinder, with dual Variable Valve Timing with intelligence and Electronic intake valve timing (VVT-iE) High-output, permanent-magnet, electric-drive motor with EV mode
- EMISSION RATING Certified Super Ultra-Low Emission Vehicle (SULEV II)

DRIVETRAIN	
	LS 460, LS 460 L
DRIVE WHEELS	Rear, with standard Vehicle Dynamics Integrated Management (VDIM) ²⁷
TRANSMISSION	Eight-speed sequential-shift automatic Electronically Controlled Transmission with intelligence (ECT-i)
FINAL DRIVE RATIO	2.937:1
0 L)	
)	LS 460, LS 460 L AWD
DRIVE WHEELS	Full-time all-wheel drive (AWD) with TORSEN® limited-slip center differential ²² and standard Vehicle Dynamics Integrated Management (VDIM) ²⁷
TRANSMISSION	Eight-speed sequential-shift automatic Electronically Controlled Transmission with intelligence (ECT-i)
FINAL DRIVE RATIO	3.133:1
	LS 600h L
DRIVE WHEELS	Full-time all-wheel drive (AWD) with TORSEN® limited-slip center differential ²² and standard Vehicle Dynamics Integrated Management (VDIM) ²⁷
TRANSMISSION	Electronically controlled Continuously Variable Transmission (ECVT) with Snow mode

STANDARD LUXURY FEATURES

LUXURY AND CONVENIENCE

SmartAccess^{28,29} with push-button Start/Stop

Remote-linked window/moonroof opening and closing

Dual-zone automatic climate control with interior air filter, smog sensor and automatic recirculation mode

Lexus Memory System to control power front seats (except lumbar), outside mirrors and steering wheel

Power tilt-and-telescopic steering column

Power windows and tilt-and-slide moonroof with one-touch open/close

Electrochromic (auto-dimming) inside rearview mirror and outside mirrors

Auto on/off projector-beam headlamps with auto-off delay

Cruise control

Power door closers and power trunk open/close (LS460 L, LS600h L)

HomeLink[®] universal transceiver to operate compatible garage, gate, home lighting and home security systems

Lexus Personalized Settings (LPS) to customize select electronic functions

Power rear sunshade (LS 460 L, LS 600h L); power rear-door sunshades (LS 600h L)

Advanced Parking Guidance System⁸ (LS 600h L)

Intuitive Parking Assist (LS 460 L, LS 600h L)

Front- and rear-lighted vanity mirrors

Power-adjustable, auto-folding outside mirrors with turn indicators, defoggers, puddle lamps and auto tilt-down in reverse Scratch-resistant clearcoat paint

SEATING AND TRIM

Medium brown walnut, dark gray bird's-eye maple or matte dark brown ash burl trim Leather-trimmed interior (LS460, LS460 L); semi-aniline leather-trimmed interior with Alcantara headliner and leather-trimmed instrument panel (LS600h L)

Wood- and leather-trimmed steering wheel (leather-trimmed on LS 460 Sport)

Heated steering wheel (AWD models, LS 460 L, LS 600h L)

Wood-trimmed shift knob with leather (LS 460, LS 460 L) or chrome (LS 600h L)

Wood-trimmed interior assist grips (LS600h L)

16-way driver's (including dual-function lumbar) with auto slide-away and 12-way front passenger's (including lumbar) power seats

Climate-comfort front seats with heat/cool knob (LS460 L, LS600h L)

Heated rear seats and enhanced interior heater (LS 600h L)

Height-adjustable headrests for all seats

COMMUNICATION, AUDIO AND NAVIGATION

HDD Navigation System¹⁹ including voice command, color LCD display with integrated backup camera¹⁸ and Enhanced *Bluetooth* technology²³ (LS600h L)

Lexus Enform^{10,11} with Safety Connect^{10,12} features Destination Assistance, eDestination, Lexus Insider, Automatic Collision Notification, Stolen Vehicle Location, Emergency Assistance Button (SOS) and Enhanced Roadside Assistance³⁰ services (LS 600h L). Subscription required after one year

Multi-information center-console display with integrated backup camera¹⁸ and Enhanced *Bluetooth* technology²³ (LS 460, LS 460 L)

Lexus 10-speaker Premium Sound System with Digital Sound Processor, Automatic Sound Levelizer (ASL), in-dash, single-feed, six-disc CD auto-changer (LS 460, LS 460 L)

Mark Levinson 19-speaker Reference Surround Sound Audio System⁷ with in-dash, single-feed, six-disc DVD/CD auto-changer (LS600h L)

XM Radio.^{19,20,21} Subscription required after 90 days

XM NavTraffic,^{19,21} XM NavWeather^{19,21} and XM Sports and Stocks.^{19,21} Subscription required after 90 days (LS 600h L)

USB input and *Bluetooth* wireless audio³¹ profile for integration of compatible music players with audio system and A/V inputs and rear headphone jacks

STANDARD SAFETY AND SECURITY FEATURES

ACTIVE SAFETY

Vehicle Dynamics Integrated Management (VDIM)²⁷ with Vehicle Stability Control (VSC)²⁷ and Traction Control (TRAC)

Four-wheel ventilated power-assisted disc brakes with Electronic Controlled Braking (ECB), four-sensor, four-channel Anti-lock Braking System (ABS), Brake Assist³² and Electronic Brakeforce Distribution (EBD)

Direct Tire Pressure Monitor System³³

Laminated side glass (LS 460 L, LS 600h L) and water-repellent front-door glass

Rain-sensing intermittent windshield wipers with mist cycle; wiper deicer (LS 600h L)

Rear-window defogger with auto-off timer

High-Intensity Discharge (HID) headlamps; with dynamic auto leveling (LS 460, LS 460 L)

Intelligent high-beam headlamps¹⁷ (LS460 L, LS600h L)

LED headlamps with dynamic auto leveling (LS 600h L)

Dual-swivel Adaptive Front Lighting System (AFS) with headlamp washers (LS 460 L. LS 600h L)

Daytime running lights and integrated foglamps

LED taillamps

PASSIVE SAFETY

Driver's and front passenger's advanced airbag system (SRS)¹³ with front passenger's twin-chamber airbag (SRS)¹³

Front seat-mounted side airbags (SRS)¹³

Driver's and front passenger's knee airbags (SRS)¹³

Front and rear side curtain airbags (SRS)¹³

Advanced active front headrests³⁴

Three-point seatbelts for all seating positions, pre-tensioners with force limiters for front and outboard rear seats

Automatic Locking Retractor/Emergency Locking Retractor (ALR/ELR) seatbelts for rear outboard seating positions. Emergency Locking Retractor (ELR) only for driver's seat

Height-adjustable front shoulder belt anchors

Child Restraint Seat (CRS) tether anchor brackets for rear outboard seating positions

Highly rigid body structure with front and rear crumple zones

Side-impact door beams

Reinforcements in pillars and door sills

Impact-dissipating upper interior trim

Collapsible steering column

SECURITY

Safety Connect^{10,12} features Automatic Collision Notification, Stolen Vehicle Location, Emergency Assistance Button (SOS) and Enhanced Roadside Assistance³⁰ services. Subscription required after one year Vehicle theft-deterrent and engine-immobilizer system²⁹

Emergency interior trunk release

First aid kit

Tool kit

INSTRUMENTATION AND CONTROLS

Steering-wheel-mounted audio, brake hold and display controls Electronic TFT (Thin Film Transistor) multi-information display Electroluminescent (LS 460, LS 460 L) instrumentation

Electronic TFT instrumentation (LS 600h L)

Illuminated interior electronic trunk-lid and fuel-filler door releases

ECO indicator (LS 460, LS 460 L); ECO mode and indicator (LS 600h L)

*Please see back cover for more information regarding options/packages.

GENERAL

CH

.

ITPE	Five-passenger luxury sedan, available four- passenger premium configuration (LS 460 L, LS 600h L) ⁶		
CONSTRUCTION	Welded-steel unibody		
CURB WEIGHT	GHT 4,244 lb (1,925 kg) (LS 460) 4,641 lb (2,105 kg) (LS 460 AWD) 4,332 lb (1,965 kg) (LS 460 L) 4,740 lb (2,150 kg) (LS 460 L AWD) 5,203 lb (2,360 kg) (LS 600h L)		
CHASSIS			
SUSPENSION	Front: Independent upper and lower multi-link double-joint suspension arms with stabilizer bar		
	Rear: Independent multi-link suspension with stabilizer bar		
	Height-adjustable Adapative Variable Air Suspension (AVS) with electronically modulated damping (LS600h L, LS460 AWD, LS460 L AWD, available LS460 L)		
	Sport-tuned, height-adjustable Adapative Variable Air Suspension (AVS) with electronically modulated damping (LS 460 Sport)		
STEERING	Electronic Power Steering system (EPS) 3.2 turns lock-to-lock (LS 460, LS 460 L)		
	Variable Gear-Ratio Steering (VGRS), 2.5–3.5 turns lock-to-lock (available LS 460 L), 2.3–3.7 turns lock-to-lock (LS 600h L)		
BRAKES	Four-wheel power-assisted disc brakes with Electronic Controlled Braking (ECB), four- sensor, four-channel Anti-lock Braking System (ABS), Electronic Brakeforce Distribution (EBD) and Brake Assist ³²		
	13.1-in ventilated front ³ 12.4-in ventilated rear discs (LS 460, LS 460 L)		
	14.1-in ventilated front, ³ 13.2-in ventilated rear discs (AWD models, LS 600h L)		
	14.2-in drilled rotors with six-piston-opposed aluminum calipers, high-friction brake pads, ³ front. 13.6-in drilled rotors with two-piston- opposed aluminum calipers, high-friction brake pads, ³ rear (LS 460 Sport)		
	Regenerative braking function (LS 600h L)		
WHEELS AND TIRES	18 x 10-in 10-spoke alloy wheels ⁴ with 235/50VR18 all-season tires. ⁴ Full-size spare tire on alloy wheel (LS 460, LS 460 L, available LS 600h L)		
	19 x 8.0-in five-spoke alloy wheels ⁴ with 245/45VR19 all-season tires (Appearance Package) ^{4†}		
	19 x 8.0-in seven-spoke alloy wheels ⁴ with 245/45VR19 all-season tires (LS 600h L) ⁴		
	19-in 10-spoke forged alloy wheels ⁴ with 245/45YR19 summer tires (LS 460 Sport) ⁴		

*Please see back cover for more information regarding options/packages †Not available on AWD model.

BODY AND DIMENSIONS

HEADROOM front/rear 38.0/37.9 in (965/964 mm)	SHOULDER ROOM front/rear 58.5/56.9 in (1,487/1,446 mm) (LS 460) 58.5/56.3 in (1,487/1,432 mm) (LS 460 L, LS 600h L)
HEIGHT 58.1 in (1,475 mm) (LS 460) 58.3 in (1,480 mm) (LS 600h L)	HIP ROOM front/rear 55.4/55.5 in (1,407/1,410 mm)
LS 460	
TRUNK CAPACITY 18.0 cu ft (510 L) (LS 460)	
FUEL-TANK CAPACITY —— 22.2 gal (84 L)	
22.2 gui (0+ L)	
WHEELBAS	SE 116.9 in (2,970 mm) (LS 460)
OVERALL LENGTH	199.2 in (5,060 mm) (LS 460)
LS 460 L, LS 600h L TRUNK CAPACITY 18.0 cu ft (510 L) (LS 460 L) 15.5 cu ft (439 L) (LS 460 L with Re Executive-Class Seating Package)*24	ar-Seat Upgrade Package or
FUEL-TANK CAPACITY 22.2 gal (84 L)	
WHEELBASE	: 121.7 in (3,090 mm) (LS 460 L, LS 600h L)

WD,

ally

ke



18-inch 10-spoke alloy wheel⁴ STANDARD LS 460 AND LS 460 L AVAILABLE LS 600h L



19-in 10-split-spoke forged alloy wheel⁴ STANDARD LS 460 SPORT

19-inch five-spoke alloy wheel⁴ AVAILABLE LS 460 AND LS 460 L*



19-in 15-spoke chrome-finished alloy wheel⁴

AVAILABLE




19-inch seven-spoke alloy wheel⁴ STANDARD LS 600h L



18-inch Teleios alloy wheel⁴ AVAILABLE[†]


EXTERIOR COLORS



INTERIOR COLORS



WOOD TRIM





Satin Cashmere

Metallic**





Peridot Mica**

Deep Sea Mica^{††}

Smoky Granite Mica

Black Opal Mica^{‡**}

COLOR AVAILABILITY	Parchment Leather	Light Gray Leather	Alabaster Leather	Black Leather	Black with Saddle Tan Accent Leather ^{‡‡}
Mercury Metallic				•	
Starfire Pearl	•	•	•	-	
Obsidian	•	•	•	•	•
Blue Harbor Metallic ^{‡**}	•	•	•	•	
Truffle Mica**	•			•	
Matador Red Mica ⁺⁺	•	•	-	-	•
Satin Cashmere Metallic**	•				
Peridot Mica**	•		•	•	
Deep Sea Mica ⁺⁺				•	
Smoky Granite Mica			•	•	
Black Opal Mica ^{‡**}	•		•	•	
Medium Brown Walnut	•			-	
Dark Gray Bird's-Eye Maple		•			
Matte Dark Brown Ash Burl					

<text>



Lexus dealer for details. Lexus reminds you to wear seatbelts, secure children in rear seat, obey all traffic laws and drive responsibly. For more information, call 800-USA-LEXUS (872-5398) or visit lexus.com. To learn more about your financing options, contact your Lexus dealer or call Lexus Financial Services at 800-874-7050.

