

2011 LEXUS

THE 2011 SLINE

WHICHEVER path you choose, the innovation and driving-inspired performance of an IS guarantees one thrilling ride. But each IS model also stands alone—projecting a singular personality and unique appeal. The ISF is the fastest, most dominant performance sedan we've created to date. The IS sedan's design was inspired by the exclusive world of competitive racing. And the ISC features a precision-engineered retractable hardtop that transforms your coupe into a convertible in 20 seconds flat. Despite their differences, each is crafted purely for driving pleasure.







See disclaimers on page 82.

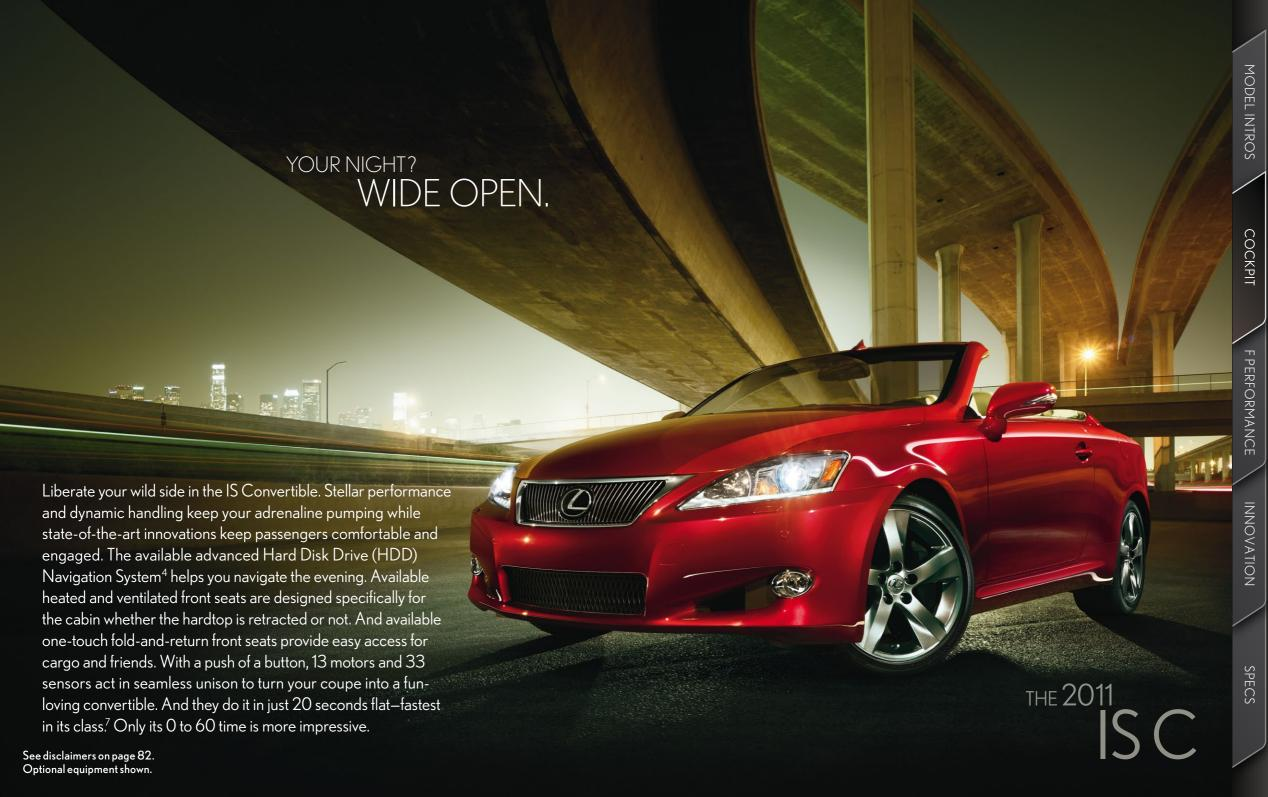






ULTIMATELY, the IS is designed for the bold pursuit of pleasure. And for drivers and passengers, there are reminders at every turn. The snug cockpit feel of the interior. Bolstered seats wrapped in rich leather trim.

The astonishing clarity of the available Mark Levinson® Premium Surround Sound Audio System.<sup>3</sup> Even the available Navigation System<sup>4</sup> is geared for exhilaration. It's our most advanced yet, and with Lexus Enform, <sup>®5,6</sup> Destination Assist, a simple touch of the screen can help you find restaurants, hotels or clubs with intuitive ease.






# YOUR NEW COMFORT ZONE

For a car that was inspired by competitive racing, the last thing you'd expect would be an indulgent, comfortable cabin. But the IS is full of surprises. Dual-zone climate control is designed to automatically react to changes due to air temperature or sunlight in any of the models—or when the IS C's top is lowered or raised. The climatecontrol system also uses a humidity sensor and a microdust and pollen filter. In the ISF and IS 350 sedan and convertible, a smog sensor is designed to detect and help block hydrocarbons from entering the cabin.

The seats and steering wheel are carefully thought-out as well and beg for long drives on winding roads. The steering wheel is smaller in diameter like a race car's and is bound in leather trim for a firm grip. The seats are bolstered to help hold drivers in place around curves and are also wrapped in leather hand-chosen from premium full-grain stocks. One last detail you'll definitely want to put your hands on: a leather-and-chrome-trimmed shift knob. Putting the IS in gear is now more tempting than ever.

# THE 2011

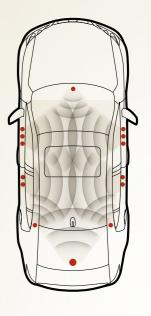










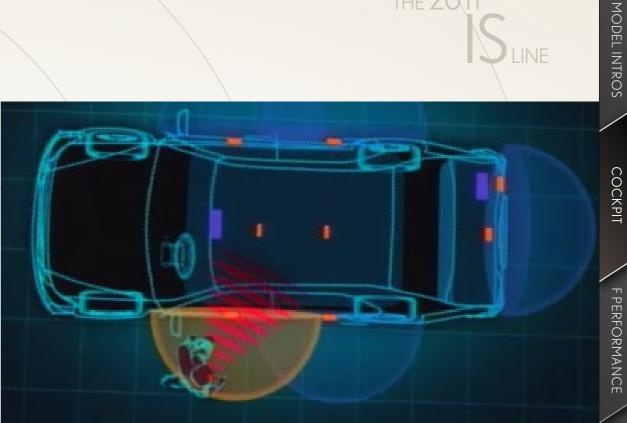


To create some of the finest sound possible outside of a recording studio, each IS offers an available Mark Levinson® Premium Surround Sound Audio System.<sup>3</sup> For optimum audio quality, the IS has been designed with multiple sound-absorbing materials to help quiet the cabin from unwanted noise. It then delivers rich, clear sound through the carefully arranged speakers. The vehicles are also outfitted to play music from your iPod®8 or MP3 player, and every IS offers a standard USB port that allows you to charge and control your iPod<sup>8</sup> from the vehicle's audio controls or available Navigation System.<sup>4</sup> There's also a convenient Bluetooth® audio9 wireless connection that's available for compatible devices.





TWENTY FEET AWAY AND YOU'RE STILL THE CENTER OF ATTENTION.



As you approach your IS, the vehicle is already preparing for your arrival. From up to 20 feet away, SmartAccess<sup>10,11</sup> automatically transmits a secure signal directly from your key fob to the IS. As you approach, SmartAccess<sup>10,11</sup> activates the vehicle's lighting sequence and illuminates points of entry-the first being the exterior

puddle lights. When your hand touches the door handle, the door instantly unlocks for quick entry. Once inside, just press the brake pedal with your foot and the IS's ignition button glows green-meaning the engine is primed and ready to growl. No key is needed. With a simple push of the button, you're off.






INSPIRED by the unforgiving track of Fuji International Speedway, Lexus F Performance offers a range of ways to take the responsiveness and styling of your IS to the next level. Want more of an exclusive look? The F Sport package can provide it, along with suspension and steering tuned by the same engineers who worked on the LFA. For an even higher

level of performance, consider F Sport<sup>TM</sup> Equipment.<sup>12,13</sup> This selection of track-tested components has been proven to enhance both agility and braking performance. Finally, there's the IS F, the most aggressive performance sedan Lexus has ever built, representing the pinnacle of power, nimbleness and aerodynamics.





# F SPORT™ EQUIPMENT




AUTHENTIC. RACE-INSPIRED. EXCLUSIVE.

Along with the other available accessories and options, Lexus offers F Sport Equipment 12,13 specifically designed for your IS. Track-proven to significantly improve agility and braking times, these high-grade components are designed to meet the demands of the true performance enthusiast. SPORT







The IS design was inspired by the world of competitive racing and proof is just an arm's length away. It comes available with a six-speed paddle-shift-sequential automatic transmission that benefits from steering-wheel-mounted paddle shifters. Shifting gears right at your fingertips allows drivers to quickly upshift or downshift without taking their hands off the wheel—a feature professional race car drivers appreciate. The rear-wheel drive (RWD) IS 250 features a standard six-speed manual transmission. Its close gear ratios and short throws help the driver get the most dynamic performance out of its responsive V6.

IS 250 & 350 shown

# GET TO KNOW THE ROAD. INTIMATELY.

In the battle against the elements, the IS comes armed with several traction-boosting features. The IS 250 and 350 sedans are available with all-wheel drive. When faced with slick road surfaces, AWD varies engine power to both the front and rear axles based on many factors such as steering, throttle position, and wheel and vehicle speed. This can help provide significantly enhanced traction and control. Across the IS Line, all models include Vehicle Dynamics Integrated Management (VDIM).18 VDIM uses a sophisticated network of sensors to anticipate a skid even before it occurs. When VDIM detects a potential loss of traction, it seamlessly coordinates steering, braking, Vehicle Stability Control (VSC)<sup>18</sup> and Traction Control (TRAC) to help the driver maintain command of the vehicle.





Brembo® produced a special braking system<sup>19</sup> for the IS F that features massive six-piston aluminum calipers that clamp 14.2-inch cross-drilled rotors in front and two-piston calipers with 13.6-inch cross-drilled rotors in the rear. The result: brakes as powerful as the IS engine. The IS 350 and IS 350 C employ opposed four-piston front calipers on large rotors to better handle the power of its engine. And on the IS 250 (front), IS 350 and IS C, ventilated disc brakes help dissipate heat and help provide outstanding braking.

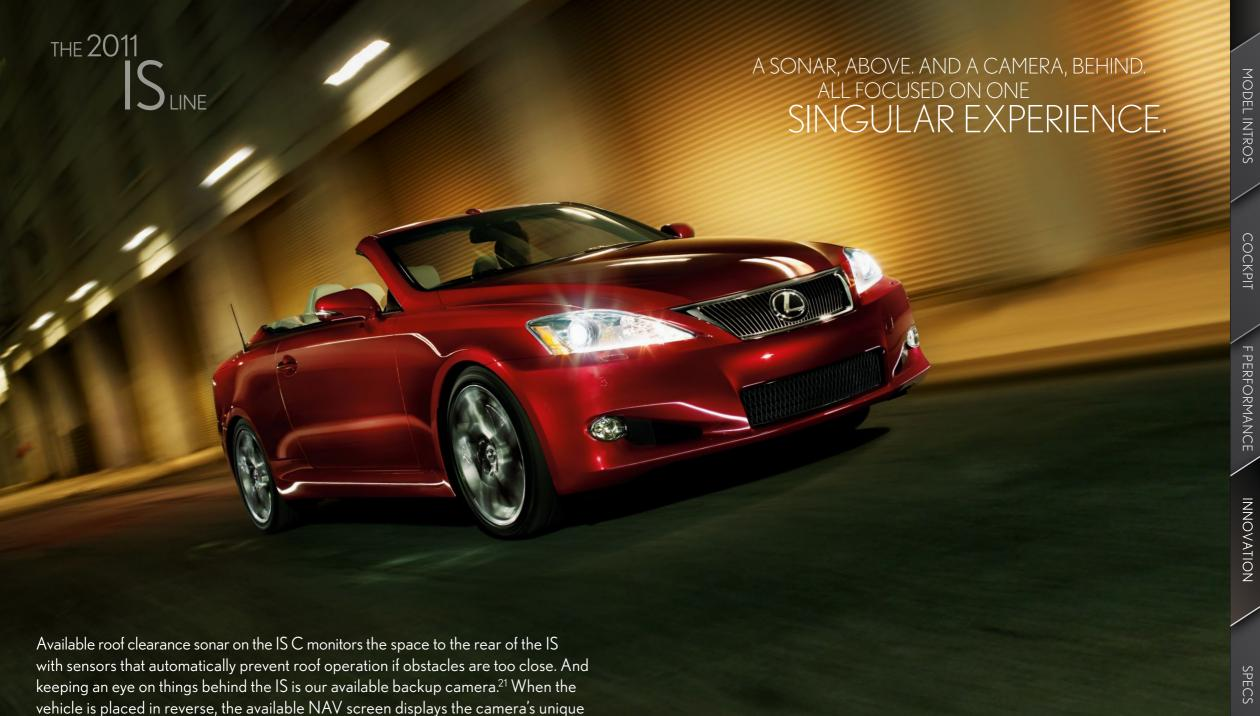


IS 350 shown
See disclaimers on page 82.
Optional equipment shown.









wide-angle view from just above the rear license plate.

IS C shown

See disclaimers on page 82. Optional equipment shown.



LEXUS ENFORM®


# DESIGNED TO HELP SIMPLIFY YOUR LIFE.

With the available Lexus Enform<sup>5,6</sup> system, you can speak to a live service agent, 24 hours a day, seven days a week. You don't have to memorize any numbers, navigate through seemingly endless screens—or even have your cell phone with you. Need an address? Simply select Destination Assist on the available navigation screen for live assistance. Once you've decided on a location, your agent can send the turn-by-turn directions straight to your vehicle's Navigation System.<sup>4</sup> Planning a trip? You also have the option of pre-selecting up to 200 destinations yourself online and having them all sent to your vehicle.

SAFETY CONNECT™

# DESIGNED TO HELP SAFEGUARD YOUR LIFE.

With Safety Connect<sup>5,22</sup> you can receive emergency help at a moment's notice, whether that means assisting the police with locating your stolen vehicle or requesting Enhanced Roadside Assistance<sup>23</sup> for a flat tire. The Safety Connect<sup>5,22</sup> service also features Automatic Collision Notification, which instantly sends a call for help the moment the system senses the vehicle has been in a severe rear-end collision or the airbags<sup>20</sup> have been deployed.





The IS's available voice-activated Hard Disk Drive (HDD) Navigation System<sup>4</sup> is our most advanced to date. It features available XM Sports and Stocks<sup>4,24</sup> for scores and market updates, as well as available XM NavTraffic<sup>®4,24</sup> that provides real-time traffic reports on specific roads and can reroute you around congestion. It also features available XM NavWeather<sup>TM4,24</sup> that can give you real-time weather reports and automatically alert you when you are within 64 miles—and then again within 15.5 miles—of severe weather. Meaning you can spend more quality time in your IS with less threat from congested roads and stormy conditions.\*



IS 350 shown

\*Be sure to obey traffic regulations and maintain awareness of road and traffic conditions.


See disclaimers on page 82. Optional equipment shown.





The racing-inspired IS 250 and IS 350.

Available 3.5-liter 306-horsepower<sup>1</sup> V6 (IS 350). 2.5-liter 204-horsepower<sup>1</sup> V6 (IS 250). Direct injection. Available six-speed automatic. Available sequential-shift paddle shifters. Fourwheel disc brakes. Dual Variable Valve Timing with intelligence (VVT-i). Available F Sport<sup>12,13</sup> suspension. Rear-wheel drive. Available all-wheel drive. Push-button start. Leather-trimmed seats. Available Mark Levinson® Premium Surround Sound Audio System.³ Available backup camera.²¹ Dual-zone automatic climate control. Available heated/ventilated front seats



The uninhibited IS Convertible.

Three-piece aluminum retractable hardtop. Available roof clearance sonar. Available one-touch rear-seat access. Side-impact airbags.<sup>20</sup> Highly rigid, convertible-specific reinforced structure. Convertible-optimized steering and suspension. Convertible-specific wheels. Hill-start Assist<sup>25</sup> for automatic and manual transmission. 3.5-liter 306-horsepower<sup>1</sup> V6 (IS 350 C). 2.5-liter 204-horsepower<sup>1</sup> V6 (IS 250 C). Four-wheel disc brakes. Dual Variable Valve Timing with intelligence (VVT-i). Rear-wheel drive. Push-button start. Available Mark Levinson® Premium Surround Sound Audio System.<sup>3</sup> Available backup camera.<sup>21</sup> Available heated and ventilated front seats specific to the IS C



The imposingly powerful IS F.

V8 engine. 416-horsepower.¹ 371-lb-ft of torque.¹ Titanium intake valves. Eight-speed Sport Direct-Shift transmission. Sequential paddle shifters. Brembo® disc brakes.¹ BBS® 19-inch forged alloy wheels.² Quad tail pipes. Two-stage intake system. Vehicle Dynamics Integrated Management (VDIM)¹ with Sport mode. SmartAccess.¹ Available Dynamic Radar Cruise Control.² Iridium-tipped spark plugs

# INTERIOR COLORS AND WOOD TRIM Ecru Leather



Light Gray Leather





Espresso Bird's-Eye Maple Wood Trim\*

MODEL INTROS

COCKPIT

F PERFORMANCE

INNOVATION

SPECS



Dark Gray Bird's-Eye Maple Wood Trim\*



Black Metallic Finish Trim



\*Available

# IS SEDAN COLOR AND TRIM























SHOULDER ROOM

front/rear

54.4/52.7 in (1,381/1,339 mm)

HIP ROOM

front/rear

54.1/53.7 in (1,374/1,364 mm)

HEADROOM

front/rear

37.2/36.7 in (946/932 mm)

HEIGHT

56.1 in (1,425 mm) (IS RWD, IS 350 AWD) 56.7 in (1,440 mm) (IS 250 AWD)



WIDTH 70.9 in (1,800 mm)

TRUNK CAPACITY 13.3 cu ft (378 L)

FUEL-TANK CAPACITY 17.2 gal (65 L)

**LEG ROOM** 

front/rear

43.9/30.6 in (1,115/777 mm)



WHEELBASE 107.4 in (2,730 mm)

OVERALL LENGTH 180.3 in (4,580 mm)



See disclaimers on page 82. Optional equipment shown.





17-in 10-spoke alloy wheels<sup>28</sup> STANDARD



18-in ISP Mode alloy wheels  $^{14}$  AVAILABLE (RWD)



18-in five-spoke alloy wheels (RWD)<sup>14</sup> with Liquid Graphite finish AVAILABLE



18-in G-Spider alloy wheels<sup>14</sup> AVAILABLE (RWD)



19-in F Sport<sup>TM12,13</sup> full-face forged alloy wheels<sup>26</sup> AVAILABLE



19-in (RWD)<sup>26</sup> or 18-in (AWD)<sup>14</sup> F Sport<sup>TM12,13</sup> forged alloy wheels AVAILABLE

# IS SPECIFICATIONS

### ENGINE

ENGINE	IS 350 / IS 350 AWD
Туре	60° V6, aluminum block and heads, direct and port fuel injection
Displacement	3.5 liters (210 cubic inches)
Valvetrain	Four cam, four valves per cylinder, with dual
	Variable Valve Timing with intelligence (VVT-i)
Compression Ratio	11.8:1
Horsepower at RPM	306 @ 6,400¹
Torque at RPM	277 lb-ft @ 4,8001
Emission Rating	Certified Ultra-Low Emission Vehicle (ULEV II)
ENGINE	IS 250
<b>ENGINE</b> Type	IS 250 60° V6, aluminum block and heads, direct fuel injection
	60° V6, aluminum block and heads, direct fuel injection 2.5 liters (152 cubic inches)
Туре	60° V6, aluminum block and heads, direct fuel injection
Type Displacement	60° V6, aluminum block and heads, direct fuel injection 2.5 liters (152 cubic inches)
Type Displacement	60° V6, aluminum block and heads, direct fuel injection 2.5 liters (152 cubic inches) Four cam, four valves per cylinder, with dual
Type Displacement Valvetrain	60° V6, aluminum block and heads, direct fuel injection 2.5 liters (152 cubic inches) Four cam, four valves per cylinder, with dual Variable Valve Timing with intelligence (VVT-i)
Type Displacement Valvetrain Compression Ratio	60° V6, aluminum block and heads, direct fuel injection 2.5 liters (152 cubic inches) Four cam, four valves per cylinder, with dual Variable Valve Timing with intelligence (VVT-i) 12.0:1
Type Displacement Valvetrain  Compression Ratio Horsepower at RPM	60° V6, aluminum block and heads, direct fuel injection 2.5 liters (152 cubic inches) Four cam, four valves per cylinder, with dual Variable Valve Timing with intelligence (VVT-i) 12.0:1 204 @ 6,400¹

#### PERFORMANCE

PERFORMANCE 0-60 MPH Acceleration  1/4 Mile Acceleration  Top Track Speed (electronically limited) EPA Fuel Economy Estimates (city/highway/combined) Aerodynamic Drag Coefficient Turning Circle	IS 350 / IS 350 AWD 5.6 seconds <sup>1,2</sup> 5.7 seconds <sup>1,2</sup> (IS 350 AWD) 13.9 seconds <sup>1,2</sup> 14.1 seconds <sup>1,2</sup> (IS 350 AWD) 144 mph <sup>1,2</sup> 131 mph <sup>1,2</sup> (IS 350 AWD)  20/27/22 mpg <sup>29</sup> 0.28 33.5 ft 34.8 ft (IS 350 AWD)	PERFORMANCE 0-60 MPH Acceleration 1/4 Mile Acceleration Top Track Speed (electronically limited) EPA Fuel Economy Estimates (city/highway/combined) Aerodynamic Drag Coefficient Turning Circle	IS 250 A/T RWD 7.9 seconds <sup>1,2</sup> 16.0 seconds <sup>1,2</sup> 140 mph <sup>1,2</sup> 21/30/24 mpg <sup>29</sup> 0.28 33.5 ft
PERFORMANCE 0-60 MPH Acceleration 1/4 Mile Acceleration Top Track Speed (electronically limited) EPA Fuel Economy Estimates (city/highway/combined) Aerodynamic Drag Coefficient Turning Circle	IS 250 M/T RWD 7.9 seconds <sup>1,2</sup> 16.0 seconds <sup>1,2</sup> 144 mph <sup>1,2</sup> 19/27/22 mpg <sup>29</sup> 0.28 33.5 ft	PERFORMANCE 0-60 MPH Acceleration 1/4 Mile Acceleration Top Track Speed (electronically limited) EPA Fuel Economy Estimates (city/highway/combined) Aerodynamic Drag Coefficient Turning Circle	IS 250 AWD 8.3 seconds <sup>1,2</sup> 16.3 seconds <sup>1,2</sup> 131 mph <sup>1,2</sup> 20/27/22 mpg <sup>29</sup> 0.28 34.8 ft

#### DRIVETRAIN

DRIVETRAIN	IS 350	
Transmission	Six-speed paddle-shift-sequential automatic Electronically Controlled Transmission with intelligence (ECT-i)	
Drive Wheels Final Drive Ratio	Rear-wheel drive 4.083:1	
DRIVETRAIN	IS 350 AWD	
Transmission	Six-speed paddle-shift-sequential automatic Electronically Controlled Transmission with intelligence (ECT-i)	
Drive Wheels Final Drive Ratio	Full-time all-wheel drive	
DRIVETRAIN Transmission	IS 250 A/T RWD Six-speed paddle-shift sequential automatic Electronically Controlled Transmission with intelligence (ECT-i)	
Drive Wheels Final Drive Ratio	Rear-wheel drive 3.909:1	
DRIVETRAIN Transmission	IS 250 M/T RWD Six-speed manual transmission	
Drive Wheels	Rear-wheel drive	
Final Drive Ratio	3.727:1	
DRIVETRAIN	IS 250 AWD	
Transmission	Six-speed paddle-shift sequential automatic Electronically Controlled Transmission with intelligence (ECT-i)	
Drive Wheels	Full-time all-wheel drive	
Final Drive Ratio	4.100:1	

#### GENERAL

Туре	Five-passenger luxury sport sedan
Construction	Welded steel unibody
Curb weight	IS 350 3,527 lb (1,600 kg)
	IS 350 AWD 3,703 lb (1,656 kg)
	IS 250 M/T RWD 3,455 lb (1,567 kg)
	IS 250 A/T RWD 3,435 lb (1,558 kg
	IS 250 AWD 3,651 lb (1,656 kg)

#### **CHASSIS**

CHASSIS	IS 350
Suspension (front)	Independent, double-wishbone with coil springs, monotube gas-pressurized shock absorbers and hollow stabilizer bar
Suspension (rear)	Independent, multi-link with coil springs, inverted monotube gas-pressurized shock absorbers and stabilizer bar
Steering	Electronic Power Steering (EPS) system. 2.9 turns lock to lock
Brakes	Four-wheel power-assisted discs, four-sensor, four-channel Anti-lock Braking System (ABS), Electronic Brakeforce Distribution (EBD) and Brake Assist <sup>30</sup>
Brake Size	Four-piston front calipers. 13.1-in front, 12.2-in rear ventilated discs
Wheels and Tires	$17 \times 8.0$ -in $10$ -spoke alloy wheels with $225/45VR17$ all-season tires $^{28}$ front,
	245/45VR17 all-season tires rear <sup>28</sup> (RWD)
	$17 \times 8.0$ -in $10$ -spoke alloy wheels with $225/45VR17$ all-season tires $^{28}$ (AWD)
CHASSIS	IS 250
Suspension (front)	Independent, double-wishbone with coil springs, monotube gas-pressurized shock absorbers and hollow stabilizer bar
Suspension (rear)	Independent, multi-link with coil springs, inverted monotube gas-pressurized shock absorbers and stabilizer bar
Steering	Electronic Power Steering (EPS) system. 2.9 turns lock to lock
Brakes	Four-wheel power-assisted discs, four-sensor, four-channel Anti-lock Braking System (ABS), Electronic Brakeforce Distribution (EBD) and Brake Assist <sup>30</sup>
Brake Size	Two-piston front calipers. 11.6-in ventilated front, 11.4-in solid rear discs
Wheels and Tires	$17 \times 8.0$ -in $10$ -spoke alloy wheels with $225/45VR17$ all-season tires <sup>28</sup> front, $245/45VR17$ all-season tires rear <sup>28</sup> (RWD)
	17 x 8.0-in 10-spoke alloy wheels with 225/45VR17 all-season tires <sup>28</sup> (AWD)

## IS STANDARD LUXURY FEATURES

#### LUXURY AND CONVENIENCE

SmartAccess<sup>10,11</sup> with push-button Start/Stop

Dual-zone automatic climate control with interior air filter (IS 250)

Dual-zone automatic climate control with interior air filter, smog sensor and automatic recirculation mode (IS 350)

Tilt-and-telescopic steering column

Power tilt-and-slide moonroof with one-touch open/close and sliding sunshade

Power windows with one-touch auto open/close feature

Remote-linked window and moonroof opening

Retained accessory power for windows and moonroof

Electrochromic (auto-dimming) inside rearview mirror

Power door locks

Cruise control

Center console with sliding armrest, storage bin, USB and minijack input and accessory outlet

Foldable front-door storage pockets

HomeLink® universal transceiver to operate compatible garage, gate, home lighting and home security systems

Illuminated entry system

Dual chrome exhaust tips

Trunk pass-through

#### SEATING AND TRIM

Black metallic—finish interior trim
Leather-trimmed interior
Leather-trimmed steering wheel and shift knob
10-way driver's and front passenger's (including lumbar) power seats
Heated front seats (IS 250 AWD & IS 350 AWD)

Height-adjustable headrests for all seats with foldable rear headrests

#### COMMUNICATION, AUDIO AND NAVIGATION

Lexus 13-speaker Premium Sound System with Automatic Sound Levelizer (ASL) and in-dash, single-feed, six-disc CD auto-changer XM Radio.<sup>4,24</sup> Subscription required. 90-day trial subscription included USB and auxiliary iPod<sup>®8</sup>/MP3/Windows Media<sup>®</sup> Audio (WMA) port Bluetooth<sup>®</sup> technology<sup>31</sup>

#### INSTRUMENTATION AND CONTROL

Steering-wheel-mounted audio and display controls
Electroluminescent instrumentation with start-up sequence
Automatic on/off projector-beam headlamps with 30-second delay
Illuminated interior electronic trunk-lid and fuel-filler door releases
Lexus Personalized Settings (LPS)<sup>32</sup> to customize select electronic functions

# IS STANDARD SAFETY AND SECURITY FEATURES ACTIVE SAFETY

Vehicle Dynamics Integrated Management (VDIM)<sup>18</sup> with cutoff switch

Traction Control (TRAC)

Four-wheel power-assisted disc brakes

Four-sensor, four-channel Anti-lock Braking System

Brake Assist 30

Electronic Brakeforce Distribution (EBD)

Direct Tire Pressure Monitor System<sup>33</sup>

Water-repellent front-door glass

Daytime running lights

Integrated foglamps

LED taillamps

Variable intermittent windshield wipers with mist cycle

Rear-window defogger with auto-off timer

Power-adjustable outside mirrors with defoggers and puddle lamps; integrated turn indicators

SmartStop Technology<sup>34</sup>

#### PASSIVE SAFETY

Driver's and front passenger's advanced airbag system (SRS) $^{20}$  with front passenger's twin-chamber airbag (SRS) $^{20}$ 

Front seat-mounted side airbags  $(SRS)^{20}$ 

Front and rear side curtain airbags (SRS)<sup>20</sup>

Driver's and front passenger's knee airbags (SRS)<sup>20</sup>

Three-point seatbelts for all seating positions, pre-tensioners with force limiters for front and outboard rear seats

Automatic Locking Retractor/Emergency Locking Retractor (ALR/ELR) seatbelts for all passenger seating positions.

Emergency Locking Retractor (ELR) only for driver's seat

Height-adjustable front shoulder belt anchors

Child Restraint Seat (CRS) tether anchor brackets for rear outboard seating positions

Highly rigid body structure with front and rear crumple zones

Side-impact door beams

Reinforcements in pillars

Impact-dissipating upper interior trim

Collapsible steering column

#### **SECURITY**

Safety Connect<sup>TM5,22</sup> offers Automatic Collision Notification, Stolen Vehicle Location, an Emergency Assistance Button (SOS) and Enhanced Roadside Assistance<sup>23</sup> connectivity. Subscription required. One-year trial subscription included Vehicle theft-deterrent and engine immobilizer system<sup>11</sup>

Tool kit

First aid kit

Emergency interior trunk release



















#### INTERIOR COLORS AND WOOD TRIM



Black Leather



Alabaster Leather



Light Gray Leather\*



Saddle Tan Leather\*



Dark Gray Bird's-Eye Maple Wood Trim\*



Espresso Bird's-Eye Maple Wood Trim\*



Black Metallic Finish Trim

COLOR AVAILABILITY	Black Leather	Alabaster Leather	Light Gray Leather*	Saddle Tan Leather*
Tungsten Pearl		-	-	•
Starfire Pearl				
Deep Sea Mica				
Cerulean Blue Metallic				
Matador Red Mica				
Smoky Granite Mica				
Obsidian				•
Dark Gray Bird's-Eye Maple Wood Trim*			-	
Espresso Bird's-Eye Maple Wood Trim*				
Black Metallic Finish Trim	-			

\*Available

MODEL INTROS

COCKPIT

F PERFORMANCE

SHOULDER ROOM

front/rear

54.2/44.7 in (1,378/1,136 mm)

HIP ROOM

front/rear

54.3/43.3 in (1,378/1,101 mm)

**HEADROOM** 

front/rear


38.3/36.1 in (974/918 mm)

mm)

55.7 in (1,415 mm)

HEIGHT

WIDTH 70.9 in (1,800 mm)







17-in 10-spoke alloy wheels<sup>28</sup> STANDARD



18-in five-spoke alloy wheels<sup>14</sup> AVAILABLE



19-in F Sport<sup>TM12,13</sup> full-face forged alloy wheels<sup>26</sup> AVAILABLE



18-in ISP Mode alloy wheels<sup>14</sup> AVAILABLE



18-in G-Spider alloy wheels<sup>14</sup> AVAILABLE



19-in F Sport<sup>™12,13</sup>10-spoke forged alloy wheels<sup>26</sup> AVAILABLE

#### IS C SPECIFICATIONS

#### **ENGINE**

**ENGINE** IS 350 C

Type 60° V6, aluminum block and heads, direct and port fuel injection

Displacement 3.5 liters (210 cubic inches) Valvetrain Four cam, four valves per cylinder,

with dual Variable Valve Timing with intelligence (VVT-i)

Compression Ratio

Horsepower at RPM 306 @ 6,4001 Torque at RPM 277 lb-ft @ 4.8001

**Emission Rating** Certified Ultra-Low Emission Vehicle (ULEV II)

**ENGINE** IS 250 C

> 60° V6, aluminum block and heads, direct fuel injection Type

Displacement 2.5 liters (152 cubic inches) Valvetrain Four cam, four valves per cylinder,

IS 350 C

141 mph<sup>1,2</sup>

0.29

33.5 ft

5.8 seconds<sup>1,2</sup>

14.1 seconds<sup>1,2</sup>

20/27/22 mpg<sup>29</sup>

IS 250 C Manual

8.4 seconds<sup>1,2</sup> 16.5 seconds<sup>1,2</sup>

with dual Variable Valve Timing with intelligence (VVT-i)

Compression Ratio

Horsepower at RPM 204 @ 6,400<sup>1</sup> Torque at RPM 185 lb-ft @ 4,8001

Certified Ultra-Low Emission Vehicle (ULEV II) **Emission Rating** 

#### PERFORMANCE

**PERFORMANCE** 0-60 MPH Acceleration

1/4 Mile Acceleration Top Track Speed (electronically limited)

**EPA Fuel Economy Estimates** (city/highway/combined) Aerodynamic Drag Coefficient

Turnina Circle

**PERFORMANCE** 

0-60 MPH Acceleration 1/4 Mile Acceleration Top Track Speed

(electronically limited) **EPA Fuel Economy Estimates** (city/highway/combined)

Aerodynamic Drag Coefficient Turnina Circle 134 mph<sup>1,2</sup>

19/27/22 mpg<sup>29</sup> 0.29 33.5 ft

PERFORMANCE

0-60 MPH Acceleration 1/4 Mile Acceleration Top Track Speed

(electronically limited) **EPA Fuel Economy Estimates** 

(city/highway/combined) Aerodynamic Drag Coefficient

0.29 33.5 ft Turnina Circle

IS 250 C

131 mph<sup>1,2</sup>

8.4 seconds<sup>1,2</sup>

16.4 seconds<sup>1,2</sup>

21/30/24 mpg<sup>29</sup>

#### DRIVETRAIN

DRIVETRAIN IS 350 C

Six-speed paddle-shift-sequential automatic Electronically Transmission

Controlled Transmission with intelligence (ECT-i)

Drive Wheels Rear-wheel drive

4.083:1 Final Drive Ratio

**DRIVETRAIN** IS 250 C

Six-speed paddle-shift-sequential automatic Electronically Transmission

Controlled Transmission with intelligence (ECT-i)

Drive Wheels Rear-wheel drive

Final Drive Ratio 3.909:1

IS 250 C Manual **DRIVETRAIN** 

Transmission Six-speed manual transmission

Drive Wheels Rear-wheel drive

Final Drive Ratio 3.727:1

#### **GENERAL**

Four-passenger retractable hardtop luxury sport sedan Welded steel unibody Construction

Curb weight

IS 350C 3,880 lb (1,760 kg) IS 250C M/T 3.840 lb (1.742 kg) IS 250C A/T 3,814 lb (1,730 kg)

#### **CHASSIS**

CHASSIS uspension (front)	IS 350 C Independent, double-wishbone with coil springs, monotube gas-pressurized
Suspension (rear)	shock absorbers and hollow stabilizer bar Independent, multi-link with coil springs, inverted monotube gas-pressurized shock absorbers and stabilizer bar
Steering	Electronic Power Steering (EPS) system. 3.2 turns lock to lock
Brakes	Four-wheel power-assisted discs, four-sensor, four-channel Anti-lock Braking System (ABS), Electronic Brakeforce Distribution (EBD) and Brake Assist <sup>30</sup>
Brake Size	Four-piston front calipers. 13.1-in front, 12.2-in rear ventilated discs
Wheels and Tires	$17 \times 8.0$ -in $10$ -spoke alloy wheels with $225/45VR17$ all-season tires $^{28}$ front, $245/45VR17$ all-season tires $^{28}$ rear
CHASSIS	IS 250 C
uspension (front)	Independent, double-wishbone with coil springs, monotube gas-pressurized shock absorbers and hollow stabilizer bar
Suspension (rear)	Independent, multi-link with coil springs, inverted monotube gas-pressurized shock absorbers and stabilizer bar
Steering	Electronic Power Steering (EPS) system. 3.2 turns lock to lock
Brakes	Four-wheel power-assisted discs, four-sensor, four-channel Anti-lock Braking System (ABS), Electronic Brakeforce Distribution (EBD) and Brake Assist <sup>30</sup>
	Two-piston front calipers. 11.6-in front, 12.2-in rear ventilated discs
Wheels and Tires	17 x 8.0-in 10-spoke alloy wheels with 225/45VR17 all-season tires <sup>28</sup> front,
	245/45VR17 all-season tires <sup>28</sup> rear

# IS C STANDARD LUXURY FEATURES LUXURY AND CONVENIENCE

SmartAccess<sup>10,11</sup> with push-button Start/Stop

Dual-zone automatic climate control with interior air filter (IS 250 C)

Dual-zone automatic climate control with interior air filter, smog sensor and automatic recirculation mode (IS 350 C)

Power tilt-and-telescopic steering column

Power-retractable folding hardtop

Power windows with front one-touch auto open/close feature

Remote-linked window opening

Retained accessory power for windows

Electrochromic (auto-dimming) inside rearview mirror

Power door locks

Cruise control

Center console with sliding armrest, storage bin, USB and minijack input, and accessory outlet

Front-door storage pockets

HomeLink® universal transceiver to operate compatible garage, gate, home lighting and home security systems

Illuminated entry system

Dual chrome exhaust tips

#### SFATING AND TRIM

Black metallic-finish interior trim

Leather-trimmed interior

Leather-trimmed steering wheel and shift knob

10-way driver's and front passenger's (including lumbar) power seats

Easy entry power front-passenger seat slide

Height-adjustable front headrests and remote-foldable rear headrests

#### COMMUNICATION, AUDIO AND NAVIGATION

Lexus eight-speaker Premium Sound System with Automatic Sound Levelizer (ASL) and in-dash, single-feed, six-disc CD auto-changer XM Radio<sup>4,24</sup> Subscription required. 90-day trial subscription included USB and auxiliary iPod<sup>®8</sup>/MP3/Windows Media<sup>®</sup> Audio (WMA) port Bluetooth<sup>®</sup> technology<sup>31</sup>

#### INSTRUMENTATION AND CONTROL

Steering-wheel-mounted audio and display controls
Electroluminescent instrumentation with startup sequence
Automatic on/off projector-beam headlamps with 30-second delay
Illuminated interior electronic trunk-lid and fuel-filler door releases
Lexus Personalized Settings (LPS)<sup>32</sup> to customize select electronic functions

# IS C STANDARD SAFETY AND SECURITY FEATURES ACTIVE SAFETY

Vehicle Dynamics Integrated Management (VDIM)<sup>18</sup> with cutoff switch

Traction Control (TRAC)

Four-wheel power-assisted disc brakes

Four-sensor, four-channel Anti-lock Braking System

Brake Assist<sup>30</sup>

Electronic Brakeforce Distribution (EBD)

Direct Tire Pressure Monitor System<sup>33</sup>

Water-repellent front-door glass

Daytime running lights

Integrated foglamps

LED taillamps

Variable intermittent windshield wipers with mist cycle

Rear-window defogger with auto-off timer

Power-adjustable outside mirrors with defoggers and puddle lamps; and integrated turn indicators

SmartStop Technology<sup>34</sup>

#### PASSIVE SAFETY

Driver's and front passenger's advanced airbag system  $(SRS)^{20}$  with front passenger's twin-chamber airbag  $(SRS)^{20}$ 

Front seat-mounted side airbags (SRS),<sup>20</sup> enlarged for head and torso protection

Driver's and front passenger's knee airbags (SRS)<sup>20</sup>

Three-point seatbelts for all seating positions, pre-tensioners with force limiters for front seats

Automatic Locking Retractor/Emergency Locking Retractor (ALR/ELR) seatbelts for all passenger seating

positions. Emergency Locking Retractor (ELR) only for driver's seat

Child Restraint Seat (CRS) tether anchor brackets for rear seating positions

Highly rigid body structure with front and rear crumple zones

Side-impact door beams

Reinforcements in pillars, rocker panels, rear body and doors

Impact-dissipating upper interior trim

Collapsible steering column

#### **SECURITY**

 $Safety\ Connect ^{TM5,22}\ offers\ Automatic\ Collision\ Notification, Stolen\ Vehicle\ Location, an\ Emergency$ 

Assistance Button (SOS) and Enhanced Roadside Assistance<sup>23</sup> services. Subscription required

One-year trial subscription included

Vehicle theft-deterrent and engine-immobilizer system<sup>11</sup>

Emergency interior trunk release

Tool kit

First aid kit





Mercury Metallic



Starfire



Matador Red Mica



Ultrasonic Blue Mica



omoky Granite M:55



Obsidian

### INTERIOR COLORS AND TRIM





Dark Aluminized Composite Trim

COLOR AVAILABILITY	Black Leather	Alpine/Black Two-Tone Leather	Orange/Black Two-Tone Leather
Mercury Metallic			-
Starfire Pearl			
Matador Red Mica			
Ultrasonic Blue Mica			
Smoky Granite Mica			
Obsidian			
Dark Aluminized Composite Trim	-	-	-

SHOULDER ROOM front/rear

54.4/52.7 in (1,381/1,338 mm)

HIP ROOM

front/rear

54.1/53.7 in (1,374/1,364 mm)

HEADROOM

front/rear

37.2/36.7 in (946/932 mm)

HEIGHT 55.7 in (1,415 mm)



WIDTH 71.4 in (1,815 mm)

OVERALL LENGTH 183.4 in (4,660 mm)

TRUNK CAPACITY 13.3 cu ft (377 L)

FUEL-TANK CAPACITY 16.9 gal (64 L)

LEG ROOM
front/rear
43.9/30.6 in (1,115/777 mm)

WHEELBASE 107.4 in (2,730 mm)



## IS F SPECIFICATIONS

#### ENGINE

Туре

90° V8, aluminum block and heads, direct and port fuel injection

Displacement

5.0 liters (303 cubic inches)

Valvetrain

Four cam, four valves per cylinder, with dual Variable Valve Timing with

intelligence and Electronic intake valve timing (VVT-iE)

Compression Ratio Horsepower at RPM

11.8:1 416 hp @ 6,600<sup>1</sup>

Torque at RPM

371 lb-ft @ 5,2001

Emission Rating

Certified Ultra-Low Emission Vehicle (ULEV II)

#### PERFORMANCE

0-60 MPH Acceleration 1/4 Mile Acceleration Top Track Speed (electronically limited)

(electronically limited) EPA Fuel Economy Estimates

(city/highway/combined)
Aerodynamic Drag Coefficient

Turning Circle

4.6 seconds<sup>1,2</sup> 13.0 seconds<sup>1,2</sup>

170 mph<sup>1,2</sup>

16/23/18 mpg<sup>29</sup>

efficient 0.30 g Circle 33.5 ft

#### DRIVETRAIN

Transmission

Eight-speed Sport Direct-Shift automatic transmission with paddle shifters,

Manual mode and torque converter lock-up clutch for gears 2-8

Drive Wheels Final Drive Ratio Rear-wheel drive with TORSEN® torque-sensing limited-slip rear differential<sup>35</sup>

Ratio 2.9

#### **GENERAL**

Туре

Four passenger high-performance luxury sport sedan

Construction Curb weight Welded steel unibody 3,780 lb (1,715 kg)

#### **CHASSIS**

Wheels and Tires (rear)

Suspension (front) Independent, double-wishbone with high-mount upper arms, coil springs, monotube gas-pressurized shock absorbers and hollow stabilizer bar Suspension (rear) Independent, multi-link with low-mount upper arms, coil springs, monotube gas-pressurized shock absorbers and stabilizer bar Electronic Power Steering (EPS), vehicle speed-sensing coaxial rack and pinion, Steering power assist, 2.91 turns, lock to lock Brakes Four-wheel power-assisted discs manufactured by Brembo, <sup>®19</sup> with four-sensor, four-channel Anti-lock Braking System (ABS), Electronic Brakeforce Distribution (EBD) and Brake Assist<sup>30</sup> 14.2-in drilled and ventilated front discs with six-piston-opposed aluminum calipers and high-friction brake pads,<sup>19</sup> 13.6-in drilled and ventilated rear discs with two-piston-opposed aluminum calipers and high-friction brake pads<sup>19</sup> Wheels and Tires (front) 19 x 8.0-in forged aluminum alloy wheels manufactured by BBS with 225/40YR19 summer tires<sup>26</sup>

19 x 9.0-in forged aluminum alloy wheels manufactured by BBS with

255/35YR19 summer tires<sup>26</sup>

### IS F STANDARD LUXURY FEATURES

#### LUXURY AND CONVENIENCE

SmartAccess<sup>10,11</sup> with push-button Start/Stop

Dual-zone automatic climate control with interior air filter and smog sensor and automatic recirculation mode

Power tilt-and-telescopic steering column

Lexus Memory System to control power driver's and front passenger's seat (except lumbar), outside mirrors and steering wheel

Power tilt-and-slide moonroof with one-touch open/close and sliding sunshade

Power windows with one-touch auto open/close feature

Remote-linked window and moonroof opening (if equipped)

Retained accessory power for windows and moonroof (if equipped)

Power door locks

Electrochromic (auto-dimming) inside rearview mirror and outside mirrors

Cruise control

Center console with sliding armrest, storage bin, USB and minijack input, and accessory outlet

Foldable front-door storage pockets

HomeLink® universal transceiver to operate compatible garage, gate, home lighting and home security systems

Lexus Personalized Settings (LPS)<sup>32</sup> to customize select electronic functions

Illuminated entry system

Rear spoiler

Quad chrome exhaust tips

Trunk pass-through

#### SFATING AND TRIM

Hand-finished dark aluminized composite interior trim

Perforated leather-trimmed interior

Perforated leather-trimmed steering wheel with "F" logo

Perforated leather-trimmed and chrome shift knob

Aluminum sport pedals

10-way driver's and front passenger's (including lumbar) power sport-bolstered seats

Heated front seats

Height-adjustable headrests for all seats

Foldable rear headrests

#### COMMUNICATION, AUDIO AND NAVIGATION

Lexus 13-speaker, Premium Sound System with Automatic Sound Levelizer (ASL) and in-dash, single-feed, six-disc CD auto-changer

 $XM\,Radio^{4,24}\,Subscription\,required.\,90-day\,trial\,subscription\,included$ 

USB and Auxiliary iPod®8/MP3/Windows Media® Audio (WMA) port

In-glass antenna with FM-diversity system

Bluetooth® technology<sup>31</sup>

Bluetooth audio<sup>34</sup> profile for wireless integration of compatible music players with in-vehicle audio system controls

#### INSTRUMENTATION AND CONTROL

Steering-wheel-mounted audio and display controls

Steering-wheel-mounted sport switch

Electroluminescent instrumentation with startup sequence

Digital speedometer

Automatic on/off projector-beam headlamps with 30-second delay

Illuminated interior electronic trunk-lid and fuel-filler door releases

Lexus Personalized Settings (LPS)<sup>32</sup> to customize select electronic functions

## IS F STANDARD SAFETY AND SECURITY FEATURES

#### **ACTIVE SAFFTY**

Vehicle Dynamics Integrated Management (VDIM)<sup>18</sup> with Sport mode and cutoff switch

Traction Control (TRAC)

Four-wheel power-assisted disc brakes manufactured by Brembo<sup>®19</sup>

Four-sensor, four-channel Anti-lock Braking System

Brake Assist<sup>30</sup>

Electronic Brakeforce Distribution (EBD)

Bi-Xenon<sup>TM</sup> High-Intensity Discharge (HID) headlamps with dynamic auto-leveling and LED daytime running lights

Direct Tire Pressure Monitor System<sup>33</sup>

Water-repellent front-door glass

Daytime running lights

Integrated foglamps

LED taillamps

Variable intermittent windshield wipers with mist cycle

Rear-window defogger with auto-off timer

Power-adjustable outside mirrors with defoggers and puddle lamps; intergrated turn indicators

SmartStop Technology<sup>34</sup>

#### PASSIVE SAFETY

Driver's and front passenger's advanced airbag system  $(SRS)^{20}$  with front passenger's twin-chamber airbag  $(SRS)^{20}$  Front seat-mounted side airbags  $(SRS)^{20}$ 

Front and rear side curtain airbags (SRS)<sup>20</sup>

Driver's and front passenger's knee airbags (SRS)<sup>20</sup>

Three-point seatbelts for all seating positiongs, pre-tensioners with force limiters for front and outboard rear seats

Automatic Locking Retractor/Emergency Locking Retractor (ALR/ELR) seatbelts for all passenger seating

positions. Emergency Locking Retractor (ELR) only for driver's seat

Height-adjustable front shoulder belt anchors

Child Restraint Seat (CRS) tether anchor brackets for rear outboard seating positions

Highly rigid body structure with front and rear crumple zones

Side-impact door beams

Reinforcements in pillars

Impact-dissipating upper interior trim

Collapsible steering column

#### SECURITY

Safety Connect<sup>TM5,22</sup> offers Automatic Collision Notification, Stolen Vehicle Location, an Emergency Assistance Button (SOS) and Enhanced Roadside Assistance<sup>23</sup> connectivity. Subscription required.

One-year trial subscription included

Vehicle theft-deterrent and engine immobilizer system<sup>11</sup>

Tool kit

First aid kit

Emergency interior trunk release

See disclaimers on page 82.

# **ACCESSORIES**

- 1 First aid kit
- 2 Carpet cargo mat
- 3 18-in G-Spider alloy wheels with 18-in tires<sup>14</sup> (IS RWD & IS C only)
- 4 Cargo net-envelope
- 5 Car cover
- 6 Paint protection film<sup>36</sup>
- 7 Wind screen (IS C only)
- 8 Wheel locks
- 9 Rear spoiler (IS only)
- 10 18-in ISP Mode alloy wheels with 18-in tires 4 (IS RWD & IS C only)
- 11 Rear bumper appliqué





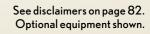












### OPTION PACKAGES

#### IS PACKAGES

## NAVIGATION SYSTEM/MARK LEVINSON AUDIO PACKAGE

HDD Navigation System<sup>4</sup> including voice command, color LCD display with integrated backup camera,<sup>21</sup> Enhanced Bluetooth® technology,<sup>31</sup> XM NavTraffic,<sup>84,24</sup> XM NavWeather<sup>TM4,24</sup> and XM Sports and Stocks.<sup>4,24</sup> Subscription required. 90-day trial subscription included

Lexus Enform<sup>®5,6</sup> with Safety Connect<sup>TM5,22</sup> offers
Destination Assist, eDestination, Automatic Collision
Notification, Stolen Vehicle Location, Emergency
Assistance Button (SOS) and Enhanced Roadside
Assistance<sup>23</sup> services. Subscription required. One-year
trial subscription included

Mark Levinson® 14-speaker 300-watt @ less than 0.1% THD, 20-20,000 Hz³7 Premium Surround Sound Audio System³ with 7.1 architecture and in-dash, single-feed, six-disc DVD/CD auto-changer

#### PREMIUM PACKAGE

Espresso or dark gray bird's-eye maple interior trim
Perforated leather-trimmed interior with heated and
ventilated front seats

#### LUXURY PACKAGE

Power tilt-and-telescopic steering column

Lexus Memory System to control power driver's seats (except lumbar), outside mirrors and steering wheel

Electrochromic (auto-dimming) outside mirrors with auto tilt-down in reverse

Illuminated door-sill scuff plates

Espresso or dark gray bird's-eye maple interior trim

Perforated semi-aniline leather-trimmed interior with heated and ventilated front seats

Power rear sunshade

Bi-Xenon™ High-Intensity Discharge (HID) headlamps with LED daytime running lights and dynamic auto-leveling (IS 250)

Rain-sensing intermittent windshield wipers with mist cycle

# LUXURY PACKAGE WITH 18-IN WHEELS (RWD ONL Y)

Includes all Luxury Package contents plus:

18-in five-spoke alloy wheels with all-season tires<sup>14</sup>

#### SPORT PACKAGE (IS RWD A/T)

18-inch split-five-spoke wheels with Dark Graphite finish and summer or all-season tires<sup>14</sup>

F Sport<sup>TM</sup> suspension<sup>12,13</sup> and EPS tuning

Front lip spoiler, upper and lower grille inserts, and rear spoiler

F Sport<sup>12,13</sup> front seats, steering wheel, shift knob, front fender badge, silver metallic interior trim and aluminum pedals and door-sill scuff plates

Heated front seats with microfiber inserts for front and rear seats

#### F SPORT EQUIPMENT<sup>12,13</sup>

For information on F Sport Equipment, 12,13 see your Lexus dealer or visit lexus.com/IS/fsportequipment.

#### IS F PACKAGES

#### NAVIGATION SYSTEM/MARK LEVINSON AUDIO PACKAGE

HDD Navigation System<sup>4</sup> including voice command, color LCD display with integrated backup camera,<sup>21</sup> Enhanced *Bluetooth* technology,<sup>31</sup> XM NavTraffic,<sup>4,24</sup> XM NavWeather<sup>4,24</sup> and XM Sports and Stocks;<sup>18,21</sup> Subscripton required. 90-day trial subscription included

Lexus Enform<sup>5,6</sup> with Safety Connect<sup>5,22</sup> offers
Destination Assist, eDestination, Automatic Collision
Notification, Stolen Vehicle Location, Emergency
Assistance Button (SOS) and Enhanced Roadside
Assistance<sup>23</sup> services. Subscription required. One-year
trial subscription included

Mark Levinson 14-speaker 300-watt @ less than 0.1% THD, 20-20,000 Hz<sup>37</sup> Premium Surround Sound Audio System<sup>3</sup> with 7.1 architecture and in-dash, single-feed, six-disc DVD/CD auto-changer

#### IS C PACKAGES

#### **LUXURY PACKAGE**

Heated and ventilated front seats with perforated semi-aniline leather trim

Lexus Memory System to control power driver's and front passenger's seats (except lumbar), outside mirrors and steering wheel

Rain-sensing intermittent windshield wipers with mist cycle and Electrochromic (auto-dimming) outside mirrors with auto tilt-down in reverse

Espresso or dark gray bird's-eye maple interior trim

Bi-Xenon High-Intensity Discharge (HID) headlamps with LED daytime running lights and dynamic autoleveling (IS 250 C)

Illuminated door-sill scuff plates

One-touch power slide/fold/return front seats for easier rear-seat access

#### NAVIGATION SYSTEM/MARK LEVINSON AUDIO PACKAGE

HDD Navigation System<sup>4</sup> including voice command, color LCD display with integrated backup camera,<sup>21</sup> Enhanced *Bluetooth* technology,<sup>31</sup> XM NavTraffic,<sup>4,24</sup> XM NavWeather<sup>4,24</sup> and XM Sports and Stocks.<sup>4,24</sup> Subscription required. 90-day trial subscription included

Lexus Enform<sup>5,6</sup> with Safety Connect<sup>5,22</sup> offers Destination Assist, eDestination, Automatic Collision Notification, Stolen Vehicle Location, Emergency Assistance Button (SOS) and Enhanced Roadside Assistance<sup>23</sup> services. Subscription required. One-year trial subscription included

Mark Levinson 12-speaker 270-watt @ less than 0.1% THD, 20-20,000 Hz<sup>37</sup> Premium Surround Sound Audio System<sup>3</sup> with 5.1 architecture and in-dash, single-feed, six-disc DVD/CD auto-changer

#### F SPORT EQUIPMENT<sup>12,13</sup>

For information on F Sport Equipment, 12,13 see your Lexus dealer or visit lexus.com/IS/fsportequipment.

#### **OPTIONS**

#### IS. IS CAND IS F

Intuitive Parking Assist

Headlamp washers (IS 250 AWD, IS 350, IS 350 C, IS 250 C, IS F)

HDD Navigation System<sup>4</sup> including voice command, color LCD display with integrated backup camera,<sup>21</sup> Enhanced *Bluetooth* technology,<sup>31</sup> XM NavTraffic,<sup>4,24</sup> XM NavWeather<sup>4,24</sup> and XM Sports and Stocks<sup>4,24</sup> Subscription required. 90-day trial subscription included

Lexus Enform<sup>5,6</sup> with Safety Connect<sup>5,22</sup> offers
Destination Assist, eDestination, Automatic Collision
Notification, Stolen Vehicle Location, Emergency
Assistance Button (SOS) and Enhanced Roadside
Assistance<sup>23</sup> services. Subscription required.
One-year trial subscription included

Car cover • Cargo net – envelope • Carpet cargo mat • First aid kit • Paint protection film<sup>36</sup> • Rear bumper appliqué • Wheel locks

#### IS

Bi-Xenon High-Intensity Discharge (HID) headlamps and LED daytime running lights with dynamic auto-leveling (IS 250)

Rear spoiler

18-in five-spoke alloy wheels with Liquid Graphite finish and all-season or summer tires<sup>14</sup>

#### IS C

Bi-Xenon High-Intensity Discharge (HID) headlamps and LED daytime running lights with dynamic auto-leveling

Heated and ventilated front seats with perforated leather trim and dark gray bird's-eye maple interior trim

18-in five-spoke alloy wheels with all-season tires or all-season run-flat tires 14,38

Pre-Collision System (PCS)<sup>39</sup> and Dynamic Radar Cruise Control<sup>27</sup>

Wind screen

#### **ISF**

Pre-Collision System (PCS)<sup>39</sup> and Dynamic Radar Cruise Control<sup>27</sup>

See disclaimers on page 82.

#### WARRANTY

Four-year/50,000-mile Lexus Limited Warranty. Six-year/70,000-mile Powertrain Warranty. Six-year/unlimited-mileage Corrosion Perforation Warranty. All warranties with zero deductible. See the IS, IS C or IS F Warranty and Services Guides at your Lexus dealer for details.

1. Ratings achieved using the required premium unleaded gasoline with an octane rating of 91 or higher. If premium fuel is not used, performance will decrease. 2. Performance figures are for comparison only and were obtained with prototype vehicles by professional drivers using special safety equipment and procedures. Do not attempt. 3. Mark Levinson® is a registered trademark of Harman International Industries, Inc. 4. Availability and accuracy of the information provided by the Navigation System or any XM services mentioned (if installed) are dependent upon many factors. Use common sense when relying on information provided. Services not available in every city or roadway. Periodic Navigation updates available at additional cost. Please see your Navigation System Owner's Manual or contact XM for details, 5, Lexus Enform® and Safety Connect™ are available. Contact with the Lexus Enform and/or Safety Connect response center is dependent upon the telematics device being in operative condition, cellular connection availability, navigation map data and GPS satellite signal reception, which can limit the ability to reach the response center or receive emergency support. Enrollment and Telematics Subscription Service Agreement required. One-year trial subscription available only with new vehicle purchase of Lexus Enform— and Safety Connect—equipped vehicles. Additional subscription terms available; charges vary by subscription term selected. 6. Lexus Enform premium services Destination Assist and eDestination will function in the contiguous United States and Washington, D.C. These services may also function in Hawaii and limited areas of Alaska for vehicles that contain map data for those states. They will not function in Canada or in other countries outside the United States. 7. Class based on Luxury Coupe, Hardtop Convertible segmentation, retractable hardtop competitors. 8. iPod® is a registered trademark of Apple Inc. All rights reserved. 9. Bluetooth® audio device must be enabled with A2DP and AVRCP. 10. The Smart Access system may interfere with some pacemakers or cardiac defibrillators. If you have one of these medical devices, please talk to your doctor to see if you should deactivate this system. 11. The engine immobilizer is a state-of-the-art anti-theft system. When you insert your key into the ignition switch or bring a SmartAccess fob into the vehicle, the key transmits an electronic code to the vehicle. The engine will only start if the code in the transponder chip inside the key or Smart Access fob matches the code in the vehicle's immobilizer. Because the transponder chip is embedded in the key or Smart Access fob, it can be costly to replace. If you lose a key or Smart Access fob, your Lexus dealer can help. Alternatively, you can find a qualified independent locksmith to perform highsecurity key services by consulting your local Yellow Pages or by contacting www.aloa.org. 12. F Sport Performance Equipment are aftermarket parts and are not Genuine Lexus Parts and, therefore, may not be used in any application that requires the use of Genuine Lexus Parts. F Sport Equipment is warranted for 12 months from the date of installation or for the balance of the newcar or Certified Pre-Owned (CPO) warranty in force at the date of installation, whichever is greater, when installed by an authorized Lexus dealer. This warranty does not cover maintenance services such as replacement of brake pads/linings and clutch linings. This warranty does not cover noise, vibration, cosmetic conditions and other deterioration caused by normal wear and tear. F Sport Equipment installed by anyone other than an authorized Lexus dealer is warranted for 12 months from the date of purchase only, and the warranty coverage is limited to the replacement value of the F Sport Equipment. This warranty does not cover maintenance services such as replacement of brake pads/linings and clutch linings. This warranty does not cover noise, vibration, cosmetic conditions and other deterioration caused by normal wear and tear. Part failure caused by improper installation by anyone other than an authorized Lexus dealer may void the F Sport Equipment warranty, the new-vehicle warranty or both. 13. F Sport<sup>TM</sup> is a trademark of Toyota Motor Corporation. All information presented herein is based on data available at time of printing and is subject to change without notice. F Sport equipment is available exclusively through participating Lexus dealers. See dealers for more detailed information. 14.18-in performance tires are expected to experience greater tire wear than conventional tires. Tire life may substantially be less than 15,000 miles, depending upon driving conditions. 15. To avoid interference with pedal operation, do not install a floor mat on top of an existing floor mat, and each mat must be secured with retention hooks (clips). This floor mat was designed specifically for use in this model and model year vehicle and SHOULD NOT be used in any other vehicle. 16. With either the front-or rear-brake upgrade, the compact spare tire cannot be used. In the event of a flat, the tire must be repaired or replaced. Brake upgrades will fit 18-in factory option wheels, 18-in Genuine Lexus Accessory wheels or 18-in or 19-in F Sport<sup>TM</sup> wheels only. 17. The air intake system has an aftermarket emission certificate only and cannot be sold or financed with a new vehicle. 18. Vehicle Stability Control (VSC) and Vehicle Dynamics Integrated Management (VDIM) are electronic systems designed to help the driver maintain control under adverse conditions. They are not substitutes for safe driving practices. Factors including speed, road conditions and driver steering input can all affect whether VSC and VDIM will be effective in preventing a loss of control. Please see your Owner's Manual for further details. 19. High-friction brakes require periodic inspection and measurement as outlined in the Warranty and Services Guide. The pads and rotors are expected to experience greater wear than conventional brakes. Pad life may be less than 20,000 miles, and brake rotor life may be less than 50,000 miles depending on driving conditions. 20. All the airbag (AB) systems are Supplemental Restraint Systems. All ABs (if installed) are designed to inflate only under certain conditions and in certain types of severe collisions; frontal and knee ABs typically inflate in frontal collisions; side and side curtain ABs in side collisions; Roll-Sensing Curtain ABs at a severe tilt degree, roll or lateral G-force. In all other accidents, the ABs will not inflate. To decrease the risk of injury from an inflating AB, always wear seatbelts, sit upright in the middle of the seat as far back as possible and do not lean against the door. Do not put objects in front of an AB or around the seatback. Do not use a rearward-facing child seat in any front passenger seat. The force of an inflating AB may cause serious injury or death. Please see your Owner's Manual for further information/warnings. 21. The backup camera does not provide a comprehensive view of the rear area of the vehicle. You should also look around outside your vehicle and use your mirrors to confirm rearward clearance. Cold weather will limit effectiveness and view may become cloudy, 22. Safety Connect services will function in the United States, including Hawaii and Alaska, and in Canada. The services will not function outside of the United States in countries other than Canada. 23. Coverage only available in the continental U.S. and Canada. Please see your Lexus dealer for details. 24. XM services require a subscription after trial period. Subscriptions governed by XM Customer Agreement available at xmradio.com. If you decide to continue your XM service at the end of your complimentary trial, the plan you choose will automatically renew and bill at then-current rates unless you call 1-800-967-2346 to cancel. Fees and programming subject to change. Available only to those at least 18 years of age in the 48 contiguous United States and D.C. 25. HAC is designed to help minimize backward rolling on steep ascents. It is not a substitute for safe driving judgment and practices. Factors including grade, surface conditions and driver input can all affect whether HAC will be effective in preventing a loss of control. Please see your Owner's Manual for further details. 26.19-in performance tires are expected to experience greater tire wear than conventional tires. Tire life may be substantially less than 15,000 miles, depending upon driving conditions. 27. Dynamic Radar Cruise Control is designed to assist the driver and is not a substitute for safe and attentive driving practices. Please see your Owner's Manual for important instructions and cautions. 28.17-in performance tires are expected to experience greater tire wear than conventional tires. Tire life may be substantially less than 20,000 miles, depending upon driving conditions. 29. EPA-estimated ratings. Actual mileage will vary. 30. Brake Assist is designed to help the driver take full advantage of the benefits of ABS. It is not a substitute for safe driving practices. Braking effectiveness also depends on proper brake-system maintenance and tire and road conditions. 31. Bluetooth® technology phones listed on lexus com have been tested for compatibility with Lexus vehicles. Performance will vary based on phone software version, coverage and your wireless carrier. Phones are warranted by their manufacturer, not Lexus. 32. For vehicles without available Navigation System, the Lexus Personalized Settings (LPS) Program is a one-time, complimentary offer for new vehicles for the first 12 months from the date the vehicle is sold. Vehicles with Navigation System allow the driver to change settings. Please see your Lexus dealer for more information. 33. The Tire Pressure Monitor System alerts the driver when tire pressure is critically low. For optimal tire wear and performance, tire pressure should be checked regularly with a gauge; do not rely solely on the monitor system. Please see your Owner's Manual for details. 34. Smart Stop Technology operates only in the event of certain simultaneous brake and gas pedal applications. When engaged, the system will reduce engine power to help the brakes bring the vehicle to a stop. Factors including speed, road conditions and driver input can all impact stopping distance. Smart Stop Technology is not a substitute for safe and attentive driving and does not guarantee instant stopping. Please see your Owner's Manual for further details. 35. Bluetooth® audio device must be enabled with A2DP and AVRCP. 36. Currently only available pre-installed on select vehicles. Ask your Dealer Sales Consultant for vehicle application. 37. Continuous average power, all channels driven, at less than 0.1% THD; 20-20,000 Hz. 38. Run-flat tire technology is designed for limited emergency use only. If air pressure is lost, vehicle speed must remain below 55 mph; cornering, braking and accelerating must be done with extreme caution; and the tire should be replaced within 100 miles. Please see your Lexus dealer for details. 39. The Pre-Collision System is designed to help reduce the crash speed and damage in certain frontal collisions only. It is not a collision-avoidance system and is not a substitute for safe and attentive driving. System effectiveness depends on many factors, such as speed, driver input and road conditions. Please see your Owner's Manual for further information

\*Lexus strives to build vehicles to match customer interest, and thus they typically are built with popular options and option packages. Not all options/packages are available separately, and some may not be available in all regions of the country. See lexus, com for information about options/packages commonly available in your area. If you would prefer a vehicle without any or with different options, contact your dealer to check for current availability or the possibility of placing a special order. Specifications, features, equipment, technical data, performance figures, options, and color and trim are based upon information available at time of printing, are subject to change without notice, are for mainland U.S.A. vehicles only. Some vehicles shown with available equipment. See your Lexus dealer for details. Lexus reminds you to wear seatbelts, secure children in rear seat, obey all traffic laws and drive responsibly. For more information, call 800-USA-LEXUS (872-5398) or visit lexus.com. To learn more about your financing options, contact your Lexus dealer or call Lexus Financial Services at 800-874-7050. Dynamic Radar Cruise Control is designed to assist the driver and is not a substitute for safe and attentive driving practices. Please see your Owner's Manual for important instructions and cautions.