
The Culture and Craft of AMG 02: Introduction 04: Origins 06: Testing 08: Engines 10: Agility 12: Design 14: Community The 2009 Lineup

The 2009 Lineup 18: C 63 AMG Sedan 20: E 63 AMG Sedan 22: CLS 63 AMG Coupe 24: S 63 AMG Sedan 26: CL 63 AMG Coupe









The world's fastest sedan simply wasn't fast enough.


The 1965 Mercedes-Benz 300 SE topped out at 115 mph, making it the fastest production vehicle of its day. Its engineers, Hans Werner Aufrecht and Erhard Melcher, believed that it could—and should—start winning races all over Europe. So they staked their reputations on a barn in Burgstall, Germany that they converted into a new business: a shop for fine-tuning Mercedes-Benz vehicles. An early visitor found them in these modest surroundings and asked, "Where's AMG?" In overalls and crouched under a car, Aufrecht and Melcher replied, "That's us." A treasure chest of victories and patents later, AMG now has a state-of-the-art facility in Affalterbach with a workforce 700 strong. And the top speed of its vehicles? With the optional AMG Performance Package, 186 mph.¹


"Impossible is not part of our vocabulary."

—Hans Werner Aufrecht, Cofounder of AMG

Please see back page for Endnotes.













C 63 AMG

Drivetrain

Engine AMG-built DOHC 32-valve V-8 Power 451 hp @ 6,800 rpm

Torque 443 lb-ft @ 5,000 rpm

Displacement 6,208-cc

Compression 11.3:1

Transmission AMG SPEEDSHIFT PLUS.™

7-speed automatic.

Acceleration 0-60 mph in 4.3 seconds³

Chassis

Suspension AMG sport suspension.

Wheels 18" AMG 5-spoke, 8.0x18/9.0x18

staggered.4

Brakes 14.2" front — 13.0" rear, perforated/ventilated discs.

Dimensions

Wheelbase 108.9"

Overall length 186.1"

Overall height 56.6" Overall width 81.2"

Simply put, no other car has won more races in DTM-racing history than our C-Class AMG. This street-legal version of the latest champ boasts a hand-built, 6.3-liter V-8 with 451 horsepower to hit 60 mph in 4.3 seconds³ Advances up the ante on high performance. With reengineered axles, the AMG sport suspension helps you hug curves, while AMG SPEEDSHIFT PLUS paddles deliver smooth, rapid downshifts. All around, appointments to match this car's performance: side bolsters, an integrated headrest and tube-style instruments like an AMG RACETIMER that logs lap times⁵ complete the package. A car with an incomparable past deserves nothing less.

C 63 AMG shown at right in optional Iridium Silver metallic paint.

Please see back page for Endnotes.









Luxury car at rest. Supercar at speed. The S 63 AMG. The numbers speak volumes: 518 horsepower, 465 lb-ft of torque, 4.5³ to 60, all delivered by a hand-built, 8-cylinder masterpiece. Active Body Control keeps the car poised and confident during the most spirited maneuvers, while dual twin-sliding front calipers set on massive rotors shorten braking time. And in the cabin, an IWC-design analog clock and Drive-Dynamic multicontour front seats are just the beginning of the pleasures.

Drivetrain

Engine AMG-built DOHC 32-valve V-8

Power 518 hp @ 6,800 rpm Torque 465 lb-ft @ 5,200 rpm

Displacement 6,208-cc Compression 11.3:1

Transmission AMG SPEEDSHIFT.™

7-speed automatic.

Acceleration 0-60 mph in 4.5 seconds³

Chassis
Suspension AMG-enhanced Active Body Control.
Wheels 20" AMG 5-spoke, 8.5x20/

9.5x20 staggered.⁴
Tires High-performance.⁴
Brakes 15.4" front – 14.4" rear, compound perforated/ventilated discs.

Dimensions

Wheelbase 124.6"

Overall length 205.0" Overall height 58.0" Overall width 83.2"

S 63 AMG shown at left in Iridium Silver metallic paint. Please see back page for Endnotes.







DrivetrainEngine AMG-built DOHC 32-valve V-8

Power 503 hp @ 6,800 rpm Torque 465 lb-ft @ 5,200 rpm

Displacement 6,208-cc

Compression 11.3:1

Transmission AMG SPEEDSHIFT.™ 7-speed automatic.

Acceleration 0-60 mph in 4.8 seconds³

Chassis

Suspension AMG-calibrated AIRMATIC with

Adaptive Damping System (ADS-II).

Wheels 20" AMG 5-spoke, 10.0x204

Brakes 15.4" front – 14.4" rear, compound perforated/ventilated discs.

Dimensions

Wheelbase 114.8" Overall length 189.5" Overall height 74.8"

Overall width 83.7" Ground clearance 10.3"

> What's new? The wheels, grille, bumpers, headlamps and side mirrors. What isn't? This is an SUV that can reach 60 mph in under five seconds. And 60% of its 465 lb-ft of torque comes from the rear – key on mountain switchbacks. Slow the massive 20" or optional 21" wheels4 exactingly using large perforated and ventilated compound disc brakes. An AMG-calibrated AIRMATIC suspension with Adaptive Damping System (ADS-II) and AMG spring-struts refine its dexterity. The 503-horsepower V-8 highlights one feature that hasn't changed: how great it makes you feel.

ML 63 AMG shown at right in Iridium Silver metallic paint. Please see back page for Endnotes.





Perhaps its greatest strength is hidden: a supercharged V-8 with 500 horsepower and 516 lb-ft of torque distributed equally between front and rear. Combined with three locking differentials and 4-wheel drive, it can go up trails and over boulders — and from 0 to 60 mph in just 5.4 seconds. Sculpted AMG Premium Leather seats hold you tight regardless. Fresh exterior enhancements, from the redesigned grille and headlamps to the new wheels, join mainstays like the iconic silhouette for a look that declares its intentions as boldly as the roar of its exhaust. Maybe nothing is hidden after all.

DrivetrainEngine AMG-built supercharged SOHC

24-valve V-8

Power 500 hp @ 6,100 rpm Torque 516 lb-ft @ 2,800-4,500 rpm

Displacement 5,439-cc

Compression 9.0:1

Transmission 5-speed automatic.

Acceleration 0-60 mph in 5.4 seconds³

Chassis

Suspension Wheel travel: 8.0"

Wheels 19" AMG 5-spoke, 9.5x194

Brakes 13.8" front - 13.0" rear,

slotted/ventilated discs.

Dimensions

Wheelbase 112.2"

Overall length 184.5" Overall height 76.0" Overall width 79.0" Ground clearance 8.0"

G 55 AMG shown at left in Iridium Silver metallic paint. Please see back page for Endnotes. G 55 AMG



A package that does more than deliver. It devours.

Geared to impress even the toughest customer, the AMG Performance Package offers factory-engineered and installed advances taken directly from Formula 1 Safety Cars. Upgrades vary per model, but they can supplement the interior, exterior or chassis of your vehicle. In the SL 63 AMG Roadster, for example, the upgrades include a rear differential lock, a larger compound braking system, a DTM-derived steering wheel—and a top speed of 186 mph.¹ In all, they mean a more ferocious brand of fun.



Please see back page for Endnotes.

The Black Series. AMG in the extreme.

Not just an AMG model, an ultra-exclusive powerhouse based on the Formula 1 Safety Car. A vehicle so unflinching, it can bolt to the head of any racing pack. One with modifications more masterful than any you've ever experienced. And as it roars by, it leaves behind only a question—which AMG model will get the Black Series treatment next?



Mercedes-Benz

©2008 Mercedes-Benz USA, LLC • One Mercedes Drive, Montvale, NJ 07645 • 1-800-FOR-MERCEDES • MBUSA.com

Marketing Communications. All illustrations and specifications contained in this brochure are based on the latest product information available at the time of publication. Mercedes-Benz reserves the right to make changes at any time, without notice, to colors, materials, equipment, specifications and models. Any variations in colors shown are due to reproduction variations of the printing process. Illustrations may include test situations. Some vehicles may be shown with non-U.S. equipment. Some vehicles are shown with optional equipment. HomeLink® is a registered trademark of Prince, a Johnson Controls Company. harman/kardon and LOGIC7® are registered trademarks of Harman International Industries, Inc. iPod is a registered trademark of Apple Computer, Inc.

- 1 Please obey all speed laws.
- 2 Features listed may not be available on all models.
- 3 Stated rates of acceleration are based upon manufacturer's track results and may vary depending on model, environmental and road surface conditions, driving style, elevation and vehicle load.
- 4 Lower aspect ratio tires and accompanying wheels provide substantially increased treadwear, increased tire noise and reduced ride comfort. Serious wheel and tire damage may occur if the vehicle is operated on rough or damaged road surfaces or upon encountering road debris or obstacles. These tires are not designed for use on snow and ice. Winter tires mounted on appropriately sized and approved wheels are recommended for driving in those conditions.
- 5 Only for timing use on roads and in conditions where high-speed driving is permitted. Racing on public roads is prohibited under all circumstances and posted speed limits should always be obeyed.
- (A) In an effort to minimize the environmental impact of this brochure, Mercedes-Benz uses a recycled coated paper that is guaranteed in writing to contain a minimum of 10% post-consumer waste. Printed in U.S.A./56 MC-08-816