







functionality to the extreme

The Honda Element is all about one thing – getting you and your gear where you want to be, when you want to be there. So it comes with all kinds of ways to make it happen. Just load, aim and hit the road.










The Element is big on function. Road trips. Mountain biking. **Surfing. Camping. Even extreme** napping. The Element can get you there and back, and be your base camp in between. The clamshell tailgate and side cargo doors allow easy loading. Arrange the seats to make enough room to toss in all your gear! And you don't have to be all gentle about it. Throw in your muddy, snowy, sandy, funky stuff. The waterproof and stain-FXC^{™2} (Fabric for resistant **Extreme Conditions)** seating surfaces and a low, flat wipedown urethane-coated utility floor can take the abuse. There are plenty of tie-down points to keep cargo secure, flexible seatback bungees (EX) to store extras and a removable skylight (4WD) for even more breathing room. So what's your first move?















window down


No cranks here. The Element's power windows get you in touch with the outside world fast. And the smooth driver-side auto-up/down feature lets your fingers quickly move on to other things.

radio down

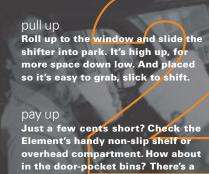
Say what? It's hard enough to order food at a drive-through without 270 watts filling the air (EX).











nickel in there somewhere.


split the food up


No need to worry about running out of places to put the food. There are beverage holders up in front and in back, and plenty of console space, too.

chow down

Park it, Turn the tunes back up.
Eat. Drink. Spill. No worries. The
waterproof seat fabric and wipedown floor make for super-quick
and easy cleanups.







Choose the control of the standard
5-speed or the ease of the 4-speed automatic. Either way, the shifter is placed high on the instrument panel so it's easy to get a grip.

turn it up

Standard in the Element EX is one serious stereo.
At its heart is a powerful 270-watt amplifier with more than enough juice to power all seven speakers, including a Dynamic Linear Phase subwoofer for thunderous bass. Whatever kind of tunes you play, they'll come through loud and clear with deep lows, punchy midrange and tight treble. You not only listen to it, you also feel it in your bones.

play your way

And there are lots of ways to play it, too. The system in the EX comes fully equipped with an AM/FM tuner, CD player and an MP3/digital audio auxiliary jack.

driver-focused interior

Inside, the Element is built around the driver. You get in, and everything's right where you need it. Good thing it's comfortable, because you'll want to spend lots of time here.



inside **stuff**

no sweat

The straightforward climate controls make it easy for you to stay comfortable. The knobs are oversized so you can turn them even with gloves on. And EX models have standard air conditioning with air filtration.







stow it

The Element has plenty of smart places to keep things close at hand. The console storage, an overhead compartment (EX) and side storage bins give you lots of space for stuff like CDs, lip balm, keys, sunglasses, water bottles, maps or an extra pair of clean boxers.

dialed in

The Element's big analog gauges feature anti-glare lenses, and come in different hues to match the interior you choose. They're easy to read, so you can take a quick glance and keep your eyes focused on more important things, like the road.

Drive responsibly. State laws prohibit distracted driving.







big motivation

The 2.4-liter i-VTEC engine has advanced features like an aluminum-alloy block and head. And it pumps out 160 horses, enough guts to get you anywhere you need to be. When you literally need to haul, count on a 1,500-lb. towing capacity. The Element also qualifies as a Low-Emission Vehicle (LEV-2). But maybe the best thing about what

the Element has under its hood is that you hardly ever have to think about it. You can go for 110,000 miles before the first tune-up.*

*Does not apply to oil and filter changes. See your owner's manual for details



balanced power


The Element's advanced 16-valve DOHC engine design provides the best of all worlds. Power whenever you need it. Twin balance shafts for smooth, quiet running. And legendary Honda fuel efficiency.

i-VTEC gives it grunt

It might sound complex, but it has a simple purpose. The latest version of Honda's variable valve timing and lift electronic control, i-VTEC ("i" is for intelligent) helps produce more torque at lower engine speeds, and more peak horsepower at high revs.

sophisticated suspension

The Element has advanced 4-wheel independent suspension that smooths out the bumps. Yet handling and steering control still feel direct and precise. In fact, its road manners are probably way better than yours.







serious **safety** features



star-quality safety rating

The NHTSA has awarded the Element five stars in frontal crash-test ratings*-the best possible for frontal impacts. But then, safety is always a priority in the minds of Honda's engineers. And while the Element may not have conventional side B-pillars, extremely strong vertical beams are formed when the stoutly reinforced side cargo doors are closed and connect with the Element's reinforced frame, side sills and roof. It all adds up to a seriously tough passenger compartment.

*National Highway Traffic Safety Administration frontal crash test, March 2003.

safe where you leave it

An ImmobilizerTheft-**Deterrent System is standard** equipment, to keep your Element safe in the "better keep your hands off my truck" sense of the term.



The EX model's 4-wheel antilock brakes (ABS) help prevent wheel lockup, to help maintain steering control during hard braking. And Element EX's **Electronic Brake Distribution** (EBD) system adjusts front-torear brake effort to enhance vehicle control and stability.

dual-stage front airbags

In addition to three-point seat belts, front airbags and available front side airbags provide additional protection in a sufficient impact. And dualstage, dual-threshold technology enables the front airbags (SRS)* to deploy at one of two rates and thresholds, depending on the force of the impact and seat-belt use.

*Honda reminds you and your passengers to always buckle up. Front airbags inflate and deflate in a fraction of a second.



Element 4WD EX shown in Shoreline Mist Metallic with accessory roof rack and aftermarket fork-mount attachment

it's a no-brainer

Two wheels, or four wheels? It doesn't take a whole lot of deliberation when snowy paths or rocky roads are part of your journey. The Real Time™ 4-wheel drive on available models engages when the going gets rough and you need more traction. When the sophisticated system senses wheel slippage, it automatically sends power to the rear wheels, getting you right through that tough, tricky terrain. No buttons. No stopping.





bolt on the extras



make it fit even better

Whether you start with a well-equipped Element EX or the highly customizable DX, your dealer has lots of ways to make your Element more to your liking. For instance, there's the EX Sport Package, with handy side steps, a fog-light kit and a tailgate air deflector to add functional good looks.

dealer-installed by the package or piece

Go for the DX Comfort Package, and get an air conditioner, an AM/FM/CD tuner, speakers and 16" alloy wheels. With the Element Lifestyle Package, there's a roof rack, a driver-side armrest with storage, a tailgate seatback for lounging in the rear and a pair of all-season seat covers. Or just get individual things at your dealer's – whatever makes your Element perfect.



2004 Honda Element Specifications and Features

HONDA Whether you buy or

Financial Services

lease a Honda vehicle,

Honda Financial Services can assist you

with the process. Ask your dealer which lease or purchase plan best suits your needs.



Honda Care™ is a highly affordable, comprehensive vehicle and travel protection

plan that is backed by Honda reliability, service and parts. See your dealer for details.

of Milliken & Company. Based on 2004 EPA mileage estimates. Use for comparison purposes only. Actual mileage may vary. 43-Year/36,000-Mile Limited Warranty: Ordinary maintenance or adjustments, parts subject to normal wear and replacement, and certain items are excluded. See your Honda dealer for terms and conditions of this limited warranty. Covers accessories installed at time of new-vehicle purchase. Always use seat belts and appropriate child seats. Children are safest in the rear seat. Honda reminds you to "Tread Lightly!" Specifications, time of printing. Although descriptions are believed to be correct, accuracy cannot be guaranteed. American Honda Motor Co., Inc., reserves the right to make changes at any time, without notice or obligation, in colors, specifications, accessories, materials and models. Some vehicles may be shown with optional equipment. Available = Optional. Honda Real Time are trademarks of Honda Motor Co., Ltd. @2003 American Honda Motor Co., Inc.

engineering	2WD DX	4WD DX	2WD EX	4WD EX
Engine Type	In-Line 4-Cylinder	In-Line 4-Cylinder	In-Line 4-Cylinder	In-Line 4-Cylinder
Engine Block/Cylinder Head	Aluminum-Alloy	Aluminum-Alloy	Aluminum-Alloy	Aluminum-Alloy
Displacement (cc)	2354	2354	2354	2354
Horsepower @ rpm (SAE net)	160 @ 5500	160 @ 5500	160 @ 5500	160 @ 5500
Torque (lbft. @ rpm)	161 @ 4500	161 @ 4500	161 @ 4500	161 @ 4500
Compression Ratio	9.7: 1	9.7: 1	9.7: 1	9.7: 1
Valve Train	16-Valve DOHC i-VTEC®	16-Valve DOHC i-VTEC	16-Valve DOHC i-VTEC	16-Valve DOHC i-VTEC
Multi-Point Fuel Injection	•	•	•	•
Real Time™ 4-Wheel Drive		•		•
CARB Emissions Rating	LEV-2	LEV-2	LEV-2	LEV-2
Direct Ignition System with Immobilizer	•	•	•	•
110,000-Mile Tune-Up Interval*	•	•	•	•
transmission				
5-Speed Manual Transmission Gear Ratios: 1st: 3.533, 2nd: 2.042, 3rd: 1.355, 4th: 1.028, 5th: 0.825, Reverse: 3.583, Final Drive: 4.765				
4-Speed Automatic Transmission <i>(available)</i> Gear Ratios: 1st: 2.684, 2nd: 1.535, 3rd: 1.081, 4th: 0.733, Reverse: 2.000, Final Drive: 4.438				
body/suspension/chassis				
Unit-Body Construction				
Control-Link MacPherson Strut Front Suspension	•	•	•	•
Compact Double Wishbone Rear Suspension	•	•	•	•
Stabilizer Bar <i>(mm, front/rear)</i>	30.0 / 21.0	30.0/21.0	30.0 / 21.0	30.0/21.0
Variable-Assist Power Rack-and-Pinion Steering	•	•	•	•
Steering Wheel Turns, Lock-to-Lock	3.26	3.26	3.26	3.26
Turning Diameter, Curb-to-Curb (ft.)	34.9	34.9	34.9	34.9
Power-Assisted 4-Wheel Disc Brakes	•	•	•	•
Anti-Lock Braking System (ABS)			•	•
Electronic Brake Distribution System (EBD)			•	•
	16" Styled Steel	16" Styled Steel	16" Alloy	16" Alloy
All-Season Tires	P215/70 R16 99S	P215/70 R16 99S	P215/70 R16 99S	P215/70 R16 99S
interior measurements				
Headroom (in., front/rear)	43.3/38.0	43.3/39.4	43.3/38.0	43.3/39.4
Legroom (in., front/rear)	41.0/39.1	41.0/39.1	41.0/39.1	41.0/39.1
Shoulder Room (in., front/rear)	57.1/52.2	57.1/52.2	57.1/52.2	57.1/52.2
Hiproom (in., front/rear)	55.0/47.6	55.0/47.6	55.0/47.6	55.0/47.6
Cargo Volume ¹ (cu. ft., behind 2nd row)	25.1	25.9	25.1	25.9
Cargo Volume (cu. ft., maximum)	74.6	77.1	74.6	77.1
Passenger Volume (cu. ft.)	103.6	105.4	103.6	105.4
Seating Capacity	4	4	4	4

^{*}Does not apply to oil and filter changes. See your owner's manual for details.

Marchina in Control										
Segret field 1942	exterior measurements	2WD DX	4WD DX	2WD EX	4WD EX	comfort & convenience	2WD DX	4WD DX	2WD EX	4WD EX
Michael Front Michael Fron	Wheelbase (in.)	101.4	101.4	101.4	101.4	Map Lights				
Minimary	Length (in.)	169.3	169.3	169.3	169.3	Dome Light	•	•	•	•
Exist Invariant	Height (in.)	70.4	70.4	70.4	70.4	Urethane-Coated Utility Floor		•	•	•
Control Cont	Width (in.)	71.5	71.5	71.5	71.5	Beverage Holders, Front (3) and Rear (2)		•	•	•
Passage Pass	Track (in., front/rear)	62.1/62.3	62.1/62.3	62.1/62.3	62.1/62.3	12-Volt Accessory Outlets, Front and Rear	Front	Front	•	•
Distribution Dist	Minimum Ground Clearance (in.)	6.9	6.9	6.9	6.9	Door-Pocket Storage Bins, Rear with Bottle Holders		•	•	•
Name Control Action	Approach/Departure Angles (degrees)	25.8/27.8	25.8/27.8	25.8/27.8	25.8/27.8	Passenger-Side Seatback Pocket			•	•
Parameter Para	Curb Weight (Ibs., MT/AT)	3331/3389	3468/3525	3391/3441	3527/3578	Driver-Side Seatback Bungees, Front and Rear			•	•
Carpo Ama Time Office 1	Weight Distribution (%, front/rear)	58/42	56/44	58 / 42	56/44	Rear Window Defroster •		•	•	•
Signed Administration (City/Highway)	Towing Capacity (lbs.)	1500	1500	1500	1500	Rear-Seat Heater Ducts	•	•	•	•
Speed Alloratic City/Highways 126						Cargo Area Tie-Down Anchors (4)	•	•	•	•
Specifical Automatic (City/Higheavy) 193 1	EPA mileage estimates/f	uel capac	ity			Cargo Area Storage Bins	•	•	•	•
Regular Regu	5-Speed Manual (City/Highway)	21/26	21/24	21/26	21/24	Cargo Area Hooks (2)	•	•	•	•
Required final Regular Unlocated Regular	4-Speed Automatic (City/Highway)	22/26	21/24	22/26	21/24	Cargo Area Light	•	•	•	•
Part	Fuel (gal.)	15.9	15.9	15.9	15.9					
Materproof Food Horner Food Horner Food Horner Food Horner Food Foo	Required Fuel	Regular Unleaded	Regular Unleaded	Regular Unleaded	Regular Unleaded	seating				
Removable Sylight with Tit Feature						Driver's Seat with Manual Height Adjustment				
Side Cargo Doors	exterior features					Waterproof FXC [™] Seat Fabric, Front and Rear	Front	Front	•	•
Rear Window Wiger Washer	Removable Skylight with Tilt Feature					Adjustable Head Restraints, Front and Rear	•	•	•	•
Rear Window Wiper/ Washer	Side Cargo Doors	•	•	•	•	Driver- and Passenger-Side Armrests			•	•
Route Entry System Available Available Power William Subwooder Power Pow	2-Speed/Intermittent Windshield Wipers	•	•	•	•	Removable, Flip-Up Rear Seats	•	•	•	•
Remote Entry System Available Available	Rear Window Wiper/Washer	•	•	•	•	Fold-Flat-Capable Seating	•	•	•	•
Power Powe	Roof-Mounted Antenna	•	•	•	•					
Composite Body Panels Gray Gray Metallic Gray Mp3/Digital Media Auxiliary Jack Mp3/Digital Media Auxil	Remote Entry System	Available	Available	•	•	audio system				
Rear Privacy Glass	Dual Side Mirrors	•	•	Power	Power	270-Watt AM/FM/CD Audio System				
Rear Privacy Glass Clamshall Tailgate Alloy Mivels Multi-Reflector Hadgen Headlights Comfort & convenience Air Conditioning with Air-Filtration System Power Front Windows w/Auto-Up/Down Driver's Window Power Front Windows w/Auto-Up/Down Driver's Window Course Control Adjustable Steering Column Instrument Panel Storage Compartment Adjustable Steering Column Cover Instrument Panel Storage Compartment Passenger-Side Vanity Mirror Siding Sun Visor Extensions Side-Impact Door Beams Instrument Anal Forting System Cocupant Position Detection System (IPDS) Side-Impact Door Beams Instrument Anal Forting System Instrument Panel Storage Compartment Side Impact Door Beams Instrument Panel Storage Compartment Side-Impact Panel Storage Compartment Side-Impact Panel Storage Compartment Side-Impact Panel Storage Compartmen	Composite Body Panels	Gray	Gray	Metallic Gray	Metallic Gray	with 7 Speakers Including Subwoofer			•	
Clamshell Tailgate	Green-Tinted Glass	•	•	•	•	MP3/Digital Media Auxiliary Jack			•	•
Alloy Wheels Al	Rear Privacy Glass	•	•	•	•					
Digital Odometer and Digital Trip Meters (2)	Clamshell Tailgate	•	•	•	•	instrumentation				
Tailgate-Open Indicator Light	Alloy Wheels			•	•	Tachometer				
Fuel and Coolant Temperature Gauges	Multi-Reflector Halogen Headlights	•	•	•	•	Digital Odometer and Digital Trip Meters (2)	•	•	•	•
Air Conditioning with Air-Filtration System Power Front Windows w/Auto-Up/Down Driver's Window Rear Ventilation Windows Power Door and Tailgate Locks Cruise Control Adjustable Steering Column Instrument Panel-Mounted Shifter Dassenger-Side Vanity Mirror Siding Sun Visor Extensions Low-Fuel Indicator Light New-Fuel Indicator Light New-Fuel						Tailgate-Open Indicator Light	•	•	•	•
Power Front Windows w/Auto-Up/Down Driver's Window	comfort & convenience					Fuel and Coolant Temperature Gauges	•	•	•	•
Rear Ventilation Windows Power Door and Tailgate Locks Promatic Cruise Control Adjustable Steering Column Panel-Mounted Shifter Dual-Stage Front Airbags (SRS) Point Seat Belts w/Automatic Tensioning System Dual-Stage Front Airbags (SRS) Prom Side Airbags with Passenger-Side Occupant Position Detection System (OPDS) Siding Sun Visor Extensions Pasenger-Side Venity Mirror Panel-Mounted Shifter Pasenger-Side Venity Mirror Pasenger-Side Venity	Air Conditioning with Air-Filtration System					Low-Fuel Indicator Light	•	•	•	•
Power Door and Tailgate Locks Cruise Control Adjustable Steering Column Instrument Panel-Mounted Shifter Dassenger-Side Vanity Mirror Sliding Sun Visor Extensions 1	Power Front Windows w/Auto-Up/Down Driver's Window	•	•	•	•					
Cruise ControlFront 3-Point Seat Belts w/Automatic Tensioning SystemAdjustable Steering ColumnInstrument Panel-Mounted ShifterLower Instrument Panel Storage CompartmentPassenger-Side Vanity MirrorSliding Sun Visor Extensions <t< td=""><td>Rear Ventilation Windows</td><td>•</td><td>•</td><td>•</td><td>•</td><td>safety</td><td></td><td></td><td></td><td></td></t<>	Rear Ventilation Windows	•	•	•	•	safety				
Adjustable Steering Column Adjustable Seering Column Adjustable Seer Belt Anchors Dual-Stage Front Airbags (SRS) Dual-Stage Front Airbags (SRS) Front Side Airbags with Passenger-Side Occupant Position Detection System (OPDS) Dial-Stage Front Airbags (SRS) Available	Power Door and Tailgate Locks	•	•	•	•	3-Point Seat Belts at All Seating Positions				
Instrument Panel-Mounted Shifter • • • • • Dual-Stage Front Airbags (SRS) • • • • • • • • • • • • • • • • • • •	Cruise Control			•	•	Front 3-Point Seat Belts w/Automatic Tensioning System	•	•	•	•
Lower Instrument Panel Storage Compartment • • • Eront Side Airbags with Passenger-Side Occupant Position Detection System (OPDS) Available Available Occupant Position Detection System (OPDS) Side-Impact Door Beams • • • • •	Adjustable Steering Column	•	•	•	•	Adjustable Seat Belt Anchors	•	•	•	•
Lower Instrument Panel Storage Compartment•Front Side Airbags with Passenger-SidePassenger-Side Vanity Mirror••Sliding Sun Visor Extensions•••Side-Impact Door Beams••	Instrument Panel-Mounted Shifter	•	•	•	•	Dual-Stage Front Airbags (SRS)	•	•	•	•
Passenger-Side Vanity Mirror Sliding Sun Visor Extensions • • • Occupant Position Detection System (OPDS) Available Available Available Available Available Available Available Available Available Available Available Available Available Available Available Available	Lower Instrument Panel Storage Compartment	•	•							
<u> </u>	Passenger-Side Vanity Mirror			•	•				Available	Available
Overhead Storage Compartment • • Lower Anchors and Tethers for Children (LATCH) • • •	Sliding Sun Visor Extensions	•	•	•	•	Side-Impact Door Beams	•	•	•	•
	Overhead Storage Compartment			•	•	Lower Anchors and Tethers for Children (LATCH)	•	•	•	•

³Based on 2004 EPA mileage estimates. Use for comparison purposes only. Actual mileage may vary.