

Passport 4WD EX with Luxury Package shown in Bright Silver Metallic over Iron Gray Metallic.

2WD LX: The 2WD LX comes with a variety of terrific features. A powerful 205-horsepower, 3.2 liter, 24-valve, DOHC V-6 engine, front double wishbone suspension, an anti-lock braking system (ABS), cruise control, air conditioning, power windows, mirrors and door locks, floor mats, front and rear 12-volt accessory outlets, dual illuminated vanity mirrors, AM/FM stereo cassette with 8 speakers, child-proof rear door locks, rear window wiper/washer, variable-assist power rack-and-pinion steering and a reclining 60/40 split fold-down rear seatback.

4WD LX: Our 4WD LX also comes with a variety of great features. There's a shift-on-the-fly 4-wheel-drive system, aluminum-alloy wheels, a limited-slip differential and 4-wheel disc brakes with ABS.



2WD EX: Our 2WD EX comes with a standard 4-speed automatic transmission, power moonroof with tilt feature, aluminum-alloy wheels, fog lights, rear privacy glass, a leather-wrapped 4-spoke steering wheel, simulated wood-grain interior trim, dual heated power mirrors and security system with remote entry.

4WD EX: The 4WD EX also has shift-on-the-fly 4WD, a limitedslip differential and 4-wheel disc brakes with ABS.





So many models, so little time.

LUXURY PACKAGE*: The Luxury Package is the ultimate in sophisticated travel. Adding to the 2WD and 4WD EX models, you'll find leather-trimmed seats and door panels, an AM/FM stereo cassette with 6-disc in-dash CD changer, a 4-way adjustable power driver's seat, exclusive two-tone paint, body side moldings and fender flares.



Passport 4WD EX with Luxury Package shown in Ebony Black over Fawn Metallic.

While the Passport's exterior is designed to handle the rain, sleet and snow, its interior is designed to make you feel relaxed and comfortable. Comfort and luxury rule in its spacious, well-appointed cabin. Honda ergonomics are a testament to logic. Everything is where it should be. Air conditioning, cruise control, power windows and door locks, convenient beverage holders and plenty of

storage pockets that just add to the pleasure

of driving your Passport. The multi-position

adjustable second-row seat and a 60/40 split

fold-down rear seatback offer lots of room for

friends or stuff. (Whichever you happen to have more of.) On the EX, the power moonroof with tilt feature, leather-wrapped steering wheel and beautiful simulated wood-grain trim will please your sense of style. While the Luxury Package takes it a step further with a rich, leather-trimmed interior, a cool

with 6-disc in-dash CD changer and a 4-way adjustable power driver's seat for a custom fit.

The Passport's long list of amenities looks impressive on paper. Wait until you're on the open road and experience them for yourself.

AM/FM stereo cassette




Passport 4WD EX with Luxury Package interior shown in Beige leather trim.

The Passport EX comes with a very handy security system with remote entry. It not only helps deter theft, but also allows you to lock and unlock your doors from as far away as 30 feet.



The precision of the standard electronic-integrated cruise control means it's even easier to sit back, relax and enjoy the ride.





Passport 4WD LX shown in Bright Silver Metallic. Honda reminds you to "Tread Lightly! $^{\circ}$ "



With eight inches of ground clearance and a rugged coil-spring rear suspension, the Passport can get you to some definitely out-of-the-way places. Gas-pressurized shock absorbers keep everything under control, on or off the road.




Keep right on going. When you need more traction, the Passport's versatile shift-on-the-fly 4-wheel-drive system lets you distribute power and traction to all four wheels, without having to stop.



The 3.2 liter Passport engine's highly efficient 4-valve combustion chambers help spread torque over a broad range of engine speeds. That means there's plenty of power and torque for climbing grades, passing or merging with traffic.



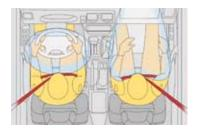
Versatile, capable and tough, the Passport has been engineered from the ground up for an active lifestyle. Its 205-hp, 3.2 liter, 24-valve engine produces 214 lb.-ft. of torque and also runs so clean that the Passport qualifies as a Low-Emission Vehicle (LEV).



Boats, travel trailer, motorcycles...With its standard **3,500 lbs. towing capacity** (4,500 maximum†), the Passport is up to the job of towing your favorite toys.

Drive-by-wire throttle control and a 32-bit-processor engine-management system optimize response and performance. Passport's available 4-speed automatic transmission features a lockup torque converter and overdrive, which makes highway cruising more economical. The transmission's "Winter" setting helps reduce wheel spin when starting from a stop on snow or ice. And the "Power" setting lets the transmission downshift sooner and upshift later, for faster acceleration. If the road gets a little "challenging," the added capabilities of a limited-slip differential and high- and low-range shift-on-the-fly 4-wheel drive (4WD LX, EX) give you optimal traction in almost any condition. Front double wishbone and rear coil-spring suspension give it a smooth, controlled ride regardless of road conditions, and variable-assist power rack-and-pinion steering takes the effort out of maneuvering and parking. Remember: Honda asks you to respect the environment, so that others may enjoy it, too. Tread Lightly!® on public and private land.



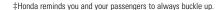


Important safety features like dual front airbags (SRS)‡ are standard on every Passport. They provide additional protection in the event of a significant full-frontal impact.



Passport 4WD LX shown in Palazzo Red Mica.

Rain, snow, potholes, other drivers... There are a lot of reasons you may need the safety and security of a Passport. Its tall stance gives you excellent outward visibility in all directions and makes it easier for others to see you. A 4-wheel anti-lock braking system (ABS) is standard on all models. So are mud- and snow-rated tires, as well as skid plates under the radiator and fuel tank (and transfer case on 4WD models). The body-on-frame construction of the Passport has been reinforced in key areas for added strength, forming a strong safety cage for the driver and passengers. Impact-energy-absorbing crush zones are built into the front and rear, and steel beams in the doors help protect in the event of a side impact. Inside, there's a complete list of safety features, including dual airbags, 3-point seat belts at all outboard seating positions (the center-rear seat position has a lap belt), adjustable head restraints and child-proof rear door locks. Auto-locking seat belt retractors and the LATCH (Lower Anchors and Tethers for Children) system make installing a compatible child seat quick and easy.





A standard 4-wheel anti-lock braking system (ABS) helps you retain steering control and maneuverability during heavy braking or on slippery surfaces.

Dual heated power mirrors (EX)

clear ice, snow and mist for better visibility. A rear window wiper/ washer, halogen headlights and all-season mud- and snow-rated tires are all standard.



safety cage for its passengers, while crush zones and side-impact beams in the doors help absorb impact energy.

The Passport's body-on-frame

construction helps form a strong





For years, Honda has led the industry in reducing the impact automobiles have on the environment. Proving that it can be done with little sacrifice to performance. In 1975, we introduced the innovative Civic CVCC, the first car to

pass the federal Clean Air Act standards without the use of a catalytic converter. Ever since, our engineers have pushed the limits of design. When California's standards for Low-, Ultra-

Low- and Super Ultra-Low-Emission Vehicles (LEV, ULEV and SULEV) were introduced over the past seven years, a Honda was the first gasoline-powered car to meet each one. In fact, we have met these government standards before they were mandatory. While all Civics are now ULEV or better, every Honda does its part. From the natural-gas Civic GX, the cleanest internal combustion production-engine vehicle ever built, to the LEV-rated 240-hp S2000 roadster. With our track

record, it's only fitting that we would be the first to introduce a gasoline-electric-powered hybrid car in the United States: the Insight. This ultra-low-emission vehicle

was the first car to receive the Excellence in Environmental Engineering Award from the Sierra Club. Honda will continue to lead the way in providing you EXCELLENCE IN ENVIRONMENTAL ENGINEERING SIERRA CLUB with some of the most advanced and cleanest vehicles on the road today.



When you buy a new Honda, a team of dedicated professionals is standing by to assist you. Your dealer can help personalize



your Honda with a wide assortment of Genuine Honda Accessories. Have them installed at the

time of purchase and they're covered by the 3-year/36,000-mile limited warranty.**
And our Honda-trained technicians are available to help you take care of your new car. With their vast expertise and knowledge, they'll be able to help keep your vehicle in excellent condition. After all, no one knows your Honda better. If you'd like additional information, call us at 1-800-33-HONDA. Or visit our Web site at honda.com. If you're looking for quality, dependability and exceptional service, it's time for a Honda.



If you want quality service and dependable nationwide support, turn to American Honda Finance Corporation. They can assist you with your next purchase of a Honda automobile or product.



Help protect your vehicle from unsightly side nicks and scratches with running boards.†† Custom-designed, they feature a durable aluminum substructure that is both corrosion- and rust-resistant.

Care

Honda Care is a comprehensive, affordable vehicle and travel protection plan that is backed by Honda reliability, service and parts. Check with your dealer for additional information.



Bumper trim, crafted of steel tubing, will help protect your bumper when driving off-road.
Custom-made and easy to install, it's designed to complement your vehicle's rugged, sporty look.

Other available accessories:

- 6-Disc In-Dash CD Changer
- Trailer Hitch
- · Nose Mask (Full and Half)
- · CD Player
- Armrest Pad
- · Fog Lights
- · Air Deflector
- · Taillight Garnish
- · Bike or Ski Attachments
- Body Side Molding
- Side Steps
- · Rear Spoiler
- · All-Season Floor Mats
- Moonroof Visor

Visit your Honda dealer or honda.com for a complete list of accessories.

Honda Passport

Specifications and Features

*EX Luxury Package includes leather-trimmed seats and door panel inserts, 6-disc in-dash CD changer, 4-way adjustable power driver's seat, exclusive two-tone paint, body side moldings and fender flares. †Requires load-distribution hitch. **3-Year/36,000-Mile Limited Warranty: Ordinary maintenance or adjustments, parts subject to normal wear and replacement, and certain items are excluded. See your Honda dealer for the terms and conditions of this limited warranty. ††Cannot be installed on Luxury Package. ***Mileage figures shown for comparison only. Actual mileage may vary. Always use seat belts and appropriate child restraints. Children are safest in the rear seat. Some features mentioned herein are not available in all areas. See your Honda dealer for details. Some vehicles may be shown with optional equipment. Available=Optional. NA=Not applicable. The Passport is manufactured for Honda by Isuzu at the SIA factory in Lafayette, Indiana. Specifications, features, illustrations and equipment shown in this brochure are based upon the talest available information at the time of printing. Although descriptions are believed correct, accuracy cannot be guaranteed. American Honda Motor Co., Inc., reserves the right to make changes at any time, without notice or obligation, in colors, specifications, accessories, materials and models.	
© 2000 American Honda Motor Co. Inc.	

Engine	2WD LX	4WD LX	2WD EX	4WD EX
Туре	DOHC V-6	DOHC V-6	DOHC V-6	DOHC V-6
Displacement (liters)	3.2	3.2	3.2	3.2
Horsepower @ rpm (SAE net)	205 @ 5400	205@5400	205 @ 5400	205 @ 5400
Torque (lbft.@rpm)	214 @ 3000	214 @ 3000	214 @ 3000	214 @ 3000
Compression Ratio	9.1:1	9.1:1	9.1:1	9.1:1
Valve Train: 24-Valve DOHC	•	•	•	•
Fuel System: Multi-Point Fuel Injection	•	•	•	•
Direct Ignition System	•	•	•	•
,				
Drivetrain				
Туре	RWD	4WD	RWD	4WD
Manual Transmission: 5-Speed	•	•	NA	NA
Automatic Transmission: 4-Speed (available)	•	•	STD	STD
Final Drive Ratio (MT/AT)	4.30/4.10	4.30/4.10	NA/4.10	NA/4.10
Shift-on-the-Fly 4WD/Transfer Case	,	•		•
Limited-Slip Differential		•		•
Body/Suspension/Chassis				
Body Type: Body on Frame	•		•	
Front Double Wishbone/				
Rear Coil-Spring Suspension	•	•	•	•
Stabilizer Bar (mm, front/rear)	24.0/18.0	24.0/18.0	24.0/18.0	24.0/18.0
Steering Type: Variable-Assist Power		, 10.0	, 10.0	, 10.0
Rack-and-Pinion	•	•	•	•
Turning Diameter, Curb-to-Curb (ft.)	38.4	38.4	38.4	38.4
Brakes	Front Disc/Rear Drum	4-Wheel Disc		4-Wheel Disc
4-Wheel Anti-Lock Braking System (ABS)	•	•	•	•
Minimum Ground Clearance (in.)	8.0	8.2	8.2	8.2
Wheels	16" Styled Steel	16" Alloy	16" Alloy	16" Alloy
Tires: Standard All-Season M+S	P225/75 R16	P245/70 R16	P245/70 R16	P245/70 R16
Exterior Dimensions				
Wheelbase (in.)	106.4	106.4	106.4	106.4
Length (in.)	184.0	184.2	178.2	178.2
Height (in.)	68.6	68.8	68.8	68.8
Width (in.)	70.4	70.4	70.4/71.1*	70.4/71.1*
Track (in., front)	59.6	59.6	59.6	59.6
Track (in., rear)	59.8	59.8	59.8	59.8
Curb Weight (lbs., MT/AT)	3782/3820	4013/4053	NA/3842 (3878*)	NA/4088 (4124
		3500/4500†		
Towing Capacity (lbs., std./max.)	3500/4500†	3300/43001	3500/4500†	3500/4500†
Towing Capacity (lbs., std./max.)	3500/4500†	3300/43001	3500/4500†	3500/4500†
Towing Capacity (lbs., std./max.) Interior Dimensions	3500/4500†	3300/43001	3500/4500†	3500/4500†
Interior Dimensions	38.9/38.3	38.9/38.3	37.8/37.9	3500/4500† 37.8/37.9
Interior Dimensions Headroom (in., front/rear)				
Interior Dimensions Headroom (in., front/rear) Legroom (in., front/rear)	38.9/38.3 42.1/35.0	38.9/38.3 42.1/35.0	37.8/37.9 42.1/35.0	37.8/37.9 42.1/35.0
Interior Dimensions Headroom (in., front/rear) Legroom (in., front/rear) Shoulder Room (in., front/rear)	38.9/38.3 42.1/35.0 56.3/56.3	38.9/38.3 42.1/35.0 56.3/56.3	37.8/37.9 42.1/35.0 56.3/56.3	37.8/37.9 42.1/35.0 56.3/56.3
Interior Dimensions Headroom (in., front/rear) Legroom (in., front/rear) Shoulder Room (in., front/rear) Hiproom (in., front/rear)	38.9/38.3 42.1/35.0 56.3/56.3 52.2/52.8	38.9/38.3 42.1/35.0 56.3/56.3 52.2/52.8	37.8/37.9 42.1/35.0 56.3/56.3 52.2/52.8	37.8/37.9 42.1/35.0
Interior Dimensions Headroom (in., front/ear) Legroom (in., front/ear) Shoulder Room (in., front/ear) Hiproom (in., front/ear) Cargo Volume (cu. ft., seat up/down)	38.9/38.3 42.1/35.0 56.3/56.3 52.2/52.8 33.0/81.1	38.9/38.3 42.1/35.0 56.3/56.3	37.8/37.9 42.1/35.0 56.3/56.3	37.8/37.9 42.1/35.0 56.3/56.3 52.2/52.8
Interior Dimensions Headroom (in., front/rear) Legroom (in., front/rear) Shoulder Room (in., front/rear) Hiproom (in., front/rear)	38.9/38.3 42.1/35.0 56.3/56.3 52.2/52.8	38.9/38.3 42.1/35.0 56.3/56.3 52.2/52.8 33.0/81.1	37.8/37.9 42.1/35.0 56.3/56.3 52.2/52.8 33.0/81.1	37.8/37.9 42.1/35.0 56.3/56.3 52.2/52.8 33.0/81.1
Interior Dimensions Headroom (in., front/tear) Legroom (in., front/tear) Shoulder Room (in., front/tear) Hiproom (in., front/tear) Hiproom (in., front/tear) Cargo Volume (cu. ft., seat up/down) Passenger Volume (cu. ft.)	38.9/38.3 42.1/35.0 56.3/56.3 52.2/52.8 33.0/81.1	38.9/38.3 42.1/35.0 56.3/56.3 52.2/52.8 33.0/81.1	37.8/37.9 42.1/35.0 56.3/56.3 52.2/52.8 33.0/81.1	37.8/37.9 42.1/35.0 56.3/56.3 52.2/52.8 33.0/81.1
Interior Dimensions Headroom (in., front/tear) Legroom (in., front/tear) Shoulder Room (in., front/tear) Hiproom (in., front/tear) Hiproom (in., front/tear) Cargo Volume (cu. ft., seat up/down) Passenger Volume (cu. ft.)	38.9/38.3 42.1/35.0 56.3/56.3 52.2/52.8 33.0/81.1	38.9/38.3 42.1/35.0 56.3/56.3 52.2/52.8 33.0/81.1	37.8/37.9 42.1/35.0 56.3/56.3 52.2/52.8 33.0/81.1	37.8/37.9 42.1/35.0 56.3/56.3 52.2/52.8 33.0/81.1
Interior Dimensions Headroom (in., front/rear) Legroom (in., front/rear) Shoulder Room (in., front/rear) Hiproom (in., front/rear) Hiproom (in., front/rear) Cargo Volume (cu. ft., seat up/down) Passenger Volume (cu. ft.) Exterior/Interior Colors Ebony Black/Beige Cloth	38.9/38.3 42.1/35.0 56.3/56.3 52.2/52.8 33.0/81.1 97.0	38.9/38.3 42.1/35.0 56.3/56.3 52.2/52.8 33.0/81.1 97.0	37.8/37.9 42.1/35.0 56.3/56.3 52.2/52.8 33.0/81.1 95.1	37.8/37.9 42.1/35.0 56.3/56.3 52.2/52.8 33.0/81.1 95.1
Interior Dimensions Headroom (in., front/ear) Legroom (in., front/ear) Shoulder Room (in., front/ear) Hiproom (in., front/ear) Cargo Volume (cu. ft., seat up/down) Passenger Volume (cu. ft.) Exterior/Interior Colors Ebony Black/Beige Cloth Ebony Black over Fawn Metallic/Beige Leather	38.9/38.3 42.1/35.0 56.3/56.3 52.2/52.8 33.0/81.1 97.0	38.9/38.3 42.1/35.0 56.3/56.3 52.2/52.8 33.0/81.1 97.0	37.8/37.9 42.1/35.0 56.3/56.3 52.2/52.8 33.0/81.1 95.1	37.8/37.9 42.1/35.0 56.3/56.3 52.2/52.8 33.0/81.1 95.1
Interior Dimensions Headroom (in., front/rear) Legroom (in., front/rear) Legroom (in., front/rear) Shoulder Room (in., front/rear) Hiproom (in., front/rear) Gargo Volume (cu. ft., seat up/down) Passenger Volume (cu. ft.) Exterior/Interior Colors Ebony Black/Beige Cloth Huntsman Green Mica/Beige Cloth Huntsman Green Mica/Beige Cloth Huntsman Green Mica/Beige Cloth	38.9/38.3 42.1/35.0 56.3/56.3 52.2/52.8 33.0/81.1 97.0	38.9/38.3 42.1/35.0 56.3/56.3 52.2/52.8 33.0/81.1 97.0	37.8/37.9 42.1/35.0 56.3/56.3 52.2/52.8 33.0/81.1 95.1	37.8/37.9 42.1/35.0 56.3/56.3 52.2/52.8 33.0/81.1 95.1
Interior Dimensions Headroom (in., front/rear) Legroom (in., front/rear) Legroom (in., front/rear) Shoulder Room (in., front/rear) Hiproom (in., front/rear) Cargo Volume (cu. ft., seat up/down) Passenger Volume (cu. ft.) Exterior/Interior Colors Ebony Black/Beige Cloth Beibony Black/Beige Cloth Huntsman Green Mica/Beige Cloth Huntsman Green Mica/Beige Cloth Huntsman Green Mica/Beige Cloth Beige Leather	38.9/38.3 42.1/35.0 56.3/56.3 52.2/52.8 33.0/81.1 97.0	38.9/38.3 42.1/35.0 56.3/56.3 52.2/52.8 33.0/81.1 97.0	37.8/37.9 42.1/35.0 56.3/56.3 52.2/52.8 33.0/811 95.1 • Package*	37.8/37.9 42.1/35.0 56.3/56.3 52.2/52.8 33.0/81.1 95.1 Package* Package*
Interior Dimensions Headroom (in., front/rear) Legroom (in., front/rear) Shoulder Room (in., front/rear) Hiproom (in., front/rear) Hiproom (in., front/rear) Cargo Volume (cu. ft., seat up/down) Passenger Volume (cu. ft.) Exterior/Interior Colors Ebony Black/Beige Cloth	38.9/38.3 42.1/35.0 56.3/56.3 52.2/52.8 33.0/81.1 97.0	38.9/38.3 42.1/35.0 56.3/56.3 52.2/52.8 33.0/81.1 97.0	37.8/37.9 42.1/35.0 56.3/56.3 52.2/52.8 33.0/81.1 95.1	37.8/37.9 42.1/35.0 56.3/56.3 52.2/52.8 33.0/81.1 95.1 • Package*
Interior Dimensions Headroom (in., tront/rear) Legroom (in., front/rear) Legroom (in., front/rear) Hiproom (in., front/rear) Hiproom (in., front/rear) Passenger Volume (cu.ft., seat up/down) Passenger Volume (cu.ft.) Exterior/Interior Colors Ebony Black/ Beige Cloth Ebony Black Over Fawn Metallic/Beige Leather Huntsman Green Mica/Beige Cloth Huntsman Green Mica over Fawn Metallic/ Beige Leather Bright Silver Metallic/Gray Cloth Bright Silver Metallic/Gray Cloth	38.9/38.3 42.1/35.0 56.3/56.3 52.2/52.8 33.0/81.1 97.0	38.9/38.3 42.1/35.0 56.3/56.3 52.2/52.8 33.0/81.1 97.0	37.8/37.9 42.1/35.0 56.3/56.3 52.2/52.8 33.0/811 95.1 • Package*	37.8/37.9 42.1/35.0 56.3/56.3 52.2/52.8 33.0/81.1 95.1 Package* Package*
Interior Dimensions Headroom (in., front/rear) Legroom (in., front/rear) Legroom (in., front/rear) Shoulder Room (in., front/rear) Hiproom (in., front/rear) Cargo Volume (cu. ft., seat up/down) Passenger Volume (cu. ft.) Exterior/Interior Colors Ebony Black/Beige Cloth Beibony Black/Beige Cloth Huntsman Green Mica/Beige Cloth Huntsman Green Mica/Beige Cloth Huntsman Green Mica/Beige Cloth Beige Leather	38.9/38.3 42.1/35.0 56.3/56.3 52.2/52.8 33.0/81.1 97.0	38.9/38.3 42.1/35.0 56.3/56.3 52.2/52.8 33.0/81.1 97.0	37.8/37.9 42.1/35.0 56.3/56.3 52.2/52.8 33.0/81.1 95.1 • Package* • Package*	37.8/37.9 42.1/35.0 56.3/56.3 52.2/52.8 33.0/81.1 95.1 • Package* •
Interior Dimensions Headroom (in., front/rear) Legroom (in., front/rear) Legroom (in., front/rear) Hiproom (in., front/rear) Hiproom (in., front/rear) Cargo Volume (cu. ft., seat up/down) Passenger Volume (cu. ft.) Exterior/Interior Colors Ebony Black/Beige Cloth Ebony Black Over Fawn Metallic/Beige Leather Huntsman Green Mica Over Fawn Metallic/ Beige Leather Bright Silver Metallic/Gray Cloth Bright Silver Metallic over Iron Gray Metallic/ Gray Leather	38.9/38.3 42.1/35.0 56.3/56.3 52.2/52.8 33.0/81.1 97.0	38.9/38.3 42.1/35.0 56.3/56.3 52.2/52.8 33.0/81.1 97.0	37.8/37.9 42.1/35.0 56.3/56.3 52.2/52.8 33.0/81.1 95.1 • Package* • Package*	37.8/37.9 42.1/35.0 56.3/56.3 52.2/52.8 33.0/81.1 95.1 • Package* •

Exterior Features	2WD LX	4WD LX	2WD EX	4WD EX
Body-Colored Bumpers	• ZWD LX	• 4WD LX	•	• 4WD EX
Body-Colored Door Handles and Mirrors	Black	Black	•	•
	DIdUK	DIdUK		
Two-Tone Paint, Fender Flares and Body Side Molding			Package*	Package*
Dual Power Mirrors	•	•	Heated	Heated
Power Moonroof w/Tilt and Auto-Open Feature			•	•
Security System w/Remote Entry			•	•
Intermittent Rear Window Wiper/Washer	•	•	•	•
Tinted Glass	•		•	•
Rear Privacy Glass (Rear Door and Quarter Windows)				
	T 2 + M + 1	T 2 . M		
Spare Tire Location	Tailgate-Mounted	Tailgate-Mounted 16-Inch	Under Floor 16-Inch	Under Floor 16-Inch
Aluminum-Alloy Wheels Roof Rack	•	•	•	•
Fog Lights	Accessory	Accessory	•	•
Splash Guards	• Accessory	• Accessory	•	•
Spiasii dualus				
Interior Features				
Air Conditioning				
w/Micron Air-Filtration System	•	•	•	•
Power Windows w/Auto-Down Driver's Window	•	•	•	•
Power Door and Tailgate Locks	•	•	•	•
AM/FM Stereo Cassette w/8 Speakers	•	•	•	•
AM/FM Stereo Cassette/In-Dash CD Changer w/8 Speakers			Package*	Package*
Leather-Trimmed Seats and Door Panels			Package*	Package*
Wood-Grain Interior Trim			• ackaye	• ackage
Cruise Control	•	•	•	•
Driver's and Front Passenger's Airbags (SRS)	•	•	•	•
Front 3-Point Seat Belts	•	•	•	•
Rear 3-Point Seat Belts w/Center Lap Belt	•	•	•	•
Front and Rear Adjustable Seat Belt Anchors	•	•	•	•
Lower Anchors and Tethers for Children (LATCH)	•	•	•	•
Child-Proof Rear Door Locks	•	•	•	•
Leather-Wrapped 4-Spoke Steering Wheel			•	•
Adjustable Steering Column	•	•	•	•
Driver's Seat w/4-Way Power Adjustment			Package*	Package*
Reclining Front Bucket Seats w/Adjustable Head Restraints	•	•	•	•
Reclining Fold-Down Rear Seatbacks Split 60/40	•	•	•	•
Beverage Holders (front/rear)	•	•	•	•
Center Console w/Storage Compartment	•	•	•	•
Door-Pocket Storage Bins	•	•	•	•
Lockable Glove Compartment	•	•	•	•
Cargo Net	•	•	•	•
Retractable Cargo Area Cover	•	•	•	•
2-Speed/Variable Intermittent Windshield Wipers	•	•		•
Rear Window Defroster w/Timer	•	•	•	•
Map Lights	•	•	•	•
Courtesy Door Lights	•	•	•	•
Driver's and Front Passenger's Vanity Mirrors	Illuminated	Illuminated	Illuminated	Illuminated
S. T. G. G. G. T. T. G.	mammatcu	ummuccu	ummutcu	munniateu
EPA Mileage Estimates***/Fuel Capa	city			
5-Speed Manual (City/Highway)	17/20	17/20	NA	NA
4-Speed Automatic (City/Highway)	17/21	16/20	17/21	16/20
Fuel (gal.)	19.8	19.8	19.8	19.8



Passport 4WD EX with Luxury Package shown in Ebony Black over Fawn Metallic.





Accord Sedan



Accord Coupe



Civic Sedan



Civic Coupe



S2000



Prelude



Odyssey



Passport



CR-V



Insight