

# PRODIGIOUS POWER, UNRIVALED LUXURY. ALPINA B7 AND B6.

With the power of a racecar and the sublime comfort of a luxury sedan, the ALPINA driving experience is exhilarating. Superior throttle response and high torque ensure smooth, instant acceleration. The brilliant engineering is matched only by pioneering design.

# POWER, RAW AND PURE.

The third-generation, limited-production BMW ALPINA B6 is truly a rare breed: a seamless blend of superior design, dynamics innovation and luxury.

EXTERIOR COLORS

UPHOLSTERY

INTERIOR TRIMS

 $\bigcirc$ 

ALPINA



### PACKAGES

### WHEELS / TECHNICAL DATA



## **READY FOR BLASTOFF.**

Experience the handcrafted interior: blue ALPINA instrumentation, the ALPINA steering wheel in hand-stitched LAVALINA leather; the signature ALPINA production plaque overhead, ALPINA-emblem floormats, door-sill trims with illuminated blue ALPINA lettering, Nappa Leather upholstery with contrast stitching and more.

## NO MESSING AROUND.

Open up and say roar: the Bi-Turbo 4.4-liter V-8, 600-hp engine with high-precision direct injection and 590 lb-ft of torque (at only 3500 rpm) gets you from 0–60 in just 3.7 seconds.<sup>1</sup> This is the fastest-accelerating BMW ALPINA ever, generating a maximum speed of 200 mph.

0

<sup>1</sup> BMW preliminary test results. BMW urges you to obey all posted speed laws and always wear safety belts.

## **BEAUTY IN MOTION.**

The advanced ALPINA SWITCH-TRONIC 8-Speed Sport Automatic transmission excels in every mode, offering a smooth ride at any speed. The distinctive full stainless steel exhaust system features the trademark ALPINA elliptical quad tailpipes, striking a note that's deep and resonant, yet unobtrusive.

TRM205

ALPINA



# **BMW ALPINA B7** EXTERIOR COLORS






300


**A96** Mineral White Metallic




**C26** Magellan Gray Metallic



**X06** ALPINA Blue Metallic



**S34** Azurite Black Metallic **BMW** Individual



**X03** Ruby Black Metallic **BMW** Individual




**X04** Moonstone Metallic **BMW** Individual



**A83** Glacier Silver Metallic



**X09** ALPINA Green Metallic



X14 Almandine Brown Metallic **BMW** Individual



# **BMW ALPINA B7 UPHOLSTERY**



NACY Canberra Beige Nappa Leather



NAEW Ivory White / Black Nappa Leather



NAFZ NAMY Zagora Beige / Black Extended Nappa Leather Mocha Extended Nappa Leather



NARI Cognac Extended Nappa Leather



NASW Black Nappa Leather



**ZBCR** Caramel / Black Full Merino Leather **BMW** Individual







ZBKS Cashmere Beige / Black Full Merino Leather **BMW** Individual



ZBRJ Smoke White / Viola Full Merino Leather **BMW** Individual







ZBFQ Fiona Red / Black Full Merino Leather **BMW** Individual



ZBFU Smoke White / Black Full Merino Leather **BMW** Individual

**BMW** Individual



# **BMW ALPINA B7** INTERIOR TRIMS



XEY ALPINA Myrtle Wood trim BMW Individual



XEZ ALPINA Piano Black trim **BMW** Individual



4AS Gray Poplar Wood trim



4AX Chestnut Wood trim with wooden inlay




**4AY** American Oak Wood trim with metal inlay



**4B7** Fineline High-Gloss Wood trim



XEA Eucalyptus Smoke Brown Wood trim BMW Individual



XEB Ash Grain Black and Red Wood trim **BMW** Individual



**4B9** Brushed Aluminum trim



4LM Fineline Black Wood trim



XE7 Piano Black trim



4BP Light Poplar Wood trim



# **BMW ALPINA B7** PACKAGES

### **INTERIOR DESIGN PACKAGE**

Ivory White Nappa Leather Upholstery Grab handle with wood trim Rear safety-belt cover and armrest with wood trim

Rear luxury floormats

Alcantara® headliner in upholstery color or Anthracite Alcantara headliner

### LUXURY REAR SEATING PACKAGE

Ventilated rear seats Rear Comfort seats Heated steering wheel Heated front and rear seats Heated front and rear armrests Massaging rear seats 7" Touch Command tablet

### **DRIVER ASSISTANCE PLUS**

Active Blind Spot Detection Active Driving Assistant<sup>1</sup> Lane Departure Warning Daytime Pedestrian Protection Frontal Collision Warning with City Collision Mitigation Side- and Top-view Cameras Speed Limit Info

#### **REAR EXECUTIVE LOUNGE SEATING PACKAGE**

Electric reclining seat and footrest Executive Lounge rear center console Rear-seat Entertainment Professional with iDrive Control Executive Lounge seating

<sup>1</sup>Active Driving Assistant is not a substitute for the driver's own responsibility in maintaining safe control of the vehicle. Get the latest information on standard and optional features, packages and technical specifications. Visit bmwusa.com and select the BMW model of your choice.

### **DRIVER ASSISTANCE PLUS II**

Active Driving Assistant Plus Active Lane Keeping Assistant with side collision avoidance Traffic Jam Assistant



# BMW ALPINA B7 WHEELS & TECHNICAL DATA



#### ALPINA CLASSIC light alloy wheels (Style B7)

20 x 8.5 front, 20 x 10.0 rear; and 255/40 front, 295/35 rear performance<sup>1,2</sup> or all-season tires.<sup>1</sup> Also available as an option: 21 x 8.5 front, 21 x 10.0 rear; and 255/35 front, 295/30 rear performance<sup>1,2</sup> or all-season tires<sup>1</sup>

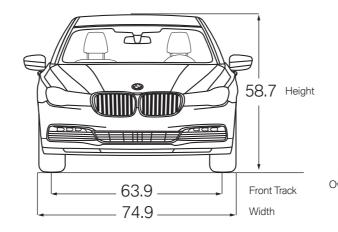
ENGINE	
OUTPUT @ RPM	
0–60 MPH (sec) <sup>3</sup>	
CITY / HIGHWAY MPG	

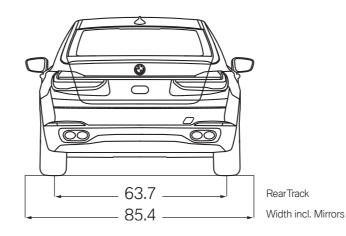
Wheel and tire specifications are subject to change. Get the latest information on the availability of standard and optional wheels and tires, packages and technical specifications. Visit **bmwusa.com** and select the BMW model of your choice.

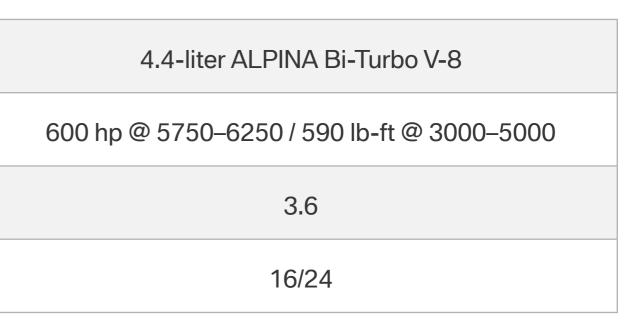
<sup>1</sup>BMW ALPINA vehicles do not come equipped with a spare wheel and tire. Driving over rough or damaged road surfaces, as well as debris, curbs and other obstacles, can cause serious damage to wheels, tires and suspension parts. This is more likely to occur with low-profile tires, which provide less cushioning between the wheel and the road. Be careful to avoid road hazards and reduce your speed, especially if your vehicle is equipped with low-profile tires.

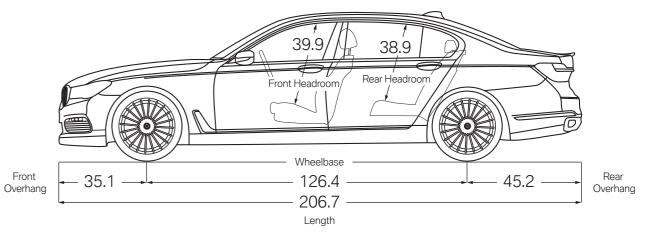
- <sup>2</sup> Performance tires are not recommended for driving in snowy and icy conditions.
- <sup>3</sup>BMW AG preliminary test results. Actual acceleration results may vary, depending on specification of vehicle, road and environmental conditions, testing procedures and driving style. These results should be used for comparison only, and verification should not be attempted on public roads. BMW urges you to obey all posted speed laws and always wear safety belts.

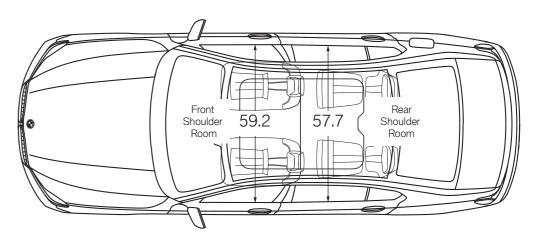
Get the latest information on the availability of standard and optional wheels and tires, packages and technical specifications. Visit **bmwusa.com** and select the BMW model of your choice.











All dimensions in technical drawings are given in inches. Dimensions shown apply to Alpina B7.

## INTERIOR MASTERPIECE.

Inside the beautifully appointed cabin, you'll enjoy exclusive features, such as blue ALPINA instrumentation, the ALPINA steering wheel in hand-stitched LAVALINA leather, ALPINA luxury trims, a strikingly modern console and, of course, state-of-the-art BMW technology.



# JAWS, PREPARE TO DROP.

The potent beauty of the exterior is impressive enough, but there's nothing like the robust roar it emits when you start the engine.



# **AERODYNAMIC EXCELLENCE.**

No wonder it's the rarest prize on the road. From the aggressive front and rear spoilers, sweeping back to the elliptical twin tailpipes, a sleek, modern profile – with a racing-inspired Carbon Core frame and striking ALPINA design elements – reflect its astonishing performance. Iconic signature 20-spoke aluminum wheels add to the dynamic look.



# **BMW ALPINA B6** EXTERIOR COLORS

300 Alpine White (Non-metallic)



**A83** Glacier Silver Metallic

**X09** 

**ALPINA Green Metallic BMW** Individual

X11 Frozen Bronze Metallic **BMW** Individual



668 Jet Black (Non-metallic)



**A96** Mineral White Metallic



X02 Citrin Black Metallic **BMW** Individual



**X16** Frozen Brilliant White Metallic **BMW** Individual



475 Black Sapphire Metallic



**B65** Jatoba Brown Metallic



X03 Ruby Black Metallic **BMW** Individual

**X04** 






#### Space Gray Metallic



#### Mediterranean Blue Metallic



Moonstone Metallic **BMW** Individual



#### A75 Melbourne Red Metallic



#### X06 ALPINA Blue Metallic **BMW** Individual



#### **X10** Tanzanite Blue Metallic **BMW** Individual

Not all features available on all models. Get the latest information on standard and optional features, packages and technical specifications. Visit bmwusa.com and select the BMW model of your choice.



# **BMW ALPINA B6 UPHOLSTERY**



NABY Vermilion Red Nappa Leather



NAEP Ivory White / Black Extended Nappa Leather





NASW Black Nappa Leather



**ZBC8** Platinum / Black Full Merino Leather **BMW** Individual



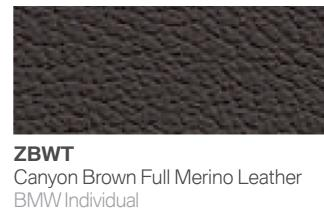
**ZBOB** Opal White / Amaro Brown Full . Merino Leather **BMW** Individual



ZBP5 Amaro Brown Full Merino Leather **BMW** Individual



ZBP6 Champagne Full Merino Leather BMW Individual





#### NARQ Cognac / Black Nappa Leather

ZBOW Opal White Full Merino Leather **BMW** Individual



# **BMW ALPINA B6** INTERIOR TRIMS



**XEY** ALPINA Myrtle Wood trim BMW Individual



**XEZ** ALPINA Piano Black trim BMW Individual



**4AS** Gray Poplar Wood trim



**4E0** Fineline Brown Wood trim



**XE5** Dark Red Sycamore Wood trim BMW Individual



**XE7** Piano Black trim BMW Individual





4B9 Brushed Aluminum trim





**XEX** White Ash Grain Wood trim BMW Individual



## **BMW ALPINA B6** PACKAGES

### **DRIVER ASSISTANCE PLUS**


Active Blind Spot Detection Active Driving Assistant or<sup>1</sup> Active Cruise Control (ACC) with Stop & Go + Active Cruise Control<sup>2</sup> Daytime Pedestrian Protection Frontal Collision Warning with City Collision Mitigation Side- and Top-view Cameras Speed Limit Info

#### **EXECUTIVE PACKAGE**

Heated steering wheel Power rear-window and rear side-window sunshades Ventilated front seats Active front seats Heated rear seats Ceramic controls Head-up Display

<sup>1</sup> Active Driving Assistant is not a substitute for the driver's own responsibility in maintaining safe control of the vehicle.

<sup>2</sup> After evaluating the road, traffic and visibility conditions, the driver must decide whether and how Active Cruise Control is to be used. Get the latest information on standard and optional features, packages and technical specifications. Visit bmwusa.com and select the BMW model of your choice.





# BMW ALPINA B6 WHEELS & TECHNICAL DATA



#### ALPINA CLASSIC light alloy wheels (Style B6),

20 x 8.5 front, 20 x 10.0 rear; and 255/35 front, 295/30 rear performance<sup>1, 2</sup> or all-season tires.<sup>1</sup> Also available as an option: 21 x 8.5 front, 21 x 10.0 rear; and 255/35 front, 295/30 rear performance<sup>1,2</sup> or all-season tires<sup>1</sup>

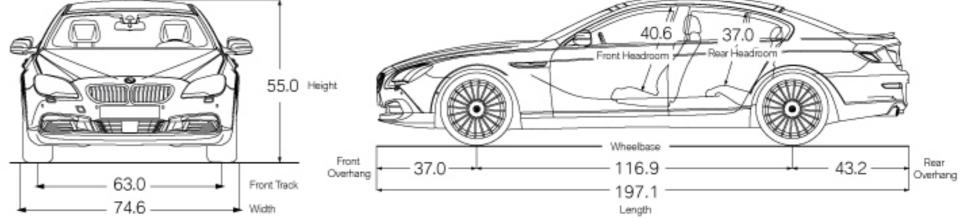
ENGINE	
OUTPUT@RPM	
0–60 MPH (sec) <sup>3</sup>	
CITY / HIGHWAY MPG	

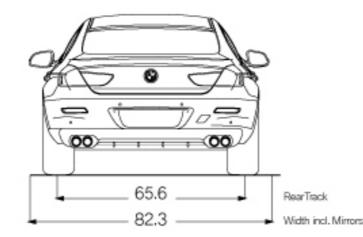
Wheel and tire specifications are subject to change. Get the latest information on the availability of standard and optional wheels and tires, packages and technical specifications. Visit **bmwusa.com** and select the BMW model of your choice.

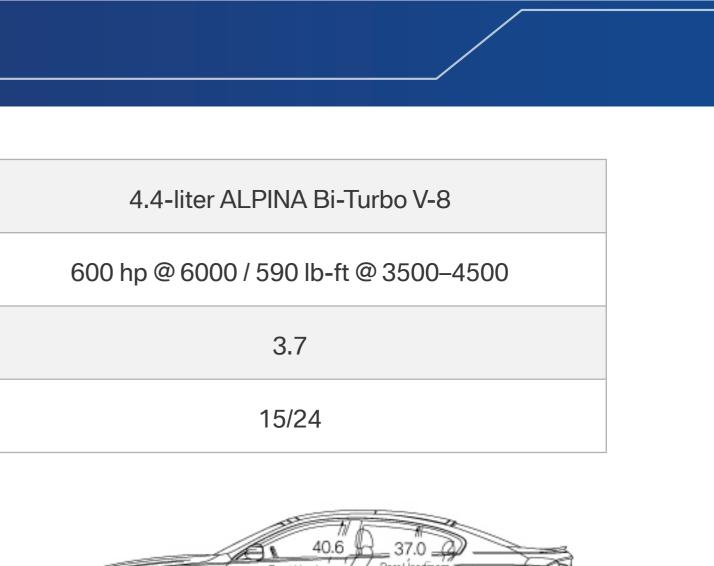
<sup>1</sup>BMW ALPINA vehicles do not come equipped with a spare wheel and tire. Driving over rough or damaged road surfaces, as well as debris, curbs and other obstacles, can cause serious damage to wheels, tires and suspension parts. This is more likely to occur with low-profile tires, which provide less cushioning between the wheel and the road. Be careful to avoid road hazards and reduce your speed, especially if your vehicle is equipped with low-profile tires.

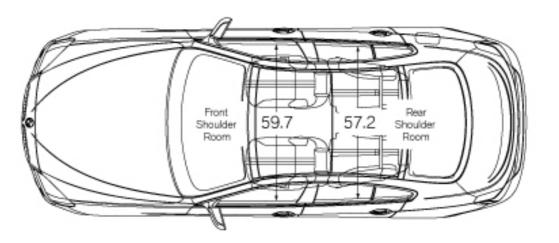
- <sup>2</sup> Performance tires are not recommended for driving in snowy and icy conditions.
- <sup>3</sup>BMW AG preliminary test results. Actual acceleration results may vary, depending on specification of vehicle, road and environmental conditions, testing procedures and driving style. These results should be used for comparison only, and verification should not be attempted on public roads. BMW urges you to obey all posted speed laws and always wear safety belts.

Get the latest information on the availability of standard and optional wheels and tires, packages and technical specifications. Visit **bmwusa.com** and select the BMW model of your choice.









All dimensions in technical drawings are given in inches. Dimensions shown apply to Alpina B6.