X Close

X PRIME.

Truly one of a kind, the BMW X1 is designed to thrill on all types of terrain. Its uncompromisingly stylish lines make it stand out in any environment while its potent TwinPower turbocharged engine propelles it to pole position when it comes to conquering the road ahead.



EXTERIOR COLORS



UPHOLSTERY

INTERIOR TRIMS

WHEELS/TIRES

PACKAGES

TECHNICAL DATA



CENTER OF ATTENTION.

The Lane Departure Warning¹ system provides support and active assistance to avoid dangerous situations. A camera recognizes the edge of the road and its markings, and the system warns the driver of unintentional lane changes.

¹Requires clearly definable lane markings that are not obscured by rain, snow, etc. Lane Departure Warning feature is not a substitute for the driver's own responsibility in maintaining safe control of the vehicle.

COMMAND CENTER.

It's a cinch to control the 8-speed Steptronic Automatic transmission with Sport and Manual shift modes from the luxurious driver's cabin. The iDrive controller is touch-sensitive and turns navigating into a simple task, while letting you focus on the road ahead.

BMWX1 EXTERIOR COLORS

NON-METALLIC

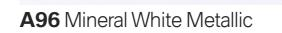


668 Jet Black (Non-metallic)

300 Alpine White (Non-metallic)

METALLIC

















C07 Dark Olive Metallic





C29 Chestnut Bronze Metallic

BMWX1 UPHOLSTERY

SENSATEC



KCFY Canberra Beige SensaTec



KCSW Black SensaTec

DAKOTA LEATHER



PDFY Canberra Beige Dakota Leather



PDMZ Mocha Dakota Leather



PDSW Black Dakota Leather

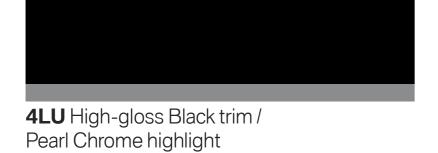


PDN4 Black Dakota Leather / Blue Highlight

Leather: Leather on all seating surfaces; other components may be Leather or SensaTec.



BMWX1 INTERIOR TRIMS





4WF Aluminum Hexagon trim / Estoril Blue matte highlight



4WE Aluminum Hexagon trim / Pearl Chrome highlight



4F7 Fine-wood Oak Grain trim / Pearl Chrome highlight



4LR Fine-wood Fineline trim / Pearl Chrome highlight



4LS Brushed Aluminum trim / Pearl Chrome highlight

BMWX1 WHEELS / TIRES



Double Spoke Bicolor light alloy wheels (Style 570M)

18 x 7.5 front and rear; and 225/50 front and rear run-flat performance^{1,2,3} or all-season tires^{1,2}



Double Spoke Bicolor light alloy wheels (Style 572M)

19 x 8.0 front and rear; and 225/45 front and rear run-flat performance tires^{1, 2}



Y Spoke light alloy wheels (Style 569) 18 x 7.5 front and rear; and 225/50 front and rear run-flat all-season tires^{1,2}



Y Spoke light alloy wheels (Style 511) 19 x 8.0 front and rear; and 225/45 front and rear run-flat performance tires^{1, 2, 3}



Y Spoke light alloy wheels (Style 566) 18 x 7.5 front and rear; and 225/50 front and rear run-flat all-season tires^{1,2}

¹ Does not come equipped with spare wheel and tire.

- ² Driving over rough or damaged road surfaces, as well as debris, curbs and other obstacles, can cause serious damage to wheels, tires and suspension parts. This is more likely to occur with low-profile tires, which provide less cushioning between the wheel and the road. Be careful to avoid road hazards and reduce your speed, especially if your vehicle is equipped with low-profile tires.
- ³ Performance tires include Mobility Kit; not recommended for driving in ice and snow conditions.

Get the latest information on standard and optional features, packages and technical specifications. Visit bmwusa.com and select the BMW model of your choice.

BMWX1 PACKAGES

DRIVER ASSISTANCE PACKAGE Rear-view Camera Park Distance Control Parking Assistant	 FECHNOLOGY PACKAGE Head-up Display BMW Online and BMW Apps Advanced Real Time Traffic Information BMW Remote Services Enhanced USB and Bluetooth® plus Smartphone Integration BMW Navigation System with touchpad Controller BMW Connected App Compatibility
LUXURY PACKAGE Fine-wood Oak Grain trim / Pearl Chrome highlight (options available) Dakota Leather Upholstery	
PREMIUM PACKAGE Power-folding mirrors Universal garage-door opener Comfort Access keyless entry Panoramic moonroof	DRIVER ASSISTANCE PLUS Active Driving Assistant ¹ Automatic high beams Speed Limit Info
Automatic-dimming driver exterior mirrors Automatic-dimming rear-view mirror Lumbar support Ambiance lighting	COLD WEATHER PACKAGE Heated steering wheel Heated front seats
LED Headlights with Cornering Lights SiriusXM [®] Satellite radio with 1-year subscription	

¹ Active Driving Assistant is not a substitute for the driver's own responsibility in maintaining safe control of the vehicle.

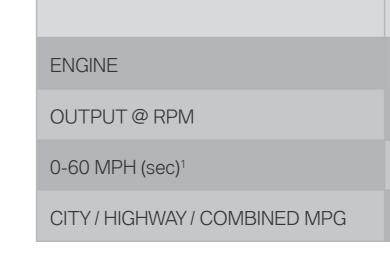
Get the latest information on standard and optional features, packages and technical specifications. Visit **bmwusa.com** and select the BMW model of your choice.

M SPORT PACKAGE

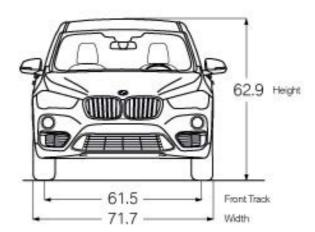
18-inch Double Spoke Bicolor wheels (Style 570) (options available) Sport Automatic transmission High-gloss roof rails Sport seats Aluminum Hexagon trim with Estoril Blue matte highlight (options available) M sport suspension M steering wheel Aerodynamic kit Shadowline exterior trim

BMWX1 TECHNICAL DATA

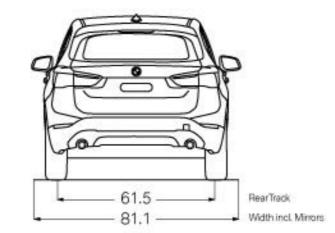




All dimensions in technical drawings are given in inches.







Figures subject to change. Please visit your BMW Retailer or **bmwusa.com** for the most up-to-date information.

¹BMW AG preliminary test results. Actual acceleration results may vary, depending on specification of vehicle; road and environmental conditions; testing procedures and driving style. These results should be used for comparison only and verification should not be attempted on public roads. BMW urges you to obey all posted speed laws and always wear safety belts. Get the latest information on standard and optional features, packages and technical specifications. Visit **bmwusa.com** and select the BMW model of your choice.

sDrive 28i	xDrive28i
2.0-liter TwinPower Turbo inline 4-cylinder 228 hp @ 5000-6000 / 258 lb-ft @ 1450–4500	
6.6	6.3
23/32/26	22/31/25

