ŠKODA



The ŠKODA Superb



Welcome to the Superb Hatch and Estate

The Superb is a car with history dating from the 1930s. The original Superb's design was luxurious and elegant both inside and out, built to appeal to the world's leaders and royalty. Superb takes its sumptuous design cues from its earliest predecessor and builds on these strengths.

The ŠKODA design philosophy is to produce cars offering the best of both worlds – world class engines, smooth transmissions and high specifications, wrapped in distinctive, elegant and practical bodies.

The Superb takes this philosophy and develops it. It's the first car ever to have a boot which can be opened as a hatch or a saloon. It has more rear legroom than many prestige chauffeur cars, and some nifty technological advances such as AFS (adaptive front light system), touch screen technology and park assist.

Now, building on the considerable strengths of the award winning hatchback the Superb Estate is the largest and most luxurious car to ever wear the ŠKODA badge.

So now the introduction is over, why not have a look at the Superb in a little more detail?











The Superb featured in this brochure is only available from stock, as it is soon to be moving aside to make way for the facelift Superb. Details will be announced shortly on this model.

Superb

ŠKODA Superb Estate key features



Luggage compartment lighting. The boot of the Superb Estate contains some thoughtful features to make life a little easier. Two fixed lights on the inside of the tailgate illuminate the inside of the boot when open, whilst the parcel shelf retracts when touched, so you can load bags without having to put them down.



Electrically controlled fifth door. The Superb Estate is available with an optional electrically operated boot. At the touch of a button - either beside the gearstick, on the key fob (press and hold for 2 seconds) or on the boot itself, the boot will open automatically.

When you have finished loading, press the button on the inside of the tailgate and the boot will close. This system has a clever feature for when you may park somewhere with a low ceiling the height of the boot opening can be pre-set so you don't have to worry about any unwanted scrapes and dents.





The Superb Estate features a very functional partition and tether system (standard on SE, Elegance and Laurin & Klement). Two aluminium plates run the length of the boot and have an extendable bar to keep large items in place with a tether system to keep smaller items stowed to one side. Both the bar and tether system are removable.

Partition system.



Handy light. A handy LED light positioned on the inside of the boot, illuminates the large luggage area when the tailgate is opened. The light can also be removed and used as a torch. It has a magnetic back so that it can be attached in any position on the car in case you ever need to light a specific area in the dark.

ŠKODA Superb Hatch key features


Incredible space.

The Superb has an enormous 595 litres of usable space in the boot. With the seats down, the Superb offers an astonishing 1,700 litres of space. Passengers benefit from enormous amounts of legroom, more than even an S Class Mercedes.





Park assist. Optional on Superb SE, SE Plus and Elegance, standard on Laurin & Klement. Park assist is an innovative system that uses a set of ultrasonic sensors placed at various points around the car to judge the suitability of parking space before assisting in the parking manoeuvre itself.



Twindoor (Hatch only). Twindoor is ŠKODA's revolutionary boot opening mechanism which allows the boot to be opened in two different ways; as a hatch or as a saloon at the simplest touch of a button. This gives you great versatility and more practicality compared to a standard hatchback or saloon car.



Touchscreen Technology.

There are three touchscreen systems available on Superb; the 'Bolero' with integrated 6 CD changer and SD card reader (standard on SE) and the 'Columbus' or 'Amundsen' satellite navigation units with a 30Gb hard drive and SD card reader ('Amundsen' is standard on SE Plus whilst 'Columbus' is standard on Elegance, Laurin & Klement and optional on SE). Each of these systems reduce the physical number of buttons on the dashboard, using an innovative and easy to follow interface. They allow the driver to control features within the car, as well as displaying information regarding the vehicle such as parking sensors, heated seats and external temperature etc.



ŠKODA GreenLine II Technology

As the world becomes more environmentally sensitive, ŠKODA has responded by developing GreenLine II technology. The following information will explain the key technological features of GreenLine II and how they contribute to making a cleaner, greener customer experience, as well as reducing fuel costs for the driver and our impact on the environment. GreenLine II is available on Superb S, SE, SE Plus and Elegance.



1.6 TDI CR 105PS DPF. The economical four cylinder 1.6 TDI diesel engine in the GreenLine II produces just 114g/km CO₂ which means a VED band of C, which is £0 road tax for the first 12 months.

The Superb GreenLine II has an excellent combined fuel economy of 64.2 mpg.



Low rolling resistance tyres. The Superb GreenLine II has 16" Spectrum Alloys (205/55 R16 91H) these lighter alloy wheels with low rolling resistance tyres have a higher prescribed air pressure to reduce friction.





Energy Recovery. Energy recovery is the process of converting kinetic energy (energy created through movement) back into usable electricity, which is either stored in the battery, or immediately used again by electrical components on the vehicle.

Depending on driving style, electrical energy is supplied to the vehicle by the alternator or directly by the battery. The principle of energy recovery is to reduce the load on the engine and therefore contribute to lower emissions and reduced fuel consumption.



Aerodynamics. One of the simplest ways to improve fuel efficiency and reduce emissions, is to create a more aerodynamic vehicle.

The Superb GreenLine II has a small rear boot spoiler (Hatch only) and slightly lowered suspension to facilitate better airflow.

To keep the weight and drag of the GreenLine II models down to a minimum and thus ensure the model is as efficient as possible, there is a reduced list of options available.

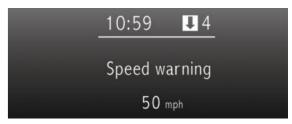
However, the comfort and safety of all occupants has not been compromised and so important features like airbags and air conditioning have been retained.



Stop/start System. This innovative system turns off the engine when it is not needed, for example when the driver is stopped at traffic lights or in heavy traffic.

When a normal car is stationary, the engine will idle, which in turn consumes fuel and generates emissions. The Stop/start system cleverly cuts out this unnecessary work by stopping the engine automatically when the car is stationary, in neutral and the clutch pedal is released.

The Stop/start system does not inhibit a quick getaway either. As soon as the driver presses the clutch to put the vehicle in gear, the engine immediately starts up so acceleration is as instant as if the car had been idling.



Gear recommendations.

The recommended gear feature on the trip computer or Maxi-dot display shows the driver whether the gear they are in is appropriate or whether they need to change up or down.

The aim is to help the driver achieve optimum engine speed and reduce fuel consumption.

The optional equipment list on Superb GreenLine II is the same as the corresponding trim level, with some exceptions. Due to weight and power restrictions some options are unavailable on GreenLine II. Please see page 22-23 for availability information.

The ŠKODA Superb S

Hatchback	CO2 (g/km)	VED Band**	Insurance Group (50)	Recommended Basic	VAT	RRP	Recommended OTR*	Business us BiK 2013/14	ser information P11D Value
1.4 TSI 125PS 1.8 TSI 160PS	157 169	G H	15E 20E	£14,412.50 £15,320.83	£2,882.50 £3,064.17	£17,295.00 £18,385.00	£18,035.00 £19,235.00	23% 25%	£17,805.00 £18,895.00
1.8 TSI 160PS DSG 1.6 TDI CR 105PS DPF 1.6 TDI CR 105PS DPF (GreenLine II)	168 130 114	H D C	20E 14E 14E	£16,412.50 £15,233.33 £15,575.00	£3,282.50 £3,046.67 £3,115.00	£19,695.00 £18,280.00 £18,690.00	£20,545.00 £18,845.00 £19,255.00	25% 21% 17%	£20,205.00 £18,790.00 £19,200.00
2.0 TDI CR 140PS DPF 2.0 TDI CR 140PS DSG DPF	143 154	F G	18E 18E	£15,745.83 £16,837.50	£3,149.17 £3,367.50	£18,895.00 £20,205.00	£19,600.00 £20,945.00	23% 25%	£19,405.00 £20,715.00
Estate									
1.4 TSI 125PS	159	G	15E	£15,350.00	£3,070.00	£18,420.00	£19,160.00	23%	£18,930.00
1.8 TSI 160PS	171	Н	20E	£16,258.33	£3,251.67	£19,510.00	£20,360.00	26%	£20,020.00
1.8 TSI 160PS DSG	170	Н	20E	£17,350.00	£3,470.00	£20,820.00	£21,670.00	26%	£21,330.00
1.6 TDI CR 105PS DPF	133	E	14E	£16,170.83	£3,234.17	£19,405.00	£20,095.00	21%	£19,915.00
1.6 TDI CR 105PS DPF (GreenLine II)	114	С	14E	£16,512.50	£3,302.50	£19,815.00	£20,380.00	17%	£20,325.00
2.0 TDI CR 140PS DPF	145	F	18E	£16,683.33	£3,336.67	£20,020.00	£20,725.00	24%	£20,530.00
2.0 TDI CR 140PS DSG DPF	158	G	18E	£17,775.00	£3,555.00	£21,330.00	£22,070.00	26%	£21,840.00

Stock vehicles only, please consult your retailer.

Standard Equipment

12V Socket in mid console and boot 16" 'Spectrum' alloys (7) x 16" 205/55 R16 94V) 2 folding hooks in boot 3 headrests rear, height adjustable 3.5mm aux. socket 4 spoke steering wheel 8 loudspeakers Adjustable instrument illumination Air conditioned glovebox Alarm with interior monitoring and tilt sensor Body coloured bumpers Body coloured door handles Black roof rails (Estate only) Brake pad wear indicator Chrome inner door handles Curtain airbags Cup holders in the mid-console

Door open indicator Driver and passenger front airbags Driver and passenger seat belt warning buzzer Driver's knee airbag Dust and pollen filter Electric windows (front and rear) with child safety system Electrically adjustable, heated, body coloured door mirrors (with integrated indicators) Electromechanical speed dependent power steering Electronic engine immobilizer ESC incl. ABS+MSR+ASR+EDL+HBA Front aero windscreen wipers Front armrest Front fog lights Front headrests, height adjustable

Fuel supply cut-off (in event of accident) Gas strut for engine cover Gear change recommendation (manual only) † Glasses storage compartment Halogen headlights with DE module Height adjustable driver and front passenger seats ISOFIX (2 outer rear seats) Light Assistant (coming home and tunnel light) Luggage space illumination Manual air-conditioning Outdoor temperature gauge Passenger airbag switch-off Radio 'Swing' 2 DIN with single CD (can play MP3 recordings) Rear seatbelts with pre-tensioners Remote central locking

Removable LED Light in the boot (Estate only) Removable parcel shelf Side airbags front Speed warning indicator Split folding rear seats Storage box under passenger seat Storage pockets on rear of front seats Ticket holder on A-pillar Tinted glass Trip computer 'Twindoor' (Hatch only) Tyre repair kit (no spare wheel) ^{††} Vanity mirror with illumination, driver and passenger Ventilation outlets in B pillar

1.8 DSG only:

Tyre pressure monitor Leather gearknob and gaiter Hill hold control

GreenLine II specification is as Superb S, but with the following additional features

- Optimised rolling resistance tyres (205/55 R16 91H)
- Stop/start system
- Ride height is 15mm lower to improve aerodynamics
- Energy recovery
- Small rear boot spoiler (Hatch only)
- GreenLine logo on the boot



Band	CO2 (g/km)	First 12 Months ¹	Standard VED ²	
A	Up to 100	£O	£O	
В	101 - 110	£O	£20	
C	111 - 120	£O	£30	
D	121 - 130	£O	£105	
E	131 - 140	£125	£125	
F	141 - 150	£140	£140	
G	151 - 165	£175	£175	
Н	166 - 175	£285	£200	
1	176 - 185	£335	£220	
]	186 - 200	£475	£260	
K	201 - 225	£620	£280	
L	226 - 255	£840	£475	
Μ	Over 255	£1,065	£490	

For offers visit www.skoda.co.uk/offers

† Gear change recommendation (manual only) not available on Elegance 3.6 V6

11 With the standard 'Spectrum' alloy wheels it is possible to order a temporary steel wheel as an option. When ordering the optional 'Trifid' or 'Callisto' alloy wheels, only a temporary 'Space saver' option is available. If spare wheel is added, the tyre repair kit will be removed. Temporary steel wheels and 'Space saver' spare wheels are restricted to 50mph. For further details please check page 22. Model shown features cornering headlights, not available on UK S

OTR (Recommended On The Road)

* Recommended 'On the Road' prices include delivery, 12 months Road Fund Licence, DVLA First registration Fee (at £55), and apply to the United Kingdom only.

VED (Vehicle Excise Duty)

** All vehicles will be subject to Vehicle Excise Duty based on the fuel type of the vehicle and its carbon dioxide (CO₂) emissions level, measured in grams per kilometre (g/km). Due to changes in vehicle emissions data, CO₂ figures may differ on these vehicles if taken from current ŠKODA UK stock. The VED bands are shown in the table opposite. ¹First year vehicle licence rates for petrol and diesel cars purchased on or after 1st April 2013. First year rate or 'showroom tax' applies to new car purchases only.

²Rate reverts to the Government's applicable Standard VED rate in subsequent years.

Please confirm figures with your ŠKODA retailer. Edition: UK 1st April 2013. VAT is calculated at 20%. For fuel consumption data, please refer to page 28. Company car tax is based on your cars carbon dioxide emissions. The higher the car's emissions, the higher its tax liability. When a company car is made available for private use a 'Benefit in Kind' value is calculated for tax purposes.

To help you work out your tax liability please refer to page 34.

P11D (Expenses and Benefits)

The P11D value is calculated by taking the On The Road (OTR) price for the vehicle, less the Road Fund Licence (RFL) and First Registration Fee (FRF).

The ŠKODA Superb SE

Hatchback	CO2 (g/km)	VED Band**	Insurance Group (50)	Recommended Basic	VAT	RRP	Recommended OTR*	Business us BiK 2013/14	ser information P11D Value
1.8 TSI 160PS	169	Н	20E	£17,016.67	£3,403.33	£20,420.00	£21,270.00	25%	£20,930.00
1.8 TSI 160PS DSG	168	Н	20E	£18,108.33	£3,621.67	£21,730.00	£22,580.00	25%	£22,240.00
1.8 TSI 160PS 4x4	189	J	21E	£18,233.33	£3,646.67	£21,880.00	£22,920.00	29%	£22,390.00
1.6 TDI CR 105PS DPF	130	D	14E	£16,929.17	£3,385.83	£20,315.00	£20,880.00	21%	£20,825.00
1.6 TDI CR 105PS DPF (GreenLine II)	114	C	15E	£17,108.33	£3,421.67	£20,530.00	£21,095.00	17%	£21,040.00
2.0 TDI CR 140PS DPF	143	F	18E	£17,441.67	£3,488.33	£20,930.00	£21,635.00	23%	£21,440.00
2.0 TDI CR 140PS DSG DPF	154	G	18E	£18,533.33	£3,706.67	£22,240.00	£22,980.00	25%	£22,750.00
2.0 TDI CR 140PS 4x4 DSG DPF	162	G	19E	£19,750.00	£3,950.00	£23,700.00	£24,440.00	27%	£24,210.00
2.0 TDI CR 170PS DPF	149	F	22E	£18,204.17	£3,640.83	£21,845.00	£22,550.00	24%	£22,355.00
2.0 TDI CR 170PS DSG DPF	157	G	22E	£19,295.83	£3,859.17	£23,155.00	£23,895.00	26%	£23,665.00
2.0 TDI CR 170PS 4x4 DPF	163	G	22E	£19,420.83	£3,884.17	£23,305.00	£24,045.00	27%	£23,815.00
Estate									
1.8 TSI 160PS	171	Н	20E	£18,083.33	£3,616.67	£21,700.00	£22,550.00	26%	£22,210.00
1.8 TSI 160PS DSG	170	Н	20E	£19,175.00	£3,835.00	£23,010.00	£23,860.00	26%	£23,520.00
1.8 TSI 160PS 4x4	191	J	21E	£19,300.00	£3,860.00	£23,160.00	£24,200.00	30%	£23,670.00
I.6 TDI CR 105PS DPF	133	E	14E	£17,995.83	£3,599.17	£21,595.00	£22,285.00	21%	£22,105.00
I.6 TDI CR 105PS DPF (GreenLine II)	114	C	15E	£18,175.00	£3,635.00	£21,810.00	£22,375.00	17%	£22,320.00
2.0 TDI CR 140PS DPF	145	F	18E	£18,508.33	£3,701.67	£22,210.00	£22,915.00	24%	£22,720.00
2.0 TDI CR 140PS DSG DPF	158	G	18E	£19,600.00	£3,920.00	£23,520.00	£24,260.00	26%	£24,030.00
2.0 TDI CR 140PS 4x4 DSG DPF	166	Н	19E	£20,816.67	£4,163.33	£24,980.00	£25,830.00	28%	£25,490.00
2.0 TDI CR 170PS DPF	151	G	22E	£19,270.83	£3,854.17	£23,125.00	£23,865.00	25%	£23,635.00
2.0 TDI CR 170PS DSG DPF	159	G	22E	£20,362.50	£4,072.50	£24,435.00	£25,175.00	26%	£24,945.00
2.0 TDI CR 170PS 4x4 DPF	165	G	22E	£20,487.50	£4,097.50	£24,585.00	£25,325.00	28%	£25,095.00

Stock vehicles only, please consult your retailer.

Standard Equipment (over S)

17" 'Trifid' alloys (7.5J x 17" 225/45 R17 94 W/Y)
4 Spoke leather multi-function steering wheel (for radio)
Acoustic rear parking sensors 'Alcantara' upholstery ('Alcantara' inner seat, artificial leather outer seat)
Aluminium floor plates in boot with sliding partition tether system (Estate only)
Boarding spots (under door mirrors)
Chrome Roof Rails (Estate only)
Chrome trim on lower boot Chrome window surrounds Cruise control Decorative metal inserts on dashboard Dual-zone air conditioning Electrically folding door mirrors (after locking of car) Front fog lights with cornering function Height adjustable front armrest Interior door handle illumination Lower grille chrome surround

Manual lumbar support (driver and passenger seats)

Maxi-dot trip computer

Pollen and dust filter with sensor

Radio 'Bolero' 2 DIN touchscreen with integrated 6CD changer, SD card slot, aux in socket (can play MP3 recordings) Small leather pack (steering wheel,

gearknob and gaiter) Umbrella in rear door compartment

ena in real door compartment

Small rear boot spoiler (Hatch only)

• Ride height is 15mm lower to

improve aerodynamics

GreenLine II specification is as Superb SE, but with the following

Optimised rolling resistance tyres

differences

16" 'Spectrum' alloys

(205/55 R16 91H)

Stop/start system

Energy recovery

GreenLine logo on the boot



Band	CO2 (g/km)	First 12 Months ¹	Standard VED ²
A	Up to 100	£0	£O
В	101 - 110	£O	£20
C	111 - 120	£O	£30
D	121 - 130	£O	£105
E	131 - 140	£125	£125
F	141 - 150	£140	£140
G	151 - 165	£175	£175
Н	166 - 175	£285	£200
1	176 - 185	£335	£220
J	186 - 200	£475	£260
K	201 - 225	£620	£280
L	226 - 255	£840	£475
Μ	Over 255	£1,065	£490

For offers visit www.skoda.co.uk/offers

Only a temporary 'Space saver' spare wheel can be ordered as an option with these alloy wheels. If spare wheel is added, the tyre repair kit will be removed. Temporary 'Space saver' spare wheels are restricted to 50mph. For further details please check page 22.

OTR (Recommended On The Road)

* Recommended 'On the Road' prices include delivery, 12 months Road Fund Licence, DVLA First registration Fee (at £55), and apply to the United Kingdom only.

VED (Vehicle Excise Duty)

** All vehicles will be subject to Vehicle Excise Duty based on the fuel type of the vehicle and its carbon dioxide (CO₂) emissions level, measured in grams per kilometre (g/km). Due to changes in vehicle emissions data, CO₂ figures may differ on these vehicles if taken from current ŠKODA UK stock. The VED bands are shown in the table opposite. ¹First year vehicle licence rates for petrol and diesel cars purchased on or after 1st April 2013. First year rate or 'showroom tax' applies to new car purchases only.

²Rate reverts to the Government's applicable Standard VED rate in subsequent years.

Please confirm figures with your ŠKODA retailer. Edition: UK 1st April 2013. VAT is calculated at 20%. For fuel consumption data, please refer to page 28.

Company car tax is based on your cars carbon dioxide emissions. The higher the car's emissions, the higher its tax liability. When a company car is made available for private use a 'Benefit in Kind' value is calculated for tax purposes.

To help you work out your tax liability please refer to page 34.

P11D (Expenses and Benefits)

The P11D value is calculated by taking the On The Road (OTR) price for the vehicle, less the Road Fund Licence (RFL) and First Registration Fee (FRF).

The ŠKODA Superb SE Plus

Hatchback	CO2 (g/km)	VED Band**	Insurance Group (50)	Recommended Basic	VAT	RRP	Recommended OTR*	Busines BiK 2013/14	s user information P11D Value
1.8 TSI 152PS	169	Н	21E	£17,575.00	£3,515.00	£21,090.00	£21,940.00	25%	£21,600.00
1.6 TDI CR 105PS DPF	130	D	15E	£17,937.50	£3,587.50	£21,525.00	£22,090.00	21%	£22,035.00
1.6 TDI CR 105PS DPF (GreenLine II)	114	C	15E	£18,116.67	£3,623.33	£21,740.00	£22,305.00	17%	£22,250.00
2.0 TDI CR 140PS DPF	143	F	20E	£18,450.00	£3,690.00	£22,140.00	£22,845.00	23%	£22,650.00
2.0 TDI CR 140PS DSG DPF	154	G	20E	£19,541.67	£3,908.33	£23,450.00	£24,190.00	25%	£23,960.00
2.0 TDI CR 170PS DPF	149	F	23E	£19,212.50	£3,842.50	£23,055.00	£23,760.00	24%	£23,565.00
2.0 TDI CR 170PS DSG DPF	157	G	23E	£20,304.17	£4,060.83	£24,365.00	£25,105.00	26%	£24,875.00
Estate									
1.8 TSI 152PS	171	Н	21E	£18,641.67	£3,728.33	£22,370.00	£23,220.00	26%	£22,880.00
1.6 TDI CR 105PS DPF	133	E	15E	£19,004.17	£3,800.83	£22,805.00	£23,495.00	21%	£23,315.00
1.6 TDI CR 105PS DPF (GreenLine II)	114	С	15E	£19,183.33	£3,836.67	£23,020.00	£23,585.00	17%	£23,530.00
2.0 TDI CR 140PS DPF	145	F	20E	£19,516.67	£3,903.33	£23,420.00	£24,125.00	24%	£23,930.00
2.0 TDI CR 140PS DSG DPF	158	G	20E	£20,608.33	£4,121.67	£24,730.00	£25,470.00	26%	£25,240.00
2.0 TDI CR 170PS DPF	151	G	23E	£20,279.17	£4,055.83	£24,335.00	£25,075.00	25%	£24,845.00
2.0 TDI CR 170PS DSG DPF	158	G	23E	£21,370.83	£4,274.17	£25,645.00	£26,385.00	26%	£26,155.00

Stock vehicles only, please consult your retailer.

Standard Equipment (over SE)

4 spoke multi-function leather steering wheel for radio and telephone 'Amundsen' satellite navigation † Electrically adjustable drivers and passenger seat MDI (Multi Device Interface) and cable for connecting MP3 players Net below parcel shelf (Hatch only)

For offers visit www.skoda.co.uk/offers

Sunset glass from B-pillar back Textile floor mats Telephone preparation including Bluetooth® GSM II

Superb SE Plus, but with the following differences 16" 'Spectrum' alloys

 Optimised rolling resistance tyres (205/55 R16 91H)

GreenLine II specification is as

- Stop/start system
- Ride height is 15mm lower to improve aerodynamics
- Energy recovery
- Small rear boot spoiler (Hatch only)
- GreenLine logo on the boot

† 'Amundsen' satellite navigation removes the 6CD autochanger.

	Oz	First	Standard
	g/km)	12 Months ¹	VED²
B 10 C 11 D 12 E 19 F 14 G 19 H 16 I 17 J 18 K 21 L 22	Ip to 100 D1 - 110 11 - 120 21 - 130 31 - 140 41 - 150 51 - 165 56 - 175 76 - 185 36 - 200 01 - 225 26 - 255 Wer 255	£0 £0 £0 £125 £140 £175 £285 £235 £475 £620 £840 £1,065	£0 £20 £105 £125 £140 £175 £200 £220 £260 £280 £280 £475 £490

OTR (Recommended On The Road) * Recommended 'On the Road' prices include delivery, 12 months Road Fund Licence, DVLA First registration Fee (at £55), and apply to the United Kingdom only.

VED (Vehicle Excise Duty)

** All vehicles will be subject to Vehicle Excise Duty based on the fuel type of the vehicle and its carbon dioxide (CO2) emissions level, measured in grams per kilometre (g/km). Due to changes in vehicle emissions data, CO₂ figures may differ on these vehicles if taken from current ŠKODA UK stock. The VED bands are shown in the table opposite.

¹First year vehicle licence rates for petrol and diesel cars purchased on or after 1st April 2013. First year rate or 'showroom tax' applies to new car purchases only.

²Rate reverts to the Government's applicable Standard VED rate in subsequent years.

Please confirm figures with your ŠKODA retailer. Edition: UK 1st April 2013. VAT is calculated at 20%. For fuel consumption data, please refer to page 28.

Company car tax is based on your cars carbon dioxide emissions. The higher the car's emissions, the higher its tax liability. When a company car is made available for private use a 'Benefit in Kind' value is calculated for tax purposes.

To help you work out your tax liability please refer to page 34.

P11D (Expenses and Benefits)

The P11D value is calculated by taking the On The Road (OTR) price for the vehicle, less the Road Fund Licence (RFL) and First Registration Fee (FRF).

BIK (Benefit in Kind) The BiK percentage value is based on the CO₂ emissions of the vehicle for the current tax year 2013/2014.



14

The ŠKODA Superb Elegance

Hatchback	CO2 (g/km)	VED Band**	Insurance Group (50)	Recommended Basic	VAT	RRP	Recommended OTR*	Business us BiK 2013/14	er information P11D Value
1.8 TSI 160PS	169	Н	21E	£19,125.00	£3,825.00	£22,950.00	£23,800.00	25%	£23,460.00
1.8 TSI 160PS DSG	168	Н	21E	£20,216.67	£4,043.33	£24,260.00	£25,110.00	25%	£24,770.00
1.8 TSI 160PS 4x4	189	J	21E	£20,341.67	£4,068.33	£24,410.00	£25,450.00	29%	£24,920.00
2.0 TFSI 200PS DSG	178	I	25E	£21,275.00	£4,255.00	£25,530.00	£26,430.00	27%	£26,040.00
3.6 V6 260PS 4x4 DSG	235	L	30E	£23,741.67	£4,748.33	£28,490.00	£29,895.00	35%	£29,000.00
1.6 TDI CR 105PS DPF (GreenLine II)	114	C	15E	£18,987.50	£3,797.50	£22,785.00	£23,350.00	17%	£23,295.00
2.0 TDI CR 140PS DPF	143	F	19E	£19,550.00	£3,910.00	£23,460.00	£24,165.00	23%	£23,970.00
2.0 TDI CR 140PS DSG DPF	154	G	19E	£20,641.67	£4,128.33	£24,770.00	£25,510.00	25%	£25,280.00
2.0 TDI CR 140PS 4x4 DSG DPF	162	G	20E	£21,858.33	£4,371.67	£26,230.00	£26,970.00	27%	£26,740.00
2.0 TDI CR 170PS DPF	149	F	22E	£20,312.50	£4,062.50	£24,375.00	£25,080.00	24%	£24,885.00
2.0 TDI CR 170PS DSG DPF	157	G	22E	£21,404.17	£4,280.83	£25,685.00	£26,425.00	26%	£26,195.00
2.0 TDI CR 170PS 4x4 DPF	163	G	22E	£21,529.17	£4,305.83	£25,835.00	£26,575.00	27%	£26,345.00
Estate									
1.8 TSI 160PS	171	Н	21E	£20,191.67	£4,038.33	£24,230.00	£25,080.00	26%	£24,740.00
1.8 TSI 160PS DSG	170	Н	21E	£21,283.33	£4,256.67	£25,540.00	£26,390.00	26%	£26,050.00
1.8 TSI 160PS 4x4	191	J	21E	£21,408.33	£4,281.67	£25,690.00	£26,730.00	30%	£26,200.00
2.0 TFSI 200PS DSG	180	I	25E	£22,341.67	£4,468.33	£26,810.00	£27,710.00	28%	£26,730.00
3.6 V6 260PS 4x4 DSG	237	L	30E	£24,808.33	£4,961.67	£29,770.00	£31,175.00	35%	£30,280.00
1.6 TDI CR 105PS DPF (GreenLine II)	114	C	15E	£20,054.17	£4,010.83	£24,065.00	£24,630.00	17%	£24,575.00
2.0 TDI CR 140PS DPF	145	F	19E	£20,616.67	£4,123.33	£24,740.00	£25,445.00	24%	£25,250.00
2.0 TDI CR 140PS DSG DPF	158	G	19E	£21,708.33	£4,341.67	£26,050.00	£26,790.00	26%	£26,560.00
2.0 TDI CR 140PS 4x4 DSG DPF	166	Н	20E	£22,925.00	£4,585.00	£27,510.00	£28,360.00	28%	£28,020.00
2.0 TDI CR 170PS DPF	151	G	22E	£21,379.17	£4,275.83	£25,655.00	£26,395.00	25%	£26,165.00
2.0 TDI CR 170PS DSG DPF	159	G	22E	£22,470.83	£4,494.17	£26,965.00	£27,705.00	26%	£27,475.00
2.0 TDI CR 170PS 4x4 DPF	165	G	22E	£22,595.83	£4,519.17	£27,115.00	£27,855.00	28%	£27,625.00

Stock vehicles only, please consult your retailer.

Standard Equipment (over SE)

18" 'Themisto' alloys (7.5] x 18" 225/40 R18 92Y)

4 Spoke leather multi-function steering wheel (inc controls for radio and telephone)

Bi-Xenon lights with AFS (Adaptive Front-light System)

'Columbus' colour touchscreen satellite navigation system with voice control, SD card reader up to 32GB, MP3 and 3.5mm aux in socket (no 6CD autochanger)

Electrically adjustable front seats with lumbar support, driver's seat with memory (no storage box under passenger seat) Full leather upholstery (contains some artificial leather) Headlight washers Heated front seats Hill hold control (1.8 TSI DSG only)

Premium GSM III telephone preparation with Bluetooth® (UHV and rSAP) † Protective chrome side mouldings Rain sensor TPM (Tyre Pressure Monitor)

GreenLine II specification is as Superb Elegance, but with the following differences

16" 'Spectrum' alloys

Optimised rolling resistance tyres (205/55 R16 91H)
Stop/start system
Ride height is 15mm lower to

improve aerodynamics

- Energy recovery
- Small rear boot spoiler (Hatch only)
- GreenLine logo on the boot



Band	CO2	First	Standard
	(g/km)	12 Months ¹	VED ²
A	Up to 100	£0	£0
B	101 - 110	£0	£20
C	111 - 120	£0	£30
D	121 - 130	£0	£105
E	131 - 140	£125	£125
F	141 - 150	£140	£140
G	151 - 165	£175	£175
H	166 - 175	£285	£200
I	176 - 185	£335	£220
J	186 - 200	£475	£260
K	201 - 225	£620	£280
L	226 - 255	£840	£475
M	Over 255	£1,065	£490

For offers visit www.skoda.co.uk/offers

† Please see your local retailer for details of compatible mobile phones.

Only a temporary 'Space saver' spare wheel can be ordered as an option with these alloy wheels. If spare wheel is added, the tyre repair kit will be removed. Temporary 'Space saver' spare wheels are restricted to 50mph. For further details please check page 22.

OTR (Recommended On The Road)

* Recommended 'On the Road' prices include delivery, 12 months Road Fund Licence, DVLA First registration Fee (at £55), and apply to the United Kingdom only.

VED (Vehicle Excise Duty)

** All vehicles will be subject to Vehicle Excise Duty based on the fuel type of the vehicle and its carbon dioxide (CO₂) emissions level, measured in grams per kilometre (g/km). Due to changes in vehicle emissions data, CO₂ figures may differ on these vehicles if taken from current ŠKODA UK stock. The VED bands are shown in the table opposite. ¹First year vehicle licence rates for petrol and diesel cars purchased on or after 1st April 2013. First year rate or 'showroom tax' applies to new car purchases only.

² Rate reverts to the Government's applicable Standard VED rate in subsequent years.

Please confirm figures with your ŠKODA retailer. Edition: UK 1st April 2013. VAT is calculated at 20%. For fuel consumption data, please refer to page 28.

Company car tax is based on your cars carbon dioxide emissions. The higher the car's emissions, the higher its tax liability. When a company car is made available for private use a 'Benefit in Kind' value is calculated for tax purposes.

To help you work out your tax liability please refer to page 34.

P11D (Expenses and Benefits)

The P11D value is calculated by taking the On The Road (OTR) price for the vehicle, less the Road Fund Licence (RFL) and First Registration Fee (FRF).

The ŠKODA Superb Laurin & Klement

Hatchback	COz (g/km)	VED Band**	Insurance Group (50)	Recommended Basic	VAT	RRP	Recommended OTR*	Business us BiK 2013/14	ser information P11D Value
2.0 TFSI 200PS DSG 3.6 V6 260PS 4x4 DSG 2.0 TDI CR 140PS DPF 2.0 TDI CR 140PS DSG DPF 2.0 TDI CR 140PS 4x4 DSG DPF 2.0 TDI CR 170PS DPF 2.0 TDI CR 170PS DSG DPF 2.0 TDI CR 170PS 4x4 DPF	178 235 143 154 162 149 157 163	I F G F G G G	27E 31E 21E 21E 21E 24E 24E 24E 24E	£23,133.33 £25,600.00 £21,408.33 £22,500.00 £23,716.67 £22,170.83 £23,262.50 £23,387.50	£4,626.67 £5,120.00 £4,281.67 £4,500.00 £4,743.33 £4,434.17 £4,652.50 £4,677.50	£27,760.00 £30,720.00 £25,690.00 £27,000.00 £28,460.00 £26,605.00 £27,915.00 £28,065.00	£28,660.00 £32,125.00 £26,395.00 £27,740.00 £29,200.00 £27,310.00 £28,655.00 £28,805.00	27% 35% 23% 25% 27% 24% 26% 27%	£28,270.00 £31,230.00 £26,200.00 £27,510.00 £28,970.00 £27,115.00 £28,425.00 £28,575.00
Estate									
2.0 TFSI 200PS DSG 3.6 V6 260PS 4x4 DSG 2.0 TDI CR 140PS DPF 2.0 TDI CR 140PS DSG DPF 2.0 TDI CR 140PS 4x4 DSG DPF 2.0 TDI CR 170PS DPF 2.0 TDI CR 170PS DSG DPF 2.0 TDI CR 170PS 4x4 DPF	180 237 145 158 166 151 159 165	I L G H G G G	27E 31E 21E 21E 21E 24E 24E 24E 24E	£24,562.50 £27,029.17 £22,837.50 £23,929.17 £25,145.83 £23,600.00 £24,691.67 £24,816.67	£4,912.50 £5,405.83 £4,567.50 £4,785.83 £5,029.17 £4,720.00 £4,938.33 £4,963.33	£29,475.00 £32,435.00 £27,405.00 £28,715.00 £30,175.00 £28,320.00 £29,630.00 £29,780.00	£30,375.00 £33,840.00 £28,110.00 £29,455.00 £31,025.00 £29,060.00 £30,370.00 £30,520.00	28% 35% 24% 26% 28% 25% 26% 26% 28%	£29,985.00 £32,945.00 £27,915.00 £29,225.00 £30,685.00 £28,830.00 £30,140.00 £30,290.00

Stock vehicles only, please consult your retailer.

Standard Equipment (over Elegance)

18" 'Sirius' bi-colour alloys (7.5] x 18" 225/40 R18 92Y)
10 speaker sound system Boot net
Brown leather upholstery with Piano black decorative inserts Floor mats Heated rear seats Panoramic sunroof (Estate only) Park assist (includes front and rear parking sensors)

Sunset glass

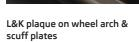
TV tuner (showing digital and analogue TV on the Columbus satellite navigation display when the car is stationary. When the car is moving (over 6km/h), the TV audio is played without visual.)

Ventilated front seats

L&K plaque on wheel arch & scuff plates LED rear brake lights (Hatch only)









Available in all colours including the exclusive Magnetic Brown metallic

Ventilated front seats

CO2 First Standard Band (g/km) 12 Months¹ VED² Up to 100 £0 £O 101 - 110 £20 £30 £0 £0 111 - 120 £105 £125 £140 121 - 130 £0 £125 131 - 140 **£125** 141 - 150 **£140** 151 - 165 **£175** £175 166 - 175 **£285** 176 - 185 **£335** £200 £220 186 - 200 **£475** £260 201 - 225 £620 £280 226 - 255 **£840** Over 255 **£1,065** £475 £490



OTR (Recommended On The Road)

* Recommended 'On the Road' prices include delivery, 12 months Road Fund Licence, DVLA First registration Fee (at £55), and apply to the United Kingdom only.

VED (Vehicle Excise Duty)

** All vehicles will be subject to Vehicle Excise Duty based on the fuel type of the vehicle and its carbon dioxide (CO2) emissions level, measured in grams per kilometre (g/km). Due to changes in vehicle emissions data, CO2 figures may differ on these vehicles if taken from current SKODA UK stock. The VED bands are shown in the table opposite. ¹First year vehicle licence rates for petrol and diesel cars purchased on or after 1st April 2013. First year rate or 'showroom tax' applies to new car purchases only.

²Rate reverts to the Government's applicable Standard VED rate in subsequent years.

Please confirm figures with your ŠKODA retailer. Edition: UK 1st April 2013. VAT is calculated at 20%. For fuel consumption data, please refer to page 28.

Company car tax is based on your cars carbon dioxide emissions. The higher the car's emissions, the higher its tax liability. When a company car is made available for private use a 'Benefit in Kind' value is calculated for tax purposes.

To help you work out your tax liability please refer to page 34.

P11D (Expenses and Benefits)

The P11D value is calculated by taking the On The Road (OTR) price for the vehicle, less the Road Fund Licence (RFL) and First Registration Fee (FRF).

The ŠKODA Superb Outdoor

Estate	COz (g/km)			Recommended Basic	VAT	RRP	Recommended OTR*	Business us BiK 2013/14	er information P11D Value
1.8 TSI 160PS 4x4 2.0 TDI CR 140PS 4x4 DSG DPF 2.0 TDI CR 170PS 4x4 DPF	191 166 165	J H	21E 19E 22E	£21,200.00 £22,716.67 £22,387.50	£4,240.00 £4,543.33 £4.477.50	£25,440.00 £27,260.00 £26,865.00	£26,480.00 £28,110.00 £27,605.00	30% 28% 28%	£25,950.00 £27,770.00 £27,375.00

Stock vehicles only, please consult your retailer.

Standard Equipment (over SE)

18" 'Luxon' alloys (7.5J x 18" 225/5/40 R18 92Y) 4 Spoke leather steering wheel for radio and telephone with Bluetooth® Hill Hold Control and Tyre Pressure Monitor Integrated front headlight washers Heated washer nozzles Sunset Glass from B Pillar back

> The new Superb Outdoor looks fantastic with standard 18" 'Luxon' alloys, protective body mouldings and bumpers running along the wheelbase, wheel arches and front and rear bumpers. The quality of the ride is 🍡 enhanced with a permanent 4x4 system.













В	and	CO2 (g/km)	First 12 Months ¹	Standard VED ²
A		Up to 100	£0	£O
В		101 - 110	£0	£20
C		111 - 120	£0	£30
D)	121 - 130	£O	£105
E		131 - 140	£125	£125
F		141 - 150	£140	£140
G		151 - 165	£175	£175
H		166 - 175	£285	£200
1		176 - 185	£335	£220
J		186 - 200	£475	£260
K		201 - 225	£620	£280
L		226 - 255	£840	£475
M	1	Over 255	£1,065	£490

OTR (Recommended On The Road) * Recommended 'On the Road' prices include delivery, 12 months Road Fund Licence, DVLA First registration Fee (at £55), and apply to the United Kingdom only.

VED (Vehicle Excise Duty)

** All vehicles will be subject to Vehicle Excise Duty based on the fuel type of the vehicle and its carbon dioxide (CO2) emissions level, measured in grams per kilometre (g/km). Due to changes in vehicle emissions data, CO2 figures may differ on these vehicles if taken from current ŠKODA UK stock. The VED bands are shown in the table opposite.

¹First year vehicle licence rates for petrol and diesel cars purchased on or after 1st April 2013. First year rate or 'showroom tax' applies to new car purchases only.

²Rate reverts to the Government's applicable Standard VED rate in subsequent years.

Please confirm figures with your ŠKODA retailer. Edition: UK 1st April 2013. VAT is calculated at 20%. For fuel consumption data, please refer to page 28.

Company car tax is based on your cars carbon dioxide emissions. The higher the car's emissions, the higher its tax liability. When a company car is made available for private use a 'Benefit in Kind' value is calculated for tax purposes.

To help you work out your tax liability please refer to page 34.

P11D (Expenses and Benefits)

The P11D value is calculated by taking the On The Road (OTR) price for the vehicle, less the Road Fund Licence (RFL) and First Registration Fee (FRF).

Factory Fitted Optional Equipment

Option	-	5	S	E	SE I	Plus	Eleg	ance	Laurin &	Klement	Out	door
Interior	Basic	RRP	Basic	RRP	Basic	RRP	Basic	RRP	Basic	RRP	Basic	RRP
3 spoke leather MFSW for radio with DSG paddles,												
leather gearknob and gaiter (DSG only)	-	-	£250.00	£300	-	-	-	-	-	-	-	-
- with controls for radio and telephone with Bluetooth®												
GSM III (UHV + rSAP) (DSG only) t	-	-	£583.33	£700	-	-	-	-	-	-	£583.33	£700
- with controls for radio and telephone (where Bluetooth® standard)	-	-	-	-	-	-	£312.50	£375	-	-	-	-
4 Spoke leather steering wheel with leather gearknob and gaiter	£225.00	£270	-	-	-	-	-	-	-	-	-	-
 with controls for radio (must be ordered in conjunction with Maxi-dot) 	£333.33	£400	std	std	-	-	-	-	-	-	std	std
- with controls for radio and telephone with Bluetooth® GSM III (UHV + rSAP) (& Maxi Dot if not standard) †	£770.83	£925	£345.83	£415	std	std	std	std	std	std	std	std
Full leather upholstery (contains some artificial leather)	-	-	£1,129.17	£1,355	-	-	std	std	std	std	£1,129.17	£1,355
Floor mats	£62.50	£75	£62.50	£75	std	std	£62.50	£75	std	std	£62.50	£75
Net in boot	£75.00	£90	£75.00	£90	std	std	£75.00	£90	std	std	£75.00	£90
Rear side window sunscreens (manually operated)	£125.00	£150	£125.00	£150	£125.00	£150	£125.00	£150	£125.00	£150	£125.00	£150
Smoking pack	£37.50	£45	£37.50	£45	£37.50	£45	£37.50	£45	£37.50	£45	£37.50	£45
Variable boot floor (includes aluminium rail + partition system on Estate S)*	£154.17	£185	£154.17	£185	£154.17	£185	£154.17	£185	£154.17	£185	£154.17	£185
Wood décor	-	-	£116.67	£140	£116.67	£140	£116.67	£140	£116.67	£140	£116.67	£140
Hatch only												
Electric slide & tilt sunroof*	£575.00	£690	£575.00	£690	£575.00	£690	£575.00	£690	£575.00	£690	-	-
Electric sliding solar sunroof*	£779.17	£935	£779.17	£935	£779.17	£935	£779.17	£935	£779.17	£935	-	-
Rear and rear side window sunscreens (manually operated)	£187.50	£225	£187.50	£225	£187.50	£225	£187.50	£225	£187.50	£225	-	-
Estate only												
Panoramic Sunroof*	_	-	£883.33	£1,060	£883.33	£1,060	£883.33	£1,060	std	std	£883.33	£1,060
Retractable parcel shelf (Estate only, automatically retracts when boot opens)	£50.00	£60	£50.00	£60	£50.00	£60	£50.00	£60	£50.00	£60	£50.00	£60
Exterior								_				
17" 'Laurel' alloys (7.5J x 17")◆	£550.00	£660	FOC	FOC	-	-	-	-	-	-	-	-
17" 'Trifid' alloys (7.5J x 17")*	£550.00	£660	-	-	-	-	-	-	-	-	-	-
18" 'Luxon' alloys (7.5J x 18")*	-	-	£445.83	£535	£445.83	£535	FOC	FOC	-	-	std	std
Metallic paint / Pearl effect paint	£412.50	£495	£412.50	£495	£412.50	£495	£412.50	£495	£412.50	£495	£412.50	£495
Sunset glass from B-pillar back	£191.67	£230	£191.67	£230	std	std	£191.67	£230	std	std	std	std
Estate only												
Chrome roof rails	£137.50	£165	std	std	std	std	std	std	std	std	std	std
	2.57.50	2.005	500	510	500	510	5.00	510	500	510	500	
Safety & Security												
Full size steel spare wheel for 16" alloys. Space saver spare wheel for 17" and 18" alloys • ***	£70.83	£85	£70.83	£85	£70.83	£85	£70.83	£85	£70.83	£85	£70.83	£85
Hill hold control (includes tyre pressure monitor)	£141.67	£170	£141.67	£170	£141.67	£170	£95.83	£115	£95.83	£115	std	std
Rear side airbags	£225.00	£270	£225.00	£270	£225.00	£270	£225.00	£270	£225.00	£270	£225.00	£270
TPM (Tyre Pressure Monitor)	£95.83	£115	£95.83	£115	£95.83	£115	std	std	std	std	-	-
	255.05	2115	200.00	200	235.05	2115	510	510	510	500		

Factory Fitted Optional Equipment (continued)

Option	9	5	SI	E	SE F	lus	Elega	ince	Laurin &	Klement	Outd	loor
Comfort & Convenience	Basic	RRP	Basic	RRP	Basic	RRP	Basic	RRP	Basic	RRP	Basic	RRP
'Amundsen' satellite navigation system with DAB radio	£529.17	£635	£445.83	£535	-	-	-	-	-	-	-	-
- upgrade to include DAB radio (where navigation is standard)	-	-	-	-	£166.67	£200	-	-	-	-	-	-
'Bolero' touchscreen stereo with integrated CD changer												
(6CD) with MP3 and SD card tt	£270.83	£325	std	std	-	-	-	-	-	-	std	std
'Columbus' satellite navigation system with DAB radio and TMC	-	-	£1,475.00	£1,770	-	-	-	-	-	-	£1,475.00	£1,770
- upgrade to include DAB radio (where navigation is standard)	-	-	-	-	-	-	£166.67	£200	£166.67	£200	-	-
10 speaker soundsystem *	-	-	£270.83	£325	£270.83	£325	£270.83	£325	std	std	£270.83	£325
6 CD auto changer in boot †††	£291.67	£350	£291.67	£350	£291.67	£350	£291.67	£350	£291.67	£350	£291.67	£350
Parking sensors												
- Rear only	£279.17	£335	std	std	std	std	std	std	-	-	std	std
- Front (only available where Rear is standard)	-	-	£279.17	£335	£279.17	£335	£279.17	£335	-	-	£279.17	£335
- Park assist (includes Front and Rear sensors)	-	-	£400.00	£480	£400.00	£480	£400.00	£480	std	std	£400.00	£480
Auto dimming rear view mirror	-	-	£66.67	£80	£66.67	£80	£66.67	£80	std	std	£66.67	£80
Bi-Xenon head lights + AFS II Inc. Integrated headlight washer, rain sensor	-	-	£720.83	£865	£720.83	£865	std	std	std	std	£720.83	£865
Cruise control	£187.50	£225	std	std	std	std	std	std	std	std	std	std
Dual-zone air conditioning	£420.83	£505	std	std	std	std	std	std	std	std	std	std
Heated front windscreen*	-	-	-	-	-	-	£212.50	£255	£212.50	£255	-	-
Heated seats												
- Front only	£162.50	£195	£162.50	£195	£162.50	£195	std	std	-	-	£162.50	£195
- Front and Rear (separately controlled)	£295.83	£355	£295.83	£355	£295.83	£355	£166.67	£200	std	std	£295.83	£355
- Front with heated windscreen •	-	-	£375.00	£450	£375.00	£450	-	-	-	-	£375.00	£450
- Front and Rear (separately controlled) with heated windscreen *	-	-	£508.33	£610	£508.33	£610	-	-	-	-	£508.33	£610
Heated washer nozzles	£41.67	£50	£41.67	£50	£41.67	£50	£41.67	£50	£41.67	£50	std	std
Integrated front headlight washers	£129.17	£155	£129.17	£155	£129.17	£155	std	std	std	std	std	std
Keyless entry and start system – KESSY	£308.33	£370	£308.33	£370	£308.33	£370	£308.33	£370	£308.33	£370	£308.33	£370
Manually adjustable lumbar support for front seats	£70.83	£85	std	std	std	std	std	std	std	std	std	std
Maxi-dot trip computer	£116.67	£140	std	std	std	std	std	std	std	std	std	std
MDI (Multi Device Interface) - (requires additional adapter see Retailer)	£154.17	£185	£154.17	£185	std	std	£154.17	£185	£154.17	£185	£154.17	£185
Rain sensor	£145.83	£175	£145.83	£175	£145.83	£175	std	std	std	std	£145.83	£175
Towbar preparation**	£129.17	£155	£129.17	£155	£129.17	£155	£129.17	£155	£129.17	£155	£129.17	£155
Ventilated front seats	-	-	-	-	-	-	£379.16	£455	std	std	-	-
Estate only												
Estate only Aluminium floor plates in boot with sliding partition and tether system	£325.00	£390	std	std	std	std	std	std	std	std	std	ctd
Aluminium floor plates in boot with sliding partition and tether system Electrically operated boot with automatic parcel shelf retract	£325.00 £466.67	£390 £560	5ta £466.67	560 £560	5ta £466.67	560	sta £466.67	560	5ta £466.67	£560	5ta £466.67	std £560
בופכנוזכמווץ טףפימנפט טטטג אונוז מטנטוזומנוב אמונפו צוופון ופנומכנ	1400.07	EDOU	£400.0/	EDOU	1400.07	EDOU	£400.0/	EDOU	£400.07	EDOU	£400.07	LOOU

Extended Warranty												
4 years / 80,000 miles $^{\diamond}$	£250.00	£300	£250.00	£300	£250.00	£300	£250.00	£300	£250.00	£300	£250.00	£300
5 years / 100,000 miles^	£533.33	£640	£533.33	£640	£533.33	£640	£533.33	£640	£533.33	£640	£533.33	£640

Note: MFSW - Multi Function Steering Wheel

Not available on GreenLine II.

♦ For terms and conditions please see page 35.

- * TMC (Traffic Message Channel) alerts the driver to traffic problems on major roads and enables optional re-routing.
- ** Provides a single electrics solution unsuitable for split charging.
- *** Temporary steel wheels and 'Space saver' spare wheels are restricted to 50mph.
- [†] Please see your local retailer for a list of up-to date compatible phones.
- # Bolero radio includes 6CD changer as standard. This option is only available with Columbus.
- 111 On Estate, must be ordered with variable boot floor or aluminium floor plates.



The ŠKODA Superb colours



1. Candy White



5. Petrol Blue metallic



9. Shark Blue metallic



13. Regency Green metallic

	1	2	3	4	5	6	7	8	9	10	11	12	13
	Candy White	Pacific Blue	Black Magic pearl effect	Brilliant Silver metallic	Petrol Blue metallic	Cappuccino metallic	Steel Grey metallic	Rosso Brunello metallic	Shark Blue metallic	Amethyst Purple metallic	Magnetic Brown metallic	Storm Blue metallic	Regency Green metallic
Superb	•	•	•	•	•	•	٠	•	•	•		•	•
Laurin & Klement	•	•	•	•	•	•	•	•	٠	•	•	•	•





2. Pacific Blue





6. Cappuccino metallic



3. Black Magic pearl effect



7. Steel Grey metallic



4. Brilliant Silver metallic



8. Rosso Brunello metallic *



10. Amethyst Purple metallic



11. Magnetic Brown metallic*



12. Storm Blue metallic**

* Rosso Brunello metallic subject to availability, please consult your retailer. * Exclusively available on Laurin & Klement. ** Stock vehicles only please consult your retailer. Because of errors which may occur in the print, the colours illustrated here may differ from the actual finishes themselves. Your SKODA retailer will be pleased to advise you.

The ŠKODA Superb trims & wheels

The ŠKODA Superb trims & wheels

S

SE Standard







Onyx cloth upholstery 16" 'Spectrum' alloys

17" 'Trifid' alloys



17" 'Trifid' alloys

SE GreenLine II



17" 'Laurel' alloys

Option



Option

Available on all models (except GreenLine II)

Temporary steel or temporary 'space saver' spare wheel

Option (not on GreenLine II)

See page 22 for details

Elegance Standard



Onyx leather upholstery Ivory leather upholstery 18" 'Themisto' alloys

Outdoor

Standard





Onyx Alcantara upholstery

18" 'Luxon' alloys

SE Plus

Onyx Alcantara upholstery









Onyx Alcantara upholstery


17" 'Trifid' alloys

16" 'Spectrum' alloys 18" 'Luxon' alloys

16" 'Spectrum' alloys

Onyx leather upholstery 17" 'Laurel' alloys

18" 'Luxon' alloys





16" 'Spectrum' alloys

Elegance GreenLine II Option (not GreenLine II)

18" 'Luxon' alloys

Laurin & Klement

Standard



Brown leather upholstery



18" 'Sirius' bi-colour alloys

Option





Onyx leather upholstery

The ŠKODA Superb Engine Specifications

Number of gears

5 Speed Manual 1.6 TDI, 1.6 TDI GreenLine II

6 Speed Manual 1.4 TSI,1.8 TSI, 1.8 TSI 4x4,

6 Speed DSG 2.0TFSI 200PS DSG, 3.6 V6

7 Speed DSG 1.8 TSI DSG

2.0 TDI 140PS, 2.0 TDI

170PS, 2.0 TDI 170PS 4x4

4x4 DSG, 2.0 TDI 140PS

DSG, 2.0 TDI 140PS 4x4

DSG, 2.0 TDI 170PS DSG

Petrol Engines	1.4 TSI	1.8TSI	1.8 TSI	1.8 TSI	1.8 TSI	2.0 TFSI	3.6 V6
	125PS	152PS	160PS	160PS DSG	160PS 4x4	200PS DSG	260PS 4x4 DSG
Trim level	S	SE Plus	S/SE/Elegance	S/SE/Elegance	SE/Elegance	Elegance /L&K	Elegance/L&K
Туре	4-cylinder	4-cylinder	4-cylinder	4-cylinder	4-cylinder	4-cylinder	6-cylinder
	in-line engine	V-engine					
Fuel injection type	Direct injection						
Cubic capacity cc	1,390	1,798	1,798	1,798	1,798	1,984	3,597
Bore x stroke mm	76.5 x 75.6	82.5 x 84.1	82.5 x 84.1	82.5 x 84.1	82.5 x 84.1	82.5 x 92.8	89.0 x 96.4
Air pollution regulation	EU 5						
Compression ratio	10.0:1	9.6:1	9.6:1	9.6:1	9.6:1	9.6:1	11.4:1
Hatchback							
Performance							
Max speed mph (km/h)	125 (201)ロ	137 (220)□	137 (220)ロ	137 (220)ロ	135 (217)ロ	147 (236)□	155 (250)□
Acceleration 0-62mph	10.5	8.6	8.6	8.5	8.7	7.8	6.5
Max. performance (PS/rpm)	125/5,000	152/4,500 - 6,200	160/4,500 - 6,200	160/4,500 - 6,200	160/4,500 - 6,200	200/5,100 - 6,000	260/6,000
Max. torque (Nm/rpm)	200/1,500 - 4,000	250/1,500 - 4,500	250/1,500 - 4,500	250/1,500 - 4,500	250/1,500 - 4,500	280/1,700 - 5,000	350/2,500 - 5,000
Fuel consumption mpg (I/100km)							
Urban*	31.4 (9.0)	30.1 (9.4)	30.1 (9.4)	30.1 (9.4)	26.7 (10.6)	26.7 (10.6)	19.2 (14.7)
Extra Urban*	52.3 (5.4)	47.9 (5.9)	47.9 (5.9)	49.6 (5.7)	42.8 (6.6)	44.8 (6.3)	38.2 (7.4)
Combined*	41.5 (6.8)	39.2 (7.2)	39.2 (7.2)	39.8 (7.1)	34.9 (8.1)	35.8 (7.9)	28.0 (10.1)
CO2 emissions g/km*	157	169	169	168	189	178	235
Estate					0		
Performance					Outdoor		
Max speed mph (km/h)	124 (199)□	135 (218)□	135 (218)□	135 (218)□	134 (215)□	145 (234)□	153(247)□
Acceleration 0-62mph	10.6	8.7	8.7	8.6	8.8	7.9	6.6
Max. performance (PS/rpm)	125/5,000	152/4,500 - 6,200	160/4,500 - 6,200	160/4,500 - 6,200	160/4,500 - 6,200	200/5,100 - 6,000	260/6,000
Max. torque (Nm/rpm)	200/1,500 - 4,000	250/1,500 - 4,500	250/1,500 - 4,500	250/1,500 - 4,500	250/1,500 - 4,500	280/1,700 - 5,000	350/2,500 - 5,000
Fuel consumption mpg (I/100km)							
Urban*	31.4 (9.0)	29.7 (9.5)	29.7 (9.5)	29.7 (9.5)	26.4 (10.7)	26.4 (10.7)	19.6 (14.4)
Extra Urban*	50.4 (5.6)	47.1 (6.0)	47.1 (6.0)	47.9 (5.9)	42.2 (6.7)	44.1 (6.4)	36.2 (7.8)
Combined*	40.9 (6.9)	38.7 (7.3)	38.7 (7.3)	38.7 (7.3)	34.5 (8.2)	35.3 (8.0)	27.7 (10.2)
CO2 emissions g/km*	159	171	171	170	191	180	237

CO2 emissions g/km* Where law permits.

Power transmission

Clutch Hydraulically-activated single-plate dry clutch with diaphragm spring, asbestosfree coating.

Manual transmission Five-speed manual transmission, fully synchronised with direct gearshift, six speed manual transmission.

6 spd DSG transmission - two coaxial wet multiple-disc clutch, electro-hydraulically operated.

7 spd DSG transmission - two coaxial dry multiple-disc clutch, electro-hydraulically operated.

Please note: With all manual gear boxes the clutch needs to be depressed to start the engine.

28

Chassis

Front axle/rear axle - McPherson suspension with lower triangular links and torsion stabiliser/multi-element axle, with one longitudinal and three transverse links, with torsion stabiliser.

Braking system - hydraulic dual diagonal circuit braking system vacuum assisted with Dual Rate system.

Front brakes - Disc brakes with inner cooling, with single/piston floating caliper.

Rear brakes Disc brakes.

operating on rear wheels.

Steering - Direct rack and pinion steering with electromechanical power steering.

Turning circle (m) 10.8m.

Diesel Engines	1.6 TDI CR 105PS DPF	1.6 TDI CR 105PS DPF	2.0 TDI CR 140PS DPF	2.0 TDI CR 140PS DSG DPF	2.0 TDI CR 140PS DSG 4x4 DPF	2.0 TDI CR 170PS DPF	2.0 TDI CR 170PS DSG DPF	2.0 TDI CR 170PS 4x4 DPF
Trim level	S/SE/SE Plus	GreenLine II	S/SE/SE Plus/ Elegance/L&K	S/SE/SE Plus/ Elegance/L&K	SE/Elegance/ L&K	SE/SE Plus/ Elegance/L&K	SE/SE Plus/ Elegance/L&K	SE/Elegance/ L&K
Туре	4-cylinder in-line engine	4-cylinder in-line engine	4-cylinder in-line engine	4-cylinder in-line engine	4-cylinder in-line engine	4-cylinder in-line engine	4-cylinder in-line engine	4-cylinder in-line engine
Fuel injection type				High pressure	e direct injection			
Cubic capacity cc	1,598	1,598	1,968	1,968	1,968	1,968	1,968	1,968
Bore x stroke mm	79.5 x 80.5	79.5 x 80.5	81.0 x 95.5	81.0 x 95.5	81.0 x 95.5	81.0 x 95.5	81.0 x 95.5	81.0 x 95.5
Air pollution regulation	EU 5	EU 5	EU 5	EU 5	EU 5	EU 5	EU 5	EU 5
Compression ratio	16.5:1	16.5:1	16:1	16:1	16:1	16:1	16:1	16:1
Hatchback								
Performance								
Max speed mph (km/h)	117 (188)□	119 (192)□	129 (208)□	128 (206)□	127 (204)□	138 (222)□	137 (220)□	136 (219)□
Acceleration 0–62mph	12.5	12.5	10.1	10.2	10.7	8.8	8.8	9.0
Max. performance (PS/rpm)	105/4,400	105/4,400	140/4,200	140/4,200	140/4,200	170/4,200	170/4,200	170/4,200
Max. torque (Nm/rpm)	250/1,500 - 2,500	250/1,500 - 2,500	320/1,750 - 2,500	320/1,750 - 2,500	320/1,750 - 2,500	350/1,750 - 2,500	350/1,750 - 2,500	350/1,750 - 2,500
Fuel consumption mpg (I/100km)								
Urban*	45.6 (6.2)	52.3 (5.4)	40.9 (6.9)	37.7 (7.5)	36.2 (7.8)	37.7 (7.5)	37.2 (7.6)	35.3 (8.0)
Extra Urban*	64.2 (4.4)	74.3 (3.8)	61.4 (4.6)	56.5 (5.0)	54.3 (5.2)	60.1 (4.7)	55.4 (5.1)	54.3 (5.2)
Combined*	56.5 (5.0)	64.2 (4.4)	52.3 (5.4)	47.9 (5.9)	45.6 (6.2)	49.6 (5.7)	47.1 (6.0)	45.6 (6.2)
CO2 emissions g/km*	130	114	143	154	162	149	157	163
Estate								
Performance					Outdoor			Outdoor
Max speed mph (km/h)	116 (187)□	119 (192)□	127 (205)□	126 (203)ロ	125 (201)□	137 (219)□	135 (216)□	135 (217)ロ
Acceleration 0–62mph	12.6	12.6	10.2	10.3	10.8	8.9	8.9	9.1
Max. performance (PS/rpm)	105/4,400	105/4,400	140/4,200	140/4,200	140/4,200	170/4,200	170/4,200	170/4,200
Max. torque (Nm/rpm)	250/1,500 - 2,500	250/1,500 - 2,500	320/1,750 - 2,500	320/1,750 - 2,500	320/1,750 - 2,500	350/1,750 - 2,500	350/1,750 - 2,500	350/1,750 - 2,500
Fuel consumption mpg (I/100km)								
Urban*	44.8 (6.3)	52.3 (5.4)	40.9 (6.9)	36.7 (7.7)	36.2 (7.8)	37.7 (7.5)	37.7 (7.5)	35.3 (8.0)
Extra Urban*	61.4 (4.6)	74.3 (3.8)	60.1 (4.7)	55.4 (5.1)	51.4 (5.5)	58.9 (4.8)	54.3 (5.2)	53.3 (5.3)
Combined*	54.3 (5.2)	64.2 (4.4)	51.4 (5.5)	47.1 (6.0)	44.8 (6.3)	48.7 (5.8)	46.3 (6.1)	44.8 (6.3)
CO2 emissions a/km*	133	114	145	158	166	151	159	165

Diesel Engines	1.6 TDI CR 105PS DPF	1.6 TDI CR 105PS DPF	2.0 TDI CR 140PS DPF	2.0 TDI CR 140PS DSG DPF	2.0 TDI CR 140PS DSG 4x4 DPF	2.0 TDI CR 170PS DPF	2.0 TDI CR 170PS DSG DPF	2.0 TDI CR 170PS 4x4 DPF
Trim level	S/SE/SE Plus	GreenLine II	S/SE/SE Plus/ Elegance/L&K	S/SE/SE Plus/ Elegance/L&K	SE/Elegance/ L&K	SE/SE Plus/ Elegance/L&K	SE/SE Plus/ Elegance/L&K	SE/Elegance/ L&K
Туре	4-cylinder in-line engine	4-cylinder in-line engine	4-cylinder in-line engine	4-cylinder in-line engine	4-cylinder in-line engine	4-cylinder in-line engine	4-cylinder in-line engine	4-cylinder in-line engine
Fuel injection type					e direct injection			
Cubic capacity cc	1,598	1,598	1,968	1,968	1,968	1,968	1,968	1,968
Bore x stroke mm	79.5 x 80.5	79.5 x 80.5	81.0 x 95.5	81.0 x 95.5	81.0 x 95.5	81.0 x 95.5	81.0 x 95.5	81.0 x 95.5
Air pollution regulation	EU 5	EU 5	EU 5	EU 5	EU 5	EU 5	EU 5	EU 5
Compression ratio	16.5:1	16.5:1	16:1	16:1	16:1	16:1	16:1	16:1
Hatchback								
Performance								
Max speed mph (km/h)	117 (188)ロ	119 (192)ロ	129 (208)ロ	128 (206)ロ	127 (204)ロ	138 (222)ロ	137 (220)ロ	136 (219)ロ
Acceleration 0–62mph	12.5	12.5	10.1	10.2	10.7	8.8	8.8	9.0
Max. performance (PS/rpm)	105/4,400	105/4,400	140/4,200	140/4,200	140/4,200	170/4,200	170/4,200	170/4,200
Max. torque (Nm/rpm)	250/1,500 - 2,500	250/1,500 - 2,500	320/1,750 - 2,500	320/1,750 - 2,500	320/1,750 - 2,500	350/1,750 - 2,500	350/1,750 - 2,500	350/1,750 - 2,500
Fuel consumption mpg (I/100km)								
Urban*	45.6 (6.2)	52.3 (5.4)	40.9 (6.9)	37.7 (7.5)	36.2 (7.8)	37.7 (7.5)	37.2 (7.6)	35.3 (8.0)
Extra Urban*	64.2 (4.4)	74.3 (3.8)	61.4 (4.6)	56.5 (5.0)	54.3 (5.2)	60.1 (4.7)	55.4 (5.1)	54.3 (5.2)
Combined*	56.5 (5.0)	64.2 (4.4)	52.3 (5.4)	47.9 (5.9)	45.6 (6.2)	49.6 (5.7)	47.1 (6.0)	45.6 (6.2)
CO2 emissions g/km*	130	114	143	154	162	149	157	163
Estate								
Performance					Outdoor			Outdoor
Max speed mph (km/h)	116 (187)□	119 (192)□	127 (205)□	126 (203)□	125 (201)□	137 (219)□	135 (216)ロ	135 (217)ロ
Acceleration 0–62mph	12.6	12.6	10.2	10.3	10.8	8.9	8.9	9.1
Max. performance (PS/rpm)	105/4,400	105/4,400	140/4,200	140/4,200	140/4,200	170/4,200	170/4,200	170/4,200
Max. torque (Nm/rpm)	250/1,500 - 2,500	250/1,500 - 2,500	320/1,750 - 2,500	320/1,750 - 2,500	320/1,750 - 2,500	350/1,750 - 2,500	350/1,750 - 2,500	350/1,750 - 2,500
Fuel consumption mpg (l/100km)								
Urban*	44.8 (6.3)	52.3 (5.4)	40.9 (6.9)	36.7 (7.7)	36.2 (7.8)	37.7 (7.5)	37.7 (7.5)	35.3 (8.0)
Extra Urban*	61.4 (4.6)	74.3 (3.8)	60.1 (4.7)	55.4 (5.1)	51.4 (5.5)	58.9 (4.8)	54.3 (5.2)	53.3 (5.3)
Combined*	54.3 (5.2)	64.2 (4.4)	51.4 (5.5)	47.1 (6.0)	44.8 (6.3)	48.7 (5.8)	46.3 (6.1)	44.8 (6.3)
CO2 emissions g/km*	133	114	145	158	166	151	159	165

Diesel Engines	1.6 TDI CR 105PS DPF	1.6 TDI CR 105PS DPF	2.0 TDI CR 140PS DPF	2.0 TDI CR 140PS DSG DPF	2.0 TDI CR 140PS DSG 4x4 DPF	2.0 TDI CR 170PS DPF	2.0 TDI CR 170PS DSG DPF	2.0 TDI CR 170PS 4x4 DPF
Trim level	S/SE/SE Plus	GreenLine II	S/SE/SE Plus/ Elegance/L&K	S/SE/SE Plus/ Elegance/L&K	SE/Elegance/ L&K	SE/SE Plus/ Elegance/L&K	SE/SE Plus/ Elegance/L&K	SE/Elegance/ L&K
Туре	4-cylinder in-line engine	4-cylinder in-line engine	4-cylinder in-line engine	4-cylinder in-line engine	4-cylinder in-line engine	4-cylinder in-line engine	4-cylinder in-line engine	4-cylinder in-line engine
Fuel injection type					e direct injection			
Cubic capacity cc	1,598	1,598	1,968	1,968	1,968	1,968	1,968	1,968
Bore x stroke mm	79.5 x 80.5	79.5 x 80.5	81.0 x 95.5	81.0 x 95.5	81.0 x 95.5	81.0 x 95.5	81.0 x 95.5	81.0 x 95.5
Air pollution regulation	EU 5	EU 5	EU 5	EU 5	EU 5	EU 5	EU 5	EU 5
Compression ratio	16.5:1	16.5:1	16:1	16:1	16:1	16:1	16:1	16:1
Hatchback								
Performance								
Max speed mph (km/h)	117 (188)ロ	119 (192)ロ	129 (208)ロ	128 (206)ロ	127 (204)ロ	138 (222)ロ	137 (220)ロ	136 (219)ロ
Acceleration 0–62mph	12.5	12.5	10.1	10.2	10.7	8.8	8.8	9.0
Max. performance (PS/rpm)	105/4,400	105/4,400	140/4,200	140/4,200	140/4,200	170/4,200	170/4,200	170/4,200
Max. torque (Nm/rpm)	250/1,500 - 2,500	250/1,500 - 2,500	320/1,750 - 2,500	320/1,750 - 2,500	320/1,750 - 2,500	350/1,750 - 2,500	350/1,750 - 2,500	350/1,750 - 2,500
Fuel consumption mpg (I/100km)								
Urban*	45.6 (6.2)	52.3 (5.4)	40.9 (6.9)	37.7 (7.5)	36.2 (7.8)	37.7 (7.5)	37.2 (7.6)	35.3 (8.0)
Extra Urban*	64.2 (4.4)	74.3 (3.8)	61.4 (4.6)	56.5 (5.0)	54.3 (5.2)	60.1 (4.7)	55.4 (5.1)	54.3 (5.2)
Combined*	56.5 (5.0)	64.2 (4.4)	52.3 (5.4)	47.9 (5.9)	45.6 (6.2)	49.6 (5.7)	47.1 (6.0)	45.6 (6.2)
CO2 emissions g/km*	130	114	143	154	162	149	157	163
Estate								
Performance					Outdoor			Outdoor
Max speed mph (km/h)	116 (187)□	119 (192)□	127 (205)ロ	126 (203)ロ	125 (201)ロ	137 (219)□	135 (216)□	135 (217)ロ
Acceleration 0–62mph	12.6	12.6	10.2	10.3	10.8	8.9	8.9	9.1
Max. performance (PS/rpm)	105/4,400	105/4,400	140/4,200	140/4,200	140/4,200	170/4,200	170/4,200	170/4,200
Max. torque (Nm/rpm)	250/1,500 - 2,500	250/1,500 - 2,500	320/1,750 - 2,500	320/1,750 - 2,500	320/1,750 - 2,500	350/1,750 - 2,500	350/1,750 - 2,500	350/1,750 - 2,500
Fuel consumption mpg (I/100km)								
Urban*	44.8 (6.3)	52.3 (5.4)	40.9 (6.9)	36.7 (7.7)	36.2 (7.8)	37.7 (7.5)	37.7 (7.5)	35.3 (8.0)
Extra Urban*	61.4 (4.6)	74.3 (3.8)	60.1 (4.7)	55.4 (5.1)	51.4 (5.5)	58.9 (4.8)	54.3 (5.2)	53.3 (5.3)
Combined*	54.3 (5.2)	64.2 (4.4)	51.4 (5.5)	47.1 (6.0)	44.8 (6.3)	48.7 (5.8)	46.3 (6.1)	44.8 (6.3)
CO2 emissions g/km*	133	114	145	158	166	151	159	165

Where law permits.

Tank	I
Fuel tank content - 60 litres	
Fuel - Lead-free petrol with RON 95 or Lead-free petrol with RON 91 [†]	1
Body type - 5door, two compartment,	1
5 seater	

Handbrake Mechanical handbrake

Drag coefficient Hatch

Cw 0.30 (0.29 GreenLine II)

Drag coefficient Estate Cw 0.31 (0.29 GreenLine II)

CR - Common Rail

Official fuel consumption for the Superb range in mpg (litres/100km): 19.2 (14.7) - 52.3 (5.4); urban 36.2 (7.8) - 74.3 (3.8); extra urban 27.7 (10.2) - 64.2 (4.4). combined CO₂ range 237 - 114 g/km

† Lower efficiency when using lower RON petrol.

We measure the maximum power output figures of our engines in PS or Pferdestärke (horse strength in German), which is the metric equivalent of bhp. To convert from metric to imperial horsepower, divide the PS figure by 1.0139.

* Fuel consumption and CO₂ figures are obtained under standardised EU test conditions (Directive 93/116/EEC). This allows a direct comparison between different manufacturer models but may not represent the actual fuel consumption achieved in 'real world' driving conditions. More information is available on the Škoda website at www.skoda.co.uk and at www.vca.gov.org

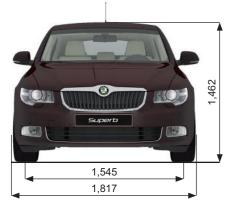
Measurements and Weights

The ŠKODA Superb Hatchback

Exterior dimensions (mm)

Length (mm)	4,838	Track front (mm) V6 260PS	1,537
Width (mm)	1,817	Track rear (mm)	1,518
Height (mm)	1,462 ⁺	Track rear (mm) V6 260PS	1,510
Wheelbase (mm)	2,761	Clearance (mm)	139†
Track front (mm)	1,545		

All figures are in mm, unless otherwise stated







Petrol	1.4 TSI 125PS	1.8 TSI 152PS	1.8 TSI 160PS	1.8 TSI 160PS DSG	1.8 TSI 160PS 4x4	2.0 TFSI 200PS DSG	3.6 V6 260PS 4x4 DSG	
Weight								
Kerb weight* kg	1,402	1,436	1,436	1,448	1,527	1,555	1,639	
Total weight kg	2,040	2,074	2,074	2,086	2,165	2,193	2,275	
Payload** kg	638	638	638	638	638	638	636	
Max roof load kg	100	100	100	100	100	100	100	
Towing unbraked max kg	730	750	750	750	750	750	750	
Towing braked max kg	1,400	1,500	1,500	1,500	1,600	1,600	2,000	
Nose weight max kg	80	80	80	80	80	80	80	

Luggage storage space (litres)

with rear seat upright

with rear seat down

595 1,700

Diesel	1.6 TDI CR 105PS DPF	1.6 TDI CR 105PS DPF (GreenLine II)	2.0 TDI CR 140PS DPF	2.0 TDI CR 140PS DSG DPF	2.0 TDI CR 140PS DSG 4x4 DPF	2.0 TDI CR 170PS DPF	2.0 TDI CR 170PS DSG DPF	2.0 TDI CR 170PS 4x4 DPF
Weight								
Kerb weight* kg	1,442	1,449	1,472	1,494	1,570	1,480	1,497	1,557
Total weight kg	2,080	2,087	2,110	2,132	2,208	2,118	2,135	2,195
Payload** kg	638	638	638	638	638	638	638	638
Max roof load kg	100	100	100	100	100	100	100	100
Towing unbraked max kg	750	750	750	750	750	750	750	750
Towing braked max kg	1,500	1,500	1,800	1,800	2,000	1,800	1,800	2,000
Nose weight max kg	80	80	80	80	80	80	80	80

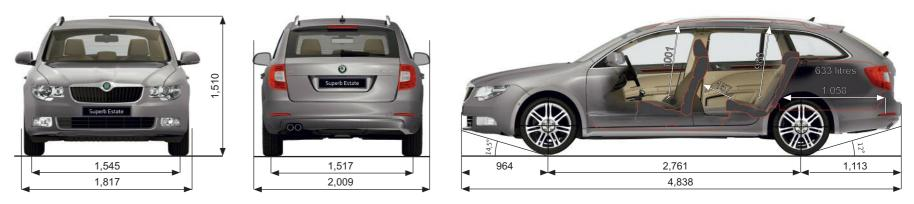
All measurements and weights are correct at time of going to print but may be subject to change and may vary according to passengers and load in vehicle.

The ŠKODA Superb Estate

Exterior dimensions (mm)

Length (mm)	4,838	Whe
Width (mm)	1,817	Track
Height (mm)	1,510	Track
(including roof rails)†		Clea

All figures are in mm, unless otherwise stated



Petrol	1.4 TSI 125PS	1.8 TSI 152PS	1.8 TSI 160PS	1.8 TSI 160PS DSG	1.8 TSI 160PS 4x4	2.0 TFSI 200PS DSG	3.6 V6 260PS 4x4 DSG	
Weight								
Kerb weight* kg	1,424	1,470	1,458	1,470	1,549	1,502	1,661	
Total weight kg	2,062	2,108	2,096	2,108	2,187	2,140	2,297	
Payload** kg	638	638	638	638	638	638	636	
Max roof load kg	100	100	100	100	100	100	100	
Towing unbraked max kg	740	750	750	750	750	750	750	
Towing braked max kg	1,400	1,500	1,500	1,500	1,600	1,600	2,000	
Nose weight max kg	80	80	80	80	80	80	80	

Diesel	1.6 TDI CR 105PS DPF	1.6 TDI CR 105PS DPF (GreenLine II)	2.0 TDI CR 140PS DPF	2.0 TDI CR 140PS DSG DPF	2.0 TDI CR 140PS DSG 4x4 DPF	2.0 TDI CR 170PS DPF	2.0 TDI CR 170PS DSG DPF	2.0 TDI CR 170PS 4x4 DPF
Weight								
Kerb weight* kg	1,464	1,471	1,494	1,516	1,592	1,502	1,519	1,579
Total weight kg	2,102	2,109	2,132	2,154	2,230	2,140	2,157	2,217
Payload** kg	638	638	638	638	638	638	638	638
Max roof load kg	100	100	100	100	100	100	100	100
Towing unbraked max kg	750	750	750	750	750	750	750	750
Towing braked max kg	1,500	1,500	1,800	1,800	2,000	1,800	1,800	2,000
Nose weight max kg	80	80	80	80	80	80	80	80

*Kerb weight is the mass of the vehicle with body work in running order. **Payload includes driver (at 75kg) & equipment.

Luggage storage space (litres)

Wheelbase (mm) Track front (mm	2,761 1,545	with rear seat upright with rear seat down	633 1,865
Track rear (mm)	1,517		
Clearance (mm)	141†		

Owning a ŠKODA

We make sure it's easy, fun, and stress-free.

ŠKODA customer service is officially award-winning. We have been voted Number 1 in the 2012 Driver Power survey for the fourth year running.

Network capability

You can enjoy our award-winning customer service through our network of around 165 Authorised Repairers.

As a ŠKODA customer, you will be looked after by your retailer from the moment you walk through the door and throughout the life of your ŠKODA. Your Superb will be serviced and maintained to the highest standards by specially trained ŠKODA technicians. And when you need a spare part, you'll be happy to know that most are held in stock, or can be ordered within 24 hours.

The ŠKODA Customer Promise is a commitment from our retailers to offer:

- > Care and consideration for you and your car
- > A flexible and convenient service
- > Expertise and attention to detail
- > A clear explanation of our work

Roadside Assistance

A three year, European-wide, unlimited mileage ŠKODA Assistance policy comes free of charge with every new ŠKODA provided by the RAC through a dedicated team.

Provided through the RAC, there's a team of specially trained Technicians carrying the right diagnostic equipment and parts to get you back on the road as quickly as possible in the unfortunate event of a breakdown. They'll even help you if you fill up with the wrong fuel, lose your car keys, or get a puncture.



Warrantv

When you buy your new ŠKODA through our authorised retailer network, it is automatically covered by a three year, 60,000 mile manufacturer's warranty.

There's no mileage limit on the warranty in the first two years and for additional peace of mind there's a 12 year body protection warranty.

You can even extend your warranty to four or five years, see the option page for prices and page 35 for further details.

Warranty cover from new					
First 2 years	First 3 years	4-5 years	Up to 12 years		
Unlimited mileage	3 years or 60,000 miles, whichever is sooner	Optional Extended Warranty	Body Protection Warranty		

Further information

You can find lots of additional information about owning a ŠKODA on our website at www.skoda.co.uk. Our retailers are always happy to help with any questions, backed up our dedicated Customer Service Centre. We look forward to hearing from you soon.

Call: 08457 745 745 Email: customerservices@skoda.co.uk Open 8.30am - 5.30pm

Technical glossary

ABS: the anti-lock braking system prevents the wheels from locking during heavy or emergency braking, enabling the vehicle to remain steerable. When braking, wheel speed sensors measure the road wheel speed and should one or more wheels start to lock the system reduces brake pressure to that wheel.

Elements of the ABS System :-

- Dual Rate Vacuum Brake Boosters: increases brake effort under emergency braking conditions.
- EBC: Electronic brake control. The engine brake torque control regulates the power supply by intervening with the engine management system.
- EBD (aka EBV): Electronic Brake Distribution automatically distributes different pressures to the front and rear brakes to stop the rear wheels from locking up under heavy braking. It also compensates for loaded and unloaded vehicles therefore doing away with the need for a Load Sensing Valve on the rear axle.

CAN Bus: the CAN Bus is an electronic data bus which links the various different electronic control systems in the car. It ensures ideal co-ordination between systems and reduces the amount of wiring needed in the car.

Fuel cut-out: should one or more of the airbags inflate after an accident, this system automatically cuts out the fuel supply, thus preventing subsequent leakage of the diesel or petrol.

Trip Computer: the trip computer not only features an impressive range of data displays, operating it is simplicity itself. A multifunction touch key enables you to call up all relevant data on the easy-to-read display. Features include external temperature, time, current fuel consumption, average fuel consumption, miles driven and average speed.

DPF: diesel particulate filter is part of the exhaust system responsible for cleaning the engine exhaust gases before they enter the atmosphere. The DPF catches soot particles emitted in the exhaust gas and it works in conjunction with the catalytic converter, which reduces the amount of harmful gases entering the atmosphere. The DPF must periodically be emptied of the soot particles, a process known as regeneration. This involves elevated exhaust system temperatures. A driving style is required during regeneration, where a constant vehicle speed above 37 mph must be maintained. This does not always suit customers who make frequent short journeys or experience stop/start driving or drive within innercity or urban areas.

CR: the completely new range of diesel engines are built on a system of Common-Rail fuel injection. The diesel engines have a highpressure common rail direct injection fuel system and four-valve technology. As a result, the new engines are much guieter, more refined in their operation and consume less fuel, compared to the Pump Duse engines and significantly reduce emissions.

ESC: electronic stability control is designed to stabilise the dynamic handling response of the vehicle by counteracting any tendency towards oversteer or understeer. The ESC constantly compares the actual movement of the vehicle with predetermined values and according to the situation ESC reacts by braking each wheel individually (according to direction of slip) and automatically adjusting the engine's output.

Elements of ESC system:-

• ASR: anti-slip regulation traction control ensures the Superb's stability when pulling away or accelerating. If the engine power or torque being transmitted to the drive wheels is too great, for example on a slippery road surface, engine torque is automatically reduced until optimum road holding returns, thus preventing wheelspin. A light indicates whether the ASR system is on. It can be manually switched off.

£108.80

- MSR: the engine torque control system recognises when the wheels are subject to too much slippage and regulates the power supply by intervening in the engine management system. This prevents wheelspin when, for example, changing down on a smooth or wet road surface. MSR is a constituent part of the ASR system.
- EDL: the electronic differential lock continually compares the rpm of the drive wheels, and if it identifies a difference between them which could lead to an individual wheel spinning, for example if the two wheels are on different types of surface or accelerating on wet leaves, the system brakes the wheel affected until uniform rpm of all drive wheels is restored.
- HBA: Hydraulic brake assistant increases the optimal build-up of brake power. It ensures complete use of the brake system potential, thus shortening the braking distance.
- HHC: Hill hold control allows for a safe hill start by holding the brake for a small amount of time, reducing the risk of unintentional reversing or roll back.

- TPM: Draws the driver's attention to any pressure loss in any of the tyres. Early warning can prevent damage from occurring as a result of an under inflated tyre or a defect that radically changes the cars behaviour and driveability.
- DSR: Driver Steering Recommendation – in a crisis situation it helps the driver stabilize a skid by making a slight intervention in the steering.
- ESBS: Electronic Stability Brake System – targeted interventions in the braking process improve the handling of a car as it brakes when passing round a bend and keeps it from veering.
- AFM: records and assesses all available data about the iourney to optimize the ESC system's reactions, which can thus be adapted to any driving style and the current vehicle payload.
- Xenon lights: the Xenon lights produce about 2.5 times the light of standard Halogen lights with 35% less energy consumption.

Extended Warranty

Exclusions and limitations

Wear and tear components will only be considered under the terms of the warranty for the first of six months or 6,500 miles, whichever is soonest. These include, but are not limited to brake linings and disc pads, clutch release bearings, clutch pressure plates and centre plates, tyres, wiper blades, seat and backrest covers, floor coverings, spark plugs, batteries for key fobs and alarms, light bulbs and shock absorbers.

Mechanical adjustments including but not limited to adjustments to doors, flaps, boot lids, bonnets and sunroof, brake adjustment, clutch adjustment, v belt adjustment, ignition adjustment, headlight adjustment, steering geometry adjustments and wheel balancing are excluded.

Damage (including but not limited to the following) is excluded:

- > Damage caused by your failure to take all reasonable steps to prevent mechanical damage from occurring.
- > Damage or defects caused by not having the vehicle serviced in accordance with the manufacturer's guidelines.
- > Damage or defects caused by improper use of the vehicle, neglect or use of the vehicle for motor sports activities. > Damage caused by an accident.
- > Damage to paintwork or chrome caused by external influences, such as climatic, chemical or industrial pollution. > Damage resulting from the use of non-original replacement parts.

Routine maintenance and servicing is not covered by the warranty. Incidental or consequential costs such as hotel charges, car hire, loss of personal effects or income are not recoverable under the terms of the warranty.

Calculating your tax liability

To find out how much tax you will pay, simply take the P11D value, then multiply this figure by the BiK percentage. Then simply multiply this figure by 20% or 40% depending on the level of income tax that you pay.

Please note if your employer provides you with free fuel, this is treated as an additional taxable benefit.

For more information on company car taxation please visit the HM revenue and customs website www.hmrc.gov.uk

BiK calculation example- Superb S GreenLine II Hatch 1.6 TDI CR 105PS DPF

Company Car BiK tax based on CO ₂ emission level Taxable BiK (for 2013/14 tax year): 17% of £19,200.00 Annual company car tax (2013/14)	17% £3,264.00
P11D value	£19,200.00

40% income Tax: £1,305.60 divide by 12 months

20% Income Tax: 20% of £3,264.00 40% income Tax: 40% of £3,264.00	£652.80 £1,305.60
Monthly company car tax (2013/14)	
20% Income Tax: £652.80 divide by 12 months	£54.40

34

Service Intervals

When you order your Superb, you can choose whether your car is on a fixed or a flexible service regime. Your retailer will help you decide which regime suits how your car will be driven, enabling your car to stay in the best possible shape.

Fixed regime: Service every 10,000 miles or one year (whichever comes first). This is recommended if the vehicle is likely to be used in the following way:


- > Driven fewer than 10,000 miles per annum **and/or**
- > Mainly short journeys, drive mostly in towns or cities **and/or**
- > High vehicle loading/towing and frequent hill climbs **and/or**
- > Heavy accelerating and braking, using high revs

Flexible regime: Sensors in the engine detect when a service is needed. You will be informed of this by a service light which will show at any point between 9,000 and 20,000 miles, up to 24 months (whichever comes first).

The flexible service regime is recommended for vehicles with a daily mileage of more than 25 miles where the vehicle is driven regularly and mainly at a constant speed with minimum vehicle and engine loading, minimal towing and driven in an economical manner.

Motability

People in receipt of the Higher Mobility Component of the Disability Living Allowance receive special help from ŠKODA. Preferential prices on low cost Contract Hire are available through your local approved Motability retailer. For full details, contact your retailer.



The information in this brochure referring to specification, design, equipment, material and external appearance relates to the time at which this brochure was printed. Whilst every effort is made to ensure its accuracy, the information in this brochure is not binding and is subject to alteration. Some illustrations in this brochure depict left hand drive models, with both standard and optional equipment shown. Please confirm exact specifications, prices and colour availability with your ŠKODA retailer who will be notified of any specification changes as they occur. Edition: UK 04/13 Information: 08457745745745

Welcome to your ŠKODA retailer

Internet: www.skoda.co.uk E-mail: customerservices@skoda.co.uk