

2010 Car & Truck Guide















INTRODUCTION	
Welcome Letter	3
GM Awards	4, 5
Fleet and Commercial Personnel	6, 7
gmfleet.com	8
Business Central	9
Business Choice	10
GM Fleet Service and Parts	11
GMAC Commercial Services	12
Fleet Account Numbers	13
Warranty and Other Programs	14, 15
GM Technology	16, 17
Alternative Fuels	18, 19
Mobility Reimbursement	20, 21
OnStar®	22, 23
XM® Radio	24
Vehicle Segmentation	25
Model Designations	26, 27
Fuel Economy	28, 29
GM North American Assembly Plants	30
COMPACT CAR	
Chevrolet Aveo/Aveo5	31
Chevrolet Cobalt	32
Pontiac G3	33
Pontiac G5	34
Pontiac Vibe	35
Saturn ASTRA	36
MIDSIZE/LARGE CAR	
Buick LaCrosse new	37, 38
Chevrolet Impala	39, 40
Chevrolet Malibu	41
Pontiac G6	42
Pontiac G8	43
Saturn AURA	44
LUXURY CAR	
Buick Lucerne	45
Cadillac CTS new	46, 47
Cadillac DTS	48
Cadillac STS	49
Saab 9-3	50
Saab 9-5 Information available later	51
	J1

SPORT CAR	
Chevrolet Camaro new	52, 53
Chevrolet Corvette	54
Pontiac Solstice	55
Saturn SKY	56
SPORT UTILITY/CROSSOVER	
Buick Enclave	57
Cadillac Escalade/ESV	58
Cadillac SRX new	59, 60
Chevrolet Equinox new	61, 62
Chevrolet HHR	63
Chevrolet Tahoe/Suburban	64
Chevrolet Traverse	65
GMC Acadia	66
GMC Terrain new	67, 68
GMC Yukon/Yukon XL/Denali	69
HUMMER H2 SUV/SUT	70
HUMMER H3 SUV	71
Saturn OUTLOOK	72
Saturn VUE	73
HYBRID	
Cadillac Escalade Hybrid	74
Chevrolet Malibu Hybrid	75
Chevrolet Silverado Hybrid	76
Chevrolet Tahoe Hybrid	77
GMC Sierra Hybrid	78
GMC Yukon Hybrid	79
MIDSIZE PICKUP	
Chevrolet Colorado	80
GMC Canyon	8
HUMMER H3T	82
FULL-SIZE PICKUP	
Cadillac Escalade EXT	83
Chevrolet Avalanche	84
Chevrolet Silverado 1500	85
Chevrolet Silverado 2500HD/3500HD	86
GMC Sierra 1500	87
GMC Sierra 2500HD/3500HD	88
GMC Sierra Denali	89

CHASSIS CAB	
Chevrolet Colorado	90
Chevrolet Colorado Astro/Mid Box	9
Chevrolet Silverado 3500HD	92
GMC Canyon	93
GMC Canyon Astro/Mid Box	94
GMC Sierra 3500HD	95
PASSENGER VAN	
Chevrolet Express	96
GMC Savana	97
CARGO/CUTAWAY VAN	
Chevrolet Express Cargo	98
GMC Savana Cargo	99
Chevrolet Express Cutaway	100
Chevrolet Express 4500 Cutaway	10
GMC Savana Cutaway	102
GMC Savana 4500 Cutaway	100
MEDIUM DUTY	
Chevrolet W-Series	104
GMC W-Series	105
SPECIALTY VEHICLES	
Cadillac DTS Professional Vehicles	106, 107
Chevrolet Impala Police Package	108
Chevrolet Impala Undercover Police Package	109
Chevrolet Tahoe Police Package	110
Chevrolet Tahoe Special Services	111
Chevrolet Express Transport	112
Silverado/Sierra 3500HD Chassis Cab	113
MOBILITY	
Chevrolet Express Mobility	114
GMC Savana Mobility	115
Trademark and Disclaimer Information	116

WELCOME

IT ALL ADDS UP

Every fleet buyer strives to manage fuel costs and lower expenses. The environmental impact of your fleet is also an important concern. With more than 60 car and truck models to choose from, GM will work with you to find the right vehicle to meet your needs and your budget. With so many capable vehicles and support services, the advantages of working with GM Fleet and Commercial really do add up.

GM'S BROAD VEHICLE LINEUP goes from Chevrolet Aveo to Cadillac DTS in passenger vehicles; small to large SUVs; the top-selling lineup of full-size pickups; hardworking vans, chassis cabs and cutaways. GM offers a range that can't be matched by any other manufacturer. And that means one-stop shopping for all your vehicle needs.

HYBRID VEHICLES are an important part of this year's Guide. The Chevrolet Malibu, (very limited availability) is offered with the available GM Hybrid System. The Tahoe, Yukon, Escalade, Silverado and Sierra Hybrids use a 2-mode full hybrid system (limited availability).

COST SAVINGS for our commercial customer come in the form of specialized programs like OnStar's^{®2} Business Vehicle Manager to help manage your fleet; and longer service intervals through GM's Oil Life Monitoring System that tells your drivers when to change the vehicle's oil. This is all a part of the General Motors total value proposition for our fleet customers.

TECHNOLOGY on the vehicle and in our operations provides safe vehicles with advancements in air bags and StabiliTrak; greater fuel efficiency through passenger car and truck hybrid engines and Active Fuel Management™; FlexFuel vehicles that can run on E85 (a blend of 85% ethanol and 15% gasoline); and on the Internet with <u>www.gmfleet.com</u> and the Online Order Guide providing a wealth of information.

PROFESSIONALS within General Motors and its dealerships are able to meet all of your business transportation needs. The many members of GM Fleet and Commercial are listed on the following pages, but it's important to know the depth of our professional staffs:

- Fleet Account Executives work with our larger fleet accounts and are always ready to answer your questions
- GM Fleet Service Contact Group personnel are dedicated to resolving all vehicle service issues quickly and efficiently
- Fleet Action Center staff offer managers of smaller fleets reliable information and answers
- Thousands of GM Dealerships across the country are staffed by salespeople and service technicians ready to assist you with your vehicle purchase, financing and service

All of these groups work together to support your vehicle sales and service needs.

Every member of the GM team appreciates your business and we will go out of our way every day of 2010 – and beyond – to exceed your expectations and continue to earn your loyalty. Thank you for choosing GM.









Many of our fleet vehicles have been honored with awards, including these eight. To see how it all adds up visit gmfleet.com.









- · Automotive Fleet's Truck of the Year
- Vincentric's Best Fleet Value in America (Full Size Pickup: Silverado 1500 Work Truck Reg Cab 2WD)*
- Vincentric's Best Fleet Value in America (Heavy Duty 3/4 Ton Pickup: Silverado 2500HD Work Truck Reg Cab 2WD)*
- · Vincentric's Best Fleet Value in America (Heavy Duty 1 Ton Pickup: Silverado 3500HD Work Truck Reg Cab 2WD SRW)*
- A Consumers Digest "Best Buy" (2009 Silverado 1500)



CHEVY MALIBU

- Automotive Fleet's Car of the Year
- A Consumers Digest "Best Buy" (2009 Malibu)



CHEVY TRAVERSE



- Vincentric's Best Fleet Value in America (Large Crossover: Traverse LS FWD)*
- A Consumers Digest "Best Buy" (2009 Traverse)
- Insurance Institute for Highway Safety "Top Safety Pick"



CHEVY EXPRESS

• Vincentric's Best Fleet Value in America (Full Size Cargo Van: Express Cargo 1500 GL)*



GMC | GMC SIERRA

- Vincentric's Best Fleet Value in America (Full Size Pickup: Sierra 1500 Work Truck Reg Cab 2WD)*
- Vincentric's Best Fleet Value in America (Heavy Duty 3/4 Ton Pickup: Sierra 2500HD Work Truck Reg Cab 2WD)*
- Vincentric's Best Fleet Value in America (Heavy Duty 1 Ton Pickup: Sierra 3500HD Work Truck Reg Cab 2WD SRW)*



| BUICK LACROSSE

 2009 J.D. Power and Associates Vehicle Dependability Study[†] recognizes Buick LaCrosse as the "Most Dependable Midsize Car"



| BUICK ENCLAVE

- Vincentric's Best Fleet Value in America (Premier Crossover: Enclave CX FWD)*
- Insurance Institute for Highway Safety "Top Safety Pick"



(CADILLAC CTS



- Car and Driver 10Best for 2009
- Kiplinger "Best in Class for 2009" (Sedan \$30,000 - \$45,000: CTS AWD with Direct Injection)







^{*} Vincentric awards based on 2009 model level analysis.

[†]The Buick LaCrosse received the highest numerical score among midsize cars in the proprietary J.D. Power and Associates 2009 Vehicle Dependability Study 5th Study based on 46,313 consumer responses measuring problems consumers experienced in the past 12 months with three-year old vehicles (2006 model-year cars and trucks). Proprietary study results are based on experiences and perceptions of consumers surveyed October – December 2008. Your experiences may vary. Visit idpower.com.

FLEET AND COMMERCIAL

General Motors Corporation MC 482-A20-B76 100 Renaissance Center Detroit, MI 48265-1000 1-800-FLEETOP (1-800-353-3867)

EXECUTIVE STAFF

Jim Campbell General Manager 313-667-8805 MC 482-A20-B98

Helene Economou

Administrative Assistant 313-667-9430 MC 482-A20-B98

William D. Gibson

Director – Fleet & Commercial Sales 313-655-1407 MC 482-A19-C98

Julie Gruber

Director – Finance/Admin. 313-667-3146 MC 482-A20-B98

David M. Kanous

Director – Fleet Service and Customer Support/Forecasting 313-667-8917 MC 482-A20-B98

Mark E. Mathews

Director – Used Vehicle Activities and Rental Sales 313-665-1599 MC 482-A19-B36

Brian E. Bowden

Director – Commercial Dealer Operations 313-665-0123 MC 482-A20-B98

Mark Karney

Marketing Director 313-665-1430 MC 482-A20-B98

Joyce Mattman

Product Director 313-667-8695 MC 482-A20-B98

EASTERN REGION

Regional Office 1 Pepsi Way P.O. Box 8500 Somers, NY 10589-8500 Fax: 914-244-4644

Gary Perry

Regional Fleet & Commercial Manager 914-244-6066

Cynthia Morra-Miele

Administrative Assistant 914-244-6030

Robert Paxton

Regional Commercial Manager 914-244-6068

Sharon K. Bradley

Commercial Sales Manager Pittsburgh, Upstate NY-West 800-321-0164 x 8362

Kevin Brewer

Commercial Sales Manager CT, VT, Upstate NY-East 800-321-0164 x 8866

Jim Emmi

Commercial Sales Manager East PA, South NJ, DE, MD, Washington DC, North VA 800-321-0164 x 8869

Kevin Frasz

Commercial Sales Manager NC, E-SC, VA 704-651-9390 (cell)

Rav Nowowiecki

Commercial Sales Manager GA, S-AL, W-SC 404-217-0331 (cell)

Ted Pfister

Commercial Sales Manager FL, Puerto Rico 407-319-4621 (cell)

Brad Rose

Commercial Sales Manager New England 800-321-0164 x 8874 **Amos Zain**

Commercial Sales Manager TN, N-AL, KY, WV 615-347-2735 (cell)

Matt Benjamin

Fleet Account Executive – Sales AL, TN, KY 615-426-7083 (cell)

Dana Brodbeck

Fleet Account Executive – Service FL, NC, Puerto Rico, SC 239-272-5752 (cell)

Elliott Eichenholz

Fleet Account Executive – Sales New England 800-321-0164 x 6869

Steven English

Fleet Account Executive – Sales E-NC, VA, WV 919-761-9065 919-280-6136 (cell)

Jav Ferraro

Fleet Account Executive – Sales Philadelphia 800-321-0164 x 8870

John Freking

Fleet Account Executive – Sales CT, VT, West MA, East NY 678-240-9873 404-210-0378 (cell)

Mark Harris

Fleet Account Executive – Sales CT, Upstate NY-East 800-321-0164 x 6190

Lorraine Heinicke

Fleet Account Executive — Service DC, DE, MD, NJ, NY, PA, VA, W. VA 800-321-0164 x 6194

Julian Knox

Fleet Account Executive – Sales GA, AL 404-217-9786 (cell) Mark Leddy

Fleet Account Executive – Sales New York 800-321-0164 x 6191

Jim Mellon

Fleet Account Executive – Municipal FL, NC, SC, VA, PR, US Virgin Islands 407-656-7265 407-375-4801 (cell)

Bob Staub

Gov't. Fleet Account Executive PA, DE, MD, VA, WV, NJ, DC 800-321-0164 x 6884

Ron Teasley

Fleet Account Executive – Sales Washington/Baltimore 800-321-0164 x 6897

Jeff Tomlin

Fleet Account Executive – Sales Pittsburgh, Upstate NY-West 800-321-0164 x 6907

Jim Thompson

Fleet Account Executive – Sales Florida 239-206-7005

Tim Thompson

Fleet Account Executive – Sales S. New Jersey & Delaware 800-321-0164 x 6192

Billy Regar

Sales Support Manager – Police/Municipal FL 386-295-5637 (cell)

Robert Mick

Regional Commercial Trainer – South RMick@gpworldwide.com

Vince Pilato

Regional Comercial Trainer – North VPilato@gpworldwide.com

NORTH CENTRAL REGION

Regional Office 387 Shuman Blvd. – 300 E. Naperville, IL 60563 Fax: 630-961-6371

Roy Pikus

Regional Fleet & Commercial Manager 630-961-6425

Teresa Crothers

Regional Coordinator 630-961-6365

Jerry Leanderson

Regional Commercial Manager 630-961-6868

Michael Boldt

Commercial Sales Manager Chicago & East WI 630-531-7373

Rich Kruzel

Commercial Sales Manager IN & Central IL 574-231-1634

Rob Stewart

Commercial Sales Manager Iowa, MN, NC, W-WI 952-435-3386

Mike Wilson

Commercial Sales Manager Ohio 330-637-0965

Doug Dittrich

Fleet Account Executive – Sales Chicago/Northern IN 630-961-6833

Sharon Dudley-Parham

Fleet Account Executive – Sales N. IL/Wisconsin 630-961-6307

Rich Gunther

Fleet Account Executive – Municipal IL, IA, MN, ND, SD, WI 262-794-0466

Jeff Haag

Fleet Account Executive – Sales IA & MN 952-831-6958

Mike Lambregtse

Fleet Account Executive – Sales Michigan 248-375-5256

Phillip Mailey

Fleet Account Executive – Sales Kansas City 913-491-4877

Rich Moore

Fleet Account Executive — Service IL, IA, MN, ND, SD, WI 630-551-0670

Eric Raich

Fleet Account Executive – Sales North/Central Ohio 216-337-0219

Larry Speicher

Fleet Account Executive – Municipal MI, OH, IN 630-778-4941

L.V. Turner

Fleet Account Executive – Sales IN, Central IL & Cincinnati 317-745-5492

Larry Hauglie

Commercial Trainer – West 800-248-0765 x 8526

Brian Speidel

Commercial Trainer – East 800-248-0765 x8477

WEST REGION

Regional Office 515 Marin St., Suite 101 Thousand Oaks, CA 91360 Fax: 805-373-8432

Bill Palace

Regional Fleet & Commercial Manager 805-373-9654

Kim Mellon-Smith

Administrative Assistant 805-373-9635

Mark Franczek

Regional Commercial Sales 805-373-9625

Paul Dunbar

Commercial Sales Manager Northwest 800-248-5507 Mail Box 58535

David Koziol

Commercial Sales Manager Memphis 800-211-3611 x 6307

Rick Maybury

Commercial Sales Manager Dallas W 800-211-3611 x 8345

Ron Mealman

Commercial Sales Manager St. Louis 800-211-3611 x 8343

Joseph Milton

Commercial Sales Manager So. Cal. 800-248-5507 Mail Box 58853

Rich Patterson

Commercial Sales Manager AZ 800-248-5507 Mail Box 58536

Robert Shanklin

Commercial Sales Manager Northern CA, Pacific NW 800-248-5507, Mail Box 58539

Susan Smithson

Commercial Sales Manager WY, MT, CO, UT, East ID 800-248-5508, Mail Box 58537

Dee J. Walls

Commercial Sales Manager Houston 800-211-3611 x 8020

Dan Wong

Commercial Sales Manager Dallas E 800-211-3611 x 8341

Ernie Albers

Fleet Account Executive – Sales Houston 713-253-8129

Max Bell

Fleet Account Executive – Sales So. Cal., Phoenix 800-248-5507. Mail Box 58542

Scott Bruske

Fleet Account Executive – Service AZ, CO, HI, NM, S. CA, S. NV 800-248-5507, Mail Box 58541

Mark Cummings

Fleet Account Executive – Sales Pacific NW 800-248-5507, Mail Box 35439

Charles Harkless

Fleet Account Executive – Sales Houston 713-705-4257

Kelley Hayes

Fleet Account Executive – Service TX, OK, KS, NE (Omaha) 972-841-3775

Chuck Husby

Fleet Account Executive – Sales Dallas 972-443-2916

Sarah Jensen

Fleet Account Executive – Sales Dallas 972-443-2919

Dwight Leski

Fleet Account Executive – Sales Denver 800-248-5507 Mail Box 35421

Paul Ryan

Fleet Account Executive – Govt. Sales & Alt. Fuels Northern CA, Pacific NW 800-248-5507, Mail Box 58702

Jack Smith

Fleet Account Executive – Govt. Sales & Alt. Fuels 800-248-5507, Mail Box 35488

Clay Okabayashi

Fleet Account Executive – Sales 800-248-5507, Mail Box 58820

Jerry Meyer

Fleet Account Executive – Municipal 972-443-2918

Bill Hajduk

Police Vehicle Sales 214-616-8166

Chris Cranston

Regional Commercial Trainer – West CCranston@gpworldwide.com

Lvnda Croft

Regional Commercial Trainer – East LCroft@gpworldwide.com

GMFLEET.COM INTRODUCTION

MEET YOUR NEW BUSINESS PARTNER

To get started, visit www.gmfleet.com.

Small Business

We're here to help you make the best business decisions without wasting time or resources.

- Search our comprehensive Vehicle Showroom
- Find current offers
- Locate a dealer and learn what our dedicated Business Central dealers can do for you

Fleet

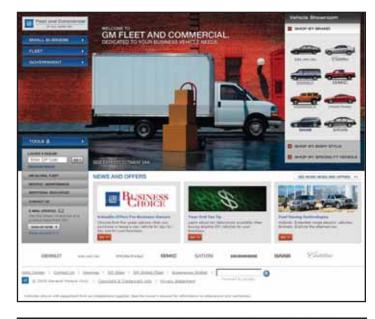
Simplify your vehicle management decisions throughout the year.

- Streamline your fleet vehicle research with the Vehicle Showroom and Online Order Guide
- Get details on GM's industry-leading vehicle technologies like StabiliTrak® and OnStar®2
- Find a Fleet Account Executive (FAE) to assist you with purchasing and management
- · Access fleet ordering, service, and warranty tools

Government

Get specific information and tools to meet the needs of federal, state and municipal government fleets.

- Research police, alternative fuel, and commercial application vehicles
- Find a Municipal FAE to help you through the bid process
- Locate GSA catalogs, GSA Auto Choice, and vehicle standards





Visit www.gmfleet.com

TAKE YOUR BUSINESS TO THE NEXT LEVEL

Visit Our Comprehensive Vehicle Showroom

More than 60 car and truck models make up GM's broad lineup. Find the models that best meet your business needs with the Vehicle Showroom, which includes standard and optional equipment, detailed specs, photo galleries and more.

Use Our Tools to Make Ordering Easier

Access ordering, maintenance and account tools – resources that can help take your business to the next level.

- Fleet Order Status
- Product Availability
- Online Order Guide and more

Bookmark Our Service and Maintenance Area

We offer a wide variety of helpful service and warranty tools to help keep your fleet on the road.

- Service Bulletins and Manuals
- Vehicle Warranty Information
- Fleet Service Programs
- Service and Technical Training

DEALERS DEDICATED TO YOUR BUSINESS

Chevrolet and GMC Business Central dealers across the country feature knowledgeable, professionally trained staff committed to helping businesses like yours identify the vehicles you need to operate your business effectively and efficiently. The right vehicles to get the job done, equipped the way you need them!

At a Business Central dealer, you'll find a wide selection of vehicles designed to tackle even the most demanding job. They stock work-ready vehicles, on-hand and ready to be delivered to you to keep your business moving. But if you're not certain a particular truck or van is right for your business, many Business Central dealers maintain a supply of demonstration vehicles for you to tryout. And if you require a vehicle with special upfits or equipment, your Business Central dealer works closely with specialty vehicle manufacturers to locate what you need.

Your time is valuable — when one of your vehicles needs maintenance, you're not able to take care of your customers. Business Central dealers understand this and have service facilities geared to keeping your vehicles on the road and operating at peak efficiency. They have equipment and expertise to conduct routine maintenance and make necessary repairs to keep you on the road and contributing to your bottom line.

Let a Business Central dealer be your one-stop vehicle shopping resource – where all of your business vehicle needs can be found in one place. Many Business Central dealers will even send a salesperson to you to help you get the vehicles you need. You'll save time, get the right vehicle and the service you need without running all over town.

Chevrolet and GMC Business Central Dealers:

- Committed to businesses like yours
- · Dedicated, knowledgeable, trained staff
- · Commercially-oriented demonstrator vehicles
- Inventory of work-ready commercial trucks and vans available for quick delivery
- Access to Special Vehicle Manufacturers to help you get special upfits and equipment you need to get work done
- Service facilities staffed and equipped to cater to business customers





For full information and the location of Chevrolet and GMC Business Central dealers, visit our websites:

chevybusinesscentral.com amcbusinesscentral.com







GM Business Choice is a valuable offer designed specifically for business owners who use vehicles in the day-to-day operation of their business and not solely for transportation purposes.

This offer is available with eligible Chevrolet and GMC vehicles and provides a variety of upfit or card option choices.



The GM Business Choice Program runs from October 1, 2008 through September 30, 2009. You must purchase or lease your vehicle during the program period.

2009 GM BUSINESS CHOICE PROGRAM REQUIREMENTS

The 2009 GM Business Choice program runs from October 1, 2008 through September 30, 2009. To qualify for the GM Business Choice program, your vehicles must be part of the day-to-day operations of your business and not solely for transportation purposes. You must provide proof of your business. Visit gmbusinesschoice.com or see your Chevrolet or GMC dealer for complete program details. This program may not be compatible with other offers or incentive programs. Consult with your Chevrolet or GMC dealer for program compatibility and other restrictions. For complete program requirements, consult your Chevrolet or GMC dealer or gmbusinesschoice.com.

- 1 Depending on package chosen from Chevrolet or GMC Accessories or Adrian Steel®. Please refer to the vehicle eligibility chart at gmbusinesschoice.com or see dealer for details.
- 2 Visit <u>gmbusinesschoice.com</u> for a complete list of eligible upfit equipment. General Motors reserves the right, via Program Headquarters, to make final decisions regarding eligibility of equipment.

- 3 The entire gift card may be used for future purchases only. No cash back is given on any unused amount. Lowe's and the Gable Mansard Design are registered trademarks of LF, LLC.
- 4 The 2009 GM Business Choice program runs from October 1, 2008 through September 30, 2009. Only GM Business Card World MasterCard® applicants not meeting credit requirements will receive a GM Business Choice MasterCard® Stored Value Card. Earnings may only be earned on transaction amounts up to a Cardmember's available credit line. Please see the GM Business Card World MasterCard® Program Rules that are applicable to your account. Earnings are administered by Chase. GM World MasterCard® for Business Cards are issued by Chase Bank USA, N.A. and may be serviced by its affiliates. Some services may be provided by MasterCard® or other providers. Certain restrictions and limitations may apply. Complete details will be provided upon establishing an account. MasterCard® is a registered trademark of MasterCard International.

100,000

Parts

GM FLEET SERVICE — VALUE FOR YOU!

Best Coverage in America

- 100,000-mile/5-year Powertrain Limited Warranty, Roadside Assistance and Courtesy Transportation
 - See pages 14-15 of this book for exclusions and limitations
- Transferable to subsequent owner
- \$0 Deductible

Fleet Focused Solutions

- Dedicated Fleet Sales, Service and Parts organization
- · Experienced in assisting fleets with maximizing vehicle uptime and driver convenience
- Operating expense consultation
- Fleet Action Center 1-800-FleetOp (1-800-353-3867)

Maintenance Savings Technology

- · Oil Life Monitoring System (available on most models)
- Simplified maintenance
- Tire Pressure Monitoring System (available on select models)
- OnStar^{®2} Business Vehicle Manager (available on OnStar-equipped models)

GM Tools and Equipment

- Service Tools and Equipment
- Fleets may purchase tools and equipment available through GM's authorized source
- Visit www.servicesolutions.spx.com or call 1-866-621-2128

World Class Training

- Instructor-led classroom sessions provide hands-on technical training
- Visit www.gmtraining.com or www.acdelcotechconnect.com

Diagnostics (SI 2000)

- Valuable service information and complete vehicle repairs
- TechLink Bulletins, Service Manuals. Service Bulletins and Information
- Electronic Tech II Updates

EcoSmart Driving

- Free, innovative online training to help you
- · Taking good care of your vehicle will help take good care of the environment...and your company's bottom line
- Objectives are simple:
 - Reduce carbon footprint
 - Improve fleet company savings
- . It's all possible if we work together
- Visit www.qmfleet.com/ecosmart

- · Web based technical training

Service Reference and

- necessary to successfully diagnose
- Multiple Diagnostic Interface (MDI)
- Visit www.qmfleet.com



■ TRAINING



- Raise environmental awareness

Coodwrench

- Over 6,400 GM Goodwrench locations nationwide the industry's largest OEM automotive service provider
- Goodwrench Multi-Point Vehicle Inspection
- · Advanced diagnostic equipment and a link to GM engineers that supply daily service information

UNMATCHED GM DEALER NETWORK

- GM-trained and ASE-certified technicians with over 2 million hours of training annually
- Genuine GM Parts, manufactured to meet the exact specifications of your GM vehicle
- One-stop shopping for all your service needs
- Go to www.goodwrench.com for a location near you

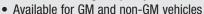
FOR FLEETS WITH IN-HOUSE MAINTENANCE AND REPAIR FACILITIES, GM HAS QUALITY PARTS FOR YOUR GM AND NON-GM VEHICLES

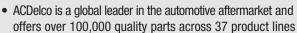
GM Parts

- · High quality GM Parts designed, manufactured, and tested to help keep your GM vehicle running at peak performance
- Your GM Goodwrench dealer has access to a full line of genuine GM Parts — Maintenance/Repair, Collision, Powertrain, and GM Accessories

ACDelco Parts

• Meet GM's stringent quality standards





ACDelco Key Fleet Program

Offers fleets technical and related benefits to help increase efficiency and reduce downtime

- Product training and service seminars at no charge
- · Technical assistance hotline
- · Discounts on SPX tools, equipment, service and training manuals
- Visit: www.acdelcotechconnect.com


Fleet Parts Purchase Program (FPPP)

ACDelco program for fleets with multiple repair facilities

- Consolidated billing
- · Standardized fleet pricing
- Product training and service seminars at no charge
- Local delivery from ACDelco Warehouse Distributors
- Visit: www.acdelcotechconnect.com

WIP (WISE Internet Parts)

Online parts/ordering link to local **ACDelco Warehouse Distributors**



- Order history and saved order sheets
- · Labor, tech specs, and other optimal modules available soon
- For additional information, call 1-800-825-5886, option 3



ACDelco



The GMAC Commercial Services Group, located in Dallas, Texas, serves business accounts for the entire United States. We have the knowledge and special programs to fit most business transactions that you, as a business customer, depend on to meet your day-to-day requirements. Please contact your local General Motors dealer to inquire about the various plans and programs we offer.

GMAC Commercial SmartLease

(Closed-End Lease Plan) — SmartLease is an affordable way for qualified commercial customers to obtain the new vehicles they need. Terms can be up to 48 months and the residuals can be enhanced for special incentives. With SmartLease, customers pay for the portion of the vehicle they expect to use during the lease term, plus a rental charge, taxes and fees. As a result, SmartLease offers a number of distinct advantages over traditional financing, including potentially lower monthly payments, no resale or trade-in worries, and possible tax benefits. This option also allows customers to lease vehicles with certain specialized upfits. Contact your local GM dealership for additional information.

GMAC ComTRAC Lease

(Open-End Lease Plan) — ComTRAC Lease is an open-end lease plan designed as an alternative to our closed-end Commercial SmartLease, ComTRAC Lease allows customers to take advantage of leasing benefits without the typical security deposit, mileage restrictions and wear-and-tear issues associated with a closed-end lease. In addition, most specialized equipment (upfits) can be financed in the ComTRAC Lease program. Think of ComTRAC as leasing to own; the customer is responsible for the residual value. ComTRAC Lease is available to qualified commercial customers who use their vehicles more than 50% of the time for business purposes. With terms up to 60 months and residuals possibly as low as 0%, the plan is flexible. GMAC owns the vehicle during the lease term, which could give customers potential tax and accounting benefits. If there is a residual balance due to GMAC at the end of the lease term, the customer can purchase the vehicle, trade the vehicle, or sell the vehicle by paying GMAC the residual value plus any unpaid payments and charges. Also, the customer can return the vehicle to GMAC for remarketing for a fee of \$250 for light duty vehicles.

If the net sale proceeds are less than the residual value plus unpaid payments and charges, the customer is responsible for the difference. Contact your local GM dealership for additional information.

GMAC Municipal Lease-Purchase Plan

The Municipal Lease is a retail financing program for use by eligible municipalities or political subdivisions for their essential-use vehicles at favorable tax-exempt interest rates. Essential-use vehicles are those vehicles required for the proper functioning of the municipality. Specifically, this plan is designed for municipalities that intend to own their vehicles. The agreement offered to the municipality is highly specialized and includes requisite clauses that allow municipalities to enter into this type of transaction. Eligible vehicles include any new or used passenger car or light-duty truck up to one model-year old acquired from a dealership with a GM franchise. Upfitted vehicles are also eligible. Municipalities may choose monthly, quarterly, semiannual, or annual payment options. Contact your local GM dealership for additional information.

GMAC Commercial Line of Credit

The Commercial Line of Credit is designed for commercial applications of financing or leasing and is a quick and convenient way for companies to build their commercial fleets. It is flexible enough to meet the individual needs of almost any business. GMAC's Commercial Line of Credit can provide businesses with an additional source of capital designed specifically for the purchase or lease of commercial vehicles. By using the Commercial Line of Credit, the bank credit lines can be preserved for other business needs. Our

goal is to provide quick, easy and flexible service. Once the Credit Line is established with GMAC, a business can build its commercial fleet quickly and easily. Credit Lines remain in effect for a full year. Talk to your local GM dealership about a Line of Credit now in order to make the buying process more efficient. GMAC's Commercial Line of Credit can be a great tool for your business. A Credit Line can be established at your local GM dealership.

GMAC Third Party Guaranty

The Third Party Guaranty program is an exceptional selling point for some customers who require a Co-Applicant. The program offers a method to keep the Co-Applicant's name off the title (e.g., for insurance purposes) by executing a Third Party Guaranty form. The Third Party Guarantor is not an owner of the vehicle and is not named on the contract or title. The Third Party Guarantor is only responsible should the owner default. The Third Party Guaranty provides an alternative for some customers in an effort to meet a wider variety of customer needs.

For more information on our plans and products, please visit our website at www.gmacfs.com and click on GMAC Automotive Financing under Business Customers.



GM FLEET ACCOUNT NUMBERS (FANS)

A Qualified Fleet User is defined as any company which has purchased and registered or leased five (5) or more new cars and/or trucks (any combination of manufacturers) solely for use in its operation during the current or preceding calendar year or model year, or preceding twelve (12) month period, or that owns or leases fifteen (15) or more cars and trucks. Supporting documentation must be retained by the dealer and made available to GM upon request.

Fleet Account Numbers are assigned to qualified fleet companies upon application to General Motors through the GM Fleet Account Number System (GMFANS) in GlobalConnect. All marketing divisions of General Motors utilize a Common FAN for Ordering & Delivery of vehicles. Qualified Fleet customers may be eligible for fleet incentives, fleet programs and/or other incentives in conjunction with the purchase or lease of new cars and trucks.

Fleet users and/or GM dealers who do not comply with the Fleet Program requirements may have their Fleet Account Number terminated and may be charged back incentives or allowances. See the GMFANS website for retention rules and other stipulations.

FLEET ENROLLMENT APPLICATION PROCESSING

Fleet Account Numbers are assigned to qualified fleet companies upon application to General Motors through the GM Fleet Account Number System (GMFANS) in GlobalConnect. Each enrollment screen is reviewed prior to issuing new Fleet Account Numbers. Dealers will be notified of the results of this review via electronic mail. If the dealer or the fleet customer needs further clarification concerning a Fleet Account Number, a call should be placed to the Fleet Action Center at 1-800-FLEETOP (1-800-353-3867).

GENERAL MOTORS DUAL FLEET ACCOUNT NUMBER PROCESS

To process orders and deliveries for passenger cars and trucks for Fleet Leasing and Fleet Management Companies, General Motors requires the use of two (2) Fleet Account Numbers. Orders of this type should be entered in the Order Workbench system using the order type "FLS – Fleet Leasing Company". Deliveries of these types of sales should be reported through the Order Workbench, Deliver Vehicle tab using the delivery type "014 – Fleet Leasing Company". The Primary FAN to be entered is that of the Fleet Management or Fleet Leasing Company (lessor). The Lessee /End User FAN is that of the ultimate user/customer. This procedure allows both the dealers and GM to accurately track orders and deliveries for its fleet customers.

CHEVROLET, BUICK, GMC, HUMMER, PONTIAC AND SATURN PASSENGER CARS AND LIGHT DUTY TRUCKS

2010 Chevrolet, Buick, GMC, HUMMER, Pontiac and Saturn owners are covered by a New Vehicle Limited Warranty and services that include the following:

Bumper-To-Bumper Coverage

- The 3-year/36,000-mile (whichever comes first) limited warranty covers repairs for all Chevrolet, GMC, Pontiac and Saturn vehicles, including labor and parts, to correct any defect in materials or workmanship occurring during the warranty period¹
- A 4-year/50,000-mile (whichever comes first) limited warranty covers repairs for HUMMER and Buick vehicles, including labor and parts, to correct any defect in materials or workmanship occurring during the warranty period¹
- The 6.6L Duramax Diesel engine is covered for 5 years or 100,000 miles, whichever comes first¹
- Hybrid vehicles have separate component specific coverage¹

Courtesy Transportation

- If your vehicle requires warranty repairs during the 5-year/100,000-mile coverage period, alternate transportation and/or reimbursement of certain transportation expenses are available under the Courtesy Transportation Program². Several transportation options are available
- Courtesy Transportation is not part of or included in the coverage provided by the New Vehicle Limited Warranty.
 It excludes vehicles in daily and long-term rental service.
 General Motors and General Motors of Canada Limited reserve the right to make any changes or discontinue the Courtesy Transportation program at any time without notification

Roadside Assistance

 GM is proud to offer the response, security, and convenience of GM's 24-hour Roadside Assistance Program for a period of 5 years or 100,000 miles, whichever comes first. Consult your dealer or refer to the Owner Manual for details³

THE BEST COVERAGE IN AMERICA

100,000 MILE

5-YEAR TRANSFERABLE POWERTRAIN LIMITED WARRANTY 1

100,000 MILE

5 YEARS OF COURTESY TRANSPORTATION PROGRAM 1,2

100,000 MILE

5 YEARS OF ROADSIDE ASSISTANCE PROGRAM 1,3

In addition to the standard 3-year/36,000-mile (whichever comes first) New Vehicle Limited Warranty, all 2010 GM passenger cars, light duty trucks or vans (excluding Saab) come with a 5-year/100,000-mile (whichever comes first) Powertrain Limited Warranty¹ that:

- has a \$0 deductible
- is transferable to another owner at no charge

Plus, 5 years/100,000 miles (whichever comes first) of Courtesy Transportation and Roadside Assistance.^{1,2,3} Excludes Saab

CADILLAC OWNER PRIVILEGES

Ownership of a Cadillac encompasses the highest standard of privileges and benefits in addition to the renowned Cadillac Gold Key Delivery System, as listed below

24-Hour Customer Assistance

Contact Cadillac by calling the Customer Assistance
 Center at 1-800-458-8006, or through our website at
 www.cadillac.com
 Our trained professionals are available
 to assist with any question or concern — 24 hours a day,
 365 days a year

Cadillac Roadside Service

- Cadillac is proud to offer the response, security, and convenience of Cadillac's 24-Hour Roadside Service Program for a period of 5 years or 100,000 miles, whichever comes first^{1,3}
- Contact Cadillac Roadside Assistance at 1-800-882-1112

Trip-Interruption Protection

 Trip-Interruption Benefits and Assistance: If your trip is interrupted due to a warranty failure, incidental expenses may be reimbursed during the 5 year/100,000 miles (160 000 km) Powertrain warranty period. Items considered are hotel, meals, and rental car¹. Consult your dealer or refer to the Owner Manual for details

Warranty Protection

- The Cadillac Bumper-To-Bumper new vehicle limited warranty covers the vehicle for 4 years/50,000 miles, whichever comes first, with no deductible
- Sheet metal panels are covered against corrosion and rust-through as follows:
- Corrosion: Body sheet metal panels are covered against rust for 4 years or 50,000 miles, whichever comes first
- Rust-Through: Any body sheet metal panel that rusts through, an actual hole in the sheet metal, is covered for up to 6 years, unlimited mileage
- Important: Cosmetic or surface corrosion, resulting from stone chips or scratches in the paint, for example, is not included in sheet metal coverage
- Consult your dealer or refer to the warranty manual for details

Gold Key Delivery

 The Sales Consultant will conduct a thorough inspection, then provide a complete tour of the new Cadillac and present a package of ownership materials

THE SAAB OWNERSHIP EXPERIENCE WARRANTY PROTECTION

 The Saab new vehicle limited warranty includes bumperto-bumper coverage for 4 years/50,000 miles, whichever comes first. Safety belt and supplemental restraint coverage is 5 years/unlimited mileage. The perforation limited warranty coverage is 6 years/unlimited mileage for 9-5 and 10 years for 9-3

Around-the-Clock Emergency Assistance

 Saab owners can call Saab Roadside Assistance toll-free for emergency assistance 24 hours a day, 365 days a year, anywhere in the United States, for the duration of the bumper-to-bumper limited warranty (4 years/50,000 miles)³

Saab Dedicated Delivery Program

 The Saab retailer will conduct a thorough inspection of the new Saab prior to delivery. At the time of delivery, the Saab Sales Consultant will present a complete tour of the vehicle and a package of ownership materials

MEDIUM DUTY TRUCK VEHICLE AND CHASSIS

Warranty information on Chevrolet and GMC W-Series Medium Duty Trucks is administered by Isuzu. See Owner Manual for details.

Warranty Coverage at a Glance

Warranty coverage applies up to the time or mileage limitation, whichever comes first. The warranty remains with the vehicle regardless of ownership.

Tires: See tire manufacturer's information supplied with vehicle.

Note: Courtesy transportation is not available for Medium Duty.

- 1. Consult your dealer or refer to the Owner Manual for details.
- 2. Courtesy Transportation is not part of or included in the coverage provided by the New Vehicle Limited Warranty. General Motors and General Motors of Canada Limited reserve the right to make any changes or discontinue the Courtesy Transportation program at any time without notification. (Excludes vehicles in daily and long-term rental service.)
- 3. Roadside Assistance is not part of or included in the coverage provided by the New Vehicle Limited Warranty. General Motors and General Motors of Canada Limited reserve the right to make any changes or discontinue the Roadside Assistance program at any time without notification.

Warranty coverages are determined by the mileage of the vehicle and the number of months from the delivery date.

Warranty coverages are limited by whichever occurs first.

GM TECHNOLOGY INTRODUCTION

STABILITRAK®

Electronic stability control systems, such as GM's StabiliTrak, are becoming increasingly important on today's vehicles. StabiliTrak not only helps to enhance vehicle safety but also increases driver confidence and control.

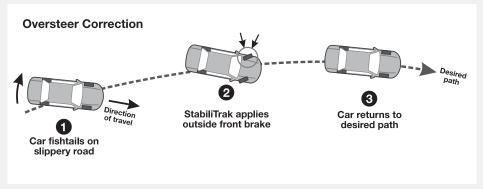
Electronic Stability Control goes by many names. It's called Active Handling on Corvette; Electronic Stability Program (ESP) on Saab; and StabiliTrak on most other GM vehicles. In all cases it provides the same benefits.

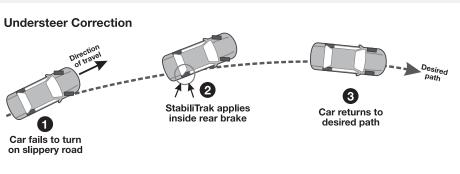
Key benefits include:

- Helps the driver maintain control of the vehicle during certain low traction driving conditions such as ice, snow, gravel, wet pavement and uneven road surfaces
- Helps the driver maintain control of the vehicle in emergency lane changes or avoidance maneuvers
- Helps the driver avoid collisions
- Helps automatically no driver action to activate the system is required

The StabiliTrak system works by recognizing the start of an understeer or oversteer condition. Sensors detect the difference between the direction the driver is actually turning and the vehicle's response by "reading" the steering wheel position, the amount of sideways force in place, vehicle speed, and how the vehicle is turning.

When necessary, the system automatically applies precise amounts of brake pressure at individual wheels and reduces the engine torque to help the driver keep the vehicle on track. These brake and engine interventions help realign the vehicle's path with that being steered by the driver.





RESEARCH & DEVELOPMENT

GM Research & Development (R&D) was the world's first automotive research center. It was organized in 1920 by inventor Charles F. Kettering.

Headquartered in Warren, Michigan, the GM Research Lab is a network of seven laboratories, eight science offices and collaborative relationships in more than 12 countries including working relationships with universities, government groups, suppliers and other partners from across the globe.

In 2003, GM R&D began an expansion of its global research network. The goal? To transform the GM Research Labs into a world benchmark research organization acting as one organic, agile and efficient business unit. The motivation for this was a desire to gain access to diverse scientific skills and expertise globally, and to leverage global research resources to move quickly into new technical areas. This network expands GM's technical capabilities and reach to speed development of strategic technologies. Today, the R&D network is comprised of eight science offices and collaborative relationships in more than 12 countries.



GM TECHNOLOGY INTRODUCTION

ADVANCED ENGINE TECHNOLOGY

Good fuel economy comes from GM advanced engine technology. GM Powertrain's current lineup reinforces GM's commitment to reduce emissions and improve the efficiency and performance of its internal combustion engines, automatic transmissions and hybrid systems.

Fuel-saving engine technology features include diesel power with the Duramax 6.6L V8 Turbo, E85 (a blend of 85% ethanol and 15% gasoline), innovative direct injection (see right), Active Fuel Management™, Variable Valve Actuation and Variable Valve Timing (VVT).

In addition to improving engine efficiency, GM is launching a broad portfolio of advanced six-speed automatic transmissions to increase overall powertrain performance. GM six-speed automatic transmissions use a wide gear ratio spread to improve both performance and fuel economy over traditional four-speed automatics.



Pre-production model shown.

CHEVY VOLT LAUNCH TARGETED 2010

The Extended-Range Electric Vehicle that is redefining the automotive world is no longer just a rumor. In fact, its propulsion system is so revolutionary, it's unlike any other vehicle or electric car that's ever been introduced.

Chevy Volt is designed to move more than 75 percent of America's daily commuters without a single drop of gas.* That means for someone who drives less than 40 miles per day, Chevy Volt will use zero gasoline and produce zero emissions.**

Chevy Volt. Fully charged 2010.

- * Source Vol. 3, Issue 4, Oct. 2003 Omnistats U.S. Dept. of Transportation, Bureau of Transportation Statistics.
- ** Assumes fully charged battery. Actual range may vary depending on driving habits and conditions. Vehicle features and performance capabilities subject to change without notice.

SPARK IGNITION DIRECT INJECTION (SIDI)

GM continuously strives to achieve maximum engine performance and efficiency from every droplet of fuel. Direct injection has been used successfully in diesel engines for many years. The application of this technology to gasoline engines is termed Spark Ignition Direct Injection (SIDI).



With direct injection, fuel is sprayed directly into the engine cylinders, where it is mixed with air. The gasoline/air mixture cools the cylinder, allowing the engine to make more power. In general, an SIDI engine produces more power than a port-injected engine of similar displacement and design.

Efficiency is improved because the system regulates fuel delivery to inject the correct amount to meet current engine demands, compensating for very small differences between the individual cylinders. Under light load, the injectors deliver the smallest amount of fuel necessary, at the last instant. Using less fuel makes the engine more efficient.

The first of the GM SIDI engines to be introduced, the 3.6L DI V-6 is available in the Buick Enclave and LaCrosse. Cadillac CTS and STS, Chevrolet Camaro and Traverse, GMC Acadia and Saturn OUTLOOK. For 2010, GM offers SIDI engines in several other models in a variety of displacements, including a 3.0L V6 engine, as well as Ecotec 2.4L and 2.0L 4-cylinder engines.

GENERAL MOTORS — DRIVING CHANGE WITH ADVANCED TECHNOLOGIES AND **ALTERNATIVE FUELS**

As you consider the possibility of adding alternative fuel vehicles to your fleet, consider GM's leadership role in developing vehicles capable of using alternative fuel sources.

Consider these GM facts:

- Chevrolet Malibu Hybrids available for the 2010 model year (limited availability)
- Full-size SUV and Pickup Hybrids are available in 2010 model year (limited availability)
- Expanded availability of E85 capabilities for 2010 (a blend of 85% ethanol and 15% gasoline)
- · Leadership role in developing fuel cell vehicles (vehicle not yet available for sale)



FlexFuel vehicles are helping provide a choice

High gas prices have increased the focus on reducing our dependence on petroleum. You should have the ability to choose an alternative. GM provides that choice by offering 20 different FlexFuel vehicle models that can run on gasoline, E85 or any combination of the two. With more than 3.5 million FlexFuel vehicles on the road, and many more to come. GM is enabling the potential of ethanol to meet our nation's increasing energy needs – today and tomorrow.

Why should we choose to fuel with E85?

E85 ethanol is a mostly renewable biofuel that consists of 85% ethanol and 15% gasoline. It can be made from biomaterial like U.S.-grown crops and waste, and it's cleanerburning, which can help lower greenhouse gases. Although E85 contains less energy per gallon than gasoline, leading to reduced fuel economy, it often costs less than gasoline, which helps to offset the difference.

What's next for E85?

E85 is already one of the best near-term solutions, and its potential is just starting to be realized. Studies show that by 2030 ethanol can replace up to 35% of U.S. petroleum use. Prospects are looking bright as breakthroughs in ethanol technology are happening every day. Ever dream that one day garbage could fuel your vehicle? That day could be sooner than you think. GM has relationships with two nextgeneration ethanol companies, Coskata and Mascoma, to help commercialize cellulosic ethanol from a variety of sources, including waste.

2010 GM VEHICLES WITH FLEXFUEL CAPABILITY

Buick	Lucerne 3.9L V6
Cadillac	Escalade 6.2L V8
	Escalade ESV 6.2L V8
	Escalade EXT 6.2L V8
Chevrolet	Avalanche 5.3L V8
	Express 4.8L V8, 5.3L V8 & 6.0L V8
	HHR 2.2L L4 & 2.4L L4
	Impala 3.5L V6 & 3.9L V6
	Malibu 2.4L L4 & 3.5L V6
	Silverado 4.8L V8, 5.3L V8 & 6.2L V8
	Suburban 5.3L V8
	Tahoe 5.3L V8
	Police Impala 3.9L V6
	Police Tahoe 5.3L V8
GMC	Savana 4.8L V8, 5.3L V8 & 6.0L V8
	Sierra 4.8L V8, 5.3L V8 & 6.2L V8
	Yukon 5.3L V8
	Yukon Denali 6.2L V8
	Yukon XL 5.3L V8 & 6.0L V8
	Yukon XL Denali 6.2L V8
HUMMER	H2 SUV 6.2L V8
	H2 SUT 6.2L V8
	H3 SUV 5.3L V8
	H3T 5.3L V8
Pontiac	G6 2.4L L4 & 3.5L V6

Where is it?

Because GM FlexFuel vehicles can run on E85 (a blend of 85% ethanol and 15% gasoline), you can choose the fuel that's best for you at more than 1,900 E85 service stations nationwide. That number is growing. Go to www.gmaltfuel.com to see if there is a station near you.



Biofuels

For more information, please visit our website at www.qmaltfuel.com.

With more than 3.5 million FlexFuel vehicles on the road, GM is the leader in E85 technology (a blend of 85% ethanol and 15% gasoline).



HYBRID VEHICLES HELP GM IMPROVE FUEL ECONOMY, REDUCE EMISSIONS

Producing hybrid vehicles is only one piece of GM's strategy to improve fuel economy and reduce vehicle emissions, along with improving the efficiency of the traditional internal combustion engine and developing hydrogen fuel cell vehicles. In 2010, GM is expected to offer many hybrids: the Chevrolet Malibu Hybrid, Chevrolet Tahoe Hybrid, GMC Yukon Hybrid, Cadillac Escalade, Chevrolet Silverado Hybrid and GMC Sierra Hybrid.



Malibu

Hybrid-powered powertrains are offered in the Chevrolet Malibu.

These vehicles use GM's hybrid system. The Ecotec 4-cylinder engine works with the sophisticated electric motor/generator to shut off the engine at stops, restart the engine when the brake pedal is released, charge the advanced nickel metal hydride battery through regenerative braking, and perform intelligent battery charging when it is most efficient.

For details on these vehicles, please see the Hybrid section of this Guide.

Tahoe, Yukon, Escalade, Silverado and Sierra

These full-size Hybrid models, use a two-mode, patented, full-hybrid technology, optimized for both city and highway driving, for a 50% fuel economy improvement over non-hybrid versions.

At low speed and light loads, the first mode operates by electric power or engine power or any combination.

The second mode is primarily for highway speeds, providing electric assist and full V8 power when needed. It integrates electronic controls, Active Fuel Management™, cam phasing and late-intake valve closure for efficient engine operation.

A 300-volt battery pack is larger than a typical battery, but fits in without compromising passenger space. No plug-in is required.

ADDITIONAL TECHNOLOGY

More Efficient Powertrains

Gasoline-powered engines and transmissions are improving in fuel economy and performance, and reduce exhaust emissions. Technologies available include cam phasing, direct injection and 6-speed automatic transmissions. GM offers many vehicles with Active Fuel Management™, a cylinder-deactivation system that allows engines to operate on only half their cylinders under certain low-load conditions.

Cleaner Diesel Engines

GM Heavy-Duty Pickups and full-size vans with the Duramax 6.6L Turbo Diesel V8 comply with regulations that require the reduction of nitrogen oxide and hydrocarbons by more than 50%, and particulate matter by 90%. New technology and the use of Ultra-Low Sulfur Diesel fuel are combined with the new engine to deliver the power and torque demanded by commercial customers.

Additionally, the Duramax engine is bio-diesel compatible. That means fuel-grade bio-diesel (B5 or up to 5% bio-diesel) — produced to strict industry standards — can be used.

GM is helping you at the pump with a wide variety of hybrids ... one for every need. Neither Honda nor Toyota can beat us.







REIMBURSEMENT PROGRAM WITH ONSTAR®2

For seniors, people with disabilities, and their caregivers.











GIVING YOU THE ABILITY TO GET THERE AND THE CONFIDENCE TO GO.

Table of Contents

GET UP TO \$1,200, PLUS TWO ADDITIONAL YEARS OF STANDARD ONSTAR SERVICE AT NO ADDITIONAL COST!*



In today's world, the importance of freedom and mobility cannot be overstated. That's why GM Mobility and OnStar have teamed up to bring GM customers with unique transportation needs a special offer that will add greater mobility, security, and freedom to their lives.

Through the GM Mobility Reimbursement Program, customers who purchase or lease a new GM vehicle can receive **up to \$1,200*** in reimbursement toward the cost of eligible adaptive equipment when installed (or reinstalled) in a 2008, 2009, or 2010 vehicle.

In addition, customers of GM vehicles equipped with OnStar may also qualify for **two additional years*** **of standard OnStar service** at no additional cost.

TO GET AN APPLICATION OR TO LEARN MORE, VISIT US ONLINE AT GMMOBILITY.COM OR CALL 1-800-323-9935.

CHEVROLET BUICK PONTIAC GMC SATURN HUMMER SAAB CADILLAC

*See GM Mobility Reimbursement Program Application for complete program details, limitations, and eligibility. Some GM Mobility adaptive equipment may require a physician's validation. General Motors Corporation does not assume responsibility for the quality, safety, or efficiency of aftermarket adaptive equipment or installation and cannot guarantee that such modifications comply with all applicable safety standards. Except for Onstar TTY equipment and seat belt extenders, equipment available from General Motors (i.e., regular production options and GM Accessories) is not eligible for reimbursement. This includes, but is not limited to, assist steps/running boards. General Motors reserves the right to modify or terminate this program without notice. The marks of General Motors, its divisions, slogans, emblems, vehicle model names, vehicle body designs, and other marks appearing in this advertisement are the trademarks and/or service marks of General Motors Corporation, its subsidiaries, affiliates, or licensors. ©2008 GM Corp. Buckle up, Americal

Table of Contents

GM Mobility has teamed up with OnStar, a safety and security service, to make sure help is there when you need it most. Available on more than 50 GM vehicles, OnStar features include:

- A link to Emergency Services
- Automatic Crash Response
- Roadside Assistance
- Remote Door Unlock²
- And more

For more information and system limitations on OnStar, call 1-888-4ONSTAR or visit onstar.com.



1 Call 1-888-4ONSTAR/1-888-466-7827 (TTY 1-877-248-2080), see your OnStar Owner's Guide, or visit onstar.com for details and system limitations. 2 Remote Door Unlock success varies with conditions. Not available on Saab 2000–2006 9-3 models.





OnStar. It's the right thing to do for your drivers.

OnStar.® The most comprehensive in-vehicle security, communications, and diagnostics system.

HELP YOUR DRIVERS CAN COUNT ON — THAT'S ONSTAR.

Life can surprise you, even when you're driving. That's why OnStar is there — to offer your drivers help when they need it. With OnStar, your drivers have access to services like Automatic Crash Response. They don't even have to do anything. In a crash, sensors built into the vehicle can automatically send an alert to OnStar. An Advisor is immediately connected into the vehicle to see if everything is okay. Even if your drivers can't answer, our Advisors can make sure they get the right help, right away.

ONSTAR IS THERE FOR YOU.

Having OnStar is like traveling with a trusted companion, ready to help with virtually any situation. And with availability on over 50 GM cars, trucks, and SUVs, OnStar can fit into almost any price range — helping you save money and allowing your entire fleet to drive with the enhanced peace of mind OnStar offers. A GM vehicle equipped with OnStar is a good choice to help keep your drivers — and your investment — protected while on the road.

Safety and convenience just took a new turn! With available OnStar Turn-by-Turn Navigation, getting to your destination has never been quicker or easier. Customers who require an upgrade to receive the added benefits of OnStar Turn-by-Turn Navigation can do so during their initial year of service for only \$100 (plus tax). Ask your dealer or press your blue OnStar button for more details!

OnStar is available factory-installed on these 2009-2010 models:



CTS DTS Escalade Escalade ESV Escalade EXT SRX Crossover STS



9-3



Enclave LaCrosse Lucerne



Canyon Sierra Sierra Denali Terrain Yukon Yukon Denali Yukon XL Yukon XL Denali



G3 G5 G6 G8 Solstice Torrent Vibe



VUE



Avalanche
Aveo
Camaro
Cobalt
Colorado
Corvette
Equinox
HHR
Impala
Malibu
Silverado
Suburban
Tahoe

HUMMER

Traverse

H2 SUT H2 SUV H3



OnStar is available on over 50 GM models.

The first year of OnStar service is included on all new OnStar-equipped GM models. After the first year, the Safe & Sound® Plan costs just \$18.95 a month (plus tax).

OnStar Services

HOW TO FIND THE SERVICE PLAN THAT'S RIGHT FOR YOU.





After t	he first year, you can renew your OnStar¹ service for as low as \$18.95/month.	28 July	Off Our.
	Automatic Crash Response ² In a crash, built-in sensors can automatically alert an OnStar Advisor who is immediately connected into your car to see if you need help.	•	•
	Emergency Services One push of the red emergency button gives you a priority connection to an Advisor who can direct emergency service providers to you.	•	•
	Crisis Assist During severe weather and other natural disasters, OnStar can provide evacuation routes, shelter locations, updates and a connection to loved ones.	•	•
	Stolen Vehicle Assistance ³ We use GPS technology to provide authorities with the exact location of your stolen vehicle to help recover it. On select '09 vehicles, the Advisor can further assist authorities with Stolen Vehicle Slowdown ^{®4} and send a remote signal to slow down a stolen vehicle.	•	•
	Remote Door Unlock ⁵ If you're locked out, a quick call connects you to an Advisor, who can send a remote signal that usually unlocks your doors within minutes.	•	•
	Roadside Assistance ⁶ If you're stranded or out of gas or if you have a flat tire, push the blue OnStar button and an Advisor can direct a nearby service provider to your exact location.	•	•
	Remote Horn and Lights If you can't locate your vehicle, an Advisor can help you find it by sending a remote signal to sound your horn and flash your lights.	•	•
N	OnStar Turn-by-Turn Navigation ⁷ Even when you kind of know the way, you can know for sure with voice-guided directions to your destination.		•
	Hands-Free Calling ⁸ A wireless service built into OnStar-equipped vehicles, in case your cell phone is unavailable or out of range or has a low battery.	•	•
	Vehicle Diagnostics ⁹ Every month, your vehicle can run automatic checks of your engine, transmission, antilock brakes and more, and email you the results.	•	•

OnStar Business Vehicle Manager

Your fleet management solution.

Each month, vehicles enrolled in OnStar Business Vehicle Manager (BVM) automatically send OnStar the current odometer reading, oil life, and any open recalls. Two consolidated reports (summary, detail by VIN) are sent to participating fleets each month. To receive BVM, fleets must order code RFA. RFA is a no additional charge **option** and matches the length of OnStar multi-year service.

The benefits of BVM include:

- Timely and optimal maintenance
- Reduction of unnecessary maintenance costs
- Accurate vehicle mileage logs

OnStar factory option packages for fleet			
Package Description Code	Option Standard*	Vehicles with Safe & Sound Standard*	Vehicles with D & C*
One additional year of Safe & Sound (24-month total)	R8G	\$199	\$199
Two additional years of Safe & Sound (36-month total)	R8P	\$379	\$379
First year upgrade to Directions & Connections or Turn-by-Turn	R8W	\$100	N/A
Two additional years of Directions & Connections (24-month total)	R8Y	\$399	\$299
Three additional years of Directions & Connections (36-month total)	R8Z	\$679	\$579
Three additional years of Safe & Sound (48-month total)	RFG	\$499	\$499
Four additional years of Safe & Sound (60-month total)	RFH	\$599	\$599
OnStar Business Vehicle Mana	ager factor	y options	
Package Description Code	Option Standard*	Vehicles with Safe & Sound Standard*	Vehicles with D & C*
OnStar Business Vehicle Manager requires: (A) Signed Fleet Master Agreement; and (B) CODE MUST BE ORDERED TO RECEIVE SERVICE.	RFA	N/C	N/C
	(REQUIRES UEI)		
* Plus tax. Prices/packages subject to change.			

1 OnStar services require vehicle electrical system (including battery), wireless service, and GPS satellite signals to be available and operating for features to function properly. OnStar acts as a link to existing emergency service providers. Subscription service agreement required. Call 1.888.4.0NSTAR (1.888.466.7827) or visit onstar.com for OnStar's Terms and Conditions, Privacy Policy and details and system limitations. 2 Visit onstar.com for vehicle availability, details, and system limitations, 3 Ability to locate stolen vehicles varies with conditions, 4 Stolen Vehicle Slowdown is available on select 2009-2010 GM vehicles, Visit onstar.com for details, 5 Remote Door Unlock success varies with conditions. Services vary by model and model year. 6 Roadside service provided by Cross Country. 7 Requires ABS and Directions & Connections Plan. Not available in certain areas. Visit onstar.com for coverage map. Services vary by model and model year. 8 OnStar Hands-Free Calling requires a Hands-Free Calling-enabled vehicle, existing OnStar service contract and prepaid minutes. Not available in certain markets. Calls may be made to the U.S. and Canada only. 9 Capabilities vary by model. Visit onstar.com for details and system limitations.





EVERYTHING WORTH LISTENING TO IS ON XM.



EXPERIENCE XM FOR 3 TRIAL MONTHS. PLUS, SERVICE CAN BE TRANSFERRED BETWEEN XM-EQUIPPED GM VEHICLES.

- Purchase GM fleet vehicles with factory-installed XM, and give your drivers the programming variety that will keep them happy and productive.
- XM brings you more of what you love from every imaginable kind of music, sports from all over the country, engaging news and talk, great comedy, instant traffic and weather (in 21 metro areas), and more.
- XM NavTraffic® works with the vehicle's navigation system to display construction, road closures
 and accidents so you can get to your destination faster. Learn more at xmnavtraffic.com.
- The Best of SIRIUS** includes every NFL game, every NASCAR race, two dedicated Howard Stern channels, Martha Stewart advice, additional college sports and lots more.
- Different price plans are available after the 3-month trial. Choose the one that's right for you.
- Get the full XM story at gm.xmradio.com.























*XM service only available in the 48 contiguous United States and the District of Columbia. Required XM Radio monthly subscription sold separately after trial period. Other fees and taxes, including a one-time reactivation fee, may apply. All fees and programming subject to change. Subscriptions subject to Customer Agreement available at xmradio.com. ©2009 SIRIUS XM Radio Inc. SIRIUS, XM and all related marks and logos are trademarks of SIRIUS XM Radio Inc. and its subsidiaries. All other marks, channel names and logos are the property of their respective owners. All rights reserved. The GM Emblem is a registered trademark of MCOFD. ©2009 General Motors Corp. All rights reserved. ©2009 SIRIUS XM Radio Inc. SIRIUS, XM and all related marks and logos are trademarks of SIRIUS XM Radio Inc. and its subsidiaries. NASCAR® is a registered trademark of the National Association for Stock Car Auto Racing, Inc. ©2009 NFL Properties LLC. All NFL-related trademarks are trademarks of the National Football League. All other marks and logos are the property of their respective owners. All rights reserved. Major League Baseball trademarks and copyrights are used with permission of Major League Baseball Properties, Inc. Visit the official Web site at MLB.com.

**Additional fee is \$4.04 per month and is prorated based on the days remaining in trial.



SMALL & COMPACT CAR

Chevrolet Aveo/Cobalt Pontiac G3/G5/Vibe Saturn ASTRA Dodge Caliber Ford Focus Honda Civic/Fit Hyundai Accent/Elantra Kia Rio/Spectra/Soul/ Forte Mazda3 Mini Cooper/Clubman Mitsubishi Lancer Nissan Sentra/Versa Scion tC/xD Subaru Impreza Suzuki SX4 Toyota Corolla/Matrix/ Yaris/Prius Volkswagen Beetle/ GTI/Jetta/Rabbit/ E0S/R32

MIDSIZE & LARGE

Buick LaCrosse Chevrolet Impala/ Malibu Pontiac G6/G8 Saturn AURA Chrysler 300/Sebring Dodge Avenger/ Charger Ford Crown Victoria/ Taurus/Fusion Honda Accord Hvundai Azera/Sonata/ Genesis Kia Amanti/Optima Mazda6 Mercury Grand Marguis/ Milan/Sable Mitsubishi Galant Nissan Altima/Maxima Subaru Legacy/ Outback Toyota Avalon/Camry Volkswagen Passat

LUXURY

Buick Lucerne Cadillac CTS/CTS Wagon/DTS/STS/ Saab 9-3 Aston Martin Bentley Arnage/Azure/ Continental/ Flying Spur/ Brooklands Acura RL/TL/TSX Audi A3/A4/A6/A8 BMW 1-, 3-, 5-, 7-Series Infiniti G35/M35/M45 Jaguar XF/XJ Lexus ES/GS/IS/LS Lincoln Town Car/ MKZ/MKS Maserati Quattroporte Maybach Mercedes-Benz CLK/ C-, CL-, CLS-, E-, S-Class Rolls Rovce Volvo C30/S40/S60/ S80/V50/V70/C70

SPORT

Chevrolet Camaro/ Corvette Pontiac Solstice Saturn SKY

Aston Martin Audi TT/R8/A5 BMW Z4. 6-Series Dodge Challenger/Viper Ferrari Ford Mustang Honda S2000 Jaguar XK Lamborghini Lotus Elise/Exige Maserati Mazda MX-5 Miata/RX-8 Mercedes-Benz SLK/SLR/SL-Class Mitsubishi Eclipse Nissan 350Z/GT-R Porsche 911/Boxster/ Cayman Tesla

SPORT UTILITY

Buick Enclave
Cadillac Escalade/SRX
Chevrolet Equinox/
Tahoe/Suburban/
Traverse
GMC Acadia/Terrain/
Yukon/Yukon XL
HUMMER H2/H3
Saturn OUTLOOK/VUE

Dodge Durango/ Journey/Nitro Ford Edge/Escape/ Expedition/ Expedition EL/ Explorer/Flex/ SportTrac/Taurus X Honda CR-V/Element/ Pilot Hyundai Santa Fe/ Tucson/Veracruz Infiniti EX/FX/QX56 Jeep Compass/ Grand Cherokee/ Liberty/Patriot/Wrangler Kia Sportage/Sorento/ Borrego Land Rover LR2/LR3/ Range Rover/ Range Rover Sport Lexus GX470/LX/RX/ VX Lincoln MKX/MKT/ Navigator/ Navigator L Mazda CX-7/CX-9/ Tribute Mercedes-Benz G-, GL, M-. R-Class Mercury Mariner/ Mountaineer Mitsubishi Outlander Nissan Armada/ Murano/Pathfinder/ Xterra/Roque Porsche Cayenne Subaru Tribeca/ Forester Suzuki Grand Vitara/XL7 Toyota 4Runner/ FJ Cruiser/Highlander/ Land Cruiser/RAV4/

Seguoia

VW Touareg/Tiguan

Volvo XC70/XC90

Acura MDX/RDX

BMW X3/X5/X6

Chrysler Aspen/

Pacifica

Audi Q5/Q7

MPV

Chevrolet HHR

Chrysler PT Cruiser Kia Rondo Mazda5 Scion xB

MEDIUM PICKUPS

Chevrolet Colorado GMC Canyon HUMMER H3T Dodge Dakota Ford Ranger Honda Ridgeline Mazda B-Series Mitsubishi Raider Nissan Frontier Suzuki Equator Toyota Tacoma

FULLSIZE PICKUPS

Chevrolet Avalanche/ Silverado 1500/ 2500/3500 GMC Sierra 1500/ 2500/3500 Dodge Ram 1500/ 2500/3500 Ford F-150 Ford SuperDuty F250/F350 Nissan Titan Toyota Tundra

PASSENGER VAN

Chevrolet Express GMC Savana

Chrysler Town &
Country
Dodge Caravan/
Sprinter
Ford E-Series/Traveler
Freightliner Sprinter
Honda Odyssey
Hyundai Entourage
Kia Sedona
Nissan Quest
Toyota Sienna
Volkswagen Routan

CARGO VAN

Chevrolet Express GMC Savana Dodge Sprinter Ford E-Series Freightliner Sprinter

BUICK		
	FWD Crossover	AWD Crossover
clave	4R14526	4V14526
0.00	FWD Sedan	AWD Sedan
aCrosse CX	4GE69	-
aCrosse CXL	4GM69	4GG69
aCrosse Super	4GT69	-
		Sedan
ucerne CX		4HP69
ucerne CXL		4HD69
ucerne Super		4HF69
ucerne ouper		411103
ADILLAC		
	Sedan	Wagon
CTS RWD	6DM69	6DM35
TS AWD	6DD69	6DG35
TS Direct Injection RWD	6DP69	6DP35
TS Direct Injection AWD	6DH69	6DH35
TS-V	6DN69	-
		Sedan
TS		6KD69
TS Funeral Coach		6KH69
TS Coachbuilder Limousine		6KJ69
TS Livery Package		6KD69
	Bure	
	RWD	AWD
scalade/Escalade Platinum	6C10706	6K10706
scalade Hybrid/Escalade Hybrid Platinum	6C10706	6K10706
scalade ESV/Escalade ESV Platinum	6C10906	6K10906
scalade EXT		6K10936
	FWD	AWD
RX	6NG26	6NL26
IA .	UNUZO	UNLZO
	RWD	AWD
TS V6	6DW29	6DW29
TS V8	6DC29	6DC29
	ODOLO	ODOLO
HEVROLET		
	RWD Full-Size Pickup	4WD Full-Size Pickup
valanche	CC10936	CK10936
	4-door	Aveo5
veo LS	1TD69	1TD48
veo 1LT	1TD69	1TD48
veo 2LT	1TG69	1TG48
		•
		Coupe
amaro LS		1EE37
amaro 1LT		1EF37
Camaro 2LT		1EH37
amaro 1SS		1ES37
amaro 2SS		1ET37
	Cours	Cadan
chalt Page	Coupe	Sedan
obalt Base	1AV37	1AV69
obalt LS	1AK37	1AK69
obalt LT	1AL37	1AL69
obalt SS Turbocharged	1AP37	1AP69
	RWD Midsize Pickup	4WD Midsize Pickup
olorado Regular Cab	CS15403	CT15403
	CS15653	CT15403 CT15653
olorado Evtended Cab		
olorado Extended Cab		
olorado Extended Cab olorado Crew Cab olorado Chassis Cab	CS15643 CS15603	CT15643 CT15603

	Coupe	Convertible	Z06
Corvette	1YY07	1YY67	1YY87
Corvette ZR1	1YY87		
	FWD Compact SUV	AWD Compact SUV	
Equinox LS	1LF26	11 G26	
Equinox LT	11 H26	1LK26	
Equinox LTZ	1LJ26	1LM26	
Equility E12	12020	1 LIVIZO	
	Regular Wheelbase	Extended Wheelbase	
Express Passenger Van 1500 RWD	CG13406	_	
Express Passenger Van 1500 AWD	CH13406	_	
Express Passenger Van 2500 RWD	CG23406	_	
Express Passenger Van 3500 RWD	CG33406	CG33706	
Express Cargo Van 1500 RWD	CG13405	_	
Express Cargo Van 1500 AWD	CH13405	_	
Express Cargo Van 2500 RWD	CG23405	CG23705	
Express Cargo Van 3500 RWD	CG33405	CG33705	
	139-in. wheelbase	159-in. wheelbase	177-in. wheelbas
Express Cutaway Van	CG33503	CG33803	CG33903
	Crossover	Panel	
HHR LS	1AT46	1AT26	
HHR LT	1AS46	1AS26	
HHR SS Turbocharged	1AU46	_	
		Sedan	
Impala LS		1WB19	
Impala LT		1WT19	
Impala LTZ		1WU19	
Impala Police		1WS19	
		Cadan	
Malibu LS		Sedan 1ZG69	
Malibu LT		17H69	
Malibu LTZ		1ZK69	
Malibu Hybrid		1ZF69	
manuu riyuriu		121 03	
R	WD Full-Size Pickup	4WD Full-Size Pickup	
Silverado 1500 Regular Cab Standard Box	CC10703	CK10703	
Silverado 1500 Regular Cab Long Box	CC10903	CK10903	
Silverado 1500 Extended Cab Short Box	CC10553	CK10553	
Silverado 1500 Extended Cab Standard Box	CC10753	CK10753	
Silverado 1500 Extended Cab Long Box	CC10953	CK10953	
Silverado 1500 and Hybrid Crew Cab Short Box	CC10543	CK10543	
Silverado 2500HD Regular Cab Long Box	CC20903	CK20903	
Silverado 2500HD Extended Cab Standard Box	CC20753	CK20753	
Silverado 2500HD Extended Cab Long Box	CC20953	CK20953	
Silverado 2500HD Crew Cab Standard Box	CC20743	CK20743	
Silverado 2500HD Crew Cab Long Box	CC20943	CK20943	
Silverado 3500HD Regular Cab Long Box	CC30903	CK30903	
Silverado 3500HD Extended Cab Long Box	CC30953	CK30953	
Silverado 3500HD Crew Cab Long Box	CC30943	CK30943	
RWI	D Full-Size Chassis Cab	4WD Full-Size Chassis Cab	
Silverado 3500HD Regular Cab 60-in. CA	CC31003	CK31003	
Silverado 3500HD Regular Cab 84-in. CA	CC31403	CK31403	
Silverado 3500HD Extended Cab 60-in. CA	CC31053	CK31053	
F	OWD Full Cize Heilit:	AWD Eull Cine Htilit:	
Tahoe and Tahoe Hybrid	RWD Full-Size Utility CC10706	4WD Full-Size Utility CK10706	
Tahoe Police	CC10706	UN10/00	
	0010700	CK10706	
Tahoe Special Services Suburban 1500	CC10906		
		CK10906	
Suburban 2500	CC20906	CK20906	
	FWD Crossover	AWD Crossover	
Traverse	CR14526	CV14526	
HUTVIVV	01117020	0 1 17020	

GMC			
GIVIC	FWD Crossover	AWD Crossover	
Acadia	TR14526	TV14526	
nodula	11114320	1114320	
	RWD Midsize Utility	4WD Midsize Utility	
Envoy	TS15506	TT15506	
	.0.0000		
	RWD Midsize Pickup	4WD Midsize Pickup	
Canyon Regular Cab	TS15403	TT15403	
Canyon Extended Cab	TS15653	TT15653	
Canyon Crew Cab	TS15643	TT15643	
Canvon Chassis Cab	TS15603	TT15603	
	.0.0000		
	Regular Wheelbase	Extended Wheelbase	
Savana Passenger Van 1500	TG13406	_	
Savana Passenger Van 1500	TH13406	_	
Savana Passenger Van 2500	TG23406	_	
Savana Passenger Van 3500	TG33406	TG33706	
Savana Cargo Van 1500	TG13405	_	
Savana Cargo Van 1500	TH13405	_	
Savana Cargo Van G2500 RWD	TG23405	TG23705	
Savana Cargo Van G3500 RWD	TG33405	TG33705	
	139-in. wheelbase	159-in. wheelbase	177-in. wheelbas
Savana Cutaway Van	TG33503	TG33803	TG33903
0: 4500 B 0 0 1 1 B	RWD Full-Size Pickup	4WD Full-Size Pickup	
Sierra 1500 Regular Cab Standard Box	TC10703	TK10703	
Sierra 1500 Regular Cab Long Box	TC10903	TK10903	
Sierra 1500 Extended Cab Short Box	TC10553	TK10553	
Sierra 1500 Extended Cab Standard Box	TC10753	TK10753	
Sierra 1500 Extended Cab Long Box	TC10953	TK10953	
Sierra 1500 and Hybrid Crew Cab Short Box		TK10543	
Sierra 2500HD Regular Cab Long Box	TC20903	TK20903	
Sierra 2500HD Extended Cab Standard Box	TC20753	TK20753	
Sierra 2500HD Extended Cab Long Box	TC20953	TK20953	
Sierra 2500HD Crew Cab Standard Box	TC20743	TK20743	
Sierra 2500HD Crew Cab Long Box	TC20943	TK20943	
Sierra 3500HD Regular Cab Long Box	TC30903	TK30903	
Sierra 3500HD Extended Cab Long Box	TC30953 TC30943	TK30953 TK30943	
Sierra 3500HD Crew Cab Long Box	1630943	1130943	
P	RWD Full-Size Chassis Cab	4WD Full-Size Chassis Cab	
Sierra 3500HD Regular Cab 60-in. CA	TC31003	TK31003	
Sierra 3500HD Regular Cab 84-in. CA	TC31403	TK31403	
Sierra 3500HD Extended Cab 60-in. CA	TC31053	TK31053	
	FWD Compact SUV	AWD Compact SUV	
Terrain	TBD	TBD	
	2WD Full-Size Utility	4WD Full-Size Utility	
Yukon and Yukon Hybrid	TC10706	TK10706	
Yukon Denali	TC10706	TK10706	
Yukon XL 1500	TC10906	TK10906	
Yukon XL Denali 1500	TC10906	TK10906	
Yukon XL 2500	TC20906	TK20906	
Yukon XL Denali 2500	TC20906	TK20906	
HUMMER			
		Full-Size Utility	
H2 SUV		RN25706	
H2 SUT		RN25736	
110 0111/		Midsize Utility	
H3 SUV		RN15306	
H3 H3T		RN15543	

G3		2TD48	
0-		Coupe	
35		2AL37	
G5 GT		2AN37	
	Coupe	Sedan	Convertible
G6	2ZG37	2ZG69	-
G6 GT	-	-	2ZH67
G6 GXP	2ZM37	2ZM69	-
		Sedan	
G8 V6		2ER69	
G8 GT V8		2EC69	
Polotico		Convertible	Coupe
Solstice Solstice GXP		2MB67 2MG67	2MB07 2MG07
SOISTICE GXP		21/11/16/7	21/1607
		ALLID O	07.0
EL-	Crossover	AWD Crossover	GT Crossover
Vibe	2SL26	2SM26	2SN26
SAAB			
	SportCombi	Sport Sedan	Convertible
9-3 2.0T	FCB35	FCB69	FCB67
9-3 Aero	FCH35	FCH69	FCH67
SATURN			
SATURN	3-Door	5-Door	
ASTRA XE	-	ZAR48	
ASTRA XR	ZAT08	ZAT48	
		Sedan	
AURA XE-4/AURA XE-4 Preferred		ZZS69	
AURA XR-4/AURA XR-4 Premium		ZZV69	
AURA XR-V6/AURA XR-V6 Premium		ZZX69	
		Convertible	
SKY Roadster/Sky Roadster Preferred		ZMB67	
SKY Red Line		ZMG67	
	FWD Crossover	AWD Crossover	
OUTLOOK XV	ZR14526		
OUTLOOK XE/OUTLOOK XE Preferred	ZR14526	ZV14526	
OUTLOOK XR/OUTLOOK XR Preferred	ZR14526	ZV14526	
,			
	FWD	AWD	
VUE XE	ZLF26	-	
VUE XE Preferred	ZLF26	ZLG26	
VUE XR-4/VUE XR-4 Premium	ZLV26	_	
VUE XR-V6 VUE XR-V6 Touring	ZLR26	ZLS26 ZLS26	

These are estimated EPA gasoline mileage figures for 2009. For the latest information, go to fueleconomy.gov.

Model	Engine	City	Highway
BUICK			
Enclave	3.6L V6 FWD	17	24
	3.6L V6 AWD	16	22
LaCrosse	3.8L V6	17	28
	5.3L V8	16	24
Lucerne	3.9L V6	17	26
	4.6L V8	15	22

CADILLAC			
CTS	3.6L V6 Manual 2WD	16	25
	3.6L V6 Auto 2WD	18	26
	3.6L V6 Auto AWD	17	25
	3.6L V6 DI Manual 2WD	16	25
	3.6L V6 DI Auto 2WD & AWD	17	26
CTS-V	6.2L V8 SC	TBD	TBD
DTS	4.6L V8 275 hp	15	23
	4.6L V8 300 hp	15	22
Escalade	6.2L V8 2WD & AWD	12	19
Hybrid	6.0L V8 2WD	20	21
Escalade ESV	6.2L V8 2WD	12	19
SRX	3.6L V6 2WD	15	23
	3.6L V6 AWD	14	22
	4.6L V8 2WD & AWD	13	20
STS	3.6L V6 2WD & AWD	17	26
	4.6L V8 2WD	15	24
	4.6L V8 AWD	15	22
STS-V	4.4L V8 SC 2WD	13	19
XLR	4.6L V8	15	24
XLR-V	4.4L V8 SC	14	23
XLR-V	4.4L V8 SC	14	23

Model	Engine	City	Highway
CHEVROLET			
Avalanche	5.3L V8 2WD	14	20
	5.3L V8 4WD	TBD	TBD
	6.0L V8 2WD	14	19
	6.0L V8 4WD	TBD	TBD
Aveo	1.6L 4-cyl. Manual	27	34
	1.6L 4-cyl. Auto	25	34
0-6-14	O OL 4 and Manual	0.5	0.5
Cobalt	2.2L 4-cyl. Manual	25	35
	2.2L 4-cyl. Auto	24	33
VEE	2.0L 4-cyl. Turbo Manual	22	30
XFE	2.2L 4-cyl. Manual	25	37
Colorado	2.9L 4-cyl. 2WD	18	24
Colorado	2.9L 4-cyl. 4WD	17	23
	3.7L 5-cyl. 2WD	17	23
	3.7L 5-cyl. 4WD	14	22
	5.3L V8 2WD	15	21
	5.3L V8 4WD	14	19
Crew Cab	3.7L 5-cyl. 4WD	16	21
Chassis Cab	3.7L 5-cyl. 2WD	15	20
oridoolo odb	3.7L 5-cyl. 4WD	16	21
	0.7 E 0 0j.: 1112		
Corvette	6.2L V8 Manual	16	26
	6.2L V8 Auto	15	25
	7.0L V8 Manual	15	24
Equinox	3.4L V6 2WD	17	24
	3.4L V6 4WD	17	24
	3.6L V6 2WD	17	24
	3.6L V6 4WD	16	24
_			
Express	5.3L V8 2WD & AWD	13	16
Cargo	4.3L V6 2WD	15	20
	5.3L V8 2WD	14	18
	5.3L V8 AWD	14	17
шир	2.21 A out Manual	22	22
HHR	2.2L 4-cyl. Manual 2.2L 4-cyl. Auto	22 22	32
	2.4L 4-cyl. Manual		
	2.4L 4-cyl. Mariuai 2.4L 4-cyl. Auto	21 22	30 29
	2.4L 4-cyl. Auto 2.0L 4-cyl. Turbo Manual	22	29
	2.0L 4-cyl. Turbo Manual	19	29
	Z.UL 4-Cyi. TUTDO AUTO	19	29

Model	Engine	City	Highway
Impala	3.5L V6	19	29
	3.9L V6	17	27
	5.3L V8	16	24
Malibu	2.4L 4-cyl. Auto 4-spd.	22	30
	2.4L 4-cyl. Auto 6-spd.	22	33
	3.5L V6	18	29
	3.6L V6	17	26
Hybrid	2.4L 4-cyl.	26	33
Silverado 1500	4.3L V6 2WD	15	20
	4.3L V6 4WD	14	18
	4.8L V8 2WD	14	19
	4.8L V8 4WD	14	18
	5.3L V8 2WD	15	20
	5.3L V8 4WD	14	19
	6.0L V8 2WD	14	19
	6.0L V8 4WD	13	18
	6.2L V8 2WD	13	19
	6.2L V8 4WD	12	19
Hybrid	6.0L V8 2WD	21	22
	6.0L V8 4WD	20	20
XFE	5.3L V8 2WD	15	21
Suburban	5.3L V8 2WD	14	20
	5.3L V8 4WD	TBD	TBD
	6.0L V8 2WD	14	19
	6.0L V8 4WD	TBD	TBD
Tahoe	4.8L V8 2WD	14	19
	5.3L V8 2WD & 4WD	14	20
	6.2L V8 2WD & 4WD	12	19
Hybrid	6.0L V8 2WD	21	22
VEE	6.0L V8 4WD	20	20
XFE	5.3L V8 2WD	15	21
Traverse	3.6L V6 2WD	17	24
11440130	3.6L V6 AWD	16	23

Yukon Denali

6.2L V8 AWD

12

18

Model	Engine	City	Highway	Model	Engine	City	Highway	Model	Engine	City	Highway
GMC				HUMMER				SAAB			
Acadia	3.6L V6 FWD	17	24	Н3	3.7L 5-cyl. Manual	13	18	9-3	2.0L 4-cyl. Manual Sedan and SportCombi		29
	3.6L V6 AWD	16	22		3.7L 5-cyl. Auto	14	18		2.0L 4-cyl. Manual Convertible	18	27
					5.3L V8	13	16		2.0L 4-cyl. Auto Sedan	19	26
Canyon	2.9L 4-cyl. 2WD	18	24						2.0L 4-cyl. Auto Convertible and Sportcombi		24
	2.9L 4-cyl. 4WD	17	22	PONTIAC					2.8L V6 Manual	16	26
	3.7L 5-cyl. 2WD	16	22						2.8L V6 Auto	15	24
	3.7L 5-cyl. 4WD Manual	16	22	G5	2.2L 4-cyl. Manual	25	35				
	3.7L 5-cyl. 4WD Auto	15	21		2.2L 4-cyl. Auto	24	33	SATURN			
	3.7L 5-cyl. 4WD Auto Crew Cab	15	20	G5 XFE	2.2L 4-cyl. Manual	25	35				
	3.7L 5-cyl. 2WD Auto Chassis Cab	14	18					ASTRA	1.8L 4-cyl. Manual	24	32
				G6	2.4L 4-cyl.	22	33		1.8L 4-cyl. Auto	24	30
Canyon Cr		18	24		3.5L V6	18	29				
	3.7L 5-cyl.	16	22		3.6L V6	17	26	AURA	2.4L 4-cyl. Hybrid	26	37
					3.9L V6	15	22		2.4L 4-cyl.	22	33
Savana	4.3L V6 2WD	15	20						3.5L V6	18	29
	5.3L V8 2WD	14	18	G8	3.6L V6	17	25		3.6L V6	17	26
	5.3L V8 AWD	13	17		6.0L V8	15	24				
	5.3L V8 Conversion	12	16					SKY	2.0L 4-cyl. Manual	19	28
				Solstice	2.0L 4-cyl. Manual	19	28		2.0L 4-cyl. Auto	19	26
Sierra	4.3L V6 2WD	15	20		2.0L 4-cyl. Auto	19	27		2.4L 4-cyl. Manual	19	25
	4.3L V6 4WD	14	18		2.4L 4-cyl. Manual	19	25		2.4L 4-cyl. Auto	19	24
	4.8L V8 2WD	14	19		2.4L 4-cyl. Auto	19	24				
	4.8L V8 4WD	14	18					OUTLOC	K 3.6L V6 FWD	16	24
	5.3L V8 2WD	15	20	Vibe	1.8L 4-cyl. Manual	26	33		3.6L V6 AWD	16	22
	5.3L V8 4WD	14	19		1.8L 4-cyl. Auto	25	31				
	6.0L V8 2WD	13	18					VUE	2.4L 4-cyl. Hybrid	25	32
	6.0L V8 4WD	13	17						2.4L 4-cyl. FWD	19	26
	6.2L V8 2WD	12	19						3.5L V6 AWD	15	22
	6.2L V8 AWD	12	18						3.6L V6 FWD	16	24
									3.6L V6 AWD	16	22
Yukon	6.0L V8 2WD Hybrid	21	22								
	6.0L V8 4WD Hybrid	20	20								
	4.8L V8 2WD	14	19								
	5.3L V8 2WD	14	20								
	5.3L V8 4WD	14	19								
	6.2L V8 2WD	12	19								
Yukon XL	5.3L V8 2WD	14	20								
	5.3L V8 4WD	14	19								
	6.0L V8	12	17								
	6.2L V8 2WD	12	19								

PASSENGER CAR ASSEMBLY PLANT ASSIGNMENT

Assembly Location	Division	Brand
Bowling Green	CADILLAC CHEVROLET	XLR CORVETTE
Detroit/Hamtramck	BUICK CADILLAC	LUCERNE DTS
Fairfax	SATURN CHEVROLET BUICK BUICK	AURA MALIBU ALLURE* LACROSSE *Canada only
Lansing Grand River	CADILLAC CADILLAC CADILLAC	STS CTS CTS WAGON
Lordstown	CHEVROLET PONTIAC	COBALT G5
Orion	PONTIAC CHEVROLET	G6 MALIBU
Oshawa 1	CHEVROLET	CAMAR0
Oshawa 2	CHEVROLET	IMPALA
Ramos Arizpe	CHEVROLET	CHEVY
San Luis Potosi	CHEVROLET PONTIAC	AVEO G3/WAVE* *Canada only
Wilmington	PONTIAC SATURN	SOLSTICE SKY
Nummi (Joint Venture)	PONTIAC	VIBE

TRUCK ASSEMBLY PLANT ASSIGNMENT

Division	Brand
CHEVROLET GMC CADILLAC CHEVROLET GMC CADILLAC	TAHOE YUKON ESCALADE SUBURBAN YUKON XL ESCALADE ESV
CHEVROLET	C SERIES
GMC	C SERIES
CHEVROLET	T SERIES
GMC	T SERIES
CHEVROLET	SILVERADO REG
GMC	SIERRA REG
CHEVROLET	SILVERADO CREW
GMC	SIERRA CREW
CHEVROLET	SILVERADO REG
GMC	SIERRA REG
CHEVROLET	SILVERADO EXT
GMC	SIERRA EXT
GMC	W SERIES
CHEVROLET	W SERIES
SATURN	OUTLOOK
BUICK	ENCLAVE
GMC	ACADIA
CHEVROLET	SILVERADO EXT
GMC	SIERRA EXT
CHEVROLET	SILVERADO CREW
GMC	SIERRA CREW
	CHEVROLET GMC CADILLAC CHEVROLET GMC CADILLAC CHEVROLET GMC CHEVROLET CHEVROLET

Assembly Location	Division	Brand
Pontiac Assembly	CHEVROLET GMC CHEVROLET GMC	SILVERADO REG SIERRA REG SILVERADO EXT SIERRA EXT
Ramos Arizpe 2	CHEVROLET CADILLAC SATURN	HHR SRX VUE
Shreveport	CHEVROLET GMC HUMMER HUMMER	COLORADO CANYON H3 H3T
Silao Assembly Plant	CHEVROLET CADILLAC CHEVROLET GMC	AVALANCHE ESCALADE EXT SILVERADO CREW SIERRA CREW
Spring Hill	CHEVROLET	TRAVERSE
Toluca Assembly	CHEVROLET	SILVERAD0
Wentzville	CHEVROLET GMC	EXPRESS SAVANA
Cami (Joint Venture)	CHEVROLET GMC	EQUINOX TERRAIN
Mishawaka (Joint Venture)	HUMMER HUMMER	H2 SUV H2 SUT



Aveo — Chevrolet's entry-level vehicle — is available in the 4-door sedan model or the Aveo5 hatchback model. Both models comfortably seat five, and include plenty of extra features. The Aveo5 interior, with the cargo flexibility of a hatchback, includes up to 42 cubic feet of cargo space⁴. The fuel-efficient Ecotec 1.6L DOHC engine delivers EPA-estimated miles per gallon of 27 city and 34 highway with the manual transmission. Includes standard OnStar® 1-year Safe & Sound Plan² and available XM Radio³, features that are usually expected in larger, more expensive cars.

MODEL AVAILABILITY

	Aveo 4-door	Aveos Hatchback
LS	1TD69	1TD48
1LT	1TD69	1TD48
2LT	1TG69	1TG48

SPECIFICATIONS (inches unless otherwise stated)

of Lon to the (menes directly wise stated)			
Wheelbase	97.6	97.6	
Length	169.7	155.0	
Width	67.3	66.1	
Height	59.3	59.3	
Seating f/r	2/3	2/3	
Head room f/r	39.3/37.6	39.3/37.6	
Shoulder room f/r	53.6/52.8	53.6/52.8	
Leg room f/r	41.3/35.4	41.3/35.4	
Max. cargo vol.4 (cubic feet)	12.3	42.0	
Approx. fuel capacity (gallons)	12	12	

SELECTED STANDARD FEATURES

Safety and Security

- Advanced dual-stage front air bags with Passenger Sensing System¹
- Side-impact air bags¹ for driver and front passenger
- 3-point safety belts, all positions, with front seat height adjustment
- Child security rear door locks
- LATCH (Lower Anchors and Top tethers for CHildren) system
- Daytime Running Lamps
- OnStar® 1-year Safe & Sound Plan² (fleet delete available)
- Tire Pressure Monitoring System9

Interior

- Reclining cloth front bucket seats with driver height adjustment
- 60/40 split-folding rear seat
- Floor console
- Full instrumentation including tachometer
- Tilt adjustable steering column
- Padded visors with vanity mirrors
- 12-volt power outlet
- AM/FM stereo with digital clock and auxiliary input jack
- Air conditioning (LT)

a Door window dofo

- Rear-window defoggerCarpeted floor mats (LT)
- Rear cargo shade (Aveo5)

Mechanical

- Front-wheel drive
- Ecotec II 1.6L DOHC 16-valve 4-cylinder engine with 106 hp and 105 lb.-ft. of torque
- Oil Life Monitoring System
- Electronic throttle control
- 95-amp alternator
- 5-speed manual transmission
- Power front disc/rear drum brakes
- Independent front/semiindependent rear suspension
- Power rack-and-pinion steering
- Stainless steel exhaust system

Exterior

- Variable intermittent front windshield wipers
- Fold-away rearview mirrors
- P185/60R14 all-season tires
- Full bolt-on wheelcovers
- Rear spoiler (Aveo, Aveo5 2LT)

SELECTED OPTIONAL FEATURES

- Antilock brake system
- Leatherette seating surfaces
- Leather-wrapped steering wheel
- Driver Convenience Package includes Driver Information Center and steering wheelmounted audio controls (LT)
- Air conditioning provisions and kit for dealer install (LS)
- Cruise control
- Power and Convenience Package includes Remote Keyless Entry, power door locks, power windows and content theftdeterrent system
- Power sunroof
- Audio: CD/MP3 player, 6-speaker premium sound system, XM Radio³
- Oil pan heater
- 4-speed automatic transmission with hold control mode
- Front fog lamps
- 15-inch aluminum wheels
- P185/55R15 all-season tires

Shown with optional equipment

AVAILABLE EXTERIOR COLORS¹⁵





Chevrolet Cobalt offers both coupes and sedans in three different models. Its comfortable ride and long list of standard and available features make it particularly well suited to a wide variety of fleet customers.

MODEL AVAILABILITY

	Coupe	Seaan
Cobalt Base	1AV37	1AV69
Cobalt LS	1AK37	1AK69
Cobalt LT	1AL37	1AL69
Cobalt SS Turbocharged	1AP37	1AP69

SPECIFICATIONS (inches unless otherwise stated)

SI LUII IUATIUNS (IIICIIES UTILESS OTTIET WISE STATEU)				
Wheelbase	103.3	103.3		
Length	180.5	180.3		
Width	67.9	67.9		
Height	55.5	57.1		
Seating f/r	2/3	2/3		
Head room f/r	38.7/35.7	38.5/37.7		
Shoulder room f/r	53.0/49.0	53.0/51.4		
Leg room f/r	42.0/32.2	41.8/33.7		
Max. cargo vol.4 (cubic feet)	13.9	13.9		
Approx. fuel capacity (gallons)	13	13		

SELECTED STANDARD FEATURES

Safety and Security

- Dual-stage front air bags with Passenger Sensing System¹
- 3-point safety belts, all positions
- Child security rear door locks
- LATCH (Lower Anchors and Top tethers for CHildren) system
- StabiliTrak® stability enhancement system (SS only)
- PASS-Key III+ theft-deterrent system
- Daytime Running Lamps with automatic lamp control
- OnStar® 1-year Safe & Sound Plan² (fleet delete available)
- Tire Pressure Monitoring System⁹

Interior

- Reclining front bucket seats with driver height adjustment
- 60/40 split-folding rear seat
- Floor console includes 2 power outlets
- Rear and side window defoggers
- Full instrumentation including tachometer, outside temperature display and Driver Information Center
- Tilt adjustable steering column

- Air conditioning with air filtration (LS, LT)
- AM/FM stereo with CD/MP3 player, auxiliary input jack, XM Radio³ with 3-month trial (fleet delete available)

Mechanical

- Front-wheel drive
- 2.2L Ecotec DOHC 16-valve L4 with VVT — LS, LT
- 2.0L Ecotec Turbo DOHC 16-valve L4 with Direct Injection — SS Turbocharged
- 5-speed manual transmission
- Power front disc/rear drum brakes
- Electric power rack-and-pinion steering
- Stainless steel exhaust system

Exterior

- Intermittent speed-sensitive front windshield wipers
- P195/60R15 touring tires with inflator kit
- Full bolt-on wheelcovers
- Halogen headlamps

SELECTED OPTIONAL FEATURES

- Antilock brake system
- Leather-appointed front bucket seats
- Bluetooth® wireless technology for select compatible phones¹⁷
- Power door locks and Remote Keyless Entry
- Power sunroof
- Remote Vehicle Starter System
- Cruise control
- Sport Appearance Package (LT)
- MY LINK Package includes
 AM/FM stereo with CD player,
 MP3 playback and USB port,
 Bluetooth® wireless technology for select compatible phones¹¹,
 cruise control, leather-wrapped steering wheel mounted audio and cruise controls and leather-wrapped shift lever (1LT, requires OnStar®)
- Audio: Pioneer premium sound, USB port radio (LT)
- Traction control
- 4-speed automatic transmission
- 16- and 17-inch aluminum wheels
- Spare tire and wheel
- Rear spoiler





AVAILABLE EXTERIOR COLORS¹⁵



For detailed notes 1 through 17, <u>click here</u>.

Table of Contents

For more information, go to: gmfleet.com





Pontiac G3 is a sporty, five-door hatchback that includes up to 42 cubic feet of cargo space,⁴ while providing the best shoulder and hip room in the segment for seating five adults. G3 features an unusually rich mix of standard features for an entry-level car, along with available features – such as its large power sunroof – that are unexpected in the segment.

The fuel-efficient Ecotec 1.6L DOHC engine delivers an EPA estimated 27 mpg in the city and 34 mpg on the highway.

MODEL AVAILABILITY

	5-Door Hatchback	
G3	2TD48	

SPECIFICATIONS (inches unless otherwise stated)

Wheelbase	97.6
Length	155.0
Width	66.1
Height	59.3
Seating f/r	2/3
Head room f/r	39.3/37.6
Shoulder room f/r	53.6/52.8
Hip room f/r	51.6/52.8
Leg room f/r	41.3/35.4
Max. cargo vol.4 (cubic feet)	42.0
Approx. fuel capacity (gallons)	12

SELECTED STANDARD FEATURES

Safety and Security

- Advanced dual-stage front air bags with Passenger Sensing System¹
- Side-impact air bags¹ for driver and front passenger
- 3-point safety belts, all positions, with front seat height adjustment
- Child security rear door locks
- LATCH (Lower Anchors and Top tethers for CHildren) system
- Daytime Running Lamps
- OnStar® 1-year Safe & Sound Plan² (fleet delete available)
- Tire Pressure Monitoring System⁹

Interior

- Reclining cloth front bucket seats with driver height and lumbar adjustment
- 60/40 split-flip-and-fold rear seat
- Floor console
- Full instrumentation including tachometer
- Tilt adjustable steering column
- Padded visors with vanity mirrors
- 12-volt power outlet
- Air conditioning
- Rear-window defogger

AM/FM stereo with CD player, MP3 playback, 6 speakers, auxiliary

- input jack and digital clock
- Carpeted floor mats
- · Rear cargo shade

Mechanical

- · Front-wheel drive
- Ecotec 1.6L DOHC 16-valve 4-cylinder engine with 106 hp and 105 lb.-ft. of torque
- Oil Life Monitoring System
- Electronic throttle control
- 5-speed manual transmission
- Power front disc/rear drum brakes
- Independent front/semiindependent rear suspension
- Power rack-and-pinion steering
- Stainless steel exhaust system

Exterior

- Intermittent front windshield wipers
- Front fog lamps
- · Rear wiper with washer
- Fold-away rearview mirrors
- P185/60R14 all-season tires
- Full bolt-on wheelcovers
- Rear spoiler

SELECTED OPTIONAL FEATURES

- Antilock brake system
- Leatherette seating surfaces
- Preferred Package includes power windows, Remote Keyless Entry, power door locks and power outside mirrors and content theft deterrent
- Cruisin' Package includes cruise control, XM Radio³ and steering wheel mounted controls
- Sport Package includes leather wrapped shifter (manual transmission only), 15-inch wheels and tires, and leather wrapped steering wheel
- Power sunroof
- Oil pan heater
- 4-speed automatic transmission with hold control mode
- 15-inch aluminum wheels
- P185/55R15 all-season tires

AVAILABLE EXTERIOR COLORS¹⁵







Pontiac G5 provides buyers with an entry-level sports coupe with many standard features. Many safety features are standard, including head curtain side-impact air bags,¹ Tire Pressure Monitoring System,³ OnStar® with 1-year Safe & Sound Plan² and, on GT, StabiliTrak® stability enhancement system.

MODEL AVAILABILITY

	Coupe	
G5	2AL37	
G5 GT	2AN37	

SPECIFICATIONS (inches unless otherwise stated)

OI LOII IOATIONO (IIIOIIOO C	anicos otrici vico statos,	
Wheelbase	103.5	
Length	179.8	
Width	67.5	
Height	55.6	
Seating f/r	2/3	
Head room f/r	38.1/35.7	
Shoulder room f/r	53.1/49.3	
Leg room f/r	42.0/32.2	
Max. cargo vol.4 (cubic feet)	13.9	
Approx. fuel capacity (gallons)	13	

SELECTED STANDARD FEATURES

Safety and Security

- Dual-stage front air bags with Passenger Sensing System¹
- Head curtain side-impact air bags¹
- 3-point safety belts, all positions
- LATCH (Lower Anchors and Top tethers for CHildren) system
- OnStar® 1-year Safe & Sound Plan²
- PASS-Key III+ theft-deterrent system
- Daytime Running Lamps with automatic lamp control
- Tire Pressure Monitoring System⁹

Interior

- Reclining front bucket seats with driver height adjustment and manual lumber control
- 60/40 split-folding rear seat
- Floor console includes 2 power outlets
- Air conditioning with air filtration system
- Rear and side window defoggers
 Dever deer leaks and Remete
- Power door locks and Remote Keyless Entry

- Power windows
- Full instrumentation including tachometer, Driver Information Center and outside temperature display
- Tilt adjustable steering column
- AM/FM stereo with CD/MP3 player and auxiliary input jack
- XM Radio³ with 3-month trial

Mechanical

- Front-wheel drive
- 2.2L Ecotec WT DOHC 16-valve L4 engine with 150 hp
- 5-speed manual transmission
- Power front disc/rear drum brakes
- Electric power rack-and-pinion steering
- Stainless steel exhaust system

Exterior

- Intermittent speed-sensitive front windshield wipers
- P195/60R15 touring tires
- 15-inch steel wheels with full bolt-on wheelcovers
- · Rear spoiler

SELECTED OPTIONAL FEATURES

- Antilock brake system (G5)
- StabiliTrak® stability enhancement system (standard GT)
- Cruise control
- · Leather-appointed seating
- Heated front seats
- Power sunroof
- Remote Vehicle Starter System
- Audio: Pioneer premium 7-speaker sound system
- 4-speed automatic transmission
- 16- and 17-inch aluminum wheels
- Compact spare tire and wheel
- MyLink Package includes 1 year of OnStar Directions & Connections plan, 1 year of XM Radio Service, AM/FM stereo with CD player, MP3 playback and USB port, Bluetooth® wireless technology for select compatible phones¹⁷, 16-inch aluminum wheels, P205/55R16 touring blackwall tires, antilock brake system, leatherwrapped steering wheel, cruise control, steering wheel mounted audio and cruise controls, and leatherwrapped shift knob





AVAILABLE EXTERIOR COLORS¹⁵







The Pontiac Vibe is available in three models — Vibe, Vibe AWD and Vibe GT. Customers can choose a 1.8L VVT-i L4 engine with 132 horsepower or a 2.4L DOHC engine with 158 horsepower. The 2.4L engine is standard on AWD and GT models, and is optional on the base model. Vibe's roomy interior provides generous storage space with a 60/40-split rear seat that folds flat to create a 49.4-cubic-foot cargo area4. Numerous standard safety features are included.

NEW FOR 2010

- Available Cargo Management Package includes Rear Cargo Storage System and front passenger flat-folding seatback with rear table surface and vertical adjust head restraint
- Available Sun and Wheels Package, includes power sunroof and 17-inch 5-spoke bright machine-faced aluminum wheels

MODEL AVAILABILITY

	Compact Crossover	
Vibe	2SL26	
Vibe AWD	2SM26	
Vibe GT	2SN26	
	hes unless otherwise stated)	
Wheelhase	102 4	

of Lott to the finding of	illicoo otiloi wioc otateuj	
Wheelbase	102.4	
Length	172	
Width	69.5	
Height	61.0	
Seating f/r	2/3	
Head room f/r	40.5/39.4	
Shoulder room f/r	53.3/52.6	
Leg room f/r	41.6/36.2	
Max. cargo vol.4 (cubic feet)	49.4	
Approx. fuel capacity (gallons)	13	

SELECTED STANDARD FEATURES

Safety and Security

- Dual-stage frontal and sideimpact air bags with Passenger Sensing System¹
- Head curtain side-impact air bags¹
- 3-point safety belts, all positions; height-adjustable in front
- Child security rear door locks
- LATCH (Lower Anchors and Top tethers for CHildren) system
- OnStar® 1-year Safe & Sound Plan²
- Daytime Running Lamps with automatic lamp control
- StabiliTrak® stability enhancement system
- Tire Pressure Monitoring System⁹

Interior

- Front bucket seats with driver height adjustment
- 60/40 split-folding rear seat
- Floor console
- Full instrumentation including tachometer and outside temperature display
- Tilt and telescoping adjustable steering column

- Storage compartments and rear cargo tie-downs
- 115-volt, 3-prong power outlet
- AM/FM stereo with CD player and XM Radio³ with 3-month trial
- Electric rear window defogger

Mechanical

- Front-wheel drive
- 1.8L VVT-i L4 engine with 132 hp
- 5-speed manual transmission
- Power 4-wheel disc antilock brake system
- Front independent suspension with stabilizer bar
- Rear suspension is torsion beam (Vibe) or double wishbone suspension (AWD, GT); rear stabilizer bar
- Power rack-and-pinion steering

Exterior

- Power adjustable mirrors
- P205/55R16 all-season tires
- Full bolt-on wheelcovers
- · Rear liftgate with glass
- Intermittent front and rear wipers

SELECTED OPTIONAL FEATURES

- Air conditioning with air filtration system
- Rear cargo cover
- Cargo Management Package includes Rear Cargo Storage System, front passenger flatfolding seatback/rear table surface and vertical adjust head restraint
- Theft-deterrent alarm system
- Preferred Package includes Remote Keyless Entry, power door locks, power windows, cruise control, rear variable intermittent wipers
- Power sunroof
- Audio: MP3 player, Monsoon premium sound, steering wheel audio controls
- 2.4L WT-i L4 engine with 158 hp
- 4-speed or 5-speed automatic transmission
- Fog lamps
- 17- and 18-inch aluminum wheels
- Luggage rack with center rails





AVAILABLE EXTERIOR COLORS¹⁵



For detailed notes 1 through 17, click here.

Table of Contents)

For more information, go to: gmfleet.com





The ASTRA brings a decidedly European flavor to the North American compact car market. It is packed with a wide range of standard equipment and safety features, and delivers sporty performance. ASTRA is offered in 3-Door and 5-Door models.

MODEL AVAILABILITY

	3-Door	5-Door
ASTRA XE	_	ZAR48 (1SB)
ASTRA XE - Preferred	_	ZAR48 (1SP)
ASTRA XR	ZAT08	ZAT48 (1SB)
ASTRA XR - Touring	ZAT08	ZAT48 (1ST)

SPECIFICATIONS (inches unless otherwise stated)

oo ouron moo olaloa,	
102.9	102.9
170.5	170.5
69.0	69.0
55.8	57.4
2/3	2/3
37.8/36.6	38.9/38.3
53.9/52.7	53.9/52.8
42.3/35.0	42.0/35.3
19.5	19.8
12	12
	170.5 69.0 55.8 2/3 37.8/36.6 53.9/52.7 42.3/35.0 19.5

SELECTED STANDARD FEATURES

Safety and Security

- Dual-stage front, side-impact and head curtain side-impact air bags¹ with Passenger Sensing System
- OnStar® 1-year Safe & Sound Plan²
- Theft-deterrent system
- LATCH system for child safety seats in all rear seating positions
- Daytime Running Lamps and automatic lamp control
- Locking fuel filler door
- Pedal release system
- Tire Pressure Monitoring System⁹

Interior

- Front reclining bucket seats with active, adjustable and removable head restraints
- Rear 60/40 split-folding seat with retractable dual cupholders
- Cruise control
- Power windows
- Rake/telescoping adjustable steering column
- Front floor console with cupholder and power outlet

- AM/FM stereo with CD player and speed-compensated volume
- Carpeted front and rear floor mats with front retention feature
- Remote Keyless Entry
- Driver Information Center with outside temperature display
- Visors with illuminated vanity mirrors
- Overhead sunglass storage areas

Mechanical

- Front-wheel drive
- 1.8L WT DOHC 4-cylinder engine with 138 horsepower
- 5-speed manual transmission
- 4-wheel disc antilock brake system
- Independent front and torsion beam axle rear suspension
- Electro-hydraulic power steering

Exterior

- Rain-sensing intermittent front windshield wipers; rear wiper
- P205/55R16 all-season tires
- Steel wheels with full covers
- Outside heated power mirrors

SELECTED OPTIONAL FEATURES

- Premium Trim: leather seat surfaces, leather-wrapped steering wheel, heated front seats with manual lumber, premium door insert (5-Door XR, 3-Door XR)
- Sport Handling: 17-inch machined alloy wheels, StabiliTrak® vehicle stability enhancement system, lowered sport-tuned suspension with quick-ratio electro-hydraulic power steering (5-Door XR)
- Advanced Audio: 6-disc CD/MP3 player, 7 premium speakers with 7-band equalizer and enhanced Driver Information Center display
- Air conditioning with particulate filter (5-Door XE)
- Dual panel sunroof (5-Door only)
- StabiliTrak® vehicle stability enhancement system (5-Door only)
- 16-inch alloy wheels (5-Door XE)
- 18-inch alloy wheels (3-Door XR)
- 4-speed automatic transmission
- Cloth heated front seats



AVAILABLE EXTERIOR COLORS¹⁵







The all-new 2010 LaCrosse is an entirely modern luxury sedan that combines sculpted design, a luxurious interior, personal technologies and responsive perorformance. Many features are standard, offering fleet customers a premium midsize sedan that only Buick can provide. CXL includes heated leather seats, dual-zone automatic climate control, fog lamps and turn indicators in the mirrors and is available with all-wheel drive. CXS has a 3.6-liter, direct-injection V6 that produces 280 hp and 261 lb-ft of torque, plus it's equipped with real-time active damping suspension, heated and cooled leather seats and chrome-plated 18-inch wheels. Nineteen-inch wheels are optional.

MODEL AVAILABILITY

	Sedan
LaCrosse CX	4GE69
LaCrosse CXL FWD	4GM69
LaCrosse CXL AWD	4GG69
LaCrosse CXS	4GT69

SPECIFICATIONS (inches unless otherwise stated)

Wheelbase	111.7	
Length	196.9	
Width	73.1	
Height	59.2	
Seating f/r (max.)	2/3	
Head room f/r	38.0/37.3	
Shoulder room f/r	57.4/56.0	
Leg room f/r	41.7/40.5	
Max. trunk vol.4 (cubic feet)	13.3(CX,CL), 12.8 (CXS)	
Approx. fuel capacity (gallons)	18 (19 with AWD)	

Rear styling features jewel-like taillamps and Bright Chrome license plate frame with prominent Buick logo.







Safety and Security

- Dual-stage front and head curtain side-impact air bags with Passenger Sensing System¹
- 3-point safety belts, all positions
- Rear child security locks
- OnStar® 1-year Directions & Connections Plan² with Turn-by-Turn Navigation8
- PASS-Key III theft-deterrent system
- Content theft alarm
- . Daytime Running Lamps and Twilight Sentinel®
- Tire Pressure Monitoring System⁹
- StabiliTrak® stability enhancement system with full-function traction control
- Antilock brake system with traction control

Interior

- QuietTunina™
- Front bucket seats with 8-way power driver seat
- Floor console
- Single-zone automatic climate control and air filtration system

- Full instrumentation including tachometer, Driver Information Center, compass
- Ice Blue ambient lighting
- Cruise control
- Remote Keyless Entry
- Tilt/telescoping adjustable steering column
- Programmable power door locks
- AM/FM stereo with CD. XM Radio³ 3-month trial and digital clock

Mechanical

- Front-wheel drive
- 3.0L V6 with 255 hp (CX, CXL)
- 3.6L V6 with 280 hp (CXS)
- 6-speed automatic transmission
- Power 4-wheel disc brakes
- 4-wheel independent suspension
- Power rack-and-pinion steering; magnetic on CXL and CXS

Exterior

- Intermittent front windshield wipers with flat blades
- Power, heated outside rearview mirrors
- P245/50R17 all-season tires

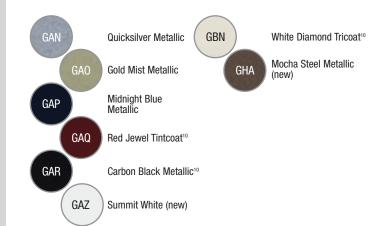
SELECTED OPTIONAL FEATURES

- Comfort and Convenience Package #1 includes dual-zone automatic climate control, inside rearview auto-dimming mirror, Bluetooth® wireless technology for select compatible phones¹⁷, driver 2-way power lumbar, remote vehicle starter system, front passenger 8-way power seat, Universal Home Remote (CX)
- Comfort and Convenience Package #2 includes Ultrasonic Rear Parking Assist, memory settings and outside heated power-adjustable, powerfolding mirrors (CXL)
- Driver Confidence Package includes Head-Up Display, Side Blind Zone alert, Xenon HID headlamps with Adaptive Forward Lighting (late availability)
- Rearview camera
- Auto-dimming outside rearview mirrors
- Leather-appointed seating
- Heated front seats
- Oversized power sunroof
- All-wheel drive
- 17- or 18-inch aluminum wheels



Available connectivity features include Bluetooth for phone, voice-activated touch-screen navigation with 40GB Hard Drive Device, voice-recognition, USB port, 2GB flash drive, 120V power outlet, rear seat entertainment system with dual DVD displays, XM NavTraffic and OnStar eNav and **Destination Download.**

Audio system choices include a standard 7-speaker AM/FM/ CD/MP3 player and available 384-watt harman/kardon 11-speaker system.









Chevrolet Impala remains a midsize favorite for fleet buyers. It has large car room, utility and value, with premium quality features and attention to detail. Impala's available flip-and-fold-flat rear seats provide a variety of uses for passengers and/or cargo.

NEW FOR 2010

 Convenience Package is now available on LT and includes Universal Home Remote, inside rearview auto-dimming mirror and outside heated power-adjustable mirrors

MODEL AVAILABILITY

	Sedan	
Impala LS	1WB19	
Impala LT	1WT19	
Impala LTZ	1WU19	

SPECIFICATIONS (inches unless otherwise stated)

Wheelbase	110.5
Length	200.4
Width	72.9
Height	58.7
Seating f/r (max.)	3/3
Head room f/r	39.4/37.8
Shoulder room f/r	58.7/58.6
Leg room f/r	42.3/37.6
Max. cargo vol.4 (cubic feet)	18.6
Approx. fuel capacity (gallons)	17







Safety and Security

- Dual-stage front and side-impact air bags with Passenger Sensing System¹
- Head curtain side-impact air bags¹
- 3-point safety belts, all positions (except front center)
- LATCH (Lower Anchors and Top tethers for CHildren) system
- · Rear door child security locks
- OnStar® 1-year Safe & Sound Plan² (fleet delete available)
- PASS-Key III+ theft-deterrent system
- Daytime Running Lamps and automatic lamp control
- Tire Pressure Monitoring System9

Interior

- Front bucket seats
- 6-way power driver seat with ratcheting lumbar control
- Dual-zone manual climate control with filtration
- Cruise control
- Programmable power door locks
- Full instrumentation including Driver Information Center
- Remote Keyless Entry

- Tilt adjustable steering column
- Visor vanity mirrors
- Power windows
- AM/FM stereo with CD/MP3 and auxiliary input jack
- XM Radio³ with a 3-month trial (fleet delete available)

Mechanical

- Front-wheel drive
- 3.5L VVT V6 with 211 hp and FlexFuel capability (LS, LT)
- 3.9L VVT V6 with 233 hp and FlexFuel capability (LTZ)
- 4-speed automatic transmission
- Oil Life Monitoring System
- StabiliTrak® stability enhancement system
- Power 4-wheel disc antilock brake system with traction control
- 4-wheel independent suspension
- Power rack-and-pinion steering
- Battery rundown protection and retained accessory power

Exterior

- Power outside rearview mirrors
- P225/60R16 all-season tires
- Full bolt-on wheelcovers

SELECTED OPTIONAL FEATURES

- LT trim includes: leather-wrapped steering wheel with audio controls; Bluetooth® wireless technology for select compatible phones¹⁷; cargo net; Deluxe Driver Information Center with compass and outside temperature gauge; floor mats; integral fog lamps; remote vehicle starter system and 16-inch aluminum wheels
- LTZ trim upgrades LT equipment to include: heated, leather-appointed, 8-way driver and 6-way passenger power front seats; Bose premium 8-speaker audio system; flip-andfold flat rear seat; auto-dimming, inside rearview mirror; heated outside power mirrors; 18-inch machined-face aluminum wheels with W-rated, performance tires; Luxury-tuned suspension and Universal Home Remote
- Convenience Package (LT only)
- Luxury Edition Package (LT only)
- Front seat options: front split-bench seats, leather bucket seat surfaces, heated, 8-way power driver
- Power sunroof



Impala's standard V6 engines have E85 FlexFuel capability that allows the vehicle to run on either gasoline or E85 — a blend of 85% ethanol and 15% gasoline or a combination of both. E85 is a cleaner-burning, mostly renewable fuel source that can be made from U.S.-grown organic materials. It helps reduce greenhouse gases and can enhance the nation's economy and energy independence. Visit gm.com/biofuels to see if there is an E85 station near you.





The Malibu sets a high standard in class, quality, confidence and control for the midsize segment. It has expressive styling, exciting powertrain combinations and technology advancements.

NEW FOR 2010

- 17-inch Chrome-Tech aluminum wheels included on 2LT
- 2.4L Ecotec engine, includes E85 FlexFuel capability, a blend of 85% ethanol and 15% gasoline (fleet only)

FOR INFORMATION ON THE MALIBU HYBRID (VERY LIMITED AVAILABILITY), SEE THE HYBRID SECTION.

MODEL AVAILABILITY

	Sedan	
Malibu LS	1ZG69	
Malibu 1LT	1ZH69	
Malibu 2LT	1ZJ69	
Malibu LTZ	1ZK69	

SPECIFICATIONS (inches unless otherwise stated)

Wheelbase	112.3
Length	191.8
Width	70.3
Height	57.1
Seating	2/3
Head room f/r	39.4/37.2
Shoulder room f/r	55.9/53.9
Leg room f/r	42.2/37.6
Max. cargo vol.4 (cubic feet)	15.1
Approx. fuel capacity (gallons)	16

SELECTED STANDARD FEATURES

Safety and Security

- Dual-stage front, side-impact and head curtain side-impact air bags with Passenger Sensing System¹
- LATCH (Lower Anchors and Top tethers for CHildren) system
- Rear door child security locks
- OnStar® 1-year Directions & Connections Plan² with Turn-by-Turn Navigation³ and Automatic Crash Response (fleet delete available on 1FL and 1LT)
- StabiliTrak® stability enhancement system with traction control
- PASS-Key III+ theft-deterrent system
- Daytime Running Lamps and automatic lamp control
- Tire Pressure Monitoring System9

Interior

- Front bucket seats with driver power lumbar control and power height adjustment
- Rear 60/40 split-folding seats
- Console with sliding armrest
- Driver Information Center
- Cruise control

Tilt/telescoping adjustable

- steering column
 AM/FM stereo with CD/MP3,
 XM Radio³ with a 3-month trial (fleet delete available 1FL, 1LT)
- Remote Keyless Entry
- Programmable power door locks

Mechanical

- Front-wheel drive
- 2.4L Ecotec 4-cylinder with 169 hp
- 4-speed automatic transmission (LS)
- 6-speed automatic transmission (1LT, 2LT, LTZ)
- 4-wheel disc antilock brake system
- Independent front and rear suspension
- Variable-effort electric power steering assist

Exterior

- Intermittent front windshield wipers
- P215/55R17 touring tires
- Folding, power rearview mirror
- Acoustic laminated glass

SELECTED OPTIONAL FEATURES

- Seating options: 6- or 8-way power driver, leather seating surfaces, heated seats, UltraLux seating
- Automatic climate control
- Rear power center (110-volt AC 3-prong outlet)
- Audio options: USB port radio, Premium Sound System, steering wheel controls
- Bluetooth® wireless technology for select compatible phones¹7
- Rear window sunshade
- 3.5L V6 with 219 hp
- 3.6L VVT V6 with 252 hp
- FlexFuel capability for 2.4L or 3.5L engine
- Power sunroof
- 17- and 18-inch aluminum wheels
- Remote Vehicle Starter System
- LED taillamps (LTZ)













Pontiac G6, with a fun and spirited driving experience, offers fleet customers a full range of coupes, sedans and convertibles. Many safety and convenience features are standard equipment for 2010.

NEW FOR 2010

 2.4L 4-cylinder MFI Ecotec aluminum engine with E85 FlexFuel (a blend of 85% ethanol and 15% gasoline) capability is standard on G6 Sedan and Coupe with specific emission restrictions

MODEL AVAILABILITY

Coupe	Sedan	Convertible		
2ZG37	2ZG69	_		
_	_	2ZH67		
2ZM37	2ZM69	_		
SPECIFICATIONS (inches unless otherwise stated) Wheelbase 112.3 112.3 112.3				
		112.3		
189.1	189.0	189.1		
70.4	70.6	70.6		
56.4	57.1	56.7		
2/2	2/3	2/2		
38.9/36.3	39.0/36.5	38.4/36.1		
54.2/51.1	55.4/55.4	54.0/44.8		
42.2/35.8	42.2/37.6	42.2/34.2		
12.0	14.0	12.6		
16	16	16		
	2ZG37 — 2ZM37 unless otherw 112.3 189.1 70.4 56.4 2/2 38.9/36.3 54.2/51.1 42.2/35.8 12.0	2ZG37 2ZG69 2ZM37 2ZM69 unless otherwise stated) 112.3 112.3 189.1 189.0 70.4 70.6 56.4 57.1 2/2 2/3 38.9/36.3 39.0/36.5 54.2/51.1 55.4/55.4 42.2/35.8 42.2/37.6 12.0 14.0		

SELECTED STANDARD FEATURES

Safety and Security

- Dual-stage front, side-impact and head curtain side-impact air bags with Passenger Sensing System¹ (head curtain not available on Convertible)
- 3-point safety belts
- LATCH (Lower Anchors and Top tethers for CHildren) system
- PASS-Key III+ theft-deterrent system
- Daytime Running Lamps and automatic lamp control
- OnStar® 1-year Safe & Sound Plan² (fleet delete available)

Interior

- Front reclining bucket seats
- 60/40 split-folding rear seat (except Convertible)
- 4-way power driver seat adjuster with ratcheting lumbar
- Front console with armrest and storage
- AM/FM stereo with CD/MP3, auxiliary input jack, XM Radio³ with a 3-month trial
- Programmable power door locks
- Air conditioning

 Full instrumentation including Driver Information Center

Mechanical

- Front-wheel drive
- Ecotec 2.4L 4-cylinder engine with 164 hp and FlexFuel capability (G6)
- 3.5L VVT V6 with 219 hp and FlexFuel capability (GT)
- 3.6L VVT V6 with 252 hp (GXP)
- 4-speed automatic transmission
- Power 4-wheel disc antilock brake system
- Full-function traction control
- 4-wheel independent suspension
- StabiliTrak® stability enhancement system
- Electric power rack-and-pinion steering; hydraulic on GT, GXP

Exterior

- Intermittent front windshield wipers with flat blades
- Power rearview mirrors
- 17-inch touring tires
- Wheelcovers (Coupe, Sedan); aluminum wheels (Convertible)

SELECTED OPTIONAL FEATURES

- Leather seating surfaces
- Heated front seats
- 6-way power driver seat
- Cruise control
- Remote Keyless Entry
- Remote Vehicle Starter System
- Audio: USB port, Monsoon premium system, steering wheel-mounted controls
- Bluetooth® wireless technology for select compatible phones¹⁷
- MY LINK Package with OnStar® Directions & Connections Plan, XM Radio with 1-year service, radio USB port and Bluetooth® wireless technology for select compatible phones¹⁷
- FlexFuel capability with 3.5L V6
- 3.9L VVT V6 engine
- 6-speed automatic transmission (standard G6 Coupe and GXP)
- Sport Packages for G6, GT Convertible
- Street Edition for GXP
- Rear spoiler
- 17- and 18-inch aluminum wheels
- Power sunroof











The G8 has progressive styling highlighted by strong Pontiac design cues, such as a dual-port grille, fog lamps, bold wheels and a confident, wheels-at-the-corners stance. The G8 has received amazing media critical acclaim for styling, interior spaciousness, handling and performance and is now available as the G8 Sedan, G8 GT and G8 GXP.

NEW FOR 2010

- G8 Sedan Comfort & Sound Package (PDD) now includes the cargo net and compact spare tire (inflator kit now standard equipment on Sedan) in addition to the previous content
- G8 Sedan now has standard black window surrounds replacing chrome
- All G8's have standard Automatic Up and Down front windows; rear windows remain with Automatic Down
- 18-inch Summer Performance tires discontinued

MODEL AVAILABILITY

	Segan
G8 V6	2ER69
G8 GT V8	2EC69
G8 GXP V8	2EP69

SPECIFICATIONS (inches unless otherwise stated)

OI LOII IOMI IONO (IIIOIIO3 C	illioss otiloi wiso statou)	
Wheelbase	114.8	
Length	196.1	
Width	74.8	
Height	57.7	
Seating (max.)	2/3	
Head room f/r	38.7/38.0	
Shoulder room f/r	59.1/59.1	
Leg room f/r	42.2/39.4	
Max. cargo vol.4 (cubic feet)	17.5	
Approx. fuel capacity (gallons)	19	

SELECTED STANDARD FEATURES

Safety and Security

- Dual-stage front, side-impact and head curtain side-impact air bags with Passenger Sensing System¹
- Child security rear door locks
- LATCH (Lower Anchors and Top tethers for CHildren) system
- OnStar® 1-year Safe & Sound Plan²
- StabiliTrak® stability enhancement system
- Daytime Running Lamps and automatic lamp control

Interior

- Highly bolstered front bucket seats with 4-way power adjustment
- Rear seat with dual pop-out cup holders and pass-through
- Driver Information Center
- Air conditioning
- Tilt/telescoping adjustable steering column
- AM/FM stereo with CD, Blaupunkt 7-speaker system, auxiliary input jack, XM Radio³ with a 3-month trial, steering wheel controls
- Cruise control

- Bluetooth® wireless technology for select compatible phones¹⁷
- Remote Vehicle Starter System (NA GXP with manual)
- Programmable power door locks

Mechanical

- · Rear-wheel drive
- 3.6L DOHC V6 engine
- True dual exhausts with chrome outlets
- Automatic transmission with Sport and Driver Shift modes
- 4-wheel disc antilock brake system with vented rotors, electronic Brake Assist and Brake Force Distribution
- All-speed traction control
- Independent front and rear suspension
- Trunk-mounted battery
- Power rack-and-pinion steering

Exterior

- Intermittent front windshield wipers
- Projector beam headlamps
- Fog lamps
- 18-inch aluminum wheels

SELECTED OPTIONAL FEATURES

- Seating options: 6-way power adjustable, leather seating surfaces, heated seats, two-tone inserts (GT and GXP only)
- Dual-zone automatic climate control (standard on GT and GXP)
- Audio options: 230-watt Blaupunkt 11-speaker system with 6.5-in. diagonal LCD color display (standard on GT and GXP)
- 6.0L V8 with 355 hp with Active Fuel Management[™] and 6-speed automatic transmission
- 6.2L V8 with 415 hp and standard 6-speed automatic transmission (GXP)
- 6-speed manual transmission (optional on GXP only)
- 6-speed automatic transmission with manual mode
- Limited slip differential (available on GT and GXP only)
- 19-inch aluminum wheels (optional on GT; unique wheel standard on GXP)
- 19-inch Summer Performance tires (GT and GXP only)
- 18-inch all-season tires
- Power, tilt/sliding sunroof





AVAILABLE EXTERIOR COLORS¹⁵



For detailed notes 1 through 17, <u>click here</u>.

Table of Contents

For more information, go to: gmfleet.com





The Saturn AURA is a European-influenced midsize sedan with a highly refined interior. StabiliTrak® is standard on all models.

NEW FOR 2010

- Introduction of 3 new models: XE-4 Preferred, XR-4 Premium and XR-V6 Premium
- Tire inflation kit is now standard on all AURA models
- Outside, power-adjustable Black folding mirrors

MODEL AVAILABILITY

	Seuan	
AURA XE-4	ZZS69	
AURA XE-4 Preferred	ZZS69	
AURA XR-4	ZZV69	
AURA XR-4 Premium	ZZV69	
AURA XR-V6	ZZX69	
AURA XR-V6 Premium	ZZX69	

SPECIFICATIONS (inches unless otherwise stated)

CI ZOII OI I CI (III CI I CI I	arriodo otrior vilos otatoa,	
Wheelbase	112.3	
Length	190.9	
Width	70.3	
Height	57.6	
Seating	2/3	
Head room f/r	39.4/37.4	
Shoulder room f/r	55.9/54.0	
Leg room f/r	42.2/37.6	
Max. cargo vol.⁴ (cubic feet)	14.9	
Approx. fuel capacity (gallons)	16	

SELECTED STANDARD FEATURES

Safety and Security

- Dual-stage front, side-impact and head curtain side-impact air bags with Passenger Sensing System¹
- LATCH (Lower Anchors and Top tethers for CHildren) system
- · Rear door child security locks
- OnStar® 1-year Safe & Sound Plan²
- PASS-Key III+ theft-deterrent system
- Daytime Running Lamps and automatic lamp control
- Tire Pressure Monitoring System⁹
- StabiliTrak® stability enhancement system with traction control

Interior

- Bucket seats, driver power height adjuster, manual lumbar control
- Rear 60/40 split-folding seats
- Console with sliding armrest, power outlets, storage
- Driver Information Center
- Air conditioning
- Cruise control
- Tilt/telescopic adjustable steering column

AM/FM stereo with CD/MP3,

- auxiliary input jack, steering wheel controls, XM Radio³ with a 3-month trial
- Remote Keyless Entry
- Power windows
- 2 power outlets

Mechanical

- · Front-wheel drive
- Ecotec 2.4L 4-cylinder with 169 hp (XE)
- 3.6L WT V6 DOHC, 252 hp (XR)
- 6-speed automatic transmission with TAPshift manual shift control
- 4-wheel disc antilock brake system
- Independent front and rear suspension
- Variable-effort power steering (4-cylinder)

Exterior

- Intermittent front windshield wipers
- 17-inch touring tires
- Folding, power outside rearview mirror

SELECTED OPTIONAL FEATURES

- Seating options: 8-way power driver, leather seating surfaces, heated seats
- Universal Home Remote
- Audio options: 6-disc CD changer, rear audio, Saturn Advanced Audio System
- Bluetooth® wireless technology for select compatible phones¹7
- Power sunroof
- 17- and 18-inch alloy wheels
- Remote Vehicle Starter System









Buick Lucerne is so well-equipped, very few choices are needed. Just pick a model – CX, CXL, Special Edition or Super; then choose an option package – Driver Confidence or Comfort & Convenience. Available safety features include Lane Departure Warning and Side Blind Zone Alert options.

NEW FOR 2010

- Super appearance expanded across CX and CXL models, including colorkeyed front and rear fascias and body-color rocker panel moldings
- Fog lamps are now standard on all models

MODEL AVAILABILITY

	Segan	
Lucerne CX	4HP69	
Lucerne CXL	4HD69	
Lucerne Special Edition	4HD69	
Lucerne Super	4HF69	

SPECIFICATIONS (inches unless otherwise stated)

CI ECHI ICITIC (IIICITICO di	nood other wide otatoa)	
Wheelbase	115.6	
Length	203.2	
Width	73.8	
Height	58.0	
Seating f/r (max.)	3/3	
Head room f/r	39.5/37.7	
Shoulder room f/r	58.0/57.0	
Leg room f/r	42.5/41.4	
Max. cargo vol.4 (cubic feet)	17.0	
Approx. fuel capacity (gallons)	18	

SELECTED STANDARD FEATURES

Safety and Security

- Dual-stage front air bags, sideimpact air bags and head curtain side-impact air bags¹
- 3-point safety belts
- · Rear child security door locks
- OnStar® 1-year Directions & Connections Plan² with Turn-by-Turn Navigation⁸ (fleet delete available)
- PASS-Key III theft-deterrent system
- Tire Pressure Monitoring System⁹
- Daytime Running Lamps and Twilight Sentinel®

Interior

- QuietTuning™
- Front bucket seats with center storage/armrest
- 5-passenger seating
- Air conditioning with air filtration system
- Cruise control
- Programmable power door locks
- Driver Information Center with compass
- Remote Keyless Entry
- Tilt adjustable steering column

AM/FM stereo with CD/MP3,
 6 speakers and auxiliary input jack, XM Radio³ with a 3-month trial (fleet delete available)

Mechanical

- Front-wheel drive
- 3.9L V6 with FlexFuel capability (CX, CXL)
- 4.6L Northstar NHP V8 (Super)
- 4-speed automatic transmission
- Power 4-wheel disc antilock brake system with Dynamic Rear Proportioning and full-function traction control
- 4-wheel independent suspension with automatic level control
- Power rack-and-pinion steering
- 4-channel StabiliTrak® stability enhancement system

Exterior

- Fog lamps with projector beam
- Intermittent front windshield wipers with flat blades
- Laminated front and rear side door glass
- Power heated rearview mirrors
- 17-inch aluminum wheels

SELECTED OPTIONAL FEATURES

- 4-channel StabiliTrak® stability enhancement system
- Seats: 8-way power front seats with 4-way lumbar, heated front outboard seats, heated and cooled front seats, memory, 6-passenger split-bench seat with fold-down inboard armrest, leather seating surfaces
- Dual-zone automatic climate control
- Heated steering wheel
- Audio: 6-disc CD changer, harman/kardon® premium audio system, navigation system¹¹
- XM NavTraffic
- Bluetooth® wireless technology for select compatible phones¹¹ (option on CX1, included on CX2, CXL. Super)
- Magnetic Ride Control and Magnasteer variable-assist power steering (standard Super)
- Lane Departure Warning
- Side Blind Zone Alert
- Ultrasonic Rear Parking Assist
- Remote Vehicle Starter System
- 17- and 18-inch aluminum wheels





AVAILABLE EXTERIOR COLORS¹⁵



For detailed notes 1 through 17, <u>click here</u>.

Table of Contents

For more information, go to: gmfleet.com







Aggresssive and elegant, expressive and sophisticated, the Cadillac CTS exudes a dramatic design presence. Added performance comes from the optional all-wheel-drive configuration and the CTS-V model. The CTS Sport Wagon model is new for 2010.

NEW FOR 2010

- CTS Sport Wagon model available
- Air filtration system, automatic cabin odor filtration available
- Sueded steering wheel rim and shift knob available on CTS-V
- Wood Trim Package available
- •19-inch x 8.5-inch polished aluminum wheels with P245/45ZR19 Y-rated summer performance blackwall tires available
- New 3.0L V6 SIDI DOHC VVT engine standard

MODEL AVAILABILITY

	Sedan	Wagon
CTS RWD	6DM69	6DM35
CTS AWD	6DG69	6DG35
CTS RWD Direct Injection	6DP69	6DP35
CTS AWD Direct Injection	6DH69	6DH35
CTS-V	6DN69	

SPECIFICATIONS (inches unless otherwise stated)

113.4	113.4
191.6	191.3
72.5	72.6
58.0	59.1
2/3	2/3
38.8/37.2	38.8/37.2
56.7/54.7	56.7/56.3
42.2/35.9	42.4/35.9
13.6	58.0
18	18
	191.6 72.5 58.0 2/3 38.8/37.2 56.7/54.7 42.2/35.9 13.6

The new 3.0-liter spark-ignition direct injection (SIDI) V-6 generates an estimated 255 horsepower and 211 lb.-ft. of torque









Safety and Security

- Dual-stage, dual-depth front, sideimpact and head curtain sideimpact air bags with Passenger Sensing System¹
- Rear door child security locks
- OnStar® 1-year Directions & Connections Plan² with Turn-by-Turn Navigation⁸
- PASS-Key III theft-deterrent system
- Daytime Running Lamps and Twilight Sentinel®
- StabiliTrak® stability enhancement system
- Tire Pressure Monitoring System⁹

Interior

- Front bucket seats with driver 8-way power adjustment
- Rear seat center armrest pass-through
- Dual-zone automatic climate control
- Cruise control
- Remote Keyless Entry
- Auto-dimming rearview mirror
- Tilt/telescoping adjustable steering column

- AM/FM stereo with CD/MP3, XM Radio³ with a 3-month trial, steering wheel controls, Bose speaker system
- Programmable power door locks

Mechanical

- · Rear-wheel drive
- 3.0L V6 SIDI DOHC VVT engine with 255 HP and 211 lb.-ft. torque
- 6-speed manual transmission
- 4-wheel disc antilock system with electronic parking brake
- Full-function traction control
- Independent 4-wheel suspension
- Power rack-and-pinion steering

Exterior

- Intermittent windshield wipers
- Halogen headlamps with wiper activation
- Folding, heated power rearview mirrors
- P235/55R17 H-rated all-season tires
- 17-inch painted aluminum wheels

SELECTED OPTIONAL FEATURES

- All-wheel drive
- Seating options: 10-way power driver seat with power lumbar, rear split folding seats, heated seats, heated/ventilated seats, memory, Recaro performance seats (CTS-V)
- Universal Home Remote
- Audio options: 6-disc CD changer, touch-screen navigation,¹¹ audio DVD player and hard drive, 5.1 Surround Sound
- 3.6L VVT Direct Injection V6 with 304 hp
- 6.2L WT V8 (CTS-V)
- 6-speed automatic transmission
- Performance Braking System
- Sport and Performance Handling Suspensions
- Ultrasonic Rear Parking Assist
- Passive Entry System with Remote Vehicle Starter System
- Double-sized Ultraview power sunroof with power sunshade
- High Intensity Discharge (HID) headlamps and washers
- 17-, 18- and 19-inch aluminum wheels



The CTS Sport Wagon offers a generous cargo area of 25 cubic feet behind the rear seats.

AVAILABLE EXTERIOR COLORS15







Cadillac DTS is a front-wheel-drive prestige luxury sedan with distinctive upscale features and outstanding performance. It is a modern expression of Cadillac's heritage for spacious, dramatically designed luxury sedans with advanced technology.

A unique Platinum Edition is offered with many distinctive exterior, interior and safety features.

FOR PROFESSIONAL VEHICLES – LIVERY, LIMOUSINE AND FUNERAL COACH – SEE SPECIALTY VEHICLES SECTION

MODEL AVAILABILITY

Sedan	
6KD69	
unless otherwise stated)	
115.6	
207.6	
74.8	
57.6	
3/3	
39.2/38.6	
60.0/59.2	
42.5/41.6	
18.8	
18	
	unless otherwise stated) 115.6 207.6 74.8 57.6 3/3 39.2/38.6 60.0/59.2 42.5/41.6 18.8

SELECTED STANDARD FEATURES

Safety and Security

- Dual-stage front air bags, seatmounted thorax side-impact air bags and head curtain side-impact air bags¹ for driver and front passenger with Passenger Sensing System
- · Rear child security door locks
- OnStar® 1-year Directions & Connections Plan² with Turn-by-Turn Navigation⁸ and Destination Download
- PASS-Key III+ theft-deterrent system
- Tire Pressure Monitoring System⁹
- Daytime Running Lamps and Twilight Sentinel®
- StabiliTrak® stability enhancement system with Brake Assist

Interior

- Front bucket seats with center console, leather seating surfaces, 8-way power, 4-way power lumbar control
- Dual-zone automatic climate control

- Driver Information Center
- Remote Keyless Entry
- Adaptive Remote Starter System
- Electrochromic inside rearview mirror with compass
- Tilt adjustable steering column
- AM/FM stereo with CD/MP3, RDS, XM Radio³ with a 3-month trial

Mechanical

- Front-wheel drive
- 4.6L V8 Northstar with 275 hp
- 4-speed automatic transmission
- Power 4-wheel disc antilock brake system
- 4-wheel independent suspension with automatic level control
- Full-function traction control
- Magnasteer variable-assist, power rack-and-pinion steering

Exterior

- Xenon HID headlamps
- Fog and cornering lamps
- Power heated rearview mirrors with turn signals
- P235/55R17 all-season tires
- Aluminum wheels

SELECTED OPTIONAL FEATURES

- Lane Departure Warning
- Side Blind Zone Alert
- Seating options: 40/20/40 splitbench seats with column shift and fold-down inboard armrest; heated rear outboard seats; heated and cooled front seats; massaging seats
- Memory Package
- Heated steering wheel
- Adaptive Cruise Control
- Power rear window sunshade
- Universal Home Remote
- Audio options: 6-disc CD changer, navigation,¹¹ Bose premium speaker system
- XM NavTraffic
- 4.6L DOHC V8 Northstar with 292 hp
- Magnetic Ride Control
- Performance Algorithm Shifting
- Front and rear Ultrasonic Parking Assist
- IntelliBeam automatic low/high beam headlamps
- Rainsense[™] windshield wipers
- Power sunroof



Shown with optional equipment









The Cadillac STS performance sedan delivers precise handling and plenty of performance. For driving enthusiasts, the STS V8 features a 4.6L Northstar V8 engine that produces 320 horsepower. Like the performance under foot, STS technologies also stir the senses.

SELECTED STANDARD FEATURES

Safety and Security

- Dual-stage dual-depth front,sideimpact thorax and head curtain side-impact air bags with Passenger Sensing System¹
- 3-point safety belts, all positions
- LATCH (Lower Anchors and Top tethers for CHildren) system
- · Child security rear door locks
- OnStar® 1-year Directions & Connections Plan² with Turn-by-Turn Navigation³
- StabiliTrak® stability enhancement system
- PASS-Key III theft-deterrent system
- Daytime Running Lamps and Twilight Sentinel®
- Tire Pressure Monitoring System⁹

Interior

- Front bucket seats with 8-way power, leather seating surfaces
- Floor console with armrest, storage
- Keyless ignition
- Dual-zone automatic climate control
- Full instrumentation including Driver Information Center

- Programmable power door locks
- Electrochromic rearview mirror with compass
- Steering wheel-mounted controls
- Power tilt/telescoping adjustable steering column
- AM/FM stereo with CD, XM Radio³
 3-month trial and Bose system

Mechanical

- Rear- or all-wheel drive
- 3.6L VVT V6 with 302 hp and Direct Injection (V6)
- 6-speed automatic transmission with Driver Shift Control
- Power 4-wheel disc antilock brake system with Brake Assist
- 4-wheel independent suspension
- Full-function traction control
- Power, speed-sensitive steering

Exterior

- Adaptive Remote Start and Keyless Access
- P235/50R17 V-rated all-season tires
- 17-inch aluminum wheels
- Ultrasonic Rear Parking Assist

SELECTED OPTIONAL FEATURES

- Adaptive Cruise Control with Head-Up Display
- Seat options: heated front and rear, heated and ventilated front
- Memory Package
- Universal Home Remote
- Audio: 6-disc CD changer, navigation,¹¹ Bose 5.1 Studio Surround System, Bluetooth[®] wireless technology for select compatible phones¹⁷
- 4.6L Northstar VVT V8 with 320 hp (V8)
- Automatic level control
- Active steering with enhanced StabiliTrak®
- Magnetic Ride Control
- Limited slip differential
- IntelliBeam automatic low/high beam control headlamps
- Xenon headlamps with washers
- 18-inch aluminum wheels
- Rainsense[™] wipers
- Power sunroof
- Lane Departure Warning
- Side Blind Zone Alert

MODEL AVAILABILITY

	Seuali	
STS V6 RWD/AWD	6DW29	
STS V8 RWD/AWD	6DC29	

SPECIFICATIONS (inches unless otherwise stated)

116.4	
196.7	
72.6	
57.6	
2/3	
38.7/37.9	
58.6/57.4	
42.6/38.3	
13.8	
17	
	196.7 72.6 57.6 2/3 38.7/37.9 58.6/57.4 42.6/38.3









The Saab 9-3 features bold, assertive looks, reflecting powertrain features that include the availability of all-wheel drive. The distinctive front styling and rear styling are designed to reinforce the 9-3's sporty appeal. 9-3 is available in 3 models: Sedan, SportCombi and Convertible.

NEW FOR 2010

- TX Appearance Package with titanium finish exterior accents and Turbo X interior trim. Available on Aero Sport Sedan
- Bluetooth® wireless technology for select compatible phones17

MODEL AVAILABILITY

	Sport Sedan	SportCombi	Convertible
9-3 2.0T FWD	FCJ69	FCJ35	FCJ67
9-3 2.0T XWD	FCJ69	FCN35	_
9-3 Aero FWD	FCM69	FCM35	FCM67
9-3 Aero XWD	FCM69	_	_

SPECIFICATIONS (in. unless otherwise stated)

or Lon for the long time and	1000 011101 11100	otatoaj		
Wheelbase	105.3	105.3	105.3	
Length	182.9	183.9	182.9	
Width	70.9	70.9	70.1	
Height	57.9	60.7	56.6	
Seating (max.)	2/3	2/3	2/2	
Head room f/r	38.9/37.0	38.9/37.0	38.1/37.0	
Shoulder room f/r	56.3/55.1	56.3/55.1	55.9/44.7	
Leg room f/r	42.3/35.1	42.3/35.1	41.4/32.3	
Max. cargo vol.4 (cu. ft.)	15.0	72.3	12.4	
Approx. fuel capacity (gal.)	16	16	16	

SELECTED STANDARD FEATURES

Safety and Security

- Dual-stage front air bags¹ with Passenger Sensing System
- Head curtain side-impact (Sport Sedan and SportCombi) or sideimpact (Convertible) air bags¹
- Active head restraints, front seats
- Rear door child security locks (NA Convertible)
- OnStar® 1-year Safe & Sound Plan²
- Electronic Stability Program (ESP)
- Content theft-deterrent system
- Daytime Running Lamps and automatic lamp control
- Tire Pressure Monitoring System⁹

Interior

- Front leather-appointed bucket seats with driver 8-way power adjustment
- Rear 60/40 split-folding seat with armrest (NA Convertible)
- Driver Information Center with outside temperature display
- Remote Keyless Entry
- Dual-zone automatic climate control with a cabin air filter

- Tilt/telescoping adjustable steering column
- AM/FM stereo with CD, auxiliary input jack, steering wheel controls, XM Radio³ with a 3-month trial
- Bluetooth® wireless technology for select compatible phones¹⁷
- Universal Home Remote

Mechanical

- Front-wheel drive
- 2.0L turbocharged 4-cylinder engine with 207 horsepower
- 6-speed manual transmission
- 4-wheel disc antilock brake system
- Independent front and rear suspension
- Power rack-and-pinion steering

Exterior


- Intermittent rain-sensing front windshield wipers
- Rear fog lamp
- P215/55HR16 all-season tires
- 14-spoke alloy wheels

SELECTED OPTIONAL FEATURES

- Seating options: 8-way power passenger seat, premium natural leather surfaces, 3-position memory, heated front seats
- Audio options: 6-disc CD changer, touchscreen navigation,¹¹ Bose Centerpoint Surround Sound system, 300-watt/10 speaker system
- XWD Cross-wheel-drive system
- TX Appearance Package
- 5- or 6-speed automatic transmission with manual shift mode
- · Power slide/tilt moonroof
- Xenon cornering headlamps (standard on Aero)
- Front fog lamps
- High pressure headlamp washers
- 17-in. 5-spoke alloy wheels
- 18-in. twin 3-spoke wheels with titanium-effect finish
- Ultrasonic Rear Parking Assist









Model year 2010 interim introduction. Information not available at this time.







The all-new 2010 Camaro has the performance and image that Camaro fans demand, plus advanced technology and safety features that enhance the driving experience. Three trim levels are available, with choices of a V6 or a V8 engine and a 6-speed manual or a 6-speed automatic transmission. The range of powertrain options allows Camaro to be equipped for the performance-oriented customer or for a customer who wants a good-looking ride with responsive handling and unmistakable style.

MODEL AVAILABILITY

	Coupe	
LS Coupe	1EE37	
1LT Coupe	1EF37	
2LT Coupe	1EH37	
1SS Coupe	1ES37	
2SS Coupe	1ET37	

SPECIFICATIONS (inches unless otherwise stated)

Wheelbase	112.3	
Length	190.4	
Width	75.5	
Height	54.2	
Seating f/r	2/2	
Head room f/r	37.4/35.3	
Shoulder room f/r	56.9/42.5	
Leg room f/r	43.0/29.9	
Max. cargo vol.4 (cubic feet)	11.3	
Approx. fuel capacity (gallons)	19	

A 6.2-liter V8 engine powers SS models:

- 400 hp and 410 lb.-ft.
 of torque with Active
 Fuel Management and
 automatic transmission
- 426 hp and 420 lb.-ft.
 of torque with manual transmission







Safety and Security

- 6 air bags: dual-stage frontal with Passenger Sensing System, sideimpact for driver and front passenger, head-curtain sideimpact for front and rear seating positions
- LATCH (Lower Anchors and Top tethers for CHildren) system
- OnStar® 1-year Safe & Sound Plan2
- PASS-Key III+ theft-deterrent system
- StabiliTrak electronic stability control system with traction control
- Daytime Running Lamps
- Tire Pressure Monitoring System⁹

Interior

- Front sport bucket seats with power recline
- Folding rear seat with trunk passthrough
- Single-zone manual air conditioning with pollen filter
- AM/FM/CD/MP3 audio system with music navigator, Graphic Information Display, auxiliary input jack, outside temperature display, XM Radio³ with a 3-month trial

- Tilt/telescopic steering column
- Driver Information Center with compass
- Power door locks
- Power windows with express up/down
- Remote keyless entry
- Cruise control

Mechanical

- Rear-wheel drive
- 3.6L DI VVT V6 engine with 304 hp and 273 lb.-ft. torque (LS, LT)
- 6.2L V8 engine with 400 hp and 395 lb.-ft. torque (SS)
- 6-speed manual transmission includes limited slip differential
- 4-wheel disc antilock brake system
- Variable-ratio power steering

Exterior

- Exhaust tips: 3-inches on LT and LS, 3.75-inches on SS
- Fog lamps (LT and SS only)
- Outside power-adjustable, bodycolor mirrors (2LT and 2SS add heated and driver side auto dimming features)

SELECTED OPTIONAL FEATURES

- 6.2L V8 engine with 422 hp and 408 lb.-ft. torque and Active Fuel Management (SS, requires 6-speed automatic transmission)
- 6-speed automatic transmission with TAPshift®
- Leather-appointed, heated front seating surfaces
- Express-open and venting sunroof
- Convenience and Connectivity
 Package includes Bluetooth® wireless technology for select compatible phones¹7, wireless
 Personal Device Interface Module (PDIM), USB port, steering wheel mounted audio controls, leather-wrapped steering wheel, leather-wrapped shift knob and cargo convenience net (1LT)
- RS Package includes 20-inch x 8-inch front and 20-inch x 9-inch rear flangeless, painted aluminum wheels with Midnight Silver finish (polished finish available for an additional charge), body-color roof ditch molding, high intensity discharge headlamps and RS unique tail lamps. LT models also include rear spoiler (LT, SS)



Standard on V8 models and on V6 manual models, a limitedslip differential helps to improve traction by directing engine power to the rear wheel with the best traction. This gets the power to the ground for enhanced performance, especially in low-speed corners and low-traction conditions.

AVAILABLE EXTERIOR COLORS







Chevrolet Corvette is the American performance icon, a world-class high-performance sports car.

NEW FOR 2010

- Side-impact air bags¹ standard
- Grand Sport Legacy Package includes fender stripe hash mark design, unique wheels, red or titanium seats, Grand Sport logo on headrest

SELECTED STANDARD FEATURES

Safety and Security

- Dual-stage frontal and sideimpact air bags with Passenger Sensing System¹
- OnStar® 1-year Safe & Sound Plan²
- Active Handling traction and stability enhancement system
- Tire Pressure Monitoring System⁹
- Daytime Running Lamps and automatic lamp control

Interior

- Front bucket seats, 6-way power adjuster, leather seating surfaces
- Dual-zone automatic climate control, air filtration system
- Keyless access
- Driver Information Center
- Cruise control
- Tilt adjustable steering column
- AM/FM stereo with CD/MP3 player, steering wheel controls, XM Radio³ with a 3-month trial
- Audio input jack
- Auto-dimming mirrors with compass
- Power programmable door locks

Mechanical

- Rear-wheel drive
- 6.2L 430 hp V8 engine
- 7.0L 505 hp V8 on Z06
- 6.2L Supercharged 638 hp V8 on 7R1
- 6-speed manual transmission
- Power 4-wheel disc antilock brake system
- 4-wheel independent suspension
- Full-function traction control
- Variable-ratio speed-sensitive power rack-and-pinion steering

Exterior

- Xenon High-Intensity Discharge projector headlamps
- Integral fog lamps
- Auto-dimming power heated outside mirrors
- P245/40ZR18 front and P285/35ZR19 rear extended mobility tires
- Aluminum wheels
- Manual folding convertible top (Convertible)
- Removable body-color roof panel (Coupe)

SELECTED OPTIONAL FEATURES

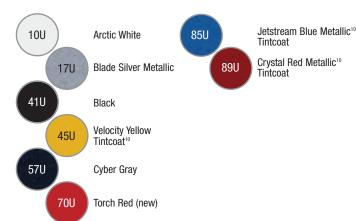
- Head-Up Display
- Memory Package
- Perforated leather seating surfaces, heated seats, power passenger seat, power bolster, power lumbar
- Custom leather-wrapped interior
- Grand Sport Legacy Package
- Power telescoping adjustable steering column
- Universal Home Remote
- Audio options: 6-disc CD changer, Bose system, navigation,¹¹ steering wheel controls
- Bluetooth® wireless technology for select compatible phones¹7
- 6-speed automatic transmission with paddle controls
- Performance Packages
- Dual-mode performance exhaust
- Magnetic Selective Ride Control
- Power folding convertible top (Convertible)
- Removable roof panels (Coupe)
- Forged polished aluminum wheels
- Corvette Museum Delivery

MODEL AVAILABILITY

	Coupe	Convertible	Hatchback Coupe
Corvette Coupe	1YY07		
Corvette Convertible		1YY67	
Corvette Z06	1YY87		
Corvette ZR1			1YY87
SPECIFICATIONS (inches unless	s otherwise stated	1)	
Wheelbase	105.7	105.7	105.7
Length	174.6 (Z06 175.6)) 174.6	176.2
Width	72.6 (Z06 75.9)	72.6	75.9
Height	49.0	49.1	49.0
Seating	2	2	2
Head room	37.9	37.9	38
Shoulder room	55.3	55.3	55.0
Leg room	43.1	43.1	43.0
Max. cargo vol.⁴ (cubic feet)	22.4	11.0	22.0
Approx. fuel capacity (gallons)	18	18	18











Pontiac Solstice is an exciting two-seat roadster that combines sensual styling with thrilling performance. For even more excitement, the GXP model delivers 260 horsepower with its turbocharged engine. Solstice Coupe has a removeable magnesium roof panel.

NEW FOR 2010

• P245/45R18-96W, all-season, blackwall tires are standard on all models

MODEL AVAILABILITY

Coletico

Soistice	2IVIB67	2IVIBU7
Solstice GXP	2MG67	2MG07
SPECIFICATIONS (inches unless	s otherwise stated)	
Wheelbase	95.1	95.1
Length	157.2	157.2
Width	71.3	71.3
Height	50.1	50.9
Seating	2	2
Head room	38.5	38.5
Shoulder room	52.4	52.4
Leg room	42.7	42.7
Max. cargo vol.4 (cubic feet)	5.4	5.6
Approx. fuel capacity (gallons)	13	13

Convertible

ONIDGE

Coupe

ON/IDO

SELECTED STANDARD FEATURES

Safety and Security

- Frontal air bags¹ with Passenger Sensing System
- OnStar® with 1-year Safe & Sound Plan² (delete available)
- PASS-Key III+ theft-deterrent system
- StabiliTrak® stability enhancement system and traction control
- Daytime Running Lamps and automatic lamp control
- Tire Pressure Monitoring System⁹

Interior

- Sport bucket seats with manual recline and driver power height adjustment
- Tachometer and Driver Information Center
- AM/FM stereo with CD/MP3 player, XM Radio³ with a 3-month trial, 6 speakers, auxiliary input jack
- Rake-adjustable steering column
- 3 cupholders
- Rear-window defogger
- Heater, outside air with fan
- Premium acoustic headliner

Mechanical

- Rear-wheel drive
- Ecotec 2.4L VVT DOHC 4-cylinder engine with 173 hp
- Turbo Ecotec 2.0L VVT DOHC 4-cylinder engine; 260 hp (GXP)
- 5-speed close-ratio manual transmission
- 4-wheel independent suspension
- · Bilstein monotube shocks
- 4-wheel disc antilock brake system
- Limited slip rear differential
- · Power rack-and-pinion steering
- Near 50/50 weight distribution

Exterior

- 18-inch aluminum wheels
- P245/45R18-96W, all-season, blackwall tires
- Manual-folding cloth top with rear glass window (Convertible)
- Removeable magnesium roof panel and rear liftglass (Coupe)
- Reverse hinged hood and rear clamshell decklid
- Variable intermittent wet-arm windshield wipers
- Polished exhaust tip(s)

SELECTED OPTIONAL FEATURES

- Cruise control
- Preferred Package with power windows, door locks, mirrors plus Remote Keyless Entry
- Convenience Package with cruise control steering wheel controls, integrated fog lamps
- Premium Package with leather seating surfaces and leatherwrapped steering wheel with accessory controls
- Monsoon premium 7 speaker system
- Air conditioning
- Club Sport Package
- 5-speed automatic transmission
- Remote Keyless Entry
- Chrome or polished aluminum wheels
- Soft roof cover (Coupe)






AVAILABLE EXTERIOR COLORS¹⁵



(60T) Lightside (Med. Tan)





Saturn SKY is a two-seat convertible roadster with dynamic styling and outstanding performance. The fully equipped SKY is complemented by an even more powerful Red Line model with a turbocharged engine delivering 260 horsepower.

NEW FOR 2010

- SKY Roadster Preferred model added
- P245/45R18-96V performance, all-season radial tires
- Remote vehicle starter system included with automatic transmission on SKY Roadster Preferred and SKY Red Line
- Standard leather on SKY Roadster Preferred and SKY Red Line

SELECTED STANDARD FEATURES

Safety and Security

- Frontal air bags with Passenger Sensing System¹
- PASS-Key III+ theft-deterrent system
- Daytime Running Lamps, fog lamps, automatic lamp control
- StabiliTrak® stability enhancement system and traction control
- Tire Pressure Monitoring System⁹
- OnStar® with 1-vear Safe & Sound Plan²

Interior

- Bucket seats, manual recline
- Air conditioning
- Full instrumentation with Driver Information Center
- Remote Keyless Entry
- AM/FM stereo with CD/MP3 player, XM Radio³ with a 3-month trial, 6 speakers, auxiliary input iack
- Rake-adjustable steering column
- Floor console
- Cruise control
- · Rear-window defogger
- Power door locks

Mechanical

- Rear-wheel drive
- Ecotec 2.4L VVT DOHC 4-cylinder engine with 173 hp (Roadster and Roadster Preferred)
- Turbo Ecotec 2.0L VVT DOHC 4-cylinder engine with 260 hp and Direct Injection (Red Line)
- 5-speed manual transmission
- 4-wheel independent suspension
- · Bilstein shock absorbers
- 4-wheel disc antilock brake system
- Limited slip rear differential
- Power rack-and-pinion steering

Exterior

- 18-inch painted alloy wheels
- P245/45R18-96V performance. all-season radial tires
- Manual-folding convertible cloth top with integral fixed glass
- Reverse hinged hood and rear clamshell decklid
- Variable intermittent windshield wipers
- · Polished exhaust tip

SELECTED OPTIONAL FEATURES

- 18-inch chrome alloy wheels
- Spoiler

MODEL AVAILABILITY

	Convertible
SKY Roadster	ZMB67 (1SB)
SKY Roadster Preferred	ZMB67 (1SP)
SKY Red Line	ZMG67

SPECIFICATIONS (inches unless otherwise stated)

95.1 161.1 71.4 50.2
71.4 50.2
50.2
2
38.4
52.7
42.7
5.4
13





AVAILABLE EXTERIOR COLORS¹⁵



AVAILABLE CONVERTIBLE TOP COLORS

(60T) Tan



The Buick Enclave is a luxury crossover SUV that is designed to be very quiet on the road. Its unique and beautifully crafted exterior is complemented by a luxurious interior that comfortably seats up to 8.

NEW FOR 2010

- New CXL 2XL trim level
- Remote Keyless Entry with no remote start provision is now standard equipment
- 20-inch Chrome-Clad aluminum wheels with P255/55R20 all-season blackwall tires now available (2XL)
- 19-inch 15-spoke machined aluminum wheels are now standard

MODEL AVAILABILITY

	Crossover	
Enclave FWD	4R14526	
Enclave AWD	4V14526	

SPECIFICATIONS (inches unless otherwise stated)

OI LOII IOMITOTO (IIIOIIOO UI	mood other whoe stated)	
Wheelbase	118.9	
Length	201.8	
Width	79.0	
Height (without luggage rack)	72.2	
Seating (max.)	2/3/3	
Head room f/m/r	40.4/39.0/37.2	
Shoulder room f/m/r	62.0/61.4/57.4	
Leg room f/m/r	41.3/36.9/33.2	
Max. cargo vol.4 (cubic feet)	115.0	
Approx. fuel capacity (gallons)	22	
Max. towing capacity ⁷ (pounds)	4500	
Minimum ground clearance	8.4	

SELECTED STANDARD FEATURES

Safety and Security

- Dual-stage front and side-impact air bags with Passenger Sensing System¹
- Head curtain side-impact air bags¹ for all 3 rows with roll-over sensing
- Rear door child security locks
- OnStar 1-year Directions & Connections Plan² with Turn-by-Turn Navigation⁸
- StabiliTrak® stability enhancement system
- PASS-Key III theft-deterrent system
- Daytime Running Lamps and automatic lamp control
- Tire Pressure Monitoring System9

Interior

- QuietTuning™
- Front reclining bucket seats
- 7-passenger seating with 2nd-row flat-folding Captain's Chairs and 3rd-row 60/40 split-bench seat
- Tri-zone automatic climate control
- Cruise control
- Power windows with driver and front passenger express up/down

- Tilt/telescoping adjustable steering column
- AM/FM stereo with CD/MP3, auxiliary audio jack, XM Radio³ with a 3-month trial
- Bluetooth® wireless technology for select compatible phones¹⁷
- Programmable power door locks

Mechanical

- Front- or all-wheel drive
- 3.6L V6 SIDI VVT with 288 hp and 270 lb.-ft. torque
- 6-speed automatic transmission
- 4-wheel disc antilock brake system with panic brake assist
- Independent 4-wheel suspension
- Variable-effort power steering

Exterior

- Intermittent front windshield wipers
- High-intensity discharge Xenon projector headlamps
- Projector fog lamps
- P255/60R19-108S all-season, blackwall, Michelin tires
- 19-inch aluminum wheels
- Power liftgate with wiper/washer

SELECTED OPTIONAL FEATURES

- Seating options: 8-passenger seating with 2nd-row 60/40 splitbench, 8-way power driver seat, leather seating surfaces, heated front seats, heated and cooled front seats, memory driver seat, 2nd row console
- Audio options: rear seat DVD entertainment system, touchscreen navigation system,¹¹
 Bose 5.1 surround sound
- XM NavTraffic
- Trailering Provision Package
- Dual SkyScape 2-panel power sunroof, tilt-sliding front and fixed rear with power sunscreen
- 19-inch aluminum wheels
- Compact spare tire and jack (CX)
- Driver Confidence Package with remote vehicle starter system, ultrasonic rear parking assist and rearview camera
- Luxury Package including power folding outside rearview mirrors with turn signals and driver autodimming, articulating headlamps, power tilt/telescoping adjustable steering column





AVAILABLE EXTERIOR COLORS¹⁵



97U Sand Beige Metallic (new)

98U White Diamond Tricoat¹⁰





Escalade and the larger Escalade ESV combine power and strength with trademark Cadillac styling and technology. Inside, there is room to seat up to 8 people comfortably and carry all their cargo4 too.

NEW FOR 2010

- Audio system with DVD navigation standard
- USB Port, radio interface, located inside center console
- Electronic parking brake release handle no longer located in IP near driver's knee. Push service brake to release brake
- Platinum Edition clock graphics now on all Escalades

FOR INFORMATION ON THE ESCALADE HYBRID (LIMITED **AVAILABILITY), SEE THE HYBRID SECTION.**

MODEL AVAILABILITY

Rear-wheel drive	6C10706	6C10906
All-wheel drive	6K10706	6K10906
SPECIFICATIONS (inches unles	ss otherwise stated)	
Wheelbase	116.0	130.0
Length	202.5	222.9
Width	79.0	79.1
Height	74.3	75.5
Seating (maximum)	2/3/3	2/3/3
Head room f/m/r	41.1/39.2/37.9	41.1/38.5/38.1
Shoulder room f/m/r	65.3/65.2/61.7	65.3/65.2/64.7
Leg room f/m/r	41.3/39.0/25.6	41.3/39.5/34.9
Max. cargo vol.4 (cubic feet)	108.9	137.4
Approx. fuel capacity (gallons)	26	31
Max. towing capacity ⁷ (pounds)	8300	8000

Escalade

Escalade ESV

SELECTED STANDARD FEATURES

Safety and Security

- Dual-stage front air bags with Passenger Sensing System¹
- Head curtain side-impact air bags1 with rollover sensor
- StabiliTrak® stability enhancement system with Rollover Mitigation
- OnStar 1-vear Directions & Connections Plan² with Turn-by-Turn Navigation⁸ and Destination Download
- Daytime Running Lamps and Twilight Sentinel®

Interior

- Front bucket seats with 14-way power, heated, leather seating surfaces and memory
- Middle-row reclining bucket seats, heated
- 50/50 removable 3rd-row seat
- Floor console with rear seat audio and climate controls
- Auto-dimming mirror with outside temperature
- Driver Information Center
- Tri-zone automatic climate control
- Remote Vehicle Starter System
- Rearview camera system

- Power adjustable pedals
- AM/FM stereo with CD/DVD/MP3. 6-disc CD changer, navigation radio, 11 Bose 5.1 Studio Surround, rear audio controls. XM Radio3 with a 3-month trial

Mechanical

- Vortec 6.2L VVT V8 with 403 hp. FlexFuel capability and Active Fuel Management
- 6-speed automatic transmission
- 4-wheel disc antilock brake system
- Automatic rear locking differential
- Automatic level control
- Road-sensing shock absorbers
- Full-function traction control
- Trailering equipment

Exterior

- Xenon HID headlamps
- Rainsense[™] windshield wipers
- P265/65R18 all-season tires
- 18-inch aluminum wheels
- Power folding rearview mirrors with ground illumination, turn signals, curb-tilt, driver auto-dimming
- Ultrasonic Rear Parking Assist
- Rear power liftgate with liftglass

SELECTED OPTIONAL FEATURES

- Side Blind Zone Alert
- Heated and cooled front seats
- Middle-row 60/40 split-folding
- Second-row bench power release
- Heated steering wheel
- Power sunroof
- · Rear-seat DVD entertainment system
- XM NavTraffic
- Platinum Edition
- V8 Ultra Luxury Collection
- Magnetic Ride Control suspension
- IntelliBeam headlamps
- 22-inch aluminum wheels¹⁴
- Power-retractable assist steps

58

Livery Package

with optional equipmen



AVAILABLE EXTERIOR COLORS¹⁵



Table of Contents For detailed notes 1 through 17, click here. For more information, go to: gmfleet.com







The all-new 2010 Cadillac SRX is a fresh and compelling crossover with new technologies for increased efficiency and safety. It focuses on both the emotional and pragmatic sides of the luxury consumer. It delivers performance and flexibility, with a distinctive package that combines smooth handling with ample cargo-carrying capacity⁴. This creates a crossover vehicle that drives with excellent ride and handling.

MODEL AVAILABILITY

	0.000010.	
SRX FWD	6NG26	
SRX AWD	6NL26	
CDEOLEIOATIONIC (contraction)	N	
SPECIFICATIONS (inches unless	s otnerwise stated)	
Wheelbase	110.5	
Length	190.3	
Width	75.2	
Height	65.7	
Seating (maximum)	2/3	
Head room f/r	39.7/38.4	
Shoulder room f/r	58.3/56.3	
Leg room f/r	41.2/36.3	
Max. cargo vol.4 (cubic feet)	61.2	
Approx. fuel capacity (gallons)	20	
Max. towing capacity ⁷ (pounds)	3500	

Crossover

Available Xenon highintensity-discharge (HID) headlamps provide bluewhite light that's more intense than traditional quartz-halogen lamps, resulting in clearer, crisper forward visibility.



59





SELECTED STANDARD FEATURES

Safety and Security

- Dual-stage frontal and side-impact air bags for driver and right-front passenger and head curtain sideimpact air bags for front and rear outboard seating positions, includes Passenger Sensing System¹
- Rear door child security locks
- OnStar 1-year Directions & Connections Plan² with Turn-by-Turn Navigation⁸
- StabiliTrak® electronic stability control system
- Theft-deterrent alarm system and PASS-Key III+ theft-deterrent system
- Daytime Running Lamps and Twilight Sentinel®
- Tire Pressure Monitoring System⁹

Interior

- Front reclining bucket seats with 8-way driver power adjuster
- 2nd-row adjustable 60/40 seat
- AM/FM stereo with CD and MP3 player, voice recognition, auxiliary jack, XM Radio³ with a 3-month trial

- Dual-zone automatic climate control
- Tilt adjustable steering column
- Leather-wrapped, 3-spoke steering-wheel with controls for audio, HVAC and cruise
- Programmable power door locks
- Power windows

Mechanical

- Front- or all-wheel drive
- 3.0L VVT V6 with 265 hp
- 6-speed automatic transmission with tap-up/tap-down feature
- Full-function traction control
- 4-wheel disc antilock brake system
- 4-wheel independent suspension
- Power speed-sensitive steering
- 3500-lb. trailering provisions
- Tire inflation kit

Exterior

- Intermittent front windshield wipers
- Power heated rearview mirrors
- P235/65R18 H-rated all-season tires
- Painted cast aluminum wheels
- Roof rails

SELECTED OPTIONAL FEATURES

- Seat options: power lumbar, heated front seats, 8-way power passenger adjuster, heated rearoutboard seats
- Memory Package
- Power adjustable pedals
- Universal Home Remote
- Wood Trim Package
- Reconfigurable rear cargo area storage system
- UltraView power sunroof
- Audio options: 2GB virtual CD player, Bose 5.1 Surround Sound, Bluetooth® wireless technology for select compatible phones¹⁷, iPod® support, rear-seat DVD entertainment, touch-screen navigation¹¹
- Limited slip differential (AWD only)
- Xenon high-intensity discharge headlamps
- 18- or 20-inch¹⁴ polished aluminum wheels
- Adaptive Remote Vehicle Starter System
- Auto-dimming mirror with compass
- Power rear liftgate
- Rainsense[™] windshield wipers
- Integral front fog lamps
- Front and rear parking assist
- Automatic air quality sensor
- Humidity sensor



The new, fuel-efficient, direct-injected 3.0L V-6 delivers 265 horsepower and is paired with a six-speed automatic transmission. Direct injection results in more power, better fuel economy and lower emissions, all with a smaller displacement package.

AVAILABLE EXTERIOR COLORS



60





The all-new 2010 Chevrolet Equinox is a compact crossover that blends distinctive design with outstanding efficiency. It features an innovative interior with generous rear seat room and passenger/cargo versatility. It is available in LS, LT and LTZ trim, with available all-wheel drive. Two new engines are offered, each with fuel-saving direct injection and variable valve timing technology. The 2.4L Ecotec direct injected I-4 engine delivers 182 horsepower and an estimated 32 mpg highway, 22 mpg city. The 3.0L DOHC direct injected V6 engine is expected to produce 264 horsepower.

MODEL AVAILABILITY

Crossover	
1LF26	
1LG26	
1LH26	
1LK26	
1LJ26	
1LM26	
	1LF26 1LG26 1LH26 1LK26 1LJ26


SPECIFICATIONS (inches unless otherwise stated)

Wheelbase	112.5	
Length	187.8	
Width	72.5	
Height	69.3	
Seating f/r	2/3	
Head room f/r	40.9/39.2	
Shoulder room f/r	55.8/55.3	
Leg room f/r	41.2/39.9 max.	
Max. cargo vol.4 (cubic feet)	63.7	
Approx. fuel capacity (gallons)	18.8 (L4); 20.9 (V6)	
Max. towing capacity ⁷ (pounds)	3500 with V6	

New 2.4L Ecotec sparkignition, direct-injection (SIDI) I-4 engine produces 182 hp and delivers an EPA-estimated 32 mpg highway, 22 mpg city.









Safety and Security

- Dual-stage frontal and side-impact air bags for driver and right-front passenger and head curtain sideimpact air bags for front and rear outboard seating positions, includes • AM/FM stereo with CD/MP3, digital Passenger Sensing System¹
- LATCH (Lower Anchors and Top tethers for CHildren) system
- · Rear door child security locks
- StabiliTrak® electronic stability control system
- Theft-deterrent alarm system
- Daytime Running Lamps
- OnStar 1-year Safe & Sound Plan² (fleet delete available)
- Tire Pressure Monitoring System⁹

Interior

- · Front reclining bucket seats with driver power lumbar and power height adjuster
- Multi-flex sliding, reclining rear seat with 60/40 split seatback (fleet delete available)
- · Floor console with armrest and storage
- Air conditioning
- Cruise control

- Power programmable door locks
- Power windows
- Driver Information Center
- Remote Keyless Entry
- Tilt/telescoping steering column
- clock, auxiliary input jack, XM Radio³ with a 3-month trial (fleet delete available)

Mechanical

- Front- or all-wheel drive
- 2.4L SIDI I-4 engine with 182 hp
- 6-speed automatic transmission
- 4-wheel disc antilock brake system
- 4-wheel independent suspension
- Variable-assist electric power steering

Exterior

- Intermittent front and rear wipers
- Folding, power rearview mirrors
- P225/65R17 all-season tires and painted aluminum wheels
- Luggage rack side rails (LT, LTZ)
- Compact spare tire on steel wheel
- Rear liftgate

SELECTED OPTIONAL FEATURES

- 3.0L SIDI V6 engine with 264 hp includes variable-assist hydraulic power steering
- Seat options: 8-way power driver seat, leather appointed seating. heated front seats, front passenger and rear seat delete (fleet only)
- Power sunroof
- Audio options: Pioneer premium 8-speaker system, steering wheel controls, navigation system,11 DVD rear seat entertainment
- Bluetooth® wireless technology for select compatible phones¹⁷
- Trailering equipment
- Front halogen fog lamps
- 18-machined aluminum wheels
- 19-inch chrome clad aluminum wheels
- · Luggage rack crossbars
- Remote Vehicle Starter System
- Power programmable rear liftgate with fixed glass
- Rear parking assist
- Inside rearview self-dimming mirror with rearview camera system



Equinox has a MultiFlex rear seat, which allows fore or aft movement of nearly eight inches, for the best rear legroom in its class. With the 60/40-split-back rear seat moved all the way forward, the cargo area offers 31.4 cubic feet of storage.







Chevrolet HHR has become a favorite of fleet buyers because of its large, configurable interior. Its economical 4-cylinder engine delivers best-inclass EPA-estimated fuel economy of 32 miles per gallon, providing a range of 512 miles from a full tank of gasoline. It was awarded Best in Class NHSTA Quadruple 5-Star front, rear & sides crash test safety: Driver, passenger, side-front and side-rear. HHR SS features uncompromising performance with a turbocharged engine that produces 260 horsepower, yet offers 30 miles per gallon EPA-estimated fuel economy. HHR Panel models make cargo less visible to passers-by and provide an ideal exterior surface for displaying company logos.

MODEL AVAILABILITY

	Crossover	
HHR LS	1AT46	
HHR Panel LS	1AT26	
HHR LT	1AS46	
HHR Panel LT	1AS26	
HHR SS Turbocharged	1AU46	

SPECIFICATIONS (inches unless otherwise stated)

	inoco cuito inico cuatou,	
Wheelbase	103.5	
Length	176.2	
Width	69.1	
Height	63.1	
Seating (maximum)	5	
Head room (f/r)	39.6/39.0	
Shoulder room (f/r)	53.5/52.7	
Leg room (f/r)	40.6/39.5	
Max. cargo vol.4 (cubic feet)	63.1	
Approx. fuel capacity (gallons)	16	
Max. towing capacity ⁷ (pounds)	1000	

SELECTED STANDARD FEATURES

Safety and Security

- Dual-stage front air bags¹ with Passenger Sensing System¹
- PASS-Key III+ theft-deterrent system
- StabiliTrak® stability enhancement system and full-function traction control standard
- Tire Pressure Monitoring System⁹
- Daytime Running Lamps
- OnStar 1-year Safe & Sound Plan² (fleet delete available)

Interior

- Front bucket seats with flat-folding passenger seat
- Air conditioning
- Cruise control
- Power door locks
- Power windows
- Driver Information Center
- Reconfigurable performance display (SS)
- Two power outlets, plus one in the cargo area on Panel
- AM/FM stereo with CD/MP3, auxiliary input jack, XM Radio³ with a 3-month trial (fleet delete available)

- · Remote Keyless Entry
- 40-amp, 12-volt connector hidden in right rear panel
- Tilt adjustable steering column
- Lockable cargo storage area under the rear floor (Panel)

Mechanical

- Front-wheel drive
- 2.2L Ecotec VVT DOHC 4-cylinder engine with FlexFuel capability
- Oil Life Monitoring System
- 5-speed manual transmission
- Front disc/rear drum antilock brake system
- Independent front and semiindependent rear suspension
- Speed-sensitive electric steering

Exterior


- Power rearview mirrors
- P215/55R16 all-season tires
- Full bolt-on wheelcovers
- Side cargo doors with release on inside and remote fob (Panel)
- Rear liftgate with touch-pad opening
- Rear wiper

SELECTED OPTIONAL FEATURES

- Front seat options: power adjustment, leather seating surfaces, heated
- Power sunroof
- Audio options: USB port radio, Pioneer premium speaker system, steering wheel-mounted controls
- Bluetooth® wireless technology for select compatible phones¹¹
- Carpeted front floor mats (LS)
- · Commercial cargo net
- 2.4L Ecotec VVT DOHC 4-cylinder engine with FlexFuel capability
- 2.0L Ecotec Turbo DOHC
 4-cylinder with Direct Injection (SS)
- 4-speed automatic transmission
- Fog lamps
- 17- and 18-inch aluminum wheels
- Bright Chrome Appearance Package
- · Roof-mounted side rails
- Running boards
- Rear spoiler
- Ladder rack
- Steel cargo partition system
- Slide-out cargo load floor











Chevrolet's full-size SUVs are offered in Tahoe and Suburban models. Styling, outstanding power and performance, and large interiors make them favorites for fleet and commercial work.

NEW FOR 2010

- Single speed transfer case standard with 3.08 rear axle ratio
- 6-speed automatic transmission standard on all models
- FlexFuel E85 capability (a blend of 85% ethanol and 15% gasoline) standard on all models
- New family of radios with USB port included

FOR THE TAHOE HYBRID. SEE THE HYBRID SECTION.

MODEL AVAILABILITY	Tahoe	Suburban
Tahoe 2WD	CC10706	-
Tahoe 4WD	CK10706	-
Suburban 2WD ½-ton	-	CC10906
Suburban 4WD ½-ton	-	CK10906
Suburban 2WD ¾-ton	-	CC20906
Suburban 4WD ¾-ton	-	CK20906

SPECIFICATIONS (inches unless otherwise stated)

of Lon Ioa ions (inches unless otherwise stated)			
Wheelbase	116.0	130.0	
Length	202.0	222.4	
Width	79.0	79.1	
Height	76.9	76.8	
Seating f/m/r (maximum)	3/3/3	3/3/3	
Head room f/m/r	41.1/39.2/37.9	41.1/38.5/38.1	
Shoulder room f/m/r	65.3/65.2/61.7	65.3/65.2/64.7	
Leg room f/m/r	41.3/39.0/25.6	41.3/39.5/34.9	
Max. cargo vol.4 (cubic feet)	108.9	137.4	
Approx. fuel capacity (gallons)	26	31(½-ton); 39 (¾-ton)	
Max. towing capacity ⁷ (pounds)	8500	9600	
Minimum ground clearance	9.1	9.1	

SELECTED STANDARD FEATURES

Safety and Security

- Dual-stage front air bags with Passenger Sensing System¹
- Head curtain side-impact air bags1 with rollover sensor
- Tire Pressure Monitoring System⁹
- OnStar 1-year Safe & Sound Plan² (fleet delete available)
- StabiliTrak® stability enhancement system with Proactive Roll Avoidance
- PASS-Kev III theft-deterrent system
- Daytime Running Lamps and automatic lamp control

Interior

- 40/20/40 split-bench reclining front seats with lockable storage
- 2nd-row 60/40 split-folding bench seat
- 3rd-row 50/50 split-folding bench seat (available Tahoe 1LS)
- Dual-zone climate control with rear auxiliary air conditioning
- Driver Information Center
- 3 auxiliary power outlets
- Remote Keyless Entry
- Tilt adjustable steering column

AM/FM with CD/MP3, USB port, XM Radio³ with a 3-month trial (fleet delete available)

 Bluetooth® wireless technology for select compatible phones¹⁷

Mechanical

- Vortec 5.3L V8 SFI FlexFuel with Active Fuel Management (Tahoe. Suburban ½-ton)
- Vortec 6.0L V8 VVT FlexFuel (Suburban 34-ton)
- 6-speed automatic transmission
- 4-wheel disc antilock brake system with hydroboost
- Single-speed transfer case (4WD)
- Trailering equipment

Exterior

- Power, heated mirrors
- Assist steps
- P265/70R17 all-season tires
- · Cast aluminum wheels (steel available on fleet orders)
- Luggage rack side rails
- · Rear liftgate with liftglass, wiper/washer

SELECTED OPTIONAL FEATURES

- Seating options: 1st and 2nd-row buckets, leather seating surfaces, heated 1st and 2nd row, heated and cooled 1st row. power lumbar, memory
- Power release 2nd-row seats
- Power adjustable pedals
- Audio options: navigation system, 11 Bose system, rear audio, rear-seat DVD
- XM NavTraffic
- Luxury Package
- Autoride suspension
- Z71 Off-Road Suspension
- Rear locking differential
- Autotrac transfer case (4WD)
- Heavy-duty Trailering Package
- Integrated trailer brake controller
- 20-inch wheels14
- · Outside mirror options
- Remote Vehicle Starter System
- Ultrasonic Rear Parking Assist
- Rearview camera system
- Side Blind Zone Alert
- Power liftgate
- Fleet Package
- Police Tahoe Package
- Special Services Tahoe Package

64

hown with optional equipment







The Chevrolet Traverse offers customers a vehicle that seats 7 or 8 passengers comfortably. Comfort and convenience features, and cargo flexibility, combine to provide value-for-money that Chevrolet customers expect. Traverse is available in both front-wheel and all-wheel drive.

NEW FOR 2010

- USB Port added to all upgrade radios
- Bluetooth® wireless technology for select compatible phones¹⁷ now available on Base Models
- Available Personal Connectivity Package includes remote vehicle start with extended range remote keyless entry and 3-channel programmable Universal Home Remote with garage door opener

MODEL AVAILABILITY

	Crossover	
Traverse FWD	CR14526	
Traverse AWD	CV14526	

SPECIFICATIONS (inches unless otherwise stated)

(11.01.00 41	nood dinor mod diatou,	
Wheelbase	118.9	
Length	205.0	
Width	78.4	
Height (without luggage rack)	70.4	
Seating (max.)	2/3/3	
Head room f/m/r	40.4/39.4/37.8	
Shoulder room f/m/r	62.0/61.3/57.6	
Leg room f/m/r	41.3/36.8/33.2	
Max. cargo vol.4 (cubic feet)	116.4	
Approx. fuel capacity (gallons)	22	
Max. towing capacity ⁷ (pounds)	5200	
Minimum ground clearance	7.2	

SELECTED STANDARD FEATURES

Safety and Security

- Dual-stage front and side-impact air bags with Passenger Sensing System1
- Head curtain side-impact air bags¹ for all 3 rows; includes roll-over sensing
- Rear door child security locks
- OnStar 1-year Directions & Connections Plan² with Turn-by-Turn Navigation8 (fleet delete available on LS. 1LT)
- StabiliTrak® stability enhancement system
- PASS-Key III theft-deterrent system
- Daytime Running Lamps and automatic lamp control
- Tire Pressure Monitoring System⁹

Interior

- Front reclining bucket seats
- 8-passenger seating with 2nd-row and 3rd-row 60/40 flat-folding split-bench seats
- Front and rear air conditioning
- 10 cupholders
- Cruise control
- Power windows

Tilt/telescoping adjustable steering column

- AM/FM stereo with CD/MP3, 6 speakers
- XM Radio³ with a 3-month trial (fleet delete available on LS, 1LT)
- Remote Keyless Entry
- Programmable power door locks
- Storage under rear cargo area

Mechanical

- Front- or all-wheel drive
- 3.6L VVT V6 SIDI with 281 hp and 266 lb.-ft. of torque (single exhaust)
- 6-speed automatic transmission
- 4-wheel disc antilock brakes
- Independent front and rear suspension
- Power steering

Exterior

- Intermittent front windshield wipers
- P245/70R17 all-season tires; tire inflator kit¹⁶ replaces spare tire, wheel and iack
- Steel wheels with painted covers
- Liftgate with wiper/washer

SELECTED OPTIONAL FEATURES

- Seating options: 7-passenger seating with 2nd-row captain's chairs, 8-way power driver, leather seating surfaces, heated and cooled front seats and memory
- Audio options: navigation system,¹¹ Bose 5.1 surround sound, rear-seat DVD entertainment center, rear seat audio
- XM NavTraffic
- Bluetooth® wireless technology for select compatible phones¹⁷
- 3-prong household-style power outlet
- Universal Home Remote
- 3.6L VVT V6 SIDI with 286 (est.) hp (dual exhaust)
- Trailering equipment
- Variable-effort power steering
- Power sunroof with rear skylight
- · Rearview camera system
- Outside heated rearview mirrors with power-fold, turn signals and integral blind spot mirror
- 18- and 20-inch¹⁴ aluminum wheels
- Spare tire, jack and equipment
- Power liftgate
- Remote Vehicle Starter System
- Ultrasonic Rear Parking Assist

Shown with optional equipment



AVAILABLE EXTERIOR COLORS¹⁵



Red Jewel 80U Tintcoat¹⁰ Sand Beige Metallic (new)



Acadia is GMC's entry into the Medium Utility Crossover segment. It's a sleek, stylish crossover that can easily accommodate up to 8 passengers. Body-frame integral construction provides a rigid foundation for an impressively smooth ride.

NEW FOR 2010

- Cashmere-colored, leather-appointed seats are available with SLT-1 and SLT-2
- Cashmere-colored, heated and cooled, perforated, leather-appointed seats are available with SLT-2
- USB port is included in audio systems with SLT-1 and SLT-2
- Outside, heated, power-adjustable, power-folding, body-color mirrors with integrated turn signal indicators and driver-side memory are included with SLT-2

Crossover

 20-inch chrome-clad aluminum wheels with P255/55R20 H-rated, blackwall tires are included with SLT-2

MODEL AVAILABILITY

Acadia FWD	TR14526	
Acadia AWD	TV14526	
SPECIFICATIONS (inches ur	lless otherwise stated)	
Wheelbase	118.9	
Length	200.7	
Width	78.2	
Height (without luggage rack)	69.9	
Max. seating f/m/r	2/3/3	
Head room f/m/r	40.4/39.3/38.4	
Shoulder room f/m/r	61.9/61.1/57.8	
Leg room f/m/r	41.3/36.9/33.2	
Max. cargo vol.4 (cubic feet)	116.9	
Approx. fuel capacity (gallons)	22	
Max. towing capacity ⁷ (pounds)	5200	
Minimum ground clearance	7.4	

SELECTED STANDARD FEATURES

Safety and Security

- Dual-stage front and side-impact air bags with Passenger Sensing System¹
- Head curtain side-impact air bags¹ for all 3 rows with roll-over sensing
- Rear door child security locks
- OnStar 1-year Directions & Connections Plan² with Turn-by-Turn Navigation⁸ (fleet delete available)
- StabiliTrak® stability enhancement system with traction control
- PASS-Key III theft-deterrent system
- Daytime Running Lamps and automatic lamp control
- Tire Pressure Monitoring System9

Interior

- Front reclining bucket seats
- 8-passenger seating with 2nd-row 60/40 split-bench and 3rd-row 60/40 split-bench seat
- Front and rear climate control
- Tilt/telescoping adjustable steering column

- AM/FM stereo with CD/MP3,
 XM Radio³ with a 3-month trial
- Rear-window defogger
- Remote Keyless Entry
- Programmable power door locks

(fleet delete available on SLE)

Cruise control

Mechanical

- Front- or All-Wheel Drive
- 3.6L V6 SIDI VVT with 288 hp and 270 lb.-ft torque
- 6-speed automatic transmission
- 4-wheel disc antilock brake system with panic brake assist
- Independent front and rear suspension
- Power steering

Exterior

- Intermittent front windshield wipers
- Dual halogen projector headlamps
- Halogen fog lamps
- P255/65R18 all-season tires
- Painted aluminum wheels
- Roof rails
- Rear liftgate with wiper/washer

SELECTED OPTIONAL FEATURES

- Seating options: 7-passenger seating with 2nd-row captain's chairs, 6- or 8-way power driver, perforated leather seating, heated front seats, heated and cooled front seats, memory driver seat
- Tri-zone automatic climate control
- Household-style, 3-prong 115-volt power outlet
- Dual SkyScape 2-panel power sunroof
- Audio options: rear seat DVD entertainment system, steering wheel-mounted controls, touch-screen navigation system,¹¹ Bose premium speaker system
- Bluetooth® wireless technology for select compatible phones¹⁷
- XM NavTraffic
- Cargo Convenience Package
- Trailering equipment
- Compact spare tire and jack (SLE)
- HID headlamps
- Power liftgate
- Remote Vehicle Starter System
- Rearview camera system
- Ultrasonic Rear Parking Assist

Shown with optional equipment





GMC TERRAIN





OVERVIEW

The all-new 2010 GMC Terrain is a compact crossover that blends distinctive design with outstanding efficiency. It features an innovative interior with generous rear seat room and passenger/cargo versatility. It is available in SLE and SLT trim, with available all-wheel drive. Two new engines are offered, each with fuel-saving direct injection and variable valve timing technology. The 2.4L Ecotec direct injected I-4 engine is expected to deliver 182 horsepower and an estimated 30 mpg highway, 21 mpg city. The 3.0L DOHC direct-injected V6 engine is expected to produce 264 horsepower, which delivers an estimated 25 mpg highway, 18 mpg city. EPA certification is pending for both engines.

MODEL AVAILABILITY

	Crossover	
Terrain FWD SLE-1	TLF26	
Terrain FWD SLE-2	TLH26	
Terrain AWD SLE-1	TLG26	
Terrain AWD SLE-2	TLK26	
Terrain FWD SLT-1	TLH26	
Terrain FWD SLT-2	TLJ26	
Terrain AWD SLT-1	TLK26	
Terrain AWD SLT-2	TLM26	

SPECIFICATIONS (inches unless otherwise stated)

(
Wheelbase	112.5	
Length	185.3	
Width	72.8	
Height	66.3	
Seating f/r	2/3	
Head room f/r	39.8/39.2	
Shoulder room f/r	55.7/55.3	
Leg room f/r	41.2/37.2	
Max. cargo vol.⁴ (cubic feet)	63.9	
Approx. fuel capacity (gallons)	18.8 (I4); 20.9 (V6)	
Max. towing capacity ⁷ (pounds)	1500 (I4); 3500 (V6)	

New 2.4L Ecotec sparkignition, direct-injection (SIDI) I-4 engine is estimated to produce 182 hp and delivers an estimated 30 mpg highway, 21 mpg city. (EPA certification pending)









Safety and Security

- Dual-stage frontal and side-impact air bags for driver and right-front passenger and head curtain sideimpact air bags for front and rear outboard seating positions, includes Passenger Sensing System¹
- LATCH (Lower Anchors and Top tethers for CHildren) system
- · Rear door child security locks
- StabiliTrak® electronic stability control and traction control
- Daytime Running Lamps
- OnStar® 1-year Safe & Sound Plan² (fleet delete available)
- Tire Pressure Monitoring System⁹

Interior

- Front reclining bucket seats with driver power lumbar and power height adjuster
- Multi-flex sliding, reclining rear seat with 60/40 split seatback
- Floor console with armrest and storage
- Air conditioning
- Cruise control
- Power programmable door locks
- Power windows

- Driver Information Center with compass
- Remote Keyless Entry
- Tilt/telescoping steering column
- AM/FM stereo with CD/MP3, USB port, digital clock, auxiliary input jack, XM Radio³ with a 3-month trial (fleet delete available)
- Inside rearview self-dimming mirror with rearview camera

Mechanical

- Front-wheel drive
- 2.4L SIDI I-4 engine with 182 hp
- 6-speed automatic transmission
- 4-wheel disc antilock brake system
- 4-wheel independent suspension
- Variable-assist electric power steering

Exterior

- Front halogen fog lamps
- Intermittent front and rear wipers
- Folding, power rearview mirrors
- P225/65R17 all-season tires and painted aluminum wheels
- · Compact spare tire on steel wheel
- Rear liftgate


SELECTED OPTIONAL FEATURES

- 3.0L SIDI V6 engine with 264 hp includes variable-assist hydraulic power steering
- All-wheel drive
- Seat options: 8-way power driver seat, leather appointed seating, heated front seats
- Memory Package
- Cargo Package
- Power sunroof
- Audio options: Pioneer premium 8-speaker system, steering wheel controls, navigation system,¹¹ DVD rear seat entertainment
- Bluetooth® wireless technology for select compatible phones¹⁷
- Trailering equipment
- 18-machined aluminum wheels
- 19-inch chrome clad aluminum wheels
- Luggage rack crossbars
- Remote Vehicle Starter System
- Power programmable rear liftgate with fixed glass
- Rear parking assist



Terrain has a MultiFlex rear seat, which allows fore or aft movement of nearly eight inches, for the best rear legroom in its class. With the 60/40-split-back rear seat moved all the way forward, the cargo area offers 31.6 cubic feet of storage.

AVAILABLE EXTERIOR COLORS¹⁵



68

GMC YUKON/YUKON XL/DENALI



OVERVIEW

The GMC Yukon and Yukon XL, plus the Denali, convey Professional Grade qualities with distinct designs and premium value. Two sizes are available for a wide range of capabilities.

NEW FOR 2010

- Single speed transfer case standard with 3.08 rear axle ratio
- 6-speed automatic transmission standard on all models
- FlexFuel E85 capability (a blend of 85% ethanol and 15% gasoline) standard on all models
- New family of radios with USB port included

FOR THE YUKON HYBRID, SEE THE HYBRID SECTION.

MODEL AVAILABILITY

kon Yukon XL
706 -
706 -
TC10906
TK10906
TC20906
TK20906

SPECIFICATIONS (inches unless otherwise stated)

or Lon Ioni one diness diness dines stated)		
Wheelbase	116.0	130.0
Length	202.0	222.4
Width	79.0	79.1
Height	76.9	76.8
Seating f/m/r (maximum)	3/3/3	3/3/3
Head room f/m/r	41.1/39.2/37.9	41.1/38.5/38.1
Shoulder room f/m/r	65.3/65.2/61.7	65.3/65.2/64.7
Leg room f/m/r	41.3/39.0/25.6	41.3/39.5/34.9
Max. cargo vol.4 (cubic feet)	108.9	137.4
Approx. fuel capacity (gallons)	26	31(1/2-ton); 39 (3/4-ton)
Max. towing capacity ⁷ (pounds)	8500	9600
Minimum ground clearance	9.1	9.1

SELECTED STANDARD FEATURES

Safety and Security

- Dual-stage front air bags with Passenger Sensing System¹
- Head curtain side-impact air bags¹ with rollover sensor
- LATCH (Lower Anchors and Top tethers for CHildren) system
- Tire Pressure Monitoring System⁹
- OnStar 1-year Safe & Sound Plan² (fleet delete available)
- StabiliTrak® stability enhancement system with Proactive Roll Avoidance
- PASS-Key III theft-deterrent system
- Daytime Running Lamps and automatic lamp control

Interior

- 40/20/40 split-bench reclining front seats with lockable storage
- 2nd-row 60/40 split-folding bench seat
- 3rd-row 50/50 split-folding bench seat (available on Yukon)
- Driver Information Center
- Remote Keyless Entry
- Dual-zone climate control
- Tilt adjustable steering column

 AM/FM with CD/MP3, USB Port XM Radio³ with a 3-month trial (fleet delete available)

Mechanical

- Rear-, 4- or all-wheel drive
- Vortec 5.3L V8 SFI FlexFuel with Active Fuel Management (Yukon, Yukon XL ½-ton)
- Vortec 6.0L V8 VVT FlexFuel (Yukon XL ¾-ton)
- Vortec 6.2L V8 with 380 hp (Denali)
- 6-speed automatic transmission
- 4-wheel disc antilock brake system
- Trailering equipment
- Single-speed transfer case (4WD)

Exterior

- Assist steps
- P265/70R17 all-season tires
- Luggage rack side rails (fleet delete available)
- Rear liftgate with liftglass, wiper/washer


SELECTED OPTIONAL FEATURES

- Seating options: front and 2nd-row buckets, leather seating surfaces, heated 1st and 2nd row, power lumbar, memory
- Power release 2nd-row seats
- Power adjustable pedals
- Audio options: touch-screen navigation system, ¹¹ Bose system, rear audio, rear seat DVD entertainment
- XM NavTraffic
- Autoride suspension
- Snow Plow Prep Package
- Z71 Off-Road Suspension
- Rear locking differential
- Autotrac transfer case (4WD)
- Heavy-Duty Trailering Package
- 20-in, wheels14
- Outside mirror options: camper, power folding, turn signal, curb-tilt, driver auto-dimming
- Remote Vehicle Starter System (standard XL, Denali)
- Ultrasonic Rear Parking Assist
- Rearview camera system
- Side Blind Zone Alert
- Fleet Package
- Power liftgate

Shown with optional equipment



AVAILABLE EXTERIOR COLORS¹⁵



For detailed notes 1 through 17, <u>click here</u>.

Table of Contents

For more information, go to: gmfleet.com





The iconic HUMMER H2 delivers a refined interior that combines luxury with HUMMER's legendary ruggedness. The powertrain combination provides efficiency with power. The H2 SUV (shown above) and H2 SUT continue as the distinct body styles of the lineup.

NEW FOR 2010

- USB-port included with all audio systems
- Standard heated steering wheel
- Standard power-tilt steering wheel

MODEL AVAILABILITY

•.
5736
2.8
9.8
1.2
9.2
2/3
/39.7
/66.3
/38.6
gate down)
32
700
).9
3

SUV

SUT

SELECTED STANDARD FEATURES

Safety and Security

- Dual-stage front air bags with passenger deactivation switch1
- Head curtain side-impact air bags¹ with rollover sensor
- OnStar 1-year Directions & Connections Plan² with Turn-by-Turn Navigation8
- StabiliTrak® stability enhancement system
- Daytime Running Lamps and automatic lamp control

Interior

- Front reclining heated bucket seats with 8-way power, 4-way lumbar and driver memory
- 2nd-row 60/40 heated seat
- Heated, leather-wrapped, power tilt steering wheel
- Leather seating surfaces
- Floor console with rear audio
- Dual-zone automatic climate control: rear A/C (SUV)
- Driver Information Center
- 6 auxiliary power outlets
- Remote Vehicle Starter System
- Compass, outside temperature
- Bluetooth® wireless technology

- for select compatible phones¹⁷
- Full-folding Midgate® with power window (SUT)
- AM/FM with MP3/CD player and USB Port. Bose speaker system. rear audio controls, steering wheel-mounted controls, XM Radio³ with a 3-month trial

Mechanical

- 4-wheel drive
- Vortec 6.2L V8 with FlexFuel capability
- 6-speed automatic transmission with tap-up/tap-down
- Rear locking differential
- Single wheel traction control
- 4-wheel disc antilock brake system
- Trailering equipment

Exterior

- Identification and clearance lamps, front and rear
- LT315/70R17 all-terrain tires
- Aluminum wheels
- Luggage rack side rails
- Rear liftgate with fixed glass, wiper/washer (SUV)
- Rear expandable cargo bed (SUT)

SELECTED OPTIONAL FEATURES

- Second-row captain's chairs with leather seating surfaces (SUV)
- 3rd-row folding two-passenger seat (SUV)
- XM NavTraffic
- Power sunroof
- Universal Home Remote
- Audio options: touch-screen navigation system,11 Bose 5.1 Cabin Surround Sound system, rear-seat DVD entertainment

70

- Air spring suspension
- Rearview camera system











H3 delivers authentic HUMMER capability and style in a midsize package. The H3 SUV is available in base, Adventure, Luxury and Alpha levels.

NEW FOR 2010

- 5.3L V8 engine has E85 FlexFuel capability (a blend of 85% ethanol and 15% gasoline)
- FlexFuel badge on exterior rear swing gate included with FlexFuel capable 5.3L V8 engine
- Appearance Package includes 16-inch x 7.5-inch chrome wheels and Chrome Appearance Package.

FOR THE H3T, SEE THE MIDSIZE PICKUP SECTION

MODEL AVAILABILITY

Midsize Sport Utility	
RN15306	
111.9	
186.7	
74.8	
73.1	
2/3	
40.7/39.8	
54.4/53.4	
41.9/36.1	
56.4	
23	
4500 (3.7L)/6000 (5.3L)	
9.1 (with uplevel tires)	
	RN15306 less otherwise stated) 111.9 186.7 74.8 73.1 2/3 40.7/39.8 54.4/53.4 41.9/36.1 56.4 23 4500 (3.7L)/6000 (5.3L)

SELECTED STANDARD FEATURES

Safety and Security

- Dual-stage front air bags with Passenger Sensing System¹
- Head curtain side-impact air bags1 with rollover sensor
- OnStar 1-year Safe & Sound Plan² (fleet delete available)
- StabiliTrak® stability enhancement system with traction control, hill hold feature
- Daytime Running Lamps and automatic lamp control
- Tire Pressure Monitoring System⁹

Interior

- Front reclining bucket seats
- 8-way power driver seat adjuster with power lumbar control
- 60/40 split-folding rear seat
- Floor console
- Air conditioning
- Cruise control
- Electrochromic mirror, compass, outside temperature
- Power door locks
- 3 auxiliary power outlets
- Remote Keyless Entry
- Power windows

- · Rear cargo area with Tuflor rubberized flooring
- AM/FM with CD player and XM Radio³ with a 3-month trial (fleet delete available)

Mechanical

- Full-time 4-wheel drive
- 3.7L DOHC I-5 with 239 hp
- 5.3L V8 engine with 300 hp, FlexFuel capability and automatic transmission (Alpha)
- 5-speed manual transmission
- Single-wheel traction control
- 4-wheel disc antilock brake system with unique calibration for 4Lo
- Skid Plate Package
- Power rack-and-pinion steering

Exterior

- HUMMER 7-slot grille
- Recovery hooks 2 front, 1 rear
- Front and rear wiper/washer
- Fog lamps
- P265/75R16 on-/off-road tires
- Aluminum wheels
- Luggage rack side rails
- Rear swing gate
- Full-size gate-mounted spare tire

SELECTED OPTIONAL FEATURES

- Seat options: leather seating surfaces, 8-way power front seats, heated front seats
- Universal Home Remote
- · Cargo cover
- Audio options: 6-disc CD player, touch-screen navigation system,11 Monsoon premium speakers
- Bluetooth® wireless technology for select compatible phones¹⁷ (requires OnStar)
- 4-speed automatic transmission
- Off-Road Suspension Package with driver selectable full-locking front and rear differentials. LT285/75R16 tires and 4.03:1 2-speed transfer case
- Trailering equipment
- Chrome Appearance Package
- Large power sunroof
- Rear vision camera system





AVAILABLE EXTERIOR COLORS¹⁵



Canyon Metallic GGU (new) Silver Stone Metallic (new)





The OUTLOOK allows Saturn enthusiasts the opportunity to enter the GM medium utility crossover segment. It's a sleek, stylish crossover that can easily accommodate eight passengers. Body-frame integral construction provides a rigid foundation for an impressively smooth ride.

NEW FOR 2010

- XV Model
- XE Preferred Model
- XR Premium Model
- USB port now included on audio systems for XE Preferred, XR and XR Premium models
- Inside rearview mirror with video screen for rearview camera
- XM NavTraffic³

MODEL AVAILABILITY

	Grossover
OUTLOOK FWD XV, XE, XE Preferred, XR and XR Premium	ZR14526
OUTLOOK AWD XE, XE Preferred, XR and XR Premium	ZV14526

SPECIFICATIONS (inches unless otherwise stated)

CITE TO THE CITE OF THE COST OF THE COST	iou otatouj
Wheelbase	118.9
Length	201.1
Width	78.2
Height (without luggage rack)	69.6
Seating f/r	2/3/3
Head room f/m/r	40.4/39.3/38.4
Shoulder room f/m/r	62.0/61.1/57.8
Leg room f/m/r	42.3/36.9/33.2
Max. cargo vol.4 (cubic feet)	115.9
Approx. fuel capacity (gallons)	22
Max. towing capacity ⁷ (pounds)	5200
Minimum ground clearance	7.4

SELECTED STANDARD FEATURES

Safety and Security

- Dual-stage front and side-impact air bags with Passenger Sensing System1
- Head curtain side-impact air bags¹ for all 3 rows with roll-over sensing
- Rear door child security locks
- OnStar 1-vear Safe & Sound Plan²
- StabiliTrak® stability enhancement system with enhanced rollover protection
- PASS-Key III theft-deterrent system
- Daytime Running Lamps and automatic lamp control
- Tire Pressure Monitoring System⁹

Interior

- 8-passenger seating with 2nd-row 60/40 split-bench and 3rd-row 60/40 split-bench seat
- Floor console with sliding armrest Driver Information Center
- Front and rear climate control
- Cruise control
- Power windows
- Remote Keyless Entry

- Tilt/telescoping adjustable steering column
- AM/FM stereo with CD/MP3. XM Radio³ with a 3-month trial
- Rear-window defogger
- Cargo area under-floor storage

Mechanical

- Front- or all-wheel drive
- 3.6L V6 SIDI VVT with 281 hp (XV, XE, XE Preferred)
- 3.6L V6 SIDI VVT with 288 hp (XR, XR Premium)
- 6-speed automatic transmission
- · 4-wheel disc antilock brake system with panic brake assist
- Traction control
- Independent front and rear suspension
- Power steering

Exterior

- Intermittent front windshield wipers
- Halogen projector beam headlamps
- P255/65R18 all-season tires
- Aluminum wheels
- Rear liftgate with wiper/washer

SELECTED OPTIONAL FEATURES

- Seating options: 7-passenger seating with 2nd-row captain's chairs, 6- or 8-way power driver seat, leather seating surfaces, heated front seats, memory driver seat, 2nd-row console
- Household-style, 3-prong 115-volt power outlet
- Power front sunroof w/rear seat fixed glass panel skylight
- Audio options: Rear seat DVD entertainment system, rear audio controls, steering wheel-mounted controls, touch-screen navigation system, 11 Bose Audio Packages
- XM NavTraffic
- Trailering Package
- HID headlamps
- Luggage rack roof rails
- Power liftgate
- Rearview camera system
- Remote Vehicle Starter System
- Ultrasonic Rear Parking Assist



AVAILABLE EXTERIOR COLORS¹⁵



97U Sandstone (new) White Diamond 98U Tricoat10





The Saturn VUE is a compact five-door crossover vehicle with up-to-date design, refined styling, inside and out, and sporty ride and handling. It is available in front-wheel-drive and all-wheel-drive.

NEW FOR 2010

- Rearview camera system available (Interim availability)
- Inside manual day/night rearview mirror with video display available (Interim availability)

MODEL AVAILABILITY

	FWD	AWD
VUE XE	ZLF26	-
VUE XE Preferred	ZLF26	ZLG26
VUE XR-4	ZLV26	-
VUE XR-4 Premium	ZLV26	-
VUE XR-V6	ZLR26	ZLS26

SPECIFICATIONS (inches unless otherwise stated)

Wheelbase	106.6
Length	180.1
Width	72.8
Height	67.0
Seating	2/3
Head room f/r	40.2/39.3
Shoulder room f/r	56.0/55.9
Leg room f/r	40.7/36.9
Max. cargo vol.4 (cubic feet)	56.4
Approx. fuel capacity (gallons)	19 (FWD)/17 (AWD)
Max. towing capacity ⁷ (pounds)	1500 (4-cyl.), 3500 (V6)

SELECTED STANDARD FEATURES

Safety and Security

- Dual-stage front and side-impact air bags with Passenger Sensing System1
- Head curtain side-impact air bags¹ Mechanical
- Rear door child security locks
- OnStar 1-year Safe & Sound Plan²
- Pedal release system
- StabiliTrak® stability enhancement system
- Theft-deterrent system
- Daytime Running Lamps and automatic lamp control
- Tire Pressure Monitoring System9

Interior

- Front reclining bucket seats with passenger flat-folding seatback
- Flat-folding 60/40 split rear seats with a center console armrest and storage
- Driver Information Center
- Air conditioning
- Cruise control
- Power windows
- AM/FM stereo with CD/MP3, auxiliary input jack, steering wheel controls, XM Radio3 with a 3-month trial

Remote Keyless Entry

- Programmable power door locks
- Cargo convenience net

- Front- or all-wheel drive
- 2.4L Ecotec 4-cylinder engine with 169 hp and 4-speed automatic transmission (FWD models, except FWD XR-V6)
- 3.5L V6 engine with 222 hp and 6-speed automatic transmission (AWD XE Preferred)
- 3.6L V6 engine with 257 hp and 6-speed automatic transmission (XR-V6)
- 4-wheel disc antilock brake system
- Independent front and rear suspension
- Power steering
- Battery rundown pretection

Exterior


- Intermittent front windshield wipers
- P235/65R16 all-season tires
- Allov wheels
- Liftgate with wiper/washer

SELECTED OPTIONAL FEATURES

- Premium Trim Package includes leather-appointed seats, leatherwrapped shift knob and 3-level heated driver and front passenger seats
- Front and rear seats delete (fleet only)
- Front and rear floor mats (fleet only)
- Audio options: touch-screen navigation system,11 Saturn Advanced Audio System
- Trailering provisions
- Chrome Package
- XM NavTraffic
- Power sunroof
- Convenience Package includes rear cargo cover, remote vehicle starter system and Universal Home Remote, heated driver and front passenger 3-level seats
- · Rearview camera system with inside manual day/night rearview mirror with video display (late availability, required and only available with Convenience Package)









ESCALADE 2-MODE HYBRID

Qualifies for Hybrid Tax Credit*



OVERVIEW

Escalade combines power and strength with trademark Cadillac styling and technology. Inside, there is room to seat up to 8 people comfortably and carry all their cargo⁴ too. And now an Escalade Hybrid model is available in both Hybrid and Platinum Hybrid models, AWD and 2WD.

NEW FOR 2010

- USB port in center console
- Hybrid axle ratio changes from 3.42:1 to 3.08:1
- Hybrid decals removed from doors, windshield and liftgate
- · Electronic parking brake release moved away from driver's knee

FOR OTHER ESCALADE MODELS, SEE SPORT UTILITY/CROSSOVER SECTION

MODEL AVAILABILITY

Max. towing capacity⁷ (pounds)

Escalade 2WD Hybrid

Localage ZWD Hybriu	0010700	
Escalade AWD Hybrid	6K10706	
SPECIFICATIONS (inches unles	s otherwise stated)	
Wheelbase	116.0	
Length	202.5	
Width	79.0	
Height	75.9	
Seating (maximum)	2/3/3	
Head room f/m/r	41.1/39.2/37.9	
Shoulder room f/m/r	65.3/65.2/61.7	
Leg room f/m/r	41.3/39.0/25.6	
Max. cargo vol.4 (cubic feet)	108.9	
Approx. fuel capacity (gallons)	26	

Full Size SUV

5900 (2WD)/5700 lb. (AWD)

SELECTED STANDARD FEATURES

Safety and Security

- Dual-stage front air bags with Passenger Sensing System¹
- Head curtain side-impact air bags¹ with rollover sensor
- StabiliTrak® stability enhancement system with Rollover Mitigation
- OnStar 1-year Directions & Connections Plan² with Turn-by-Turn Navigation⁸ and Destination Download
- Daytime Running Lamps and Twilight Sentinel®

Interior

- Front bucket seats with 14-way power, heated, leather seating surfaces and memory
- 2nd-row 60/40 split-folding seat
- 50/50 removable 3rd-row seat
- Floor console with rear seat audio and climate controls
- Auto-dimming mirror with outside temperature
- Driver Information Center
- Tri-zone automatic climate control
- Remote Vehicle Starter System

- Rearview camera system
- Power adjustable pedals
- AM/FM stereo with CD/DVD/MP3, 6-disc CD changer, navigation radio,¹¹ Bose 5.1 Studio Surround, rear audio controls, USB port, XM Radio³ with a 3-month trial

Mechanical

- Vortec 6.0L with 332 hp (Hybrid)
- Strong hybrid automatic transmission
- 4-wheel disc antilock brake system
- Automatic rear locking differential
- Magnetic Ride Control suspension
- Full-function traction control
- Trailering equipment

Exterior

- Xenon HID headlamps
- Rainsense™ windshield wipers
- P285/45R22 all-season tires
- 22-inch aluminum wheels14
- Power folding rearview mirrors with ground illumination, turn signals, curb-tilt, driver auto-dimming
- Ultrasonic Rear Parking Assist
- Rear power liftgate with liftglass

2-MODE HYBRID FEATURES

The 2-Mode is a patented hybrid technology with two modes optimized for city and highway driving.

- First mode: At low speed and light loads, the vehicle can operate by electric power or engine power or any combination
- Second mode: Primarily for highway speeds providing electric assist and full V8 power when needed. It integrates sophisticated electronic controls, Active Fuel Management[™], cam phasing and late-intake valve closure for efficient engine operation
- 2-Mode system allows for more compact packaging because powerful electric motors are designed to fit within the space of a conventional automatic transmission
- 300-volt battery pack is larger than typical battery, but fits in without compromising passenger space. No plug-in is required



AVAILABLE EXTERIOR COLORS¹⁵



*For details go to fueleconomy.gov.

In Fillsl Hybrid





OVERVIEW

The Malibu sets a high standard in class, quality, confidence and control for the midsize segment. It has expressive styling, exciting powertrain combinations – including this hybrid model (very limited availability) – and technology advancements.

NEW FOR 2010

- Bluetooth® wireless technology for select compatible phones¹⁷ is now
- 6-way power driver seat is now standard
- USB included on radio

FOR OTHER MALIBU MODELS, SEE MIDSIZE CAR SECTION

MODEL AVAILABILITY

	Sedan	
Malibu Hybrid	1ZF69	
SPECIFICATIONS (inches ur	lless otherwise stated)	
Wheelbase	112.3	
Length	191.8	
Width	70.3	
Height	57.1	
Seating	2/3	
Head room f/r	39.4/37.2	
Shoulder room f/r	55.9/53.9	
Leg room f/r	42.2/37.6	
Max. cargo vol.4 (cubic feet)	13.1	
Approx. fuel capacity (gallons)	16	

SELECTED STANDARD FEATURES

Safety and Security

- Dual-stage front, side-impact and head curtain side-impact air bags with Passenger Sensing System¹
- LATCH (Lower Anchors and Top tethers for CHildren) system
- Rear door child security locks
- OnStar 1-year Directions & Connections Plan² with Turn-by-Turn Navigation⁸ and Automatic Crash Response
- StabiliTrak® stability enhancement system with traction control
- PASS-Key III+ theft-deterrent system
- Daytime Running Lamps and automatic lamp control
- Tire Pressure Monitoring System9

Interior

- Front bucket seats with 6-way power driver seat and manual lumbar control
- Rear 60/40 split-folding seats
- Console with sliding armrest
- Driver Information Center
- Specific hybrid instrumentation

Automatic climate control

- Tilt/telescoping adjustable steering column
- AM/FM stereo with CD/MP3, USB port, XM Radio³ with a 3-month trial
- Bluetooth® wireless technology for select compatible phones¹⁷
- Remote Keyless Entry
- Programmable power door locks

Mechanical

- Front-wheel drive
- 2.4L Hybrid Ecotec 4-cylinder with 164 hp
- Hybrid Propulsion Electric System
- 4-speed Hybrid automatic transmission
- 4-wheel disc antilock brake system
- Independent front and rear suspension
- Variable-effort electric power steering assist

Exterior

- Intermittent front windshield wipers
- P215/55R17 touring tires
- Acoustic laminated windshield and front class

SELECTED OPTIONAL FEATURES

- Power sunroof
- Engine block heater

CLAIMS

- Uses smart, value-focused technology to achieve 2009 EPA labels of 26/34. Segment leading highway mpg (tied with Toyota Camry Hybrid)
- One of the most affordable hybrid midsized sedans*
- Has received IRS certification as being qualified for the \$1.550 hybrid tax credit. (Very limited availability)
- Malibu Hybrid more affordable than Toyota Camry Hybrid or Nissan Altima Hybrid*
- The 2009 Malibu (and Malibu Hybrid) has five-star frontal and side-impact crash test ratings**
- * Based on base MSRP. Excludes other GM models. **Side-impact crash test rating is for a model tested with standard head-curtain side-impact air bags. Government star ratings are part of the National Highway Traffic Safety Administration's New Car Assessment Program (www.safercar.gov).





AVAILABLE EXTERIOR COLORS¹⁵



*For details go to **fueleconomy.gov.**

51LVERFIDD 2-MODE HYBRID





OVERVIEW

The Chevrolet Silverado Hybrid (available to order in limited availability) uses GM's patented 2-Mode Hybrid system and a powerful 6.0L gas V8 engine. The Silverado Hybrid delivers highly efficient performance while maintaining full-size pickup capability. It is available in 2WD and 4WD versions.

NEW FOR 2010

- USB port included on all audio systems
- Available rearview camera system

FOR OTHER SILVERADO MODELS, SEE FULL-SIZE PICKUP SECTION

MODEL AVAILABILITY

GVWR⁵ (pounds)

Payload⁶ (pounds)

Max. towing capacity⁷ (pounds)

Silverado Hybrid 2WD	CC10543	
Silverado Hybrid 4WD	CK10543	
SPECIFICATIONS (inches	unless otherwise stated)	
Wheelbase	143.5	
Length	229.9	
Width	79.9	
Height	73.7	
Seating f/r (maximim)	3/3	
Head room f/r	41.5/40.6	
Shoulder room f/r	65.2/65.2	
Leg room f/r	41.3/38.7	
Box length (feet)	5.7	
Approx. fuel capacity (gallons)	26	

Full Size Pickup

7100 (2WD)/7300 (4WD)

1511 (2WD)/1473 (4WD)

6100 (2WD)/5900 (4WD)

SELECTED STANDARD FEATURES

Safety and Security

- Frontal air bags with Passenger Sensing System¹
- Head curtain side-impact air bags¹
- Daytime Running Lamps and automatic lamp control
- StabiliTrak® stability enhancement system
- OnStar 1-year Safe & Sound Plan²

Interior

- Reclining front split-bench seat
- Rear bench fold-up seat
- Tilt adjustable steering column
- Cruise control
- Dual-zone climate control
- AM/FM stereo with CD/MP3, USB port, XM Radio³ with a 3-month trial
- Bluetooth® wireless technology for select compatible phones¹7
- Driver Information Center
- · Power door locks and windows

Mechanical

- Electrically variable transmission
- 4-wheel disc antilock brake system with regenerative braking

· Locking rear axle differential

- Z85 independent front and multileaf rear suspension
- Electric power steering
- Trailering Package

Exterior

- Intermittent windshield wipers
- Foldaway rearview mirrors
- EZ-Lift Tailgate Package
- P265/65R18 quiet-tuned tires
- 18-in. polished aluminum wheels

SELECTED OPTIONAL FEATURES

- Seating options: power, bucket seats, leather seating surfaces, heated
- Power adjustable pedals
- Audio options: Power flow/ navigation system,¹¹ Bose audio
- XM NavTraffic
- Autotrac 4WD
- Remote Vehicle Starter System (dealer installed)
- Rearview camera system
- Ultrasonic Rear Parking Assist
- Fog lamps

2-MODE HYBRID FEATURES

The 2-Mode is a patented hybrid technology with two modes optimized for city and highway driving.

- First mode: At low speed and light loads, the vehicle can operate by electric power or engine power or any combination
- Second mode: Primarily for highway speeds providing electric assist and full V8 power when needed. It integrates sophisticated electronic controls, Active Fuel Management[™], cam phasing and late-intake valve closure for efficient engine operation
- 2-Mode system allows for more compact packaging because powerful electric motors are designed to fit within the space of a conventional automatic transmission
- 300-volt battery pack is larger than typical battery, but fits in without compromising passenger space. No plug-in is required





AVAILABLE EXTERIOR COLORS¹⁵



*For details go to fueleconomy.gov.

For detailed notes 1 through 17, <u>click here</u>.

Table of Contents

For more information, go to: gmfleet.com

TANDE 2-MODE HYBRID

Qualifies for Hybrid Tax Credit*



OVERVIEW

Tahoe Hybrid (available at participating dealers), with GM's unique 2-Mode Hybrid Technology, provides efficient performance – plus full-size towing and payload capability. Available with both 4WD and 2WD.

NEW FOR 2010

USB port included on all audio systems

FOR OTHER TAHOE MODELS, SEE SPORT UTILITY/ CROSSOVER SECTION

MODEL AVAILABILITY

	0 00	
Tahoe 2WD 1HY	CC10706	
Tahoe 4WD 1HY	CK10706	
SPECIFICATIONS (inches un	nless otherwise stated)	
Wheelbase	116.0	
Length	202.0	
Width	79.0	
Height	74.6	
Seating f/m/r (maximim)	2/3/3	
Head room f/m/r	41.1/34.1/37.9	
Shoulder room f/m/r	65.3/65.2/61.7	
Leg room f/m/r	41.3/39.0/25.6	
Max. cargo vol.4 (cubic feet)	108.9	
Approx. fuel capacity (gallons)	26	
Max. towing capacity ⁷ (pounds)	6200 (2WD)/5900 (4WD)	

Full Size SUV

SELECTED STANDARD FEATURES

Safety and Security

- Dual-stage front air bags with Passenger Sensing System¹
- Head curtain side-impact air bags¹ with rollover sensor
- Tire Pressure Monitoring System9
- OnStar 1-year Directions & Connections Plan² with Turn-by-Turn Navigation⁸
- StabiliTrak® stability enhancement system with Proactive Roll Avoidance and traction control
- PASS-Key III theft-deterrent system
- Daytime Running Lamps and automatic lamp control
- Rearview Camera System

Interior

- Front 6-way power heated bucket seats, leather seating surfaces
- 2nd-row 60/40 split-folding bench seat
- 3rd-row removable 50/50 splitbench seats
- Driver Information Center
- 6 auxiliary power outlets
- Remote Keyless Entry and Remote Vehicle Starter System

AM/FM with CD/MP3, USB port, XM Radio³ with a 3-month trial, navigation system,¹¹ Bose speaker

system, rear audio controlsXM NavTraffic

Mechanical

- Vortec 6.0L V8 SFI engine LIVC with Active Fuel Management™
- Hybrid Propulsion Electric with 300-volt Energy Storage System
- 4-speed automatic strong hybrid transmission
- 4-wheel disc antilock brake system with regenerative braking

Exterior

- Lowered 10mm in the front
- Aluminum streamlined hood
- Dual-port grille with large air intake
- Streamlined fascias, running boards and wheel openings
- Power-folding, heated mirrors
- Lightweight aero-efficient wheels
- Aluminum rear liftgate, wiper/washer
- Ultrasonic Rear Parking Assist

2-MODE HYBRID FEATURES

The 2-Mode is a patented hybrid technology with two modes optimized for city and highway driving.

- First mode: At low speed and light loads, the vehicle can operate by electric power or engine power or any combination
- Second mode: Primarily for highway speeds providing electric assist and full V8 power when needed. It integrates sophisticated electronic controls, Active Fuel Management[™], cam phasing and late-intake valve closure for efficient engine operation
- 2-Mode system allows for more compact packaging because powerful electric motors are designed to fit within the space of a conventional automatic transmission
- 300-volt battery pack is larger than typical battery, but fits in without compromising passenger space. No plug-in is required



AVAILABLE EXTERIOR COLORS¹⁵



*For details go to fueleconomy.gov.

GMC SIERRA 2-MODE HYBRID



OVERVIEW

The GMC Sierra Hybrid (limited availability) uses GM's patented 2-Mode Hybrid system and a powerful 6.0L gas V8 engine. The Sierra Hybrid delivers highly efficient performance while maintaining full-size pickup capability. It is available in 2WD and 4WD versions.

NEW FOR 2010

- USB port included on all audio systems
- Available rearview camera system

FOR OTHER SIERRA MODELS, SEE FULL-SIZE PICKUP SECTION

Full Size Pickup

MODEL AVAILABILITY

Sierra Hybrid 2WD	TC10543	
Sierra Hybrid 4WD	TK10543	
SPECIFICATIONS (inches ur	nless otherwise stated)	
Wheelbase	143.5	
Length	229.9	
Width	79.9	
Height	73.7	
Seating f/r (maximim)	3/3	
Head room f/r	41.5/40.6	
Shoulder room f/r	65.2/65.2	
Leg room f/r	41.3/38.7	
Box length (feet)	5.7	
Approx. fuel capacity (gallons)	26	
GVWR⁵ (pounds)	7100 (2WD)/7300 (4WD)	
Payload ⁶ (pounds)	1511 (2WD)/1473 (4WD)	
Max. towing capacity ⁷ (pounds)	6100 (2WD)/5900 (4WD)	

Qualifies for Hybrid Tax Credit*

SELECTED STANDARD FEATURES

Safety and Security

- Frontal air bags with Passenger Sensing System¹
- Head curtain side-impact air bags1
- Daytime Running Lamps and automatic lamp control
- StabiliTrak® stability enhancement system
- OnStar 1-year Safe & Sound Plan²

Interior

- Reclining front split-bench seat
- Rear bench fold-up seat
- Tilt adjustable steering column
- Cruise control
- Dual-zone climate control
- AM/FM stereo with CD/MP3, USB port, XM Radio³ with a 3-month trial
- Bluetooth® wireless technology for select compatible phones¹7
- Driver Information Center
- Power door locks and windows

Mechanical

- · Electrically variable transmission
- 4-wheel disc antilock brake system with regenerative braking
- Locking rear axle differential

UNES

- Z85 independent front and multileaf rear suspension
- Electric power steering
- Trailering Package

Exterior

- Intermittent windshield wipers
- Foldaway rearview mirrors
- EZ-Lift Tailgate Package
- P265/65R18 guiet-tuned tires
- 18-in. polished aluminum wheels

SELECTED OPTIONAL FEATURES

- Seating options: power, bucket seats, leather seating surfaces, heated
- Power adjustable pedals
- Audio options: Power flow/ navigation system,¹¹ Bose audio
- XM NavTraffic
- Autotrac 4WD
- Remote Vehicle Starter System (dealer installed)
- Rearview camera system
- Ultrasonic Rear Parking Assist
- Fog lamps

2-MODE HYBRID FEATURES

The 2-Mode is a patented hybrid technology with two modes optimized for city and highway driving.

- First mode: At low speed and light loads, the vehicle can operate by electric power or engine power or any combination
- Second mode: Primarily for highway speeds providing electric assist and full V8 power when needed. It integrates sophisticated electronic controls, Active Fuel Management[™], cam phasing and late-intake valve closure for efficient engine operation
- 2-Mode system allows for more compact packaging because powerful electric motors are designed to fit within the space of a conventional automatic transmission
- 300-volt battery pack is larger than typical battery, but fits in without compromising passenger space. No plug-in is required

AVAILABLE EXTERIOR COLORS¹⁵



*For details go to fueleconomy.gov.

GMC YUKON 2-MODE HYBRID



OVERVIEW

Yukon Hybrid (limited availability), with GM's unique 2-Mode Hybrid Technology, provides fuel efficiency – plus full-size towing and payload capability. Available with both 4WD and 2WD.

NEW FOR 2010

USB port included on all audio systems

FOR OTHER YUKON MODELS, SEE SPORT UTILITY/ **CROSSOVER SECTION**

MODEL AVAILABILITY

Shoulder room f/m/r

Max. cargo vol.4 (cubic feet)

Approx. fuel capacity (gallons)

Max. towing capacity7 (pounds)

Lea room f/m/r

Yukon 2WD 1HY	TC10706	
Yukon 4WD 1HY	TK10706	
SPECIFICATIONS (inches unl	ess otherwise stated)	
Wheelbase	116.0	
Length	202.0	
Width	79.0	
Height	74.6	
Seating f/m/r (maximim)	2/3/3	
Head room f/m/r	41 1/34 1/37 9	

Full Size SUV

65.3/65.2/61.7

41.3/39.0/25.6

108.9

26

6200 (2WD)/5900 (4WD)

Qualifies for Hybrid Tax Credit*

SELECTED STANDARD FEATURES

Safety and Security

- Dual-stage front air bags with Passenger Sensing System¹
- Head curtain side-impact air bags1 with rollover sensor
- Tire Pressure Monitoring System⁹
- OnStar 1-year Directions & Connections Plan² with Turn-by-Turn Navigation8
- StabiliTrak® stability enhancement system with Proactive Roll Avoidance and traction control
- PASS-Key III theft-deterrent system
- Daytime Running Lamps and automatic lamp control
- Rearview Camera System

Interior

- Front 6-way power heated bucket seats with leather seating surfaces
- 2nd-row 60/40 split-folding bench seat
- 3rd-row removable 50/50 splitbench seats
- Driver Information Center
- 6 auxiliary power outlets
- Remote Keyless Entry and Remote Vehicle Starter System

AM/FM with CD/MP3, XM Radio³ with a 3-month trial, navigation system, 11 Bose speaker system, rear audio controls

 Bluetooth® wireless technology for select compatible phones¹⁷

Mechanical

- Vortec 6.0L V8 SFI engine LIVC with Active Fuel Management™
- Hybrid Propulsion Electric with 300-volt Energy Storage System
- 4-speed automatic strong hybrid transmission
- 4-wheel disc antilock brake system with regenerative braking

Exterior

- Lowered 10mm in the front
- Aluminum streamlined hood
- Grille with large air intake
- · Streamlined fascias, running boards and wheel openings
- Power-folding, heated mirrors
- Lightweight aero-efficient wheels
- Aluminum rear liftgate, wiper/washer
- Ultrasonic Rear Parking Assist

2-MODE HYBRID FEATURES


The 2-Mode is a patented hybrid technology with two modes optimized for city and highway driving.

- First mode: At low speed and light loads, the vehicle can operate by electric power or engine power or any combination
- · Second mode: Primarily for highway speeds providing electric assist and full V8 power when needed. It integrates sophisticated electronic controls, Active Fuel Management™, cam phasing and late-intake valve closure for efficient engine operation
- 2-Mode system allows for more compact packaging because powerful electric motors are designed to fit within the space of a conventional automatic transmission
- · 300-volt battery pack is larger than typical battery, but fits in without compromising passenger space. No plug-in is required





AVAILABLE EXTERIOR COLORS¹⁵



*For details go to **fueleconomy.gov.**

Table of Contents For more information, go to: gmfleet.com For detailed notes 1 through 17, click here.





Chevrolet Colorado's spacious interior, wide range of payload configurations⁶ and seating for up to six make it an outstanding choice for just about any commercial or personal need.

Engine Availability

- 2.9L DOHC L4 with 185 horsepower
- 3.7L DOHC L5 with 242 horsepower
- 5.3L V8 with 300 horsepower

NEW FOR 2010

- Head curtain side-impact air bags are now standard on all models
- Inside rearview auto-dimming mirror with compass and outside temperature display is now included and only available with (ZQ6)
- Power Convenience Package on Regular and Extended Cab 1WT and 1LT models and is packaged on Crew Cab models
- Front bucket seats with LT Deluxe Cloth are no longer available on Regular Cab 1LT models
- Front bucket seats with leather-appointed seating are no longer available on Extended Cab models

SPECIFICATIONS

Model	Box Length (feet)	Model Number/ Drivetrain	Wheelbase (inches)	GVWR ⁵ (pounds)	Payload ⁶ (pounds)	Maximum Trailer Weight ⁷ (pounds)	Seating
Regular Cab	6	CS15403/RWD	111.3	4850	1422	4000	3
	6	CT15403/4WD	111.3	5150	1403	4000	3
Extended Cab	6	CS15653/RWD	126.0	5000	1379	6000	5
	6	CT15653/4WD	126.0	5300	1360	6000	5
Crew Cab	5	CS15643/RWD	126.0	5000	1250	6000	6
	5	CT15643/4WD	126.0	5300	1168	6000	6

SELECTED STANDARD FEATURES

Safety and Security

- Head curtain side-impact air bags¹
- Front air bags with Passenger Sensing System¹
- StabiliTrak® stability enhancement system
- PASSlock theft-deterrent system
- Daytime Running Lamps and automatic lamp control
- OnStar 1-year Safe & Sound Plan² (fleet delete available)
- Tire Pressure Monitoring System9

Interior

- 60/40 split-bench front seat
- Air conditioning
- Driver Information Center
- Tilt adjustable steering column

AM/FM stereo with digital clock

Mechanical

- 5-speed manual transmission
- Front disc/rear drum antilock brake system
- Insta-Trac 4-wheel drive (4WD)
- Front independent and rear leaf spring suspension
- Power rack-and-pinion steering


Exterior

- Intermittent windshield wipers
- Foldaway rearview mirrors
- 16-inch all-season tires
- Pickup box with 2-position tailgate and bedliner

SELECTED OPTIONAL FEATURES

- Seating options: front reclining bucket seats, leather seating surfaces, heated, 8-way driver power, 6-way front passenger power
- Inside rearview auto-dimming mirror with compass and outside temperature display included in Power Convenience Package
- Rear sliding window (Not available on Regular Cab 1LT)
- Audio options: CD and MP3 players, 6-disc CD changer, XM Radio³
- 4-speed automatic transmission
- Z71 Suspension
- Automatic locking rear differential
- 16- and 17-inch aluminum wheels
- Remote Keyless Entry
- Power sunroof (Crew Cab only)

AVAILABLE EXTERIOR COLORS¹⁵



79U Cardinal Red Metallic (new)

GGU Steel Green Metallic* (new)

Sheer Silver Metallic (new)

* Not available on Work Truck





GMC Canyon delivers on Professional Grade with power, comfort, cargo room⁴ and a wide range of standard and optional features. It's the midsize pickup truck suited for fleet and commercial buyers.

Engine Availability

- 2.9L DOHC L4 with 185 horsepower
- 3.7L DOHC L5 with 242 horsepower
- 5.3L V8 with 300 horsepower

NEW FOR 2010

- Head curtain side-impact air bags are now standard on all models
- Inside rearview auto-dimming mirror with compass and outside temperature display is now included and only available with Power Convenience Package available on Regular and Extended Cab 1SA and 3SA models and packaged on all 4SA and Crew Cab models
- Front bucket seats with Deluxe Cloth are no longer available on Regular Cab 3SA models
- Front bucket seats with leather-appointed seating are available on Extended and Crew Cab 4SA models

SELECTED STANDARD FEATURES

Safety and Security

- Head curtain side-impact air bags¹
- Front air bags with Passenger Sensing System¹
- StabiliTrak® stability enhancement system
- PASSlock theft-deterrent system
- Daytime Running Lamps and automatic lamp control
- OnStar 1-year Safe & Sound Plan2 (fleet delete available)
- Tire Pressure Monitoring System⁹

Interior

- 60/40 split-bench front seat
- Air conditioning
- Driver Information Center
- Tilt adjustable steering column

AM/FM stereo with digital clock

Mechanical

- 5-speed manual transmission
- Front disc/rear drum antilock brake system
- Insta-Trac 4-wheel drive (4WD)
- Front independent and rear leaf spring suspension
- Power rack-and-pinion steering

Exterior

- Intermittent windshield wipers
- Foldaway rearview mirrors
- 16-inch all-season tires
- Pickup box with 2-position tailgate and bedliner

SELECTED OPTIONAL FEATURES

- Seating options: front reclining bucket seats, leather seating surfaces, heated, power lumbar, 8-way driver power, 6-way front passenger power
- Inside rearview auto-dimming mirror with compass and outside temperature display included in Power Convenience Package (Reg. and Ext. 1SA and 3SA, packaged on 4SA and Crew Cab)
- Rear sliding window
- 6-disc CD changer
- 4-speed automatic transmission
- Z71 Suspension
- Automatic locking rear differential
- 16- and 17-inch aluminum wheels
- Remote Keyless Entry
- Power sunroof (Extended Cab and Crew Cab)



SPECIFICATIONS

Model	Box Length (feet)	Model Number/ Drivetrain	Wheelbase (inches)	GVWR ⁵ (pounds)	Payload ⁶ (pounds)	Maximum Trailer Weight ⁷ (pounds)	Seating
Regular Cab	6	TS15403/RWD	111.3	4850	1422	4000	3
	6	TT15403/4WD	111.3	5150	1403	4000	3
Extended Cab	6	TS15653/RWD	126.0	5000	1379	6000	5
	6	TT15653/4WD	126.0	5300	1360	6000	5
Crew Cab	5	TS15643/RWD	126.0	5000	1250	6000	6
	5	TT15643/4WD	126.0	5300	1168	6000	6

AVAILABLE EXTERIOR COLORS¹⁵



* Not available on Work Truck



HUMMER brings its unmistakable style and unmatched capability to the truck market with the H3T. It is based on the architecture of the popular H3, but features a five-passenger Crew Cab and a separate 5-foot-long cargo bed.

The H3T is bigger than a midsize truck and smaller than a full-size truck, creating its own niche in the market. It also is infused with the attributes expected of a HUMMER, including exceptional off-road capability and a premium interior that is as functional as it is comfortable.

NEW FOR 2010

- 5.3L V8 offers FlexFuel capability for 2010
- Red cloth interior no longer available

SELECTED STANDARD FEATURES

Safety and Security

- Dual-stage front air bags with Passenger Sensing System¹
- Head curtain side-impact air bags¹ with rollover sensor
- OnStar 1-year Safe & Sound Plan² (fleet delete available)
- StabiliTrak®stability enhancement system with traction control, Hill Start Assist
- Tire Pressure Monitoring System9

Interior

- Front reclining bucket seats with driver manual lumbar control
- 60/40 split-folding, fold-flat rear seat
- Floor console
- Air conditioning
- Cruise control
- Electrochromic mirror, compass, outside temperature
- AM/FM with CD player and XM Radio³ with a 3-month trial (fleet delete available)
- Bluetooth®wireless technology for select compatible phones¹7

Mechanical

- Full-time 4-wheel drive
- 3.7L DOHC I-5 with 239 hp
- 5.3L V8 engine, 300 hp with automatic transmission (Alpha)
- 5-speed manual transmission
- · Single-wheel traction control
- 4-wheel disc antilock brake system with unique calibration for 4Lo
- Skid Plate Package

Exterior

- HUMMER 7-slot grille
- Recovery hooks 2 front, 1 rear
- Fog lamps
- P265/75R16 all-terrain black wall tires
- Steel wheels (1SA and 1SB)
- 5-foot cargo bed with removable tailgate
- Bedliner with Cargo Management System
- Full-size spare tire mounted under the bed

SELECTED OPTIONAL FEATURES

- Seat options: leather seating surfaces, 8-way power front seats, heated front seats
- Universal Home Remote is bundled with lighted vanity mirrors
- Audio options: 6-disc CD player, touch-screen navigation system,¹¹ Monsoon premium speakers
- Bluetooth®wireless technology for select compatible phones¹⁷
- 4-speed automatic transmission
- Off-Road Suspension Package with driver selectable full-locking front and rear differentials, LT285/75R16 tires and 4.03:1 2-speed transfer case
- Trailering equipment
- 16-inch thick spoked chromed aluminum wheels
- Large power sunroof
- Rear vision camera system

Shown with optional equipment

SPECIFICATIONS

Model	Box Length (feet)	Model Number/ Drivetrain	Wheelbase (inches)	GVWR ⁵ (pounds)	Payload ⁶ (pounds)	Maximum Trailer Weight ⁷ (pounds)	Seating
H3T 4WD	5	RN15543	134.2	6001	1090	4400	5
H3T 4WD Alpha	5	RN15543	134.2	6100	1031	5900	5







Combining the best elements of a luxury SUV and versatile pickup truck. the Escalade EXT is easily recognized as a Cadillac. The Utility Enhancement System includes a Midgate® that changes from passenger to cargo capability.

NEW FOR 2010

- USB Port, radio interface, located inside center console
- New inner panel on front doors
- Electronic parking brake release handle no longer located in instrument panel near driver's knee
- Platinum Edition clock graphics now on all Escalades
- · Power tilt screen on navigation radio deleted
- URPA lights in rear headliner deleted (audible and camera remain)

SELECTED STANDARD FEATURES

Safety and Security

- Dual-stage front air bags with Passenger Sensing System¹
- Head curtain side-impact air bags¹ with rollover sensor
- StabiliTrak®stability enhancement system with Rollover Mitigation
- OnStar 1-year Directions & Connections Plan² with Turnby-Turn Navigation⁸ and **Destination Download**
- · Daytime Running Lamps and Twilight Sentinel®

Interior

- Front bucket seats with 14-way power, heated, leather seating surfaces and memory
- 60/40 split-bench rear seat
- Folding Midgate®
- Floor console with rear seat audio controls
- Auto-dimming mirror with outside temperature display
- Driver Information Center
- Dual-zone automatic climate control
- · Remote Vehicle Starter System
- Power adjustable pedals
- Rearview camera system

AM/FM stereo with CD/DVD/MP3. 6-disc CD changer, Bose 5.1 Studio Surround, rear audio controls, XM Radio³ 3-month trial

Mechanical

- Vortec 6.2L VVT V8 with 403 hp, FlexFuel capability and Active Fuel Management
- 6-speed automatic transmission
- 4-wheel disc antilock brake system
- Automatic rear locking differential
- Road-sensing shock absorbers
- Full-function traction control
- Trailering equipment

Exterior

- Xenon HID headlamps
- Rainsense[™] windshield wipers
- P265/65R18 all-season tires
- Assist steps
- 18-inch aluminum wheels
- · Utility Enhancement System with Midgate®
- Power folding rearview mirrors with ground illumination, turn signals, curb-tilt, driver autodimmina
- Ultrasonic Rear Parking Assist

SELECTED OPTIONAL FEATURES

- Heated and cooled front seats
- Heated steering wheel
- Power sunroof
- · Rear-seat DVD entertainment system
- XM NavTraffic³
- V8 Ultra Luxury Collection
- IntelliBeam headlamps
- 22-inch aluminum wheels14
- Power-retractable assist steps
- Livery Package

SPECIFICATIONS

	Model	Model Number/ Drivetrain	Wheelbase (inches)	GVWR ⁵ (pounds)	Payload ⁶ (pounds)	Maximum Trailer Weight ⁷ (pounds)	Seating
Escalade EXT	2WD 1/2-ton	6C10706/RWD	130.0	7100	1610	7300	6
	4WD 1/2-ton	6K10706/AWD	130.0	7300	1229	7000	6







Avalanche combines the passenger comfort attributes of a full-size SUV with the cargo capabilities4 of a full-size pickup truck. Fleet customers will only find these features, along with outstanding Chevrolet value, with the Avalanche.

NEW FOR 2010

- Vortec 5.3L V8 SFI FlexFuel with Active Fuel Management, capable of running on unleaded or up to 85% ethanol (with gas - 310 hp @ 5200 rpm, 335 lb-ft of torque @ 4400 rpm, with E85 ethanol -326 hp @ 5300 rpm, 350 lb-ft of torque @ 4400 rpm), iron block
- USB port added to all audio choices
- Power adjustable pedals now included on 1LT
- · Rear locking differential now included on 1LT
- Dual-zone automatic climate control now included on 1LT and no longer available with bench seats
- Remote vehicle starter system no included on 1LT
- 2LT trim level deleted
- Vortec 6.0L V8 engine no longer available

SELECTED STANDARD FEATURES

Safety and Security

- Dual-stage frontal air bags with Passenger Sensing System¹
- Head curtain side-impact air bags¹ with rollover sensor
- Daytime Running Lamps and automatic lamp control
- OnStar 1-year Safe & Sound Plan² (fleet delete available)
- StabiliTrak® stability enhancement system with Proactive Roll Avoidance

Interior

- 40/20/40 reclining split-bench seat with lockable storage
- 60/40 split-bench flat-folding rear seat
- · Dual-zone air conditioning

- Driver Information Center
- Tilt adjustable steering column
- AM/FM stereo with CD/MP3 player, USB and XM Radio³ with a 3-month trial (fleet delete available)

Mechanical

- Vortec 5.3L 310 hp FlexFuel V8
- 6-speed automatic transmission
- · 4-wheel disc antilock brake system
- · Autotrac 4-wheel drive

Exterior

- Stowable Midgate® to change from passenger to cargo space4
- Cargo cover; lockable top boxes
- Assist steps
- Aluminum wheels

SELECTED OPTIONAL FEATURES

- · Seating options: reclining bucket seats, full-feature bucket seats, leather seating surfaces, heated seats, heated and cooled seats
- Floor console with storage and rear-seat audio controls
- Automatic climate control
- · Universal Home Remote
- Power adjustable pedals
- Power sunroof
- Audio options: 6-disc CD changer, navigation system,11 Bose system, rear audio controls, DVD rear seat entertainment system
- XM NavTraffic³
- Bluetooth®wireless technology for select compatible phones¹⁷
- Locking rear differential
- Trailering Packages
- Outside mirror options: autodimming, power folding, curb-tilt, turn signals, ground illumination
- · Rearview camera system
- Remote Vehicle Starter System
- Power retractable assist steps
- Ultrasonic Rear Parking Assist

Shown with optional equipment Make sure all items are properly

n with optional equipment

AVAILABLE EXTERIOR COLORS¹⁵





SPECIFICATIONS

	Model	Model Number/ Drivetrain	Wheelbase (inches)	GVWR ⁵ (pounds)	Payload ⁶ (pounds)	Maximum Trailer Weight ⁷ (pounds)	Seating
Avalanche	2WD 1/2-ton	CC10936/RWD	130.0	7000	1326	8100	6
	4WD 1/2-ton	CK10936/4WD	130.0	7200	1263	7400	6





Chevrolet Silverado continues to delight fleet owners with its comfort, capability and dependability. It was awarded Automotive Fleet's Truck of the Year for 2009.

Engine Availability

- Vortec 4.3L V6 with 195 horsepower
- Vortec 4.8L V8 with 295 horsepower and FlexFuel (new)
- Vortec 5.3L V8 with 315 horsepower. Active Fuel Management™ and FlexFuel
- Vortec 6.2L V8 with 403 horsepower and FlexFuel

NEW FOR 2010

- Head curtain side-impact air bags now standard on all models1
- StabiliTrak now standard on all models
- Max Trailering Package now available with 6.2L V8 engine
- Single-zone manual air conditioning now standard on Regular Cab models
- · USB included with all audio systems
- Simplified engine lineup with no 6.0L, FlexFuel on all V8s

FOR THE SILVERADO HYBRID, SEE THE HYBRID SECTION.

SPECIFICATIONS

Model	Box Length (feet)	Model Number/ Drivetrain	Wheelbase (inches)	Maximum GVWR ⁵ (pounds)	Maximum Payload ⁶ (pounds)	Max. Trailer Weight ⁷ (pounds)	Seating
Regular Cab	6.5	CC10703/RWD	119.0	6400	2035	9200	3
	6.5	CK10703/4WD	119.0	6400	1705	8900	3
	8.0	CC10903/RWD	133.0	6400	1819	10000	3
	8.0	CK10903/4WD	133.0	6800	1773	8900	3
Extended Cab	6.5	CC10753/RWD	143.5	7000	1865	10700	6
	6.5	CK10753/4WD	143.5	7200	1812	10400	6
	8.0	CC10953/RWD	157.5	6900	1636	9500	6
	8.0	CK10953/4WD	157.5	7000	1491	9300	6
Crew Cab	5.7	CC10543/RWD	143.5	7100	1924	10600	6
	5.7	CK10543/4WD	143.5	7300	1873	10400	6

SELECTED STANDARD FEATURES

Safety and Security

- Frontal air bags with Passenger Air conditioning Sensing System¹
- Head curtain side-impact air bags¹
- Daytime Running Lamps and automatic lamp control
- StabiliTrak® stability enhancement system
- OnStar 1-vear Safe & Sound Plan² (fleet delete available)
- Tire Pressure Monitoring System⁹

Interior

- Reclining front split-bench seat
- Rear bench fold-up seat (Extended and Crew Cab)

Shown with optional equipme

- AM/FM stereo with CD/MP3, USB port
- · Tilt adjustable steering column

- Driver Information Center

Mechanical

- 4-speed automatic transmission
- Front disc/rear drum antilock brake system
- · Independent front and multileaf rear suspension
- · Power rack and pinion steering
- Heavy-duty battery with rundown protection

Exterior

- Intermittent windshield wipers
- Foldaway rearview mirrors
- P245/70R17 all-season tires
- 6-lug steel wheels with center caps

• Seating options: power, buckets, leather seating surfaces, heated

SELECTED OPTIONAL FEATURES

- Cruise control
- Power adjustable pedals
- Power rear sliding window
- Audio options: 6-disc CD changer, navigation system,11 Bose system, DVD entertainment system
- XM NavTraffic³
- Bluetooth® wireless technology for select compatible phones 17
- 6-speed automatic transmission
- Autotrac 4WD
- · Automatic locking rear differential
- Trailering packages
- Cargo management system
- Outside mirror options: camper, power, heated, curb-tilt
- Aluminum wheels
- Remote Vehicle Starter System
- Rearview camera system
- EZ-Lift Tailgate Package
- Ultrasonic Rear Parking Assist
- Skid Plate Package
- Snow Plow Prep Package

AVAILABLE EXTERIOR COLORS¹⁵





Table of Contents For detailed notes 1 through 17, click here. For more information, go to: gmfleet.com





Chevrolet Silverado Heavy Duty 2500HD and 3500HD are the workhorses of the lineup. Available with a gas or diesel engine, they offer payload⁶ and towing for any job site requirement.

Engine Availability

- Vortec 6.0L V8 with 360 hp (322 hp with 3500HD and 11,400 GVWR⁵)
- Duramax 6.6L Turbo Diesel V8 with 365 horsepower, 660 lb.-ft. of torque; B5-Diesel compatible

NEW FOR 2010

- Air conditioning standard on all models
- Vortec 6.0L V8 VVT engine standard with pickup box delete
- USB port included with all audio systems
- Sunroof and rear entertainment systems only available on 1LZ

SPECIFICATIONS

Model	Box Length (feet)	Model Number/ Drivetrain	Wheelbase (inches)	Maximum GVWR⁵ (pounds)	Maximum Payload ⁶ (pounds)	Max. Trailer Weight ⁷ (5th Wheel) (pounds)	Seating
Regular Cab	8.0	CC20903/RWD	133.0	9200	3872	15800	3
	8.0	CK20903/4WD	133.0	9200	3594	15500	3
(SRW w/box delete	e) 8.0	CC30903/RWD	133.0	9700	4713	NA	3
(SRW/DRW)	8.0	CK30903/4WD	133.0	9900/11400	4127/5255	15400/16500	3
Extended Cab	6.5	CC20753/RWD	143.5	9200	3600	15500	6
	6.5	CK20753/4WD	143.5	9200	3338	14500	6
	8.0	CC20953/RWD	157.5	9200	3459	15300	6
	8.0	CK20953/4WD	157.5	9200	3200	13800	6
(SRW/DRW)	8.0	CC30953/RWD	157.5	9900/11400	3968/5088	15400/16300	6
(SRW/DRW)	8.0	CK30953/4WD	157.5	9900/11400	3729/4848	14900/16100	6
Crew Cab	6.5	CC20743/RWD	153.0	9200	3475	15300	6
	6.5	CK20743/4WD	153.0	9200	3228	13900	6
	8.0	CC20943/RWD	167.0	9200	3316	14500	6
	8.0	CK20943/4WD	167.0	9200	3047	13000	6
(SRW/DRW)	8.0	CC30943/RWD	167.0	9900/11400	3855/4979	15100/16200	6
(SRW/DRW)	8.0	CK30943/4WD	167.0	9900/11400	3590/4714	14800/15900	6

SELECTED STANDARD FEATURES

Safety and Security

- Frontal air bags¹
- StabiliTrak® stability enhancement system standard on 2500HD Crew and Extended Cab
- Daytime Running Lamps and automatic lamp control
- OnStar 1-year Safe & Sound Plan² (fleet delete available)
- Tire Pressure Monitoring System⁹ (not available with dual rear wheels)

Interior

- Reclining front split-bench seat
- Rear bench fold-up seat (Extended and Crew Cab)
- Driver Information Center
- Front passenger assist handle

 AM/FM stereo with CD/MP3, USB port

Mechanical


- 6-speed automatic transmission
- 4-wheel disc antilock brake system
- Independent front and multileaf rear suspension
- Heavy-duty battery with rundown protection and retained accessory power

Exterior

- Intermittent windshield wipers
- Foldaway rearview mirrors
- All-season or on-/off-road tires
- 8-lug steel wheels with center caps
- Dual cargo area lamps

SELECTED OPTIONAL FEATURES

- Seating options: power, buckets, leather seating surfaces, heated
- Power adjustable pedals
- Power rear sliding window
- Audio options: 6-disc CD changer, navigation system,¹¹ Bose system, DVD entertainment system
- XM NavTraffic³
- Bluetooth® wireless technology for select compatible phones¹⁷
- · Rearview camera system
- Allison 1000 6-speed automatic transmission (with Duramax)
- Z71 Suspension
- Electronic shift 4WD
- Automatic locking rear differential
- Trailering packages
- Integrated trailer brake controller
- Cargo management system
- Outside mirror options: camper, power, heated, curb-tilt
- Aluminum wheels
- · Remote Vehicle Starter System
- EZ-Lift Tailgate Package
- Ultrasonic Rear Parking Assist
- Pickup box delete
- Skid Plate Package
- Snow Plow Prep Package





GMC Sierra continues its Professional Grade capability, along with a luxurious interior and broad lineup of body styles and powertrains.

Engine Availability

- Vortec 4.3L V6 with 195 horsepower
- Vortec 4.8L V8 with 295 horsepower with FlexFuel
- Vortec 5.3L V8 with 315 horsepower, Active Fuel Management[™] and FlexFuel
- Vortec 6.2L V8 with 403 horsepower and FlexFuel

NEW FOR 2010

- StabiliTrak stability enhancement system standard on all models
- Head curtain side-impact air bags now standard on all models1
- StabiliTrak now standard on all models
- Max Trailering Package now available with 6.2L V8 engine
- Single-zone manual air conditioning now standard on Regular Cab models
- · USB included with all audio systems
- Simplified engine lineup with no 6.0L, FlexFuel on V8s

FOR THE SIERRA HYBRID, SEE THE HYBRID SECTION.

SPECIFICATIONS

Model	Box Length (feet)	Model Number/ Drivetrain	Wheelbase (inches)	Maximum GVWR ⁵ (pounds)	Maximum Payload ⁶ (pounds)	Max. Trailer Weight ⁷ (pounds)	Seating
Regular Cab	6.5	TC10703/RWD	119.0	6400	2035	9200	3
	6.5	TK10703/4WD	119.0	6400	1705	8900	3
	8.0	TC10903/RWD	133.0	6400	1819	10000	3
	8.0	TK10903/4WD	133.0	6800	1773	8900	3
Extended Cab	6.5	TC10753/RWD	143.5	7000	1865	10700	6
	6.5	TK10753/4WD	143.5	7200	1812	10400	6
	8.0	TC10953/RWD	157.5	6900	1636	9500	6
	8.0	TK10953/4WD	157.5	7000	1491	9300	6
Crew Cab	5.7	TC10543/RWD	143.5	7100	1924	10600	6
	5.7	TK10543/4WD	143.5	7300	1873	10400	6

SELECTED STANDARD FEATURES

Safety and Security

- Frontal air bags with Passenger Sensing System¹
- Head curtain side-impact air bags¹
- Daytime Running Lamps and automatic lamp control
- StabiliTrak® stability enhancement system
- OnStar 1-year Śafe & Sound Plan² (fleet delete available)
- Tire Pressure Monitoring System⁹

Interior

- Reclining front split-bench seat
- Rear bench fold-up seat (Extended and Crew Cab)
- AM/FM stereo with CD/MP3, USB port

· Driver Information Center

Mechanical

- 4-speed automatic transmission
- Front disc/rear drum antilock brake system
- Independent front and multileaf rear suspension
- Power rack and pinion steering
- Heavy-duty battery with rundown protection

Exterior

- Intermittent windshield wipers
- Foldaway rearview mirrors
- P245/70R17 all-season tires
- 6-lug steel wheels with center caps

SELECTED OPTIONAL FEATURES

- Seating options: leather seating surfaces, heated, lumbar control
- Cruise control
- Power adjustable pedals
- Power rear sliding window
- Audio options: 6-disc CD changer, navigation system,¹¹ Bose system, DVD entertainment system
- XM NavTraffic³
- Bluetooth® wireless technology for select compatible phones¹⁷
- 6-speed automatic transmission
- Autotrac 4WD
- · Automatic locking rear differential
- Trailering packages
- All-Terrain Package
- Cargo management system
- Outside mirror options: camper, heated, curb-tilt, turn signals
- Aluminum wheels
- · Remote Vehicle Starter System
- EZ-Lift Tailgate Package
- Ultrasonic Rear Parking Assist
- Rearview camera system
- Skid Plate Package
- Snow Plow Prep Package









GMC Sierra Heavy Duty 2500HD and 3500HD are the workhorses of the lineup. Available with a gas or diesel engine, they offer payload6 and towing for any Professional Grade requirement.

Engine Availability

- Vortec 6.0L V8 with 360 hp (322 hp with 3500HD and 11,400 GVWR⁵)
- Duramax 6.6L Turbo Diesel V8 with 365 horsepower, 660 lb.-ft. of torque: B5-Diesel compatible

NEW FOR 2010

- Vortec 6.0L V8 VVT engine standard with pickup box delete

SELECTED STANDARD FEATURES

Safety and Security

- Frontal air bags¹
- StabiliTrak® stability enhancement system standard on 2500HD Crew and Extended Cab
- Daytime Running Lamps and automatic lamp control
- OnStar 1-year Safe & Sound Plan² (fleet delete available)
- Tire Pressure Monitoring System⁹ (not available with dual rear wheels)

Interior

- · Reclining front split-bench seat
- Rear bench fold-up seat (Extended and Crew Cab)
- Driver Information Center
- Front passenger assist handle

 AM/FM stereo with CD/MP3. USB port

Mechanical

- 6-speed automatic transmission
- 4-wheel disc antilock brake system
- Independent front and multileaf rear suspension
- Heavy-duty battery with rundown protection and retained accessory power

Exterior

- Intermittent windshield wipers
- Foldaway rearview mirrors
- All-season or on-/off-road tires
- 8-lug steel wheels with center caps
- Dual cargo area lamps

SELECTED OPTIONAL FEATURES

- Seating options: power, buckets, leather seating surfaces, heated
- Power adjustable pedals
- Power rear sliding window
- Audio options: 6-disc CD changer, navigation system, 11 Bose system, DVD entertainment system
- XM NavTraffic³
- Bluetooth® wireless technology for select compatible phones¹⁷
- Rearview camera system
- Allison 1000 6-speed automatic transmission (with Duramax)
- Electronic shift 4WD
- · High idle switch
- Automatic locking rear differential
- Trailering packages
- Integrated trailer brake controller
- Cargo management system
- Outside mirror options: camper, power, heated, curb-tilt, turn signals
- Aluminum wheels
- · Remote Vehicle Starter System
- EZ-Lift Tailgate Package
- Ultrasonic Rear Parking Assist
- Pickup box delete
- Skid Plate Package
- Snow Plow Prep Package

- Air conditioning standard on all models
- USB port included with all audio systems
- Sunroof and rear entertainment systems only available on 4SA

SPECIFICATIONS

Model	Box Length (feet)	Model Number/ Drivetrain	Wheelbase (inches)	Maximum GVWR⁵ (pounds)	Maximum Payload ⁶ (pounds)	Max. Trailer Weight ⁷ (5th Wheel) (pounds)	Seating
Regular Cab	8.0	TC20903/RWD	133.0	9200	3872	15800	3
	8.0	TK20903/4WD	133.0	9200	3594	15500	3
(SRW w/box delete	e) 8.0	TC30903/RWD	133.0	9700	4713	NA	3
(SRW/DRW)	8.0	TK30903/4WD	133.0	9900/11400	4127/5255	15400/16500	3
Extended Cab	6.5	TC20753/RWD	143.5	9200	3600	15500	6
	6.5	TK20753/4WD	143.5	9200	3338	14500	6
	8.0	TC20953/RWD	157.5	9200	3459	15300	6
	8.0	TK20953/4WD	157.5	9200	3200	13800	6
(SRW/DRW)	8.0	TC30953/RWD	157.5	9900/11400	3968/5088	15400/16300	6
(SRW/DRW)	8.0	TK30953/4WD	157.5	9900/11400	3729/4848	14900/16100	6
Crew Cab	6.5	TC20743/RWD	153.0	9200	3475	15300	6
	6.5	TK20743/4WD	153.0	9200	3228	13900	6
	8.0	TC20943/RWD	167.0	9200	3316	14500	6
	8.0	TK20943/4WD	167.0	9200	3047	13000	6
(SRW/DRW)	8.0	TC30943/RWD	167.0	9900/11400	3855/4979	15100/16200	6
(SRW/DRW)	8.0	TK30943/4WD	167.0	9900/11400	3590/4714	14800/15900	6

AVAILABLE EXTERIOR COLORS¹⁵





Table of Contents For detailed notes 1 through 17, click here. For more information, go to: gmfleet.com





DENALI



OVERVIEW

The Sierra Denali features a stunning combination of advanced engineering and luxurious interior appointments. The exterior includes the distinctive Denali grille and 18-inch polished aluminum wheels. The high-output engine delivers 403 horsepower.

Engine Availability

• Vortec 6.2L V8 with 403 horsepower and 417 lb.-ft. of torque; includes FlexFuel capability

NEW FOR 2010

- · USB included with all audio systems
- Rainsense wiper system deleted
- · Cargo management system deleted

SELECTED STANDARD FEATURES

Safety and Security

- Frontal air bags and head curtain
 Compass, outside temperature side-impact air bags¹ with rollover sensor
- Daytime Running Lamps with automatic lamp control
- StabiliTrak® stability enhancement system
- OnStar 1-year Directions & Connections Plan² with Turn-by-Turn Navigation8
- Tire Pressure Monitoring System9

Interior

- Full-feature leather-appointed front bucket seats, console
- Power adjustable pedals
- AM/FM stereo with MP3/6-disc CD player, USB, Bose system, rear controls, XM Radio³ with a 3-month trial, steering wheel controls
- Bluetooth® wireless technology
 EZ-Lift Tailgate Package

for select compatible phones¹⁷

- Driver Information Center
- Dual-zone automatic climate control

Mechanical

- 6-speed automatic transmission with Tow/Haul mode
- Automatic all-wheel drive system
- · 4-wheel disc antilock brake system
- · Locking rear differential
- Heavy-duty trailering equipment

Exterior


- Heated, power-fold rearview mirrors with turn signals, ground illumination, curb-tilt
- P265/65R18 all-season tires
- · Polished aluminum wheels
- Remote Vehicle Starter System
- Ultrasonic Rear Parking Assist

SELECTED OPTIONAL FEATURES

- · Heated steering wheel
- Audio options: navigation system, in DVD entertainment svstem
- XM NavTraffic³
- Rearview camera system
- Heated and cooled front seats
- Power sunroof
- Power sliding rear window
- 20-inch wheels¹⁴ and chrome aluminum wheels



AVAILABLE EXTERIOR COLORS¹⁵



SPECIFICATIONS

Model	Box Length (feet)	Model Number/ Drivetrain	Wheelbase (inches)	GVWR ⁵ (pounds)	Payload ⁶ (pounds)	Maximum Trailer Weight ⁷ (pounds)	Seating
Crew Cab	5.7	TC10543/RWD	143.5	6800	1566	8600	5
	5.7	TK10543/AWD	143.5	7000	1580	9300	5





Chevrolet Colorado Chassis Cab gives commercial truck buyers a solid platform to meet their vocational needs. Instead of a pickup box, the chassis cab model allows specific boxes or platforms to be installed by a third-party source.

Engine Availability

• 3.7L DOHC L5 with 242 horsepower and 242 lb.-ft. of torque

NEW FOR 2010

- Head curtain side-impact air bags are now standard on all models
- Power Convenience Package now includes inside rearview auto-dimming mirror with compass and outside temperature display

SELECTED STANDARD FEATURES

Safety and Security

- Front air bags with Passenger Sensing System¹
- Head curtain side-impact air bags¹
- 3-point safety belts, all positions except front center
- StabiliTrak® stability enhancement system
- OnStar 1-vear Safe & Sound Plan² (fleet delete available)
- · Daytime Running Lamps and automatic lamp control
- Tire Pressure Monitoring System⁹

Interior

- 60/40 split-bench front seat
- Air conditioning

- Driver Information Center
- Tilt adjustable steering column
- AM/FM stereo with digital clock
- Cruise control

Mechanical

- PASSlock theft-deterrent system
 4-speed automatic transmission
 - Front disc/rear drum antilock brake system
 - Front independent and rear leaf spring suspension
 - Z71 Off-Road Suspension

Exterior

- Intermittent windshield wipers
- · 2 front frame-mounted recovery hooks
- P235/75R16 all-season tires

SELECTED OPTIONAL FEATURES

- · Vinvl seats
- Full-width rubberized vinyl floor covering
- · Audio options: CD and MP3 players, XM Radio³
- Full-width rubberized vinyl floor covering
- Power Convenience Package with power windows, power door locks, power outside mirrors, Remote Keyless Entry and inside rearview autodimming mirror with compass and temperature display
- · Automatic locking rear differential
- Fog lamps
- Rear sliding window
- Solar-Ray deep-tinted window
- Elongated fuel filler neck



SPECIFICATIONS

Model	Drivetrain	Model Number	Wheelbase (inches)	GVWR ⁵ (pounds)	Payload ⁶ (pounds)	Maximum Trailer Weight ⁷ (pounds)	Seating
Regular Cab	RWD	CS15603	126.0	5500	1924	4000	3
	4WD	CT15603	126.0	5500	1720	4000	3



DLURADO ASTRO BODY/MID BOX



OVERVIEW

Chevrolet Colorado Chassis Cab equipped with an Astro Body, produced by Supreme Corporation, provides utility and interior space in a lightweight package.

Colorado Chassis Cab can also be ordered with a ship-thru to Magna providing a Mid Box with secure and convenient storage accessible from both sides of the truck.

Both options allow buyers to easily order vehicles to suit their commercial needs.

NEW FOR 2010

- Head curtain side-impact air bags are now standard on all models
- Power Convenience Package now includes inside rearview autodimming mirror with compass and outside temperature display

Vehicles shown have been altered or upfitted with equipment supplied by independent suppliers. See Owner Manual for information on alterations and warranties.

SELECTED FEATURES

Astro Body

- · Doors on both sides and rear include gas struts for ease of opening and closing
- Molded-in step well on curb side door gives access to front of work area
- · Interior safety release latches on each door
- 5/8-inch FRP floor with steel understructure
- Dutch-style rear doors allow ease of access
- OEM door handles with ignition Heavy-duty door seals make key coded lock cylinders
- Backup camera operates in reverse gear for rearward visibility

Mid Box and Topper

- · Door locks on both sides for secure storage
- . Mounts across the back of the cab and is accessible from both sides of vehicle
- · Allows for separation of chemicals between box and bed
- Contoured double-paneled doors for strength and integrated styling
- Door handles and locks match the cab for finished look
- the interior weather- and dustresistant

SELECTED OPTIONAL FEATURES

Astro Body

- Bin packages
- Floor mat
- Custom ladder racks
- · Rear heat and air conditioning
- Power Convenience Package with power windows, power locks, Remote Keyless Entry and auto-dimming inside rearview mirror with compass and outside temperature

Mid Box

- Roll-out drawers secure cargo in rough terrain
- Dome lights
- Toppers available in aluminum or fiberglass with single or double ladder racks and PVC tub
- Bedliner
- Auxiliary power outlet
- Power Convenience Package with power windows, power locks, Remote Keyless Entry and auto-dimming inside rearview mirror with compass and outside temperature



SPECIFICATIONS

Model	Overall height/width (inches)	Overall length (inches)	Interior height (inches)	Interior Iength (inches)	Interior volume ⁴ (cubic feet)	Step in height (inches)	Rear door opening (w x h, inches)
Astro Body	78/77.5	210.7	47.7	82	173.7	31.3	48.5 x 40.5
Model	Overall height (inches)	Overall width (inches)	Overall depth (inches)	Mid Box cargo weight cap.4 (pounds)	Mid Box volume ⁴ (cubic feet)	Total volume⁴ (cubic feet	Mid box door opening ()(w x h, inches)
Mid Box 24 x 22	26	60		24	500	20	125

AVAILABLE EXTERIOR COLORS¹⁵



Black and White are only no-cost colors. All other colors have additional cost to paint Mid-Box doors.



Chevrolet Silverado 3500HD Chassis Cab offers two- or four-wheel drive, Regular or Extended Cab, gas or diesel engine — all ready to be upfitted with specific vocational bodies.

Engine Availability

- Vortec 6.0L V8 with 312 horsepower
- Duramax 6.6L Turbo Diesel V8 with 365 horsepower, 660 lb.-ft. of torque; B5-Diesel compatible

NEW FOR 2010

- Standard air conditioning on regular cab
- USB port included in all audio systems

Vehicles shown have been altered or upfitted with equipment supplied by independent suppliers. See Owner Manual for information on alterations and warranties.

SELECTED STANDARD FEATURES

Safety and Security

- Frontal air bags with passengerside deactivation switch¹
- Daytime Running Lamps and automatic lamp control
- OnStar 1-year Safe & Sound Plan² (fleet delete available)

Interior

- Reclining front split-bench seat
- Rear bench fold-up seat (Extended Cab)
- Tilt adjustable steering column
- AM/FM stereo with CD/MP3, USB port
- Driver Information Center
- Front passenger assist handle

Mechanical

- 6-speed automatic transmission
- 4-wheel disc antilock brake system
- Independent front and multileaf rear suspension
- Power steering
- Heavy-duty battery

Exterior

- Intermittent windshield wipers
- Smoked amber roof marker lamps
- Foldaway rearview mirrors
- Dual rear wheels with LT225/75R17 all-season tires
- 8-lug steel wheels with center caps

SELECTED OPTIONAL FEATURES

- Seating options: power, buckets, leather seating surfaces
- Power adjustable pedals
- Power rear sliding window
- Audio options: 6-disc CD changer, Bose system with USB port
- XM NavTraffic³
- Interior Package including driver 6-way power seat adjuster, steering wheel-mounted audio controls, Bluetooth® wireless technology for select compatible phones¹⁷
- Allison 1000 6-speed automatic transmission (with Duramax)
- PTO control (with Duramax)
- Electronic shift 4WD
- High idle switch
- Integrated trailer brake controller
- · Automatic locking rear differential
- Exterior Plus Package including Remote Vehicle Starter System, universal home remote, outside heated power adjustable, power folding mirrors, fog lamps
- Outside mirror options: camper, power, heated, turn signals
- Remote Vehicle Starter System
- Skid Plate Package
- Snow Plow Prep Package

SPECIFICATIONS

Model	Drivetrain	Model Number	Wheelbase (inches)	Maximum GVWR ⁵ (pounds)	Maximum Payload ⁶ (pounds)	Maximum Trailer Weight ⁷ (pounds)	Seating
Regular Cab	RWD	CC31003	137.0	11400	5684	NA	3
	4WD	CK31003	137.0	12000	6039	NA	3
	RWD	CC31403	161.5	11400	5608	NA	3
	4WD	CK31403	161.5	12000	5943	NA	3
Extended Cab	RWD	CC31053	161.5	11400	5177	NA	6
	4WD	CK31053	161.5	12000	5507	NA	6

AVAILABLE EXTERIOR COLORS¹⁵



Deep Ruby Metallic

74U Victory Red

Taupe Gray Metallic (new)

GGZ Sheer Silver Metallic (new)





GMC Canyon Chassis Cab gives commercial truck buyers a solid platform to meet their vocational needs. Instead of a pickup box, the chassis cab model allows specific boxes or platforms to be installed by a third-party source.

Engine Availability

• 3.7L DOHC L5 with 242 horsepower and 242 lb.-ft. of torque

NEW FOR 2010

- Head curtain side-impact air bags are now standard on all models
- Power Convenience Package now includes inside rearview autodimming mirror with compass and outside temperature display

Vehicles shown have been altered or upfitted with equipment supplied by independent suppliers. See Owner Manual for information on alterations and warranties.

SELECTED STANDARD FEATURES

Safety and Security

- Front air bags with Passenger Sensing System¹
- Head curtain side-impact air bags¹
- 3-point safety belts, all positions except front center
- StabiliTrak® stability enhancement system
- OnStar 1-vear Safe & Sound Plan² (fleet delete available)
- · Daytime Running Lamps and automatic lamp control
- Tire Pressure Monitoring System⁹

Interior

- 60/40 split-bench front seat
- Air conditioning

- Driver Information Center
- Tilt adjustable steering column
- AM/FM stereo with digital clock
- Cruise control

Mechanical

- PASSlock theft-deterrent system
 4-speed automatic transmission
 - Front disc/rear drum antilock brake system
 - Front independent and rear leaf spring suspension
 - Z71 Off-Road Suspension

Exterior

- Intermittent windshield wipers
- · 2 front frame-mounted recovery hooks
- P235/75R16 all-season tires

SELECTED OPTIONAL FEATURES

- · Vinvl seats
- Full-width rubberized vinyl floor covering
- · Audio options: CD and MP3 players, XM Radio³
- Power Convenience Package with power windows, power door locks, power outside mirrors, Remote Keyless Entry and inside rearview autodimming mirror with compass and temperature display
- · Automatic locking rear differential
- Fog lamps
- Solar-Ray deep-tinted window
- Elongated fuel filler neck



SPECIFICATIONS

Model	Drivetrain	Model Number	Wheelbase (inches)	GVWR ⁵ (pounds)	Payload ⁶ (pounds)	Maximum Trailer Weight ⁷ (pounds)	Seating
Regular Cab	RWD	TS15603	126.0	5500	1924	4000	3
	4WD	TT15603	126.0	5500	1720	4000	3



GMC CRYDN ASTRO BODY/MID BOX



OVERVIEW

GMC Canyon Chassis Cab equipped with an Astro Body, produced by Supreme Corporation, provides utility and interior space in a lightweight package.

Canyon Chassis Cab can also be ordered with a ship-thru to Decoma providing a Mid Box with secure and convenient storage accessible from both sides of the truck.

Both options allow buyers to easily order vehicles to suit their commercial needs.

NEW FOR 2010

- Head curtain side-impact air bags are now standard on all models
- Power Convenience Package now includes inside rearview autodimming mirror with compass and outside temperature display

Vehicles shown have been altered or upfitted with equipment supplied by independent suppliers. See Owner Manual for information on alterations and warranties.

SPECIFICATIONS

Model	Overall height/width (inches)	Overall length (inches)	Interior height (inches)	Interior Iength (inches)	Interior volume ⁴ (cubic feet)	Step in height (inches)	Rear door opening (w x h, inches)
Astro Body	78/77.5	210.7	47.7	82	173.7	31.3	48.5 x 40.5
Model	Overall height (inches)	Overall width (inches)	Overall depth (inches)	Mid Box cargo weight cap.4 (pounds)	Mid Box volume ⁴ (cubic feet)	Total volume ⁴ (cubic fee	Mid box door opening t)(w x h, inches)
Mid Box	26	60		24	500	20	125

SELECTED FEATURES

Astro Body

- Doors on both sides and rear include gas struts for ease of opening and closing
- Molded-in step well on curb side door gives access to front of work area
- Interior safety release latches on each door
- 5/8-inch FRP floor with steel understructure
- Dutch-style rear doors allow ease of access
- OEM door handles with ignition key coded lock cylinders
- Backup camera operates in reverse gear for rearward visibility

Mid Box and Topper

- Door locks on both sides for secure storage
- Mounts across the back of the cab and is accessible from both sides of vehicle
- Allows for separation of chemicals between box and bed
- Contoured double-paneled doors for strength and integrated styling
- Door handles and locks match the cab for finished look
- Heavy-duty door seals make the interior weather- and dustresistant



- Astro BodyBin packages
- Floor mat
- Custom ladder racks
- Power Convenience Package with power windows, power locks, Remote Keyless Entry and auto-dimming inside rearview mirror with compass and outside temperature

SELECTED OPTIONAL FEATURES



- Roll-out drawers secure cargo in rough terrain
- Dome lights
- Toppers available in aluminum or fiberglass with single or double ladder racks and PVC tub
- Bedliner
- Auxiliary power outlet
- Power Convenience Package with power windows, power locks, Remote Keyless Entry and auto-dimming inside rearview mirror with compass and outside temperature



AVAILABLE EXTERIOR COLORS¹⁵



Black and White are only no-cost colors. All other colors have additional cost to paint Mid-Box doors.

For detailed notes 1 through 17, click here.

(Table of Contents)

For more information, go to: gmfleet.com





3500HD CHASSIS CAB



OVERVIEW

GMC Sierra 3500HD Chassis Cab offers two- or four-wheel drive, Regular or Extended Cab, gas or diesel engine — all ready to be upfitted with specific vocational bodies.

Engine Availability

- Vortec 6.0L V8 with 312 horsepower
- Duramax 6.6L Turbo Diesel V8 with 365 horsepower, 660 lb.-ft. of torque: B5-Diesel compatible

NEW FOR 2010

- Standard air conditioning on regular cab
- USB port included in all audio systems

SELECTED STANDARD FEATURES

Safety and Security

- Frontal air bags with passengerside deactivation switch1
- Daytime Running Lamps and automatic lamp control
- OnStar 1-year Safe & Sound Plan² (fleet delete available)

Interior

- Reclining front split-bench seat
- Rear bench fold-up seat (Extended Cab)
- Tilt adjustable steering column
- AM/FM stereo with CD/MP3, USB port
- Driver Information Center
- Front passenger assist handle

Mechanical

- 6-speed automatic transmission
- 4-wheel disc antilock brake system
- Independent front and multileaf rear suspension
- Power steering
- Heavy-duty battery

Exterior

- Intermittent windshield wipers
- Smoked amber roof marker lamps
- Foldaway rearview mirrors
- · Dual rear wheels with LT225/75R17 all-season tires
- 8-lug steel wheels with center caps

SELECTED OPTIONAL FEATURES

- · Seating options: power, buckets, leather seating surfaces, lumbar control
- Cruise control
- Air conditioning
- Power adjustable pedals
- Power rear sliding window
- Audio options: 6-disc CD changer, Bose system
- XM NavTraffic
- Bluetooth® wireless technology for select compatible phones 17
- Allison 1000 6-speed automatic transmission (with Duramax)
- PTO control (with Duramax)
- Electronic shift 4WD
- High idle switch
- Integrated trailer brake controller
- Automatic locking rear differential
- Outside mirror options: camper, power, heated, turn signals
- Remote Vehicle Starter System
- Skid Plate Package
- Snow Plow Prep Package

Vehicles shown have been altered or upfitted with equipment supplied by independent suppliers. See Owner Manual for information on alterations and warranties.

SPECIFICATIONS

Model	Drivetrain	Model Number	Wheelbase (inches)	Maximum GVWR ⁵ (pounds)	Maximum Payload ⁶ (pounds)	Maximum Trailer Weight ⁷ (pounds)	Seating
Regular Cab	RWD	CC31003	137.0	11400	5684	NA	3
	4WD	CK31003	137.0	12000	6039	NA	3
	RWD	CC31403	161.5	11400	5608	NA	3
	4WD	CK31403	161.5	12000	5943	NA	3
Extended Cab	RWD	CC31053	161.5	11400	5177	NA	6
	4WD	CK31053	161.5	12000	5507	NA	6









Chevrolet Express Passenger Vans have many features aimed at keeping this popular people mover at the forefront of the fleet and commercial market.

NEW FOR 2010

- 6-speed automatic standard on 2500 and 3500 series
- Remote vehicle starter system, includes Remote Keyless Entry, two transmitters that have a remote panic button
- All Vortec V8 engines on passenger vans are FlexFuel capable

MODEL AVAILABILITY

	Regular Wheelbase	Extended Wheelbase
G1500 RWD	CG13406	-
G1500 AWD	CH13406	-
G2500 RWD	CG23406	-
G3500 RWD	CG33406	CG33706

SPECIFICATIONS (in. unless otherwise stated)

Wheelbase	135.0	155.0
Length	224.1	244.1
Width	79.4	79.4
Height	81.5/83/83.3	82.0
Seating (maximum)	2/3/3/4	2/3/3/3/4
Head room	40.2/38.5/38.6/38.1	40.2/38.5/38.6/38.1/38.1
Shoulder room	68.8/68.9/63.5/68.3	68.8/68.9/63.5/68.3/62.7
Leg room	41.3/34.8/37.6/39.8	41.3/34.8/37.6/39.8/36.4
Max. cargo vol.4		
(cubic feet with seats remove	ed) 217.3	252.6
Approx. fuel capacity (gallons	s) 31	31
Max. towing capacity7 (pound	ds)	
G1500	TBD	_
G2500	TBD	_
G3500	TBD	TBD

SELECTED STANDARD FEATURES

Safety and Security

- Frontal air bags with Passenger Sensing System¹ (deactivation switch only on 2500 and 3500)
- Head curtain side-impact air bags¹ (first 3 rows)
- Enhanced technology glass for 4th and 5th rows (12- and 15-passenger seating)
- StabiliTrak® stability enhancement system
- Child seat anchors
- PASS-Key III theft-deterrent system
- Daytime Running Lamps with automatic headlamps
- Tire Pressure Monitoring System⁹

Interior

- Front high-back, reclining bucket seats
- 8-passenger seating (1500)
- 12-passenger seating (2500 and 3500)
- Console with storage, 3 cupholders, 2 power outlets
- Air conditioning
- AM/FM stereo with digital clock
- Full-length black rubberized-vinyl floor covering

Mechanical

- Vortec 5.3L FlexFuel V8 (1500)
- Vortec 6.0L FlexFuel V8 (2500 and 3500)
- Oil Life Monitoring System
- 4-speed automatic transmission with Tow/Haul mode (1500)
- 6-speed automatic transmission with Tow/Haul mode (2500/3500)
- Independent front suspension
- 4-wheel disc antilock brake system
- Power steering
- Battery with rundown protection and retained accessory power

Exterior

- Halogen headlamps
- Intermittent front windshield wipers
- Swing-out 60/40 passenger-side door
- Swing-out rear doors
- · Manual rearview mirrors
- Stainless steel exhaust system

SELECTED OPTIONAL FEATURES

- Seating options: driver and front passenger power adjustment, cloth seats, 15-passenger seating
- Cruise control
- Compass and outside temperature display
- Power windows, door locks
- Rear air conditioning/heater
- Full floor color-keyed carpeting
- Audio options: CD player, CD/MP3 player, 6-disc CD changer, steering wheel controls
- Trailering equipment
- Sliding passenger-side door
- Remote Keyless Entry
- Outside heated, power, folding mirrors with turn signals
- Remote vehicle starter system includes Remote Keyless Entry, two transmitters that have a remote panic button





AVAILABLE EXTERIOR COLORS¹⁵



GGZ Sport Red Metallic

Victory Red

Sheer Silver
Metallic (new)





GMC Savana Passenger Vans have many features aimed at keeping this Professional Grade people mover at the forefront of the fleet and commercial market.

NEW FOR 2010

- 6-speed automatic standard on 2500 and 3500 series
- Remote vehicle starter system, includes Remote Keyless Entry, two transmitters that have a remote panic button
- All Vortec V8 engines on passenger vans are FlexFuel capable

MODEL AVAILABILITY

	Regular Wheelbase	Extended Wheelbase
G1500 RWD	TG13406	_
G1500 AWD	TH13406	_
G2500 RWD	TG23406	_
G3500 RWD	TG33406	TG33706

SPECIFICATIONS (in. unless otherwise stated)

Wheelbase	135.0	155.0
Length	224.1	244.1
Width	79.4	79.4
Height	81.5/83/83.3	82.0
Seating (maximum)	2/3/3/4	2/3/3/3/4
Head room	40.2/38.5/38.6/38.1	40.2/38.5/38.6/38.1/38.1
Shoulder room	68.8/68.9/63.5/68.3	68.8/68.9/63.5/68.3/62.7
Leg room	41.3/34.8/37.6/39.8	41.3/34.8/37.6/39.8/36.4
Max. cargo vol.4		
(cubic feet with seats remove	ed) 217.3	252.6
Approx. fuel capacity (gallons	31	31
Max. towing capacity ⁷ (pound	ls)	
G1500	TBD	_
G2500	TBD	_
G3500	TBD	TBD

SELECTED STANDARD FEATURES

Safety and Security

- Frontal air bags with Passenger Sensing System¹ (deactivation switch only on 2500 and 3500)
- Head curtain side-impact air bags¹ (first 3 rows)
- Enhanced technology glass for 4th and 5th rows (12- and 15passenger seating)
- StabiliTrak® stability enhancement system
- Child seat anchors
- PASS-Key III theft-deterrent system
- Daytime Running Lamps with automatic headlamps
- Tire Pressure Monitoring System⁹

Interior

- Front high-back, reclining bucket seats
- 8-passenger seating (1500)
- 12-passenger seating (2500 and 3500)
- Console with storage, 3 cupholders, 2 power outlets
- Air conditioning
- AM/FM stereo with digital clock

 Full-length black rubberized-vinyl floor covering

Mechanical

- Vortec 5.3L FlexFuel V8 (1500)
- Vortec 6.0L FlexFuel V8 (2500 and 3500)
- Oil Life Monitoring System
- 4-speed automatic transmission with Tow/Haul mode (1500)
- 6-speed automatic transmission with Tow/Haul mode (2500/3500)
- Independent front suspension
- · 4-wheel disc antilock brake system
- Power steering
- Battery with rundown protection and retained accessory power

Exterior

- Halogen headlamps
- Intermittent front windshield wipers
- Swing-out 60/40 passenger-side door
- Swing-out rear doors
- Manual rearview mirrors
- Stainless steel exhaust system


SELECTED OPTIONAL FEATURES

- Seating options: driver and front passenger power adjustment, cloth seats, 15-passenger seating
- Cruise control
- Compass and outside temperature display
- Power windows, door locks
- Rear air conditioning/heater
- Full floor color-keyed carpeting
- Audio options: CD player, CD/MP3 player, 6-disc CD changer, steering wheel controls
- Trailering equipment
- · Sliding passenger-side door
- Remote Keyless Entry
- Outside heated, power, folding mirrors with turn signals
- Remote vehicle starter system includes Remote Keyless Entry, two transmitters that have a remote panic button





AVAILABLE EXTERIOR COLORS¹⁵



63U Sport Red Metallic

74U Fire Red

Pure Silver Metallic (new)

For detailed notes 1 through 17, <u>click here</u>.

Table of Contents

For more information, go to: gmfleet.com





Chevrolet Express is the ideal choice for full-size cargo van buyers, delivering a wide variety of engines, rear-wheel or all-wheel drive and a left-hand-side hinged entry/load door for ready access. Remote release side panels and special lighting are available for workload capability.

NEW FOR 2010

- 6-speed automatic standard on 2500 and 3500 series
- Remote vehicle starter system, includes Remote Keyless Entry, two transmitters that have a remote panic button
- 4.8L and 6.0L V8 engines on 2500 and 3500 FlexFuel capable

MODEL AVAILABILITY

	Regular Wheelbase	Extended Wheelbase
G1500 RWD	CG13405	_
G1500 AWD	CH13405	-
G2500 RWD	CG23405	CG23705
G3500 RWD	CG33405	CG33705

SPECIFICATIONS (inches unless otherwise stated)

SI LOII IGATIONS (IIIGIIGS UIIIGS	o unioi wide dialeuj	
Wheelbase	135.0	155.0
Length	224.1	244.1
Width	79.4	79.4
Height	81.5/83/83.3	82
Seating	2	2
Head room	40.2	40.2
Shoulder room	68.8	68.8
Leg room	41.3	41.3
Max. cargo vol.4		
(cubic feet with seats removed)	267.3	316.8
Approx. fuel capacity (gallons)	31	31
Max. towing capacity ⁷ (pounds)	10000	10000

SELECTED STANDARD FEATURES

Safety and Security

- Frontal air bags with passengerside deactivation switch¹
 (2500 and 3500 models only)
- Head curtain side-impact air bags¹ for driver and front passenger
- PASS-Key III theft-deterrent system
- Daytime Running Lamps with automatic headlamps
- Tire Pressure Monitoring System9

Interior

- Front high-back, reclining bucket seats
- Console with storage, 3 cupholders, 2 power outlets
- Front passenger assist handle
- Air conditioning
- Full-length black rubberized-vinyl floor covering
- Protective inner door panels

Mechanical

- Vortec 4.3L V6 (1500 RWD model)
- Vortec 4.8L FlexFuel V8 (2500 and 3500 models)

Vortec 5.3L FlexFuel V8 (1500 AWD model)

- Oil Life Monitoring System
- 4-speed automatic transmission with Tow/Haul mode on the instrument panel (1500)
- 6-speed automatic transmission with Tow/Haul mode (2500/3500)
- Independent front suspension
- 4-wheel disc antilock brake system
- Power steering
- Battery with rundown protection and retained accessory power

Exterior

- Halogen headlamps
- Intermittent front windshield wipers
- Swing-out 60/40 passenger-side door
- Swing-out rear doors
- Manual rearview mirrors
- P245/70R17 all-season tires (1500 model)
- Stainless steel exhaust system

SELECTED OPTIONAL FEATURES

- Seating options: driver power adjustment, cloth seats
- Tilt adjustable steering column with cruise control
- Compass and outside temperature display
- Power windows, door locks
- Rear air conditioning/heater
- AM/FM stereo, CD player
- All-wheel drive (1500 model)
- Vortec 6.0L FlexFuel V8 with 300 hp
- Duramax 6.6L Turbo Diesel V8
- · Rear locking differential
- High idle switch (6.0L only)
- Trailering equipment
- Swing-out 60/40 driver-side door
- Sliding passenger-side door
- Express Access remote release side panels, enhanced lighting
- Remote Keyless Entry
- Outside heated, power, folding mirrors with turn signals
- Ambulance Prep Package
- Hotel Shuttle Package
- Remote vehicle starter system includes Remote Keyless Entry, two transmitters that have a remote panic button

Vehicles shown have been altered or upfitted with equipment supplied by independent suppliers. See Owner Manual for information on alterations and warranties.



AVAILABLE EXTERIOR COLORS¹⁵



Fig. 1. Sport Red Metallic Victory Red Sheer Silver Metallic (new)

For detailed notes 1 through 17, click here.

Table of Contents

For more information, go to: gmfleet.com





GMC Savana is the ideal choice for full-size cargo van buyers, delivering a wide variety of engines, rear-wheel or all-wheel drive and a left-hand-side hinged entry/load door for ready access. Remote release side panels and special lighting are available for workload capability.

NEW FOR 2010

- 6-speed automatic standard on 2500 and 3500 series
- Remote vehicle starter system, includes Remote Keyless Entry, two transmitters that have a remote panic button
- 4.8L and 6.0L V8 engines on 2500 and 3500 FlexFuel capable

MODEL AVAILABILITY

	Regular Wheelbase	Extended Wheelbase
G1500 RWD	TG13405	-
G1500 AWD	TH13405	_
G2500 RWD	TG23405	TG23705
G3500 RWD	TG33405	TG33705

SPECIFICATIONS (inches unless otherwise stated)

SI LON TONIO (INCIOS UNICOS OUTO WISC Stated)			
Wheelbase	135.0	155.0	
Length	224.1	244.1	
Width	79.4	79.4	
Height	81.5/83/83.3	82.0	
Seating	2	2	
Head room	40.2	40.2	
Shoulder room	68.8	68.8	
Leg room	41.3	41.3	
Max. cargo vol.4			
(cubic feet with seats removed)	267.3	316.8	
Approx. fuel capacity (gallons)	31	31	
Max. towing capacity ⁷ (pounds)	10000	10000	

SELECTED STANDARD FEATURES

Safety and Security

- Frontal air bags with passengerside deactivation switch¹ (2500 and 3500 models only)
- Head curtain side-impact air bags¹ for driver and front passenger
- PASS-Key III theft-deterrent system
- Daytime Running Lamps with automatic headlamps
- Tire Pressure Monitoring System9

Interior

- Front high-back, reclining bucket seats
- Console with storage, 3 cupholders, 2 power outlets
- Front passenger assist handle
- Air conditioning
- Full-length black rubberized-vinyl floor covering (delete available)
- Protective inner door panels

Mechanical

- Vortec 4.3L V6 (1500 RWD model)
- Vortec 4.8L FlexFuel V8 (2500 and 3500 models)

- Vortec 5.3L FlexFuel V8 (1500 AWD model)
- Oil Life Monitoring System
- 4-speed automatic transmission with Tow/Haul mode on the instrument panel (1500)
- 6-speed automatic transmission with Tow/Haul mode (2500/3500)
- Independent front suspension
- 4-wheel disc antilock brake system
- Power steering
- Battery with rundown protection and retained accessory power

Exterior

- Halogen headlamps
- Intermittent front windshield wipers
- Swing-out 60/40 passenger-side door
- Swing-out rear doors
- Manual rearview mirrors
- P245/70R17 all-season tires (1500 model)
- Stainless steel exhaust system

SELECTED OPTIONAL FEATURES

- Seating options: driver power adjustment, cloth seats
- Tilt adjustable steering column with cruise control
- Compass and outside temperature display
- Power windows, door locks
- Rear air conditioning/heater
- AM/FM stereo, CD player
- All-wheel drive (1500 model)
- Vortec 6.0L FlexFuel V8 with 300 hp
- Duramax 6.6L Turbo Diesel V8
- Rear locking differential
- High idle switch (6.0L only)
- Trailering equipment
- Swing-out 60/40 driver-side door
- Sliding passenger-side door
- Express Access remote release side panels, enhanced lighting
- Remote Keyless Entry
- Outside heated, power, folding mirrors with turn signals
- Ambulance Prep Package
- Hotel Shuttle Package
- Remote vehicle starter system includes Remote Keyless Entry, two transmitters that have a remote panic button

Vehicles shown have been altered or upfitted with equipment supplied by independent suppliers. See Owner Manual for information on alterations and warranties.



AVAILABLE EXTERIOR COLORS¹⁵





For detailed notes 1 through 17, click here.

Table of Contents

For more information, go to: gmfleet.com





Chevrolet Express Cutaway offers end-users and upfitters flexibility and durability with 3 available wheelbases, single or dual rear wheels and 3 engine choices.

NEW FOR 2010

- 6-speed automatic, heavy-duty, electronically controlled with overdrive and Tow/Haul mode and internal transmission oil cooler
- Remote vehicle starter system, includes Remote Keyless Entry, two transmitters that have a remote panic button

Vehicles shown have been altered or upfitted with equipment supplied by independent suppliers. See Owner Manual for information on alterations and warranties.

MODEL AVAILABILITY

	139-IN.	159-IN.	1 / / -IN.
	wheelbase	wheelbase	wheelbase
139-in. wheelbase	G33503		_
159-in. wheelbase	_	G33803	_
177-in. wheelbase	_	_	G33903

SPECIFICATIONS (inches unless otherwise stated)

SPECIFICATIONS (Inches unless otherwise stated)				
Wheelbase	139.0	159.0	177.0	
Length	246.7	266.7	284.8	
Width	79.1	79.1	79.1	
Height	82.9	82.9	82.9	
Seating	2	2	2	
Head room	40.2	40.2	40.2	
Shoulder room	68.8	68.8	68.8	
Leg room	41.3	41.3	41.3	
Approx. fuel capacity standard (gallons)	33	33	33	
GVWR [®] standard (pounds)	9900	10000	12300	

SELECTED STANDARD FEATURES

Safety and Security

- Frontal air bags with passengerside deactivation switch¹
- PASS-Key III theft-deterrent system
- Daytime Running Lamps

Interior

- Front high-back, reclining bucket seats
- Console with storage, 3 cupholders, 2 power outlets
- Front passenger assist handle
- Driver Information Center
- Air conditioning
- Side window defoggers
- Black rubberized-vinyl floor covering

Mechanical

- Vortec 4.8L V8 with 279 hp (139-inch wheelbase)
- Vortec 6.0L V8 with 323 hp (159-inch and 177-inch wheelbase)
- Oil Life Monitoring System
- 6-speed automatic transmission with Tow/Haul mode on the instrument panel
- Independent front suspension
- Multi-leaf rear suspension
- Ladder-type frame
- 4-wheel disc antilock brake system
- Power steering
- Battery with rundown protection and retained accessory power

Exterior


- Halogen headlamps
- Intermittent front windshield wipers
- LT245/75R16 all-season tires
- Stainless steel exhaust system

SELECTED OPTIONAL FEATURES

- Cloth seats
- Cruise control
- Tilt adjustable steering column
- Power windows, door locks
- Remote Keyless Entry
- Remote vehicle starter system includes Remote Keyless Entry, two transmitters that have a remote panic button
- Audio options: AM/FM stereo, CD player
- Duramax 6.6L Turbo Diesel V8 with 250 hp
- 57-gallon fuel tank
- Rear locking differential
- · High idle switch
- Packages include Ambulance, RV, School Bus and Shuttle Bus
- Outside heated, power, folding mirrors with turn signals with single rear wheel only



AVAILABLE EXTERIOR COLORS¹⁵



For detailed notes 1 through 17, <u>click here</u>.

Table of Contents

For more information, go to: gmfleet.com





The G4500 has a 14,200-pound GVWR⁵ and 4,600-pound front GAWR. That makes for a best-in-class payload (class 4). To accomplish this, heavy duty chassis components and reinforcements are used, and a different rear axle and frame is used versus the 3500 cutaway.

NEW FOR 2010

- 6-speed automatic, heavy-duty, electronically controlled with overdrive and tow/haul mode and internal transmission oil cooler
- Remote vehicle starter system, includes Remote Keyless Entry, two transmitters that have a remote panic button

MODEL AVAILABILITY

MODEL MANUEL OILIT		
	Express	
	4500	
159-in. wheelbase with C7I	G33803	
SPECIFICATIONS (inches u	ınless otherwise stated)	
Wheelbase	159.0	
Length	266.7	
Width	79.1	
Height	82.9	
Seating	2	
Head room	40.2	
Shoulder room	68.8	
Leg room	41.3	
Approx. fuel capacity standard (gallons) 57	
GVWR ⁸ standard (pounds)	14200	

SELECTED STANDARD FEATURES

Safety and Security

- Frontal air bags with passengerside deactivation switch¹
- PASS-Key III theft-deterrent system
- Daytime Running Lamps

Interior

- Front high-back, reclining bucket seats
- Console with storage, 3 cupholders, 2 power outlets
- Front passenger assist handle
- Driver Information Center
- Air conditioning
- Side window defoggers
- Rubberized-vinyl floor covering

Mechanical

- Duramax 6.6L Turbo Diesel V8 with 250 hp
- Vortec 6.0L 323 hp V8
- Oil Life Monitoring System
- Heavy-duty 6-speed automatic transmission with Tow/Haul mode
- · High capacity radiator cooling
- Enhanced prop shaft
- 57-gallon fuel tank

- Independent front suspension
- Multi-leaf rear suspension with upgraded rear spring hangar bolt attachment
- High capacity rear spring assembly
- Reinforced rear axle housing, gears and tubes
- 3.73:1 ratio rear axle
- Parking brake assembly with thicker brake rotors
- Unique valving for front and rear shocks
- Ladder-type frame with assembly reinforcements added
- 4-wheel disc antilock brake system
- Power steering


Exterior

- Metal gauge thickness increased 10% on select components
- Additional spot welds and structural adhesive added
- Intermittent front windshield wipers
- LT225/75R16E all-season tires
- · Stainless steel exhaust system

SELECTED OPTIONAL FEATURES

- Cloth seats
- Cruise control
- Tilt adjustable steering column
- Power windows, door locks
- Remote Keyless Entry
- Remote vehicle starter system includes Remote Keyless Entry, two transmitters that have a remote panic button
- Audio options: AM/FM stereo, CD player
- High idle switch
- Ambulance Package (YF2)
- RV Package (YF1)
- School Bus Package (B3D)
- Shuttle Bus Package (ANC)

2009 model shown







GMC Savana Cutaway offers end-users and upfitters flexibility and durability with 3 available wheelbases, single or dual rear wheels and 3 engine choices.

NEW FOR 2010

- 6-speed automatic, heavy-duty, electronically controlled with overdrive and Tow/Haul mode and internal transmission oil cooler
- Remote vehicle starter system, includes Remote Keyless Entry, two transmitters that have a remote panic button

Vehicles shown have been altered or upfitted with equipment supplied by independent suppliers. See Owner Manual for information on alterations and warranties.

SELECTED STANDARD FEATURES

Safety and Security

- Frontal air bags with passengerside deactivation switch¹
- PASS-Key III theft-deterrent system
- Daytime Running Lamps

Interior

- Front high-back, reclining bucket seats
- Console with storage, 3 cupholders, 2 power outlets
- Front passenger assist handle
- Driver Information Center
- Air conditioning
- Side window defoggers
- Black rubberized-vinyl floor covering

Mechanical

- Vortec 4.8L V8 with 279 hp (139-inch wheelbase)
- Vortec 6.0L V8 with 323 hp (159-inch and 177-inch wheelbase)
- Oil Life Monitoring System
- 6-speed automatic transmission with Tow/Haul mode on the instrument panel
- Independent front suspension
- Multi-leaf rear suspension
- Ladder-type frame
- 4-wheel disc antilock brake system
- Power steering
- Battery with rundown protection and retained accessory power

Exterior

- Halogen headlamps
- Intermittent front windshield wipers
- LT245/75R16 all-season tires
- Stainless steel exhaust system

SELECTED OPTIONAL FEATURES

- Cloth seats
- Cruise control
- Tilt adjustable steering column
- Power windows, door locks
- Remote Keyless Entry
- Remote vehicle starter system includes Remote Keyless Entry, two transmitters that have a remote panic button
- Audio options: AM/FM stereo,
 CD player
- Duramax 6.6L Turbo Diesel V8 with 250 hp
- 57-gallon fuel tank
- Rear locking differential
- High idle switch
- Packages include Ambulance, School Bus and Shuttle Bus
- Outside heated, power, folding mirrors with turn signals with single rear wheel only

MODEL AVAILABILITY

Height Seating

Head room

Leg room

Shoulder room

GVWR[®] standard (pounds)

Approx. fuel capacity standard (gallons) 33

	139-in.	159-in.	177-in.
	wheelbase	wheelbase	wheelbase
139-in. wheelbase	G33503		_
159-in. wheelbase	_	G33803	_
177-in. wheelbase	_	_	G33903
SPECIFICATIONS (inches u	nless otherwise s	stated)	
Wheelbase	139.0	159.0	177.0
Length	246.7	266.7	284.8
Width	79.1	79.1	79.1

82.9

2

40.2

68.8

41.3

9900

82.9

2

40.2

68.8

41.3

33

10000

82.9

2

40.2

68.8


41.3

33

12300



AVAILABLE EXTERIOR COLORS¹⁵



For detailed notes 1 through 17, <u>click here</u>.

Table of Contents

For more information, go to: gmfleet.com

GMC SAVANA 4500



OVERVIEW

The G4500 has a 14,200-pound GVWR⁵ and 4,600-pound front GAWR. That makes for a best-in-class payload (class 4). To accomplish this, heavy duty chassis components and reinforcements are used, and a different rear axle and frame is used versus the 3500 cutaway.

NEW FOR 2010

- 6-speed automatic, heavy-duty, electronically controlled with overdrive and tow/haul mode and internal transmission oil cooler
- Remote vehicle starter system, includes Remote Keyless Entry, two transmitters that have a remote panic button

MODEL AVAILABILITY

	4500	
159-in. wheelbase with C7I	G33803	
SPECIFICATIONS (inches u	nless otherwise stated)	
Wheelbase	159.0	
Length	266.7	
Width	79.1	
Height	82.9	
Seating	2	
Head room	40.2	
Shoulder room	68.8	
Leg room	41.3	
Approx. fuel capacity standard (gallons) 57	
GVWR [®] standard (pounds)	14200	

SELECTED STANDARD FEATURES

Safety and Security

- Frontal air bags with passengerside deactivation switch¹
- PASS-Key III theft-deterrent system
- Daytime Running Lamps

Interior

- Front high-back, reclining bucket seats
- Console with storage, 3 cupholders, 2 power outlets
- Front passenger assist handle
- Driver Information Center
- Air conditioning
- Side window defoggers
- Rubberized-vinyl floor covering

Mechanical

- Duramax 6.6L Turbo Diesel V8 with 250 hp
- Vortec 6.0L 323 hp V8
- Oil Life Monitoring System
- Heavy-duty 6-speed automatic transmission with Tow/Haul mode
- · High capacity radiator cooling
- Enhanced prop shaft
- 57-gallon fuel tank

- Independent front suspension
- Multi-leaf rear suspension with upgraded rear spring hangar bolt attachment
- High capacity rear spring assembly
- Reinforced rear axle housing, gears and tubes
- 3.73:1 ratio rear axle
- Parking brake assembly with thicker brake rotors
- Unique valving for front and rear shocks
- Ladder-type frame with assembly reinforcements added
- 4-wheel disc antilock brake system
- Power steering

Exterior

- Metal gauge thickness increased 10% on select components
- Additional spot welds and structural adhesive added
- Intermittent front windshield wipers
- LT225/75R16E all-season tires
- · Stainless steel exhaust system

SELECTED OPTIONAL FEATURES

- Cloth seats
- Cruise control
- Tilt adjustable steering column
- Power windows, door locks
- Remote Keyless Entry
- Remote vehicle starter system includes Remote Keyless Entry, two transmitters that have a remote panic button
- Audio options: AM/FM stereo, CD player
- High idle switch
- Ambulance Package (YF2)
- RV Package (YF1)
- School Bus Package (B3D)
- Shuttle Bus Package (ANC)







W-SERIES



OVERVIEW

The W-Series offers a low cab forward platform that is complemented by a cab designed for function. The diesel engine, with 205 horsepower and 441 lb.-ft. of torque, is the most powerful diesel available in a Class 3-5 LCF truck. The 6-speed double overdrive automatic transmission, with the diesel, provides easy driving and reliable service. A powerful and durable gasoline engine is also available. These trucks are also easier to service and more comfortable to drive than conventional cab trucks with tighter turning diameters and large cabs.

SPECIFICATIONS (inches unless otherwise stated)

Model	Engine	Wheelbase	CA	CE	Overall Length	Body Lengths
			(effective)			(ft.)
W3500 Regular Cab	Gas or Diesel	109.0	80.0	129.6	200.5	12
(2009)		132.5	103.5	153.1	224.0	14
		150.0	121.0	170.6	241.5	16–18
		176.0	147.0	196.6	267.5	20
W4500 Regular Cab	Gas or Diesel	109.0	80.0	129.6	200.5	12
(2009 for gas)		132.5	103.5	153.1	224.0	14
		150.0	121.0	170.6	241.5	16–18
		176.0	147.0	196.6	267.5	20
W4500 Crew Cab	Diesel	150.0	83.5	131.6	241.5	12
		176.0	109.5	157.6	267.5	16
W5500 Regular Cab	Diesel	109.0	80.0	129.6	200.5	10
		132.5	103.5	153.1	224.0	12-14
		150.0	121.0	170.6	241.5	16
		176.0	147.0	196.6	267.5	18-20
		200.0	171.0	220.6	291.5	22
W5500 Crew Cab	Diesel	150.0	83.5	131.6	241.5	12
		176.0	109.5	157.6	267.5	16
W5500 HD Regular Cal	b Diesel	109.0	80.0	129.6	200.5	10
		132.5	103.5	153.1	224.0	12–14
		150.0	121.0	170.6	241.5	16
		176.0	147.0	196.6	267.5	18–20
		200.0	171.0	220.6	291.5	22
		212.0	183.0	232.6	303.5	24

SELECTED STANDARD FEATURES

Interior

- High-back front seats upholstered in breathable tricot cloth
- Card holder and bag hook
- Crew Cab models can seat up to 7, with safetybelts for all
- Dash-mounted oil level check switch and light (Diesel)
- Power windows, including all four side windows on Crew Cab
- Tilt/telescoping adjustable steering column
- Power door locks
- Air conditioning (gas)
- Cruise control

Mechanical

- 4-speed automatic transmission (gas)
- 6-speed double overdrive automatic transmission (diesel)
- Heavy-duty rear axle 11,020 lb. (gas); 14,550 lb. (diesels)

- Frame Resistance Bending Moment (RBM) 316,800 lb.-ft./in. or 523,160 lb.-ft./in., depending on model
- Front disc/rear drum brakes with 4-channel antilock brake system and electronic brakeforce distribution
- Front tapered springs and rear multi-leaf springs suspension
- One (gas) or two (diesel) 750-CCA batteries in battery box
- 30-gal. fuel tank with optional 33-gal. tank (diesel)

Exterior

- Low cab forward design for maximum body length and excellent weight distribution
- Excellent forward and side visibility
- 215/85R-16E or 225/70R-19.5F tires, depending on model
- Tight 33.5-ft. curb-to-curb turning diameter (109-in. wheelbase)

GVWR/GCWR

- W3500 Gas 12,000/18,000 lb.
- W4500 Gas 14,500/20,500 lb.
- W3500 Diesel 12,000/18,000 lb.
- W4500 Diesel 14,500/20,500 lb.
- W4500 Crew Cab Diesel 14,500/20,500 lb.
- W5500 Diesel 17.950/23.950 lb.
- W5500 Crew Cab Diesel 17.950/23.950 lb.
- W5500 HD Diesel 19,500/25,500 lb.

ENGINE AVAILABILITY

ŀ	lorsepower	Torque (lbft.)
/ortec 6.0L		
V8 Gas	325	360
4HK1-TC 5.2L I-	4	
Turbo Diesel	205	441



GMC W-SERIES



OVERVIEW

The W-Series offers a low cab forward platform that is complemented by a cab designed for function. The diesel engine, with 205 horsepower and 441 lb.-ft. of torque, is the most powerful diesel available in a Class 3-5 LCF truck. The 6-speed double overdrive automatic transmission, with the diesel, provides easy driving and reliable service. A powerful and durable gasoline engine is also available. These trucks are also easier to service and more comfortable to drive than conventional cab trucks with tighter turning diameters and large cabs.

SPECIFICATIONS (inches unless otherwise stated)

SPECIFICATIONS	(incnes uniess	otnerwise state	ea)				
Model	Engine	Wheelbase	CA	CE	Overall Length	Body Lengths	
			(effective)			(ft.)	
W3500 Regular Cab	Gas or Diesel	109.0	80.0	129.6	200.5	12	
(2009)		132.5	103.5	153.1	224.0	14	
		150.0	121.0	170.6	241.5	16–18	
		176.0	147.0	196.6	267.5	20	
W4500 Regular Cab	Gas or Diesel	109.0	80.0	129.6	200.5	12	
(2009 for gas)		132.5	103.5	153.1	224.0	14	
<u> </u>		150.0	121.0	170.6	241.5	16–18	
		176.0	147.0	196.6	267.5	20	
W4500 Crew Cab	Diesel	150.0	83.5	131.6	241.5	12	
		176.0	109.5	157.6	267.5	16	
W5500 Regular Cab	Diesel	109.0	80.0	129.6	200.5	10	
		132.5	103.5	153.1	224.0	12–14	
		150.0	121.0	170.6	241.5	16	
		176.0	147.0	196.6	267.5	18–20	
		200.0	171.0	220.6	291.5	22	
W5500 Crew Cab	Diesel	150.0	83.5	131.6	241.5	12	
		176.0	109.5	157.6	267.5	16	
W5500 HD Regular Ca	b Diesel	109.0	80.0	129.6	200.5	10	
		132.5	103.5	153.1	224.0	12–14	
		150.0	121.0	170.6	241.5	16	
		176.0	147.0	196.6	267.5	18–20	
		200.0	171.0	220.6	291.5	22	
		212.0	183.0	232.6	303.5	24	

SELECTED STANDARD FEATURES

Interior

- High-back front seats upholstered in breathable tricot cloth
- Card holder and bag hook
- Crew Cab models can seat up to 7, with safetybelts for all
- Dash-mounted oil level check switch and light (Diesel)
- Power windows, including all four side windows on Crew Cab
- Tilt/telescoping adjustable steering column
- Power door locks
- Air conditioning (gas)
- Cruise control

Mechanical

- 4-speed automatic transmission (gas)
- 6-speed double overdrive automatic transmission (diesel)
- Heavy-duty rear axle 11,020 lb. (gas); 14,550 lb. (diesels)

- Frame Resistance Bending Moment (RBM) 316,800 lb.-ft./in. or 523,160 lb.-ft./in., depending on model
- Front disc/rear drum brakes with 4-channel antilock brake system and electronic brakeforce distribution
- Front tapered springs and rear multi-leaf springs suspension
- One (gas) or two (diesel) 750-CCA batteries in battery box
- 30-gal. fuel tank with optional 33-gal. tank (diesel)

Exterior

- Low cab forward design for maximum body length and excellent weight distribution
- Excellent forward and side visibility
- 215/85R-16E or 225/70R-19.5F tires, depending on model
- Tight 33.5-ft. curb-to-curb turning diameter (109-in. wheelbase)

GVWR/GCWR

- W3500 Gas 12,000/18,000 lb.
- W4500 Gas 14,500/20,500 lb.
- W3500 Diesel 12,000/18,000 lb.
- W4500 Diesel 14,500/20,500 lb.
- W4500 Crew Cab Diesel 14,500/20,500 lb.
- W5500 Diesel 17,950/23,950 lb.
- W5500 Crew Cab Diesel 17.950/23.950 lb.
- W5500 HD Diesel 19,500/25,500 lb.

ENGINE AVAILABILITY

ı	Horsepower	Torque (lbft.)
Vortec 6.0L		
V8 Gas	325	360
4HK1-TC 5.2L I	-4	
Turbo Diesel	205	441









From extraordinary performance and style to the latest advances in technology, Cadillac Professional Vehicles lead the way. Engineered exclusively for the professional vehicle market (livery, limousine, funeral and resort/hotel), Cadillac is the ultimate in luxury, prestige and innovation.

Backed by GM's extended (PVPP) warranty, professional vehicles meet industry demands with a 3-year/150,000-mile (whichever comes first) extended service agreement. Funeral Coaches have a 6-year/100,000mile agreement.

MODEL AVAILABILITY

	Sedan
DTS Livery Package	6KD69 (W20)
DTS Coachbuilder Limousine	6KJ69 (V4U)
DTS Funeral Coach	6KH69 (B9Q)
DTS-L Livery Package	6KD69 (W30)

SPECIFICATIONS (inches unless otherwise stated)

	W20 Livery
Wheelbase	115.6
Length	207.6
Width	74.8
Height	57.6
Seating f/r (maximum)	3/3
Head room f/r	39.2/38.6
Shoulder room f/r	60.0/59.2
Leg room f/r	42.5/41.6
Max. cargo vol.1 (cubic feet)	18.8
Approx. fuel capacity (gallons)	18

W30, V4U and B9Q are sold as incomplete units to Cadillac Master Coachbuilders.

See www.provehicles.cadillac.com for details.



PROFESSIONAL VEHICLES

SPECIALTY VEHICLES



OnStar® 1-year Directions & Connections Plan³ with Turn-by-Turn Navigation⁴ now includes Destination Download that puts OnStar navigation into the available radio navigation system.

SELECTED STANDARD FEATURES

Safety and Security

- Dual-stage front air bags², seatmounted thorax side-impact air bags and with Passenger Sensing System
- Head curtain side-impact air bags² (Livery Package-W20 only)
- Rear child security door locks
- OnStar® 1-year Directions & Connections Plan³ with Turn-by-Turn Navigation⁴
- PASS-Key III+ theft-deterrent system
- Tire Pressure Monitoring System⁵
- Daytime Running Lamps and Twilight Sentinel®

Interior

- Front split-bench seats, leather seating surfaces, 8-way power, 4-way power lumbar control
- Tri-zone automatic climate control (Funeral Coach dual-zone)
- Driver Information Center
- Remote Keyless Entry
- Adaptive Remote Starter System (W20 Livery Package and W30 DTS-L only)

- Electrochromic inside rearview mirror with compass
- Cruise control
- AM/FM stereo with CD/MP3, RDS, XM Radio⁶ with a 3-month trial, 8 speakers (B9Q deletes 5 unnecessary speakers)

Mechanical

- Front-wheel drive
- 4.6L V8 Northstar with 275 hp
- 4-speed automatic transmission
- Power 4-wheel disc antilock brake system
- 4-wheel independent suspension with automatic level control
- Full-function traction control
- Magnasteer variable-assist, power rack-and-pinion steering (Livery Package)

Exterior

- Xenon HID headlamps
- Fog and cornering lamps
- Power heated rearview mirrors with turn signals
- P235/55R17 all-season tires (W20 Livery Package and W30 DTS-L only)
- Aluminum wheels

SELECTED OPTIONAL FEATURES

- Seating options: heated rear outboard seats; heated and cooled front seats, height-adjustable rear seat headrests
- Genuine Burled Walnut Wood Trim
- Adaptive Cruise Control
- Power rear window sunshade
- Navigation⁷ radio
- Short wheelbase extension of up to 8 inches (W30 Livery Package only)
- LT235/60R17E (heavy-duty tires)
- Chromed aluminum wheels

Vehicles shown have been altered or upfitted with equipment supplied by independent suppliers. See Owner Manual for information on alteration and warranties.





POLICE PACKAGE



OVERVIEW

Chevrolet Impala for Police (9C1) offers large car utility with midsize agility. 2009 EPA-estimated combined city/highway fuel economy of 20 MPG is best-in-class among police vehicles. It offers highly competitive performance and interior roominess. 5 year/100,000 mile limited powertrain warranty (whichever comes first) is the longest standard coverage in the police segment.

NEW FOR 2010

Three new exterior colors

Vehicles shown have been altered or upfitted with equipment supplied by independent suppliers. See Owner Manual for information on alteration and warranties.

MODEL AVAILABILITY

	Sedan
Impala Police (9C1)	1WS19
SPECIFICATIONS (inches unless other	
Wheelbase	110.5
Length	200.4
Width	72.9
Height	58.7
Seating f/r	3/3
Head room f/r	39.4/37.8
Shoulder room f/r	58.7/58.6
Leg room f/r	42.3/37.6
Max. cargo vol.4 (cubic feet)	18.6
Approx. fuel capacity (gallons)	17
Ground clearance	7.1
EPA est. MPG (city/hwy/combined)	17/24/20

SELECTED STANDARD FEATURES

Safety and Security

- Dual-stage frontal air bags with Passenger Sensing System; driver and front passenger seatmounted thorax side-impact air bags; outboard front and rear head curtain side-impact air bags1
- PASS-Key III+ theft-deterrent system

Interior

- Front cloth bucket seats with space between seats for equipment
- Rear vinyl seat
- 6-way power driver and front passenger seat
- Dual cupholders
- Steering column mounted shift
- Dual-zone climate control
- Cruise control
- 140-mph certified speedometer and Driver Information Center
- Wiring provision for headlamp and taillamp flashing
- Remote Keyless Entry
- Tilt adjustable steering column
- Radio suppression package

- Power windows and door locks
- AM/FM stereo with CD and auxiliary input jack
- 100 amp ignition-controlled main power supply under dash and in trunk
- Auxiliary ground stud in trunk

Mechanical

- Front-wheel drive
- 3.9L VVT V6 with 230 hp. FlexFuel capability
- Oil Life Monitoring System
- 4-speed automatic transmission
- Heavy-duty power 4-wheel disc antilock brake system
- Heavy-duty police suspension
- Power rack-and-pinion steering
- 150 amp alternator
- 720 CCA battery with rundown protection and retained accessory power


Exterior

- Power rearview mirrors
- P225/60R16 V-rated tires
- Heavy-duty 16-inch steel wheels with bolt-on center caps
- Trunk kev lock cylinder

SELECTED OPTIONAL FEATURES

- Headlamp and taillamp flashing system (includes flashing module and control wire)
- Heated outside rearview mirrors
- Spotlights
- Remote Vehicle Starter System
- Bodyside moldings
- Content theft-deterrent alarm system
- Full-size spare tire
- Heavy-duty vinyl flooring
- Rear cloth seat
- Grille lamps and speaker wiring
- Horn/siren circuit wiring
- Roof wiring
- Inoperative inside rear door handles
- Inoperative inside rear door locks
- Inoperative rear-window switches
- Single key locking system
- Daytime Running Lamps delete
- Automatic lamp control delete
- Turn-kev police packages available through Kerr Industries
- Rear spoiler

AVAILABLE EXTERIOR COLORS¹⁵



Agua Blue Metallic (new) Victory Red

> Note: Special paints and paint schemes can be ordered.



IMPRIL UNDERCOVER POLICE



OVERVIEW

Chevrolet Impala Undercover Police (9C3) offers large car utility with midsize agility. 2009 EPA-estimated combined city/higway fuel economy of 20 MPG is best-in-class among police vehicles. It offers highly competitive performance and interior roominess. 5 year/100,000 mile limited powertrain warranty (whichever comes first) is the longest standard coverage in the police segment.

NEW FOR 2010

Three new exterior colors

Vehicles shown have been altered or upfitted with equipment supplied by independent suppliers. See Owner Manual for information on alteration and warranties.

Sedan

17/24/20

Safety and Security

SELECTED STANDARD FEATURES

- Dual-stage frontal air bags with Passenger Sensing System; driver and front passenger seatmounted thorax side-impact air bags; outboard front and rear head curtain side-impact air bags1
- PASS-Key III+ theft-deterrent system
- Daytime Running Lamps and automatic lamp control

Interior

- Front cloth 40/20/40 split-bench seat and rear cloth seat
- 6-way power driver and front passenger seat
- Dual cupholders
- Steering column mounted shift
- Dual-zone climate control
- Cruise control
- 140-mph certified speedometer and Driver Information Center
- Wiring provision for headlamp and taillamp flashing
- Remote Keyless Entry
- Tilt adjustable steering column
- Radio suppression package

Power windows and door locks

- AM/FM stereo with CD and auxiliary input jack
- 100 amp ignition-controlled main power supply under dash and in trunk
- Auxiliary ground stud in trunk

Mechanical

- Front-wheel drive
- 3.9L VVT V6 with 230 hp. FlexFuel capability
- Oil Life Monitoring System
- 4-speed automatic transmission
- Heavy-duty power 4-wheel disc antilock brake system
- Heavy-duty police suspension
- Power rack-and-pinion steering
- 150 amp alternator
- 720 CCA battery with rundown protection and retained accessory power

Exterior

- Power rearview mirrors
- P225/60R16 V-rated tires
- Heavy-duty 16-inch steel wheels with full wheel covers
- · Trunk key lock cylinder

SELECTED OPTIONAL FEATURES

- Headlamp and taillamp flashing system (includes flashing module and control wire)
- Heated outside rearview mirrors
- Spotlights
- Remote Vehicle Starter System
- Bodyside moldings
- Content theft-deterrent alarm system
- Full-size spare tire
- Heavy-duty vinyl flooring
- · Grille lamps and speaker wiring
- Horn/siren circuit wiring
- Roof wiring
- Inoperative inside rear door handles
- Inoperative inside rear door locks
- Inoperative rear-window switches
- Single key locking system
- Daytime Running Lamps delete
- Automatic lamp control delete
- Turn-key police packages available through Kerr Industries
- Rear spoiler

MODEL AVAILABILITY

EPA est. MPG (city/hwy/combined)

Impala Undercover Police (9C3)	1WS19
SPECIFICATIONS (inches unless of	herwise stated)
Wheelbase	110.5
Length	200.4
Width	72.9
Height	58.7
Seating f/r	3/3
Head room f/r	39.4/37.8
Shoulder room f/r	58.7/58.6
Leg room f/r	42.3/37.6
Max. cargo vol.⁴ (cubic feet)	18.6
Approx. fuel capacity (gallons)	17
Ground clearance	7.1

AVAILABLE EXTERIOR COLORS¹⁵



Agua Blue Metallic (new) Victory Red

> Note: Special paints and paint schemes can be ordered.

Table of Contents For detailed notes 1 through 17, click here. For more information, go to: gmfleet.com





Chevrolet Tahoe Police (PPV) model is available in 2-wheel drive and has been designed for police work up to and including high-speed emergency vehicle operations. This vehicle is ideal for Standard Patrol, HAZMAT, K9. Medical First Responder and Tactical Operations. 5 year/100,000 mile limited powertrain warranty (whichever comes first) is the longest standard coverage in the police segment.

NEW FOR 2010

- 3.08 rear axle ratio standard
- 6-speed automatic transmission standard
- Front seat side-mounted thorax air bag
- Optional front cloth 40/20/40 split-bench seat with fold down armrest

Vehicles shown have been altered or upfitted with equipment supplied by independent suppliers. See Owner Manual for information on alteration and warranties.

MODEL AVAILABILITY

	2WD
Tahoe 2WD Police Vehicle	CC10706
SPECIFICATIONS (inches unless other	erwise stated)
Wheelbase	116.0
Length	202.0
Width	79.0
Height	73.9
Seating f/r	3/3
Head room f/r	41.1/39.2
Shoulder room f/r	65.3/65.2
Leg room f/r	41.3/39.0
Max. cargo vol.⁴ (cubic feet)	108.9
Approx. fuel capacity (gallons)	26
Ground clearance	8.0
EPA est. MPG (city/hwy/combined)	TBD

SELECTED STANDARD FEATURES

Safety and Security

- Dual-stage frontal air bags with Passenger Sensing System; driver and front passenger seatmounted thorax side-impact air bags; outboard front and rear head curtain side-impact air bags1
- Tire Pressure Monitoring System⁹
- PASS-Key III theft-deterrent system
- Automatic lamp control

Interior

- Front cloth bucket seats with 6-way power driver and passenger
- Rear vinyl seat (third-row seat not available)
- Dual-zone climate control
- 140-mph certified speedometer and Driver Information Center
- Cruise control
- 3 auxiliary power outlets
- Remote Keyless Entry
- Compass, outside temperature
- Tilt adjustable steering column
- AM/FM with CD/MP3 player and auxiliary input jack
- Heavy-duty vinyl flooring

100 amp ignition-controlled main

power supply under dash and in rear cargo area

 Auxiliary ground stud in rear cargo area

Mechanical

- Vortec 5.3L V8 with 320 hp. FlexFuel capability and Active Fuel Management™
- Auxiliary transmission oil cooler
- External engine oil cooler
- 6-speed automatic transmission with overdrive
- Heavy-duty 4-wheel disc antilock brake system with power assist
- Heavy-duty police-rated suspension
- 160 amp alternator
- 730 CCA battery with rundown protection and retained accessory power

Exterior


- Assist steps
- P265/60R17 all-season tires
- 17-inch steel wheels with bolt-on center caps
- Skid Plate Package

SELECTED OPTIONAL FEATURES

- Front cloth 40/20/40 bench seat
- Headlamp and taillamp flashing system
- Heated outside rearview mirrors
- Spotlights
- Remote Vehicle Starter System
- Bodyside moldings
- · Content theft-deterrent alarm system
- Carpet
- Grille lamps and speaker wiring
- Horn/siren circuit wiring
- Roof wiring
- Inoperative inside rear door handles
- Inoperative inside rear door locks
- Inoperative rear-window switches
- Single key locking system
- Davtime Running Lamps delete
- Dual batteries
- Engine block heater
- Rear locking differential
- Automatic lamp control delete
- Turn-key police packages available through Kerr Industries



AVAILABLE EXTERIOR COLORS¹⁵



Note: Special paints and paint schemes can be ordered.

Table of Contents For more information, go to: gmfleet.com For detailed notes 1 through 17, click here.





Chevrolet Tahoe Special Service (5W4) model is available in 4-wheel-drive. It is not intended for use in high-speed emergency operations. This vehicle is ideal for Standard Patrol, HAZMAT, K9, Medical First Responder and Tactical Operations. 5 year/100,000 mile limited powertrain warranty (whichever comes first) is the longest standard coverage in the police segment.

NEW FOR 2010

• Front seat side-mounted thorax air bag standard

Vehicles shown have been altered or upfitted with equipment supplied by independent suppliers. See Owner Manual for information on alteration and warranties.

AWD

MODEL AVAILABILITY

	4440
Tahoe Special Services Vehicle	CK10706
SPECIFICATIONS (inches unless other	erwise stated)
Wheelbase	116.0
Length	202.0
Width	79.0
Height	76.9
Seating f/r	3/3
Head room f/r	41.1/39.2
Shoulder room f/r	65.3/65.2
Leg room f/r	41.3/39.0
Max. cargo vol.4 (cubic feet)	108.9
Approx. fuel capacity (gallons)	26
Max. towing capacity ⁷ (pounds)	7200
Ground clearance	9.1
EPA est. MPG (city/hwy/combined)	14/20/16

SELECTED STANDARD FEATURES

Safety and Security

- Dual-stage frontal air bags with Passenger Sensing System; driver and front passenger seatmounted thorax side-impact air bags; outboard front and rear head curtain side-impact air bags1
- Tire Pressure Monitoring System⁹
- PASS-Key III theft-deterrent system
- StabiliTrak® stability enhancement system with Proactive Roll Avoidance

Interior

- Front cloth 40/20/40 split-bench seat with fold down armrest
- Rear vinyl seat (third-row seat not available)
- Dual-zone climate control
- 120-mph speedometer and **Driver Information Center**
- Cruise control
- AM/FM with CD/MP3 player. auxiliary input jack
- Remote Keyless Entry
- 100 amp ignition-controlled main power supply under dash and in rear cargo area

- Auxiliary ground stud in rear cargo area
- 3 auxiliary power outlets
- Compass, outside temperature
- Tilt adjustable steering column

Mechanical

- Vortec 5.3L V8 with 320 hp and FlexFuel capability and Active Fuel Management™
- 6-speed automatic overdrive transmission with Tow/Haul mode
- 4-wheel disc antilock brake system with power assist
- Power steering
- 160 amp alternator
- 730 CCA battery with rundown protection and retained accessory power
- Autotrac transfer case
- Heavy-duty trailering equipment

Exterior

- Front frame-mounted recovery hooks
- · Power, heated mirrors
- Assist steps
- P265/70R17 all-season tires

SELECTED OPTIONAL FEATURES

- · Front cloth bucket seats with 6-way power driver and passenger
- Headlamp and taillamp flashing system
- Spotlights
- Remote Vehicle Starter System
- Bodyside moldings
- Carpet
- Grille lamps and speaker wiring
- Horn/siren circuit wiring
- Roof wiring
- Inoperative inside rear door handles
- Inoperative inside rear door locks
- Inoperative rear-window switches
- Single key locking system
- Davtime Running Lamps delete
- Dual batteries
- Engine block heater
- Rear locking differential
- Automatic lamp control delete
- Heavy-Duty Trailering Package with external engine oil cooler
- Integrated trailer brake controller
- Off-road suspension and tires
- Skid Plate Package
- Aluminum wheels
- Turn-key police packages available through Kerr Industries

Shown with optional seating

AVAILABLE EXTERIOR COLORS¹⁵



Note: Special paints and paint schemes can be ordered.

Table of Contents For more information, go to: gmfleet.com For detailed notes 1 through 17, click here.



Chevrolet Express Police Transport Van combines outstanding passengercarrying capacity with the added safety of GM's StabiliTrak vehicle stability enhancement system. This vehicle is not designed or intended for high-speed emergency operation. 5 year/100,000 mile limited powertrain warranty (whichever comes first) is the longest standard coverage in the police segment.

NEW FOR 2010

- Standard Vortec 6.0L V8 SFI engine is FlexFuel capable
- Available Remote Vehicle Starter System includes Remote Keyless Entry and two transmitters that have a remote panic button
- Standard 6-speed, heavy-duty, electronically-controlled, automatic transmission with overdrive, tow/haul mode and internal transmission oil cooler
- 3.42:1 Rear axle ratio

ΜΩΠΕΙ ΔΥΔΙΙΔΒΙΙΙΤΥ

WIUDEL AVAILADILII I	
	Extended Wheelbase
G3500 RWD	CG33706
SPECIFICATIONS (inches unless o	therwise stated)
Wheelbase	155.0
Length	244.1
Width	79.4
Height	82.0
Seating (maximum)	2/3/3/3/4
Head room	40.2/38.5/38.6/38.1/38.1
Shoulder room	68.8/68.9/63.5/68.3/62.7
Leg room	41.3/34.8/37.6/39.8/36.4
Max. cargo vol.4	
with seats removed (cubic feet)	252.6
Approx. fuel capacity (gallons)	31
Max. towing capacity ⁷ (pounds)	7300
Ground clearance	7.7
EPA est. MPG (city/hwy/combined)	TBD

SELECTED STANDARD FEATURES

Safety and Security

- Frontal air bags with passengerside deactivation switch
- Head curtain side-impact air bags1 (first 3 rows)
- · Enhanced technology glass for 4th and 5th rows (12- and 15passenger seating)
- StabiliTrak® stability enhancement
- PASS-Key III theft-deterrent system
- Davtime Running Lamps
- Automatic headlamps
- Tire Pressure Monitoring System

Interior

- Front high-back, reclining bucket seats
- 12-passenger seating
- Console with storage, 3 cupholders, 2 power outlets
- · Air conditioning, front and rear
- Cruise control
- Tilt adjustable steering column
- AM/FM stereo with digital clock

Mechanical

- Vortec 6.0L V8 with 323 hp and FlexFuel capability
- Oil Life Monitoring System
- 6-speed automatic transmission with Tow/Haul mode and internal transmission oil cooler
- Independent front suspension
- 4-wheel disc antilock brake system
- Power steering
- Heavy-duty battery with 600 cold-cranking amps

Exterior


- Halogen headlamps
- Intermittent front windshield
- Swing-out 60/40 passenger-side door
- Swing-out rear doors
- Manual rearview mirrors
- LT245/75R16 all-season tires
- Stainless steel exhaust system

SELECTED OPTIONAL FEATURES

- Seating options: 15-passenger seating, cloth seats, driver and front passenger power seat adjustment
- Power windows, door locks
- Trailering equipment
- Sliding passenger-side door
- · Outside heated, power, folding mirrors with turn signals
- Remote Vehicle Starter System includes Remote Keyless Entry and two transmitters that have a remote panic button

Vehicles shown have been altered or upfitted with equipment supplied by independent suppliers. See Owner Manual for information on alteration and warranties.

AVAILABLE EXTERIOR COLORS¹⁵





Note: Special paints can be ordered for orders of 5 or more.



VOCATIONAL BODY APPLICATIONS

Chevrolet Silverado and GMC Sierra offer 3500HD Chassis Cab configurations with either Regular or Extended Cabs. These offerings meet the needs of a variety of chassis-cab customers, with choices of two- or four-wheel drive and gasoline or diesel engine.

NEW FOR 2010

- AM/FM stereo with CD player and MP3 playback and USB port available with LT1
- AM/FM stereo with 6-disc CD changer and MP3 playback and USB port available with LT1
- AM/FM stereo with MP3 compatible CD player and navigation and USB port available with LT1
- Single-zone manual air conditioning now standard on Regular Cab models

SPECIFICATIONS

Model	Drivetrain	Model Number	Wheelbase (inches)	Maximum GVWR⁵ (pounds)	Maximum Payload ⁶ (pounds)	Maximum Trailer Weight ⁷ (pounds)	Seating
Regular Cab	RWD	CC31003	137.0	11400	5684	NA	3
	4WD	CK31003	137.0	12000	6039	NA	3
	RWD	CC31403	161.5	11400	5608	NA	3
	4WD	CK31403	161.5	12000	5943	NA	3
Extended Cab	RWD	CC31053	161.5	11400	5177	NA	6
	4WD	CK31053	161.5	12000	5507	NA	6

AMBULANCE PACKAGE

The YF2 Ambulance Package is offered on Chevrolet Silverado and GMC Sierra 3500HD Regular Cab Chassis Cab models. When lives are on the line, a robust equipment combination is key — and that's what GM provides.

Features include:

- CC31403 or TC31403 models (2WD) with 11,400-pound GVWR⁵
- CK31403 or TK31403 models (4WD) with 12,000-pound GVWR5
- Front bucket seats with 6-way power driver and passenger adjusters, passenger seat recline and manual lumbar control
- Duramax 6.6L Turbo Diesel V8 engine
- Allison 1000 6-speed automatic transmission (no PTO provisions)
- Heavy-duty dual 730 cold-cranking amp batteries
- Dual 125-amp alternators
- Engine block heater
- Requires single-zone manual air conditioning (standard on Regular cab models)
- Requires Ebony Premium Cloth or Ebony Custom Leather Appointed trim

BOX DELETE WITH BODY

A Box Delete configuration is also available on Silverado and Sierra long box 2500HD and 3500HD. Regular, Extended or Crew Cabs are offered and provide 55.9-inch cab-to-axle dimension that allows buyers to add almost any of a variety of bodies to meet their specific needs.

Vehicles shown have been altered or upfitted with equipment supplied by independent suppliers. See Owner Manual for information on alterations and warranties.

APPLICATIONS

Here are some applications perfectly suited for the 3500HD Chassis Cab:

- Van body if cargo needs weather protection, this is the answer
- Platform/stake body for carrying anything from livestock to lumber and scrap metal
- Dump body these durable vehicles can handle the severe service, on- and off-road ability and heavy loads
- Snow plow/spreader applications are easy to configure with the available Snow Plow Prep Package
- Utility/service body providing for compartment storage and additional duties such as cherry-picker buckets and rescue equipment
- Catering body perfect for meals-on-wheels applications for visiting factories, construction sites or events







Chevrolet Express Cargo is the full-size van of choice for mobility applications. The Express Cargo Paratransit (Y3H) is offered in 2500 and 3500 models, in regular or extended wheelbases. Express Cargo is a practical choice for installing adaptive equipment and mobility accessories, such as wheelchair lifts, ramps, running boards, and driver aids, available from independent aftermarket suppliers.

NEW FOR 2010

- Standard Vortec 6.0L V8 SFI engine is FlexFuel capable
- Standard 6-speed, heavy-duty, electronically-controlled, automatic transmission with overdrive, tow/haul mode and internal transmission oil cooler

MODEL AVAILABILITY

	Regular Wheelbase	Extended Wheelbase
G2500 RWD Cargo	CG23405	CG23705
G3500 RWD Cargo	CG33405	CG33705

SPECIFICATIONS (inches unless otherwise stated)

or Edit 10/11/01/00 (monoco dinor vido diatod)				
Wheelbase	135.0	155.0		
Length	224.1	244.1		
Width	79.4	79.4		
Height	81.6	82.0		
Seating	2	2		
Head room	40.2	40.2		
Shoulder room	68.8	68.8		
Leg room	41.3	41.3		
Max. cargo vol.4 (cubic feet)	267.3	316.8		
Approx. fuel capacity (gallons)	31	31		
Max. towing capacity ⁷ (pounds)	6200-7800 ⁷	7400-8100 ⁷		

SELECTED STANDARD FEATURES

Safety and Security

- Frontal air bags with passengerside deactivation switch¹ (passenger-side delete available)
- PASSKey III theft-deterrent system
- Daytime Running Lamps
- Tire Pressure Monitoring System

Interior

- Front high-back, reclining bucket seats
- Console with storage, 3 cupholders, 2 power outlets
- Front passenger assist handle
- Air conditioning
- Driver Information Center
- Full-length black rubberized-vinyl floor covering (delete available)

Mechanical

- Vortec 6.0L V8 with 319 hp and FlexFuel capability
- Oil Life Monitoring System
- 6-speed automatic transmission with Tow/Haul mode and internal transmission oil cooler
- Independent front suspension
- Multi-leaf rear spring suspension
- 4-wheel disc antilock brake system
- Power steering
- Battery with rundown protection and retained accessory power

Exterior

- Halogen headlamps
- Intermittent front windshield wipers
- Swing-out 60/40 passenger-side door
- Swing-out rear doors
- LT245/75R16 all-season tires
- · Stainless steel exhaust system

SELECTED OPTIONAL FEATURES

- Paratransit Package (Y3H) includes front-only vinyl flooring, fixed window package, rear door swing-out glass, heavy-duty battery, 145-amp alternator
- Convenience Package (ZQ2) includes power windows and door locks
- Convenience Package (ZQ3) includes tilt steering wheel and cruise control
- Trailering equipment
- Transmission oil cooler
- Cold Climate Package with engine block heater
- Locking rear differential

Vehicles shown have been altered or upfitted with equipment supplied by independent suppliers. See Owner Manual for information on alterations and warranties.



AVAILABLE EXTERIOR COLORS15









GMC Savana Cargo is the full-size van of choice for mobility applications. The Savana Cargo Paratransit (Y3H) is offered in 2500 and 3500 models, in regular or extended wheelbases. Savana Cargo is a practical choice for installing adaptive equipment and mobility accessories, such as wheelchair lifts, ramps, running boards, and driver aids, available from independent aftermarket suppliers.

NEW FOR 2010

- Standard Vortec 6.0L V8 SFI engine is FlexFuel capable
- Standard 6-speed, heavy-duty, electronically-controlled, automatic transmission with overdrive, tow/haul mode and internal transmission oil cooler

MODEL AVAILABILITY

	Regular Wheelbase	Extended Wheelbase
G2500 RWD Cargo	TG23405	TG23705
G3500 RWD Cargo	TG33405	TG33705

SPECIFICATIONS (inches unless otherwise stated)

(monos sino mos states)				
Wheelbase	135.0	155.0		
Length	224.1	244.1		
Width	79.4	79.4		
Height	81.6	82.0		
Seating	2	2		
Head room	40.2	40.2		
Shoulder room	68.8	68.8		
Leg room	41.3	41.3		
Max. cargo vol.4 (cubic feet)	267.3	316.8		
Approx. fuel capacity (gallons)	31	31		
Max. towing capacity ⁷ (pounds)	6200-7800 ⁷	7400-8100 ⁷		

SELECTED STANDARD FEATURES

Safety and Security

- Frontal air bags with passengerside deactivation switch¹
 (passenger-side delete available)
- PASSKey III theft-deterrent system
- Daytime Running Lamps
- Tire Pressure Monitoring System

Interior

- Front high-back, reclining bucket seats (Y3H)
- Console with storage, 3 cupholders, 2 power outlets
- Front passenger assist handle
- Air conditioning
- Driver Information Center
- Full-length black rubberized-vinyl floor covering (delete available)

Mechanical

- Vortec 6.0L V8 with 319 hp and FlexFuel capability
- Oil Life Monitoring System
- 6-speed automatic transmission with Tow/Haul mode and internal transmission oil cooler
- Independent front suspension
- Multi-leaf rear spring suspension
- 4-wheel disc antilock brake system
- Power steering
- Battery with rundown protection and retained accessory power

Exterior

- Halogen headlamps
- Intermittent front windshield wipers
- Swing-out 60/40 passenger-side door
- Swing-out rear doors
- LT245/75R16 all-season tires
- · Stainless steel exhaust system

SELECTED OPTIONAL FEATURES

- Paratransit Package (Y3H) includes front-only vinyl flooring, fixed window package, rear door swing-out glass, heavy-duty battery, 145-amp alternator
- Convenience Package (ZQ2) includes power windows and door locks
- Convenience Package (ZQ3) includes tilt steering wheel and cruise control
- Trailering equipment
- Transmission oil cooler
- Cold Climate Package with engine block heater
- Locking rear differential (Y3H only)

Vehicles shown have been altered or upfitted with equipment supplied by independent suppliers. See Owner Manual for information on alterations and warranties.







A WORD ABOUT THIS GUIDE

This material is not legally approved for use in any advertising.

We have tried to make this guide comprehensive and factual. We reserve the right, however, to make changes at any time, without notice, in prices, colors, materials, equipment, specifications, models and availability. Specifications, dimensions, measurements, ratings and other numbers in this guide and other printed materials provided at the dealership or affixed to vehicles are approximates based upon design and engineering drawings and prototypes and laboratory tests. Your vehicle may differ due to variations in manufacture and equipment. Since some information may have been updated since the time of release, please check with your GM dealer for complete details. Competitive comparison claims are based on most current competitive information. GM reserves the right to lengthen or shorten the model year for any product for any reason, or to start and end model years at different times.

The vehicles described in this Guide are equipped with engine and components produced and assembled by different operating units of General Motors, its subsidiaries and suppliers, and these engines and components may change or be obtained from different sources from time to time. All such engines and components are approved for use in GM vehicles. Certain equipment ordered may be unavailable at the time of assembly. Some of the equipment shown or described throughout this Guide may be available at extra cost, and/or is supplied by an independent supplier.

See your local General Motors Fleet Account Executive or Dealer Fleet/Commercial Sales Manager for up-to-date information, or see the GM Online Order Guide at gmfleet.com.

Copyright and Trademark

© Copyright 2009 General Motors Corporation. All Rights Reserved. All text, images, graphics and other materials in this Guide are subject to the copyright and other intellectual property rights of General Motors Corporation. These materials may not be reproduced, distributed or modified without the express written permission of General Motors Corporation.

The marks appearing in this Guide including, but not limited to: (i) GM and the GM Logo; (ii) Chevrolet, Pontiac, Buick, Cadillac, GMC, Saturn, Saab and HUMMER and their respective logos, emblems, slogans and vehicle model names and body designs; and (iii) other

marks such as GM Fleet and Commercial, GMAC, ACDelco, StabiliTrak, Rainsense and QuietTuning are trademarks and/or service marks of General Motors Corporation, its subsidiaries, affiliates or licensors. The XM name and related logos are registered trademarks of XM Satellite Radio, Inc. OnStar and the OnStar emblems are registered trademarks of OnStar LLC. Bose is a registered trademark of the Bose Corp.

An important note about alterations and warranties

Installations or alterations to the original equipment vehicle (or chassis) as distributed by General Motors are not covered by the General Motors New Vehicle Limited Warranty. The special body company, assembler, equipment installer or upfitter is solely responsible for warranties on the body or equipment and any alterations (or any effect of the alterations) to any of the parts, components, systems or assemblies installed by GM. General Motors is not responsible for the safety or quality of design features, materials, or workmanship of any alterations by such suppliers.

Detailed Notes, as applicable to references on individual vehicle pages

- Always use safety belts and the correct child restraint for your child's age and size, even in vehicles equipped with air bags.
 Even in vehicles equipped with Passenger Sensing System, children are safer when properly secured in a rear seat in an appropriate infant, child or booster seat. Never place a rear-facing infant restraint in the front seat of any vehicle equipped with an active frontal air bag. See your vehicle Owner Manual and child safety seat instructions for more information.
- OnStar® all rights reserved. Visit <u>OnStar.com</u> for system limitations and details.
- XM Radio requires a subscription, sold separately by XM after the first 90 days. Not available in Canada, Alaska or Hawaii.
 For more information, visit qm.xmradio.com.
- 4. When properly equipped, cargo and load capacity limited by weight and distribution.
- Maximum Gross Vehicle Weight Rating (GVWR). When properly equipped, includes vehicle, passengers, cargo and equipment.
- Maximum payload capacity includes weight of driver, passengers, optional equipment and cargo. Cargo and load capacity limited by weight and distribution.

- 7. Maximum Trailer Weight ratings are calculated assuming a base vehicle, except for options necessary to achieve the rating, plus driver. The weight of other optional equipment, passengers and cargo will reduce the maximum trailer weight your vehicle can tow. See Order Guide for additional information.
- For Turn-by-Turn Navigation, antilock braking system and Directions & Connections Plan required. Turn-by-Turn Navigation not available in certain areas. Visit <u>OnStar.com</u> for coverage map.
- 9. Tire Pressure Monitoring System does not apply to spare tire.
- 10. Premium paint available at extra cost.
- Navigation Systems map coverage includes only the 48 contiguous United States and portions of Hawaii and Canada.
 Not available in Alaska, Puerto Rico and the Virgin Islands.
- 12. RDS functions only where stations broadcast RDS information.
- 13. 2007 Frontal Safety Rating U.S. Government safety rating for both the driver and front seat passenger in the frontal crash test. Side Impact Safety Rating U.S. Government safety rating for both the front and rear seats in the side-impact crash test. Government star ratings are part of the National Highway Traffic Safety Administration (NHTSA) New Car Assessment Program (www.safercar.gov).
- Use only GM-approved wheel/tire combinations. See your GM dealer for more details.
- 15. Actual colors may vary.
- 16. Unless you option into a spare tire, there is no jack or spare tire in this vehicle. If you do not option into the spare tire, your vehicle has a tire sealant and compressor kit that uses a liquid tire sealant to temporarily seal up to a 1/4-inch puncture in the tread area of the tire. After using the inflator kit, it is recommended to take the tire to an authorized dealer for inspection and repair as soon as possible but at least within 100 miles of driving. The tire sealant cannot seal and inflate sidewall damage, punctures larger than 1/4-inch, or a tire that has unseated from the wheel. The sealant can only be used on one tire one time before its expiration date.
- 17. The Bluetooth word mark is a registered trademark owned by Bluetooth SIG, Inc. and any use of such mark by GM is under license. Go to gm.com/bluetooth to find out which Bluetooth phones are compatible with the vehicle.