

ES 2021






















ES shown in Nebula Gray Pearl

EXHILARATING PERFORMANCE

Offering three powerful engines, new all-wheel drive capability and an eight-speed automatic transmission, this is the most engaging ES ever.





Craftsmanship isn't only about creating the finest materials—it's about creating the most visceral experience behind the wheel. After years of research and exhaustive testing, one result is a robust 302-horsepower, 3.5-liter direct injection V6 engine. Further amplifying its performance, an eight-speed automatic transmission delivers intuitive responsiveness and seamless acceleration. Inspiring confidence at every curve, the first-ever ES 250 AWD features all-wheel drive capability and a potent new 2.5-liter in-line four-cylinder engine. The ES line also includes more aggressive F SPORT models and a powerful ES Hybrid. And paddle shifters are featured on all models, putting the thrill of lightning-fast gear changes at your fingertips.



MORE CONFIDENCE. MORE CONTROL.

MORE ROADS.

With its low, wide stance and new all-wheel drive capability, the ES takes you further than ever before.

Explore more roads with more confidence with added all-wheel drive capability and the highly responsive, fuel-efficient 2.5-liter in-line four-cylinder engine of the new ES 250 AWD. Featured for the first time ever on an ES, this new all-wheel drive system empowers drivers by delivering greater responsiveness and control in a variety of weather conditions. All while sharing the coupe-like styling, highly rigid chassis and low center of gravity of the other ES models.

ES shown in Silver Lining Metallic





F S P O R T P E R F O R M A N C E

With agile handling, the ES F SPORT offers performance as dynamic as its style.

Inheriting the DNA of Lexus high-performance vehicles, the FSPORT versions of the ES 250 AWD and ES 350 feature a specially tuned suspension for greater agility. And taking performance to the next level, the ES 350 FSPORT offers the same next-generation Adaptive Variable Suspension system found on the LC for reduced body roll and maximum responsiveness. And, complementing its thrilling performance, it emits an even more throaty engine note at higher rpm.



ES F SPORT shown in Ultra White¹





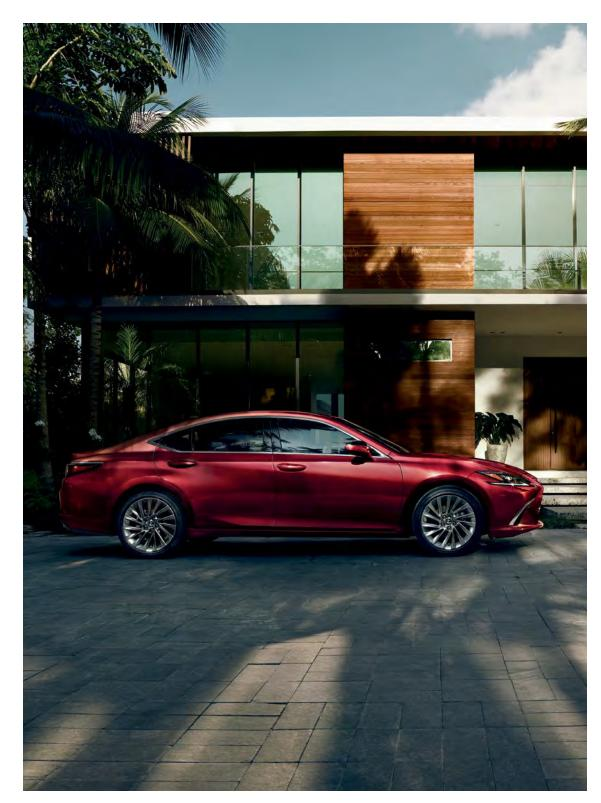
ES F SPORT shown with Circuit Red NuLuxe®12 and Hadori Aluminum interior trim

FSPORT STYLING

From sliding gauges inspired by the world-renowned LFA supercar to Circuit Red-trimmed sport seats with enhanced bolsters, every aspect of the ES F SPORT interior is designed to ignite your senses. The sport steering wheel features the same varied grip profile used in the high-performance LC for optimal control. Strikingly styled from the ground up, the ES F SPORT also features exclusive 19-inch wheels with a daring Dark Graphite finish.







ES shown in Matador Red Mica



Built on a highly rigid platform, the ES features a dynamic stance and a sleek, coupe-like silhouette inherited from the flagship LS. Elevating illumination to an art form, the ES demands a double-take with available ultra-compact Premium Triple-Beam LED headlamps, sleek LED taillamps, and daytime running lights adorned with the signature L shape.

EVOCATIVE DESIGN

With a long, wide, and athletic stance, the ES is captivating from every angle.





BOLDLY STYLED. *METICULOUSLY REFINED.*

With sculpted character lines, the ES pairs daring exterior design with innovative engineering for a dynamic yet refined ride. Boasting an incredibly low center of gravity and a forward-leaning stance, the ES doesn't just make you feel more connected to the road, it helps you hear less of it. Building on the sound-dampening capabilities of the flagship LS, the ES features numerous components that minimize engine vibration and significantly reduce road noise, allowing you to focus on what matters most—the drive.

ES F SPORT shown in Ultra White¹







Exclusively available on the ES F SPORT, the *Hadori* Aluminum trim is inspired by a traditional Japanese sword-making technique. Our Lexus *takumi* master craftsmen exhaustively researched the centuries-old process, and then developed a special polishing technique to mimic the design. The result? A one-of-a-kind interior trim with exceptional depth and luster. Complementing this ornamentation, intricate hand-stitching on the dash provides a unique tactile quality and dimension that elevate the interior even further.

CRAFTSMANSHIP BORN FROM IMAGINATION

Every curve, innovation and feeling is a product of mastery.

From the hand-stitching on the dash to the available *Hadori* Aluminum accents and three-dimensional quilted seat design, this is the epitome of unconventional craftsmanship. The ES features exquisite Linear Espresso and Linear Dark Mocha wood trims, multilayered works of art inspired by a Lexus-exclusive design that requires 67 manufacturing steps over 38 days. It also inherits the precision-crafted steering wheel found in the uncompromising LS. By measuring the distribution of palm pressure on multiple points of the wheel during countless hours of test-driving, its unique shape was created to provide the most natural grip regardless of hand position. And pairing optimal performance with optimal comfort, this unrivaled wheel offers heating around its entire circumference.



LUXURY, CENTERED AROUND YOU


Experience where refinement and innovation combine in a driver-centric cockpit and the largest available display in its class."

With contemporary styling and cutting-edge technology, the ES offers a refreshing point of view on modern luxury. Discover thoughtful amenities like 10-way power-adjustable seats with available heating and ventilation, designed to envelop you and connect you to the road. Unlike conventional ventilated seats, these pull air directly from the climate-control system to more effectively and efficiently cool you. These refined luxuries are complemented by numerous expressions of modern style and technology, from an available 12.3-inch split-screen multimedia display to available ambient lighting that accentuates the sculpted lines throughout the cabin.



ESh shown with Chateau semi-aniline leather and Linear Dark Mocha wood interior trim





ESh shown with Apple CarPlay®7 integration and Chateau leather interior trim



The ES offers numerous breakthroughs, from Amazon Alexa⁶ compatibility to Android Auto^{TM14} to the world's first Mark Levinson^{®5} PurePlay sound system. With the most advanced soundstage technology available in a Lexus, this system features speakers placed higher within the cabin to reduce reflections as well as create tonal synergy and nuances not found in any other vehicle. The result: audio that's not only heard, but experienced like never before.

EMPOWERING TECHNOLOGY

Offering class-leading audio technology⁸ and innovations like Apple CarPlay integration and Android Auto, the ES helps keep you more connected than ever before.



PEACE OF MIND, STANDARD

Presenting Lexus Safety System+ 2.0, an integrated suite of class-leading standard active safety equipment.^{8,9}

PRE-COLLISION SYSTEM WITH PEDESTRIAN DETECTION

By enhancing the radar and camera capabilities, it's possible for the system¹⁵ to help detect not only the vehicle ahead, but also a preceding bicyclist in daytime and even a preceding pedestrian in daytime and low-light conditions. Should it detect a potential frontal collision, it can help automatically brake the vehicle to a stop.

LANE TRACING ASSIST

When All-Speed Dynamic Radar Cruise Control¹⁶ is enabled, this hands-on system¹⁷ monitors visible lane markings or the path of the preceding vehicle to help the driver keep their vehicle centered in the lane by providing steering assistance. Designed for added convenience and to help reduce driver strain, the system can even be used in traffic and on highways with gradual curves.

LANE DEPARTURE ALERT WITH STEERING ASSIST

This system¹⁸ utilizes a camera to monitor visible lane markings. If an inadvertent lane departure is detected at speeds above 32 mph, the system is designed to warn you so that you can steer back into the lane, and can even take slight corrective measures to help keep you within your visibly marked lane.

ROAD SIGN ASSIST

This system¹⁹ uses a built-in camera to help provide road sign information in the instrument panel. In addition to displaying speed limit information, the system can alert you of certain detected signs you otherwise might have missed.

ALL-SPEED DYNAMIC RADAR CRUISE CONTROL

This system¹⁶ uses radar and camera technology to help you maintain a preset speed and following distance from the vehicle ahead. Whether at highway speeds or in stop-and-go traffic, the system is designed to detect if you get closer than the preset distance and automatically slow your vehicle—even to a complete stop. If driving at highway speeds and the road ahead clears, your Lexus returns to its preset speed.

INTELLIGENT HIGH BEAMS

To help provide greater visibility for you as well as other drivers, Intelligent High Beams²⁰ offer added illumination to help keep you focused on the road. When the road ahead is clear, the system defaults to high-beam mode, then temporarily switches to low beams when it detects the headlamps or taillamps of vehicles ahead.













INNOVATION AT YOUR FINGERTIPS.

AND BEYOND.

LEXUS ENFORM

Lexus Enform²³ elevates connected technology and provides concierge-level convenience. From emergency assistance and onboard Wi-Fi^{TM24} to the ability to start your engine remotely²⁵ using your smartphone, smartwatch, the Lexus skill on Amazon Alexa⁶ built-in devices, or the Lexus Action on Google with your Assistant-enabled²⁶ devices, our premium suite of connected technology offers peace of mind with every drive.

AMAZON ALEXA

Bring all the convenience of Amazon Alexa⁶ on the road with the Lexus+Alexa⁶ app. Using only your voice, you can easily access thousands of the same functions you get with Alexa at home. Listen to audiobooks, stream Amazon Music,⁶ make lists, check the weather, get news briefings and much more. You can also use it to control compatible smart-home devices²⁷ such as lighting, thermostat and security systems. Offering added in-vehicle convenience, Alexa can even sync to your Navigation System²⁸ or provide on-the-go directions via the Waze^{TM29} app on compatible devices.

APPLE CARPLAY

With Apple CarPlay^{®7} integration, you can access the same familiar interface from your iPhone^{®30} through the vehicle's multimedia display. Simply connect your iPhone to get directions, make calls, send and receive messages via Siri,^{®31} and get access to your favorite apps like Waze, Spotify[®] and Apple Audiobooks.^{™32}

ANDROID AUTO

With Android Auto, M14 you can now seamlessly cast your device's interface onto the vehicle's multimedia display. Play your music via your favorite apps such as Spotify and Pandora, send messages through a range of commonly used apps like WhatsApp, are involved and request information—all with your voice. Just say "Hey Google" to get started. For added convenience, Android Auto can also help shorten your commute by automatically finding alternate routes if it detects heavy traffic.

HEAD-UP DISPLAY

The available 10.2-inch full-color Head-Up Display can project key information including speed, current gear and rpm onto the windshield. Display information can also be adjusted to suit the driver.

PANORAMIC VIEW MONITOR

This available system³⁴ utilizes four high-resolution cameras mounted on the front, sides and rear of the vehicle to give you a bird's-eye view of the near environment. Moving View and See-Through View options create a composite image of the vehicle's surroundings as on-screen guides assist with parking and tight maneuvering. The advanced Panoramic View Monitor is also linked to the Rear Cross-Traffic Braking system,³⁵ which is designed to help you avoid a potential collision with a static object, or even a pedestrian.

HANDS-FREE POWER TRUNK

The available power open/close trunk with kick sensor³⁶ can be operated using a button on the key fob, the trunk lid or next to the steering wheel. For added convenience when your hands are full, the open/close function can be performed by waving your foot under the rear bumper.

DELIVERY AND TECHNOLOGY SPECIALISTS

To help you get the most out of these and other features in your new Lexus, a Vehicle Delivery Specialist will walk you through nearly every setting and function you desire. And to answer questions that arise after delivery, a Vehicle Technology Specialist can offer expert guidance in person or without you ever leaving the driveway via camera-enabled apps like FaceTime. (837 Learn more about these complimentary services at lexus.com/specialists.)

ES STYLES



ES 250 AWD

Standard features:

203-horsepower in-line 4 engine

SmartAccess^{38,39} with push-button Start/Stop

Drive Mode Select

Paddle shifters

Power moonroof

Lexus Multimedia System⁴⁰ with 8.0-inch color display

Lexus 10-speaker Premium Sound System

Lexus Enform Remote²⁵ with Amazon Alexa⁶ and Google Assistant²⁶ compatibility. Accessed via the Lexus app. Included for the first three years of ownership.

Lexus app (Enform Remote engine start, service scheduling, Vehicle Health Reports/Alerts, and more)

Lexus Enform Wi-Fi.24 4GB/three-month trial is included.

Amazon Alexa compatibility

Apple CarPlay®7 integration

Android Auto^{TM14}

Bluetooth®41 and USB42 smartphone connectivity

Subscription-free Traffic and Weather updates via HD Radio^{TM43}

Voice Command and Siri Eyes Free^{®31}

Color LCD multi-information display

Dual-zone climate control with interior air filters, smog sensor and automatic recirculation mode

Perforated NuLuxe®12 interior trim

10-way power-adjustable front seats

Bi-LED headlamps, LED taillamps and daytime running lights

Backup camera⁴⁴

Vehicle Stability Control⁴⁵

10 standard airbags⁴⁶

Lexus Safety System+ 2.0° (Pre-Collision System with Pedestrian Detection, 15 Lane Tracing Assist, 7 Lane Departure Alert with Steering Assist, 8 Road Sign Assist, 9 All-Speed Dynamic Radar Cruise Control 6 and Intelligent High Beams 20)

Lexus Enform Safety Connect.⁴⁷ Included for the first three years of ownership.

Lexus Enform Service Connect.⁴⁸ Included for the first 10 years of ownership.

Complimentary maintenance services.⁴⁹ (Please refer to the *Warranty and Services Guide* for details.)



ES 250 LUXURY AWD

Includes ES 250 AWD features and Premium Package, plus:

Wood trim with ambient lighting

Wood- and leather-trimmed steering wheel

Blind Spot Monitor²¹ with Rear Cross-Traffic Alert⁵⁰ and Intuitive Parking Assist⁵¹ with Auto Braking⁵²

Perforated leather interior trim

Driver's-seat power cushion extender

14-way power-adjustable driver's seat

Power rear sunshade



ES 250 ULTRA LUXURY AWD

Includes ES 250 Luxury AWD features, and adds or replaces:

Blind Spot Monitor with Rear Cross-Traffic Alert, Intuitive Parking Assist with Auto Braking and Rear Pedestrian Detection,⁵³ and Panoramic View Monitor³⁴

Heated wood- and leather-trimmed steering wheel, windshield wiper de-icer and fast-response interior heater

Navigation System²⁸ with 12.3-in color multimedia display

Perforated semi-aniline leather interior trim

Power rear sunshade with manual rear-door sunshades

Power open/close trunk with kick sensor³⁶

Lateral performance dampers



ES 350

Includes ES 250 AWD features, and adds or replaces: 302-horsepower V6 engine



ES 350 LUXURY

Includes ES 350 and ES 250 Luxury AWD features.



ES 350 ULTRA LUXURY

Includes ES 350 and ES 250 Ultra Luxury AWD features.



ES 300h

Includes ES 250 AWD features, and adds or replaces:
215-total-system-horsepower hybrid engine
Hybrid-AcousticsTM sound dampening
Concealed exhaust
Rear spoiler



ES 300h LUXURY

Includes ES 300h and ES 250 Luxury AWD features.



ES 300h ULTRA LUXURY

Includes ES 300h and ES 250 Ultra Luxury AWD features.



ES 250 F SPORT AWD

Includes ES 250 AWD features and Premium Package, and adds or replaces:

F SPORT 19-in split-five-spoke alloy wheels with Dark Graphite finish

F SPORT suspension tuning

Lateral performance dampers

Rear spoiler

F SPORT interior details including *Hadori* Aluminum trim, aluminum pedals and black headliner

F SPORT bolstered heated and ventilated front seats

Leather-trimmed shift knob and steering wheel with F SPORT logo

F SPORT exterior styling including unique front bumper and grille

Performance-inspired instrumentation

Blind Spot Monitor²¹ with Rear Cross-Traffic Alert,⁵⁰ Intuitive Parking Assist with Auto Braking and Rear Pedestrian Detection⁵³



ES 350 F SPORT

Includes ES 350 and ES 250 F SPORT AWD features.

43

PACKAGES

PREMIUM PACKAGE

A Lexus Memory System for driver's seat, outside mirrors and steering wheel

Power tilt-and-telescopic steering column

Rain-sensing windshield wipers

Heated and ventilated front seats

Power-folding outside mirrors

NAVIGATION PACKAGE

Navigation System²⁸ with 12.3-in color multimedia display

Lexus Enform Dynamic Navigation.⁵⁴ Included for the first three years of ownership.

Dynamic Voice Command: Included for up to the first 10 years of ownership.

Lexus Enform Destination Assist.⁵⁵ Included for up to the first three years of ownership.

NAVIGATION/MARK LEVINSON®5 **AUDIO PACKAGE**

Includes Navigation Package, plus:

Mark Levinson®5 17-speaker, 1,800-watt PurePlay Premium Surround Sound Audio System





OPTIONS

Rear spoiler (ES 250 AWD, ES 350)

Wood trim

Wood trim with ambient lighting

Wood- and leather-trimmed steering wheel

F SPORT heated and leather-trimmed steering wheel with windshield wiper de-icer and fast-response interior heater

Heated wood- and leather-trimmed steering wheel with windshield wiper de-icer and fast-response interior heater

Blind Spot Monitor²¹ with Rear Cross-Traffic Alert⁵⁰

Blind Spot Monitor with Rear Cross-Traffic Alert and Intuitive Parking Assist⁵¹ with Auto Braking⁵²

Blind Spot Monitor with Rear Cross-Traffic Alert, Intuitive Parking Assist with Auto Braking and Rear Pedestrian Detection,⁵³ and Panoramic View Monitor³⁴

Panorama glass roof (ES 350)¹¹

B Power rear sunshade

Power open/close trunk with kick sensor³⁶

Premium Triple-Beam LED headlamps

Mark Levinson®5 17-speaker, 1,800-watt PurePlay Premium Surround Sound Audio System

Adaptive Variable Suspension with Sport S+ and Custom drive modes (ES 350 F SPORT)

Wireless charger⁵⁶

Head-Up Display

ES 250 AWD / ES 250 F SPORT AWD

HORSEPOWER

LINE 4

ENGINE

STANDARD

TRANSMISSION

TRANSMISSION

ES 350 /

ENGINE

ES 350 F SPORT

0-60 MPH (SEC)57

25/34/28

CTY / HWY / CMB ESTIMATED MPG⁵⁸

25/34/28 22/31/25

ESTIMATED MPG58 (ES 250 F SPORT AWD)

0-60 MPH (SEC)57

CTY / HWY / CMB ESTIMATED MPG58

ESTIMATED MPG58 (ES350 FSPORT)

TOTAL SYSTEM HORSEPOWER

LINE 4

ES 300h

ENGINE + LEXUS HYBRID DRIVE

2.5

STANDARD

CONTINUOUSLY VARIABLE TRANSMISSION

0-60 MPH (SEC)57

45

ESTIMATED MPG58

DIMENSIONS

OVERALL LENGTH 195.9 IN / WHEELBASE 113.0 IN / WIDTH 73.4 IN (MIRRORS FOLDED) / HEIGHT 56.9 IN (ES 350, ES 300h), 57.1 IN (ES 250 AWD)

WHEELS

The ES offers noise-reduction wheels that force sound waves through resonator holes, increasing friction and converting unwanted sound energy into heat energy that's then dissipated into the air. It's a stylish ride made that much smoother.



17-in

Split-10-spoke alloy wheels with Dark Silver and machined finish STANDARD ES, ESh



18-in

Split-five-spoke alloy noise-reduction wheels with high-gloss finish

AVAILABLE ES, ESh STANDARD ES ULTRA LUXURY



18-in

Split-10-spoke alloy wheels with Dark Silver and machined finish AVAILABLE ES, ESh STANDARD ES LUXURY



19-in

Split-five-spoke alloy wheels with Dark Graphite finish STANDARD ES F SPORT



COLOR, MATERIAL & FINISH

INTERIOR & TRIM

RICH CREAM SEMI-ANILINE LEATHER	•
CHATEAU NULUXE®12	•■ •■
CHATEAU LEATHER OR SEMI-ANILINE LEATHER	•■
FLAXEN NULUXE	•= •=
FLAXEN LEATHER OR SEMI-ANILINE LEATHER	•
CIRCUIT RED NULUXE	A
BLACK NULUXE	• • • • • •
BLACK LEATHER OR SEMI-ANILINE LEATHER	• •

EXTERIOR

ULTRA WHITE*	EMINENT WHITE PEARL*	SILVER LINING METALLIC	ATOMIC SILVER	MOONBEAM BEIGE METALLIC	NEBULA GRAY PEARL	SUNLIT GREEN	NIGHTFALL MICA	CAVIAR	OBSIDIAN	MATADOR RED MICA	ULTRASONIC BLUE MICA 2.0*
	• =	• ■	• ■	• ■	• ■	• =	• =	• ■	• =	• =	
	•=	• =	•=	•=	• =	• =	•=	•=	• =	•=	
	•=	• =	•=	•=	•=	•■	•=	• 🔳	• ■	•=	
	•	• =	•=	•	•	•	•	• 🔳	• ■	•	
	• =	• 🗆 🛦	• 🛮 🛦	•=	• 🗆 🛦	•=	•=	• 🗆 🛦	• 🗆 🛦	•=	A
A	• 🔳	●■▲	●■▲	• =	• 🛮 🛦	•=	•=	●■▲	• 🛮 🛦	• 🛮 🛦	A
	• ■	• ■	• =	• ■	• ■	• ■	• =	• ■	• =	• =	

ES ← ESh ■ ESFSPORT ▲

ACCESSORIES

The Lexus accessory line is as elegant and well-crafted as your exquisitely designed Lexus vehicle. And ours are the only Lexus accessories that are warranted for up to $48 \text{ months}/50,000 \text{ miles}^{59}$ and honored at every Lexus dealership in the nation. For more, please visit lexus.com/accessories.















- A All-weather floor liners⁶¹
 All-weather trunk tray
 Alloy wheel locks
- $\begin{array}{cc} B & \text{Body side moldings} \\ & \text{Cargo net}^{62} \end{array}$
- Carpet trunk mat

 Door edge film by 3M^{TM63}

Carpet floor mats⁶¹

- D Door edge guards
 Emergency assistance kit
 First aid kit
 Glass breakage sensor
- E Illuminated door sills
- F Illuminated trunk sill
 Key gloves with Lexus logo
 Lexus Universal Tablet Holder⁶⁴
- G Paint protection film by 3M^{TM65} Rear bumper appliqué

F SPORT ACCESSORIES

Carpet floor mats⁶¹

Key gloves with F SPORT logo

Rear bumper appliqué

DISCLOSURES

WARRANTY Four-year/50,000-mile Lexus Limited Warranty. Six-year/70,000-mile Powertrain Warranty. Six-year/unlimited-mileage Corrosion Perforation Warranty. Eight-year/100,000-mile Hybrid System Warranty. All warranties with zero deductible. See the ES Warranty and Services Guide at your Lexus dealer for details.

1. Ultra White available for an additional charge. 2. 2021 ESh vs. 2020/2021 competitors. Excludes plug-in luxury hybrid vehicles. Information from manufacturers' websites as of 4/2/2020. 3. Preliminary MPG 43city/44hwy/44cmmb estimates for 2021 Lexus ES 300 h determined by Lexus. EPA estimates not available at time of publishing. Use for comparison purposes only. Your mileage will vary for many reasons, including your vehicle's condition and how/where you drive. See www.fueleconomy.gov. 4. The Pedestrian Detection System is designed to detect a pedestrian or bicyclist ahead of the vehicle, determine if impact is imminent and help reduce impact speed. It is not a substitute for sale and attentive driving. System effectiveness depends on many factors, such as speed, size and position of pedestrian or bicyclist, and weather, light and road conditions. See Owner's Manual for additional limitations and details. 5. Mark Levinson is a registered trademark of Harman International Industries, Inc. 6. Amazon, Alexa, Amazon Music and all related logos are tradents of Amazon, comment of the comment of the properties of th 1. Ultra White available for an additional charge. 2. 2021 ESh vs. 2020/2021 competitors. Excludes plug-in luxury hybrid vehicles. Information from manufacturers' websites as of 4/2/2020. 3. Preliminary MPG 43city/44hwy/44comb a product of Google and its terms and privacy statement apply. Requires compatible smartphone connected with an approved data cable into the USB media port and data plan rates apply. Apps and services vary by phone carrier and are subject to change at any time without notice. Android and Android Auto are trademarks of Google LLC. 15. The Pre-Collision System (PCS) with Pedestrian Detection (PD) is designed to determine if impact is imminent and help reduce impact speed and damage in certain frontal collisions involving a vehicle, a pedestrian or a bicyclist. PCS w/PD is not a substitute for safe and attentive driving. System effectiveness depends on many factors, such as speed, size and position of pedestrian or bicyclist, and weather, light and road conditions. See Owner's Manual for additional limitations and details. 16. Dynamic Radar Cruise Control is designed to assist the driver and is not as substitute for safe and attentive driving practices. System effectiveness is dependent on many factors, including road, weather and traffic conditions. See Owner's Manual for additional limitations and details. 17. Lane Tracing Assist (LTA) is designed to read visible lane markers under certain conditions. It is only operational when DRCC is engaged. See Owner's Manual for additional limitations and details. 18. Lane Departure Alert with Steering Assist is designed to read visible lane markers under certain conditions. It provides a visual and audible alert and slight steering force when lane departure is detected. It is not a collision-avoidance system or a substitute for safe and attentive driving. Effectiveness is dependent on many factors including road, weather and vehicle conditions. See Owner's Manual for additional limitations and details. 19. Do not rely exclusively on Road Sign Assist (RSA), RSA is a driver support system that utilizes the vehicle's forward-lacing camera and Navigation System (when data is available) to recognize certain road signs and provide information to the driver via the multi-information display and/or Head-Up Display. Effectiveness is dependent on road, weather, vehicle and sign conditions. Use commor when data is available; to recognize certain road signs and provide information to the driver via me multi-information data is, and or read-out pulsplay. Effectiveness is dependent on road, weather, vehicle and sign conditions. Use common sense when using RSA and do not drive distracted. See Owner's Manual for additional limitations and details. 20. Intelliging High Beams operate at speeds above 21 mph. Factors such as a dirty windshield, weather, lighting after limitations and details. 21. Do not rely exclusively on the Blind Spot Monitor. Always look over your shoulder and usy our turn signal. There are limitations to the function, detection and range of the monitor. See Owner's Manual for additional limitations and details. 22. The Adaptive Front Lighting System helps improve night vision. Situations such as dirty windshield, rapidly changing light conditions or hilly terrain will limit effectiveness, requiring the driver to manually turn off the system. See Owner's Manual for additional limitations and details. 23. Lexus Enform services depend on an operative telematics device, effectiveness, requiring the driver to manually operate the high beams. See Cover's Manual or additional limitations and details. 22. The Analysis proved high vision Studions such that and the control of the control Assist connected service renewal is selected. Service Connect is not renewable as a stand-alone service. 49. Lexus provides complimentary maintenance for your first two scheduled visits. To obtain these services, contact your Lexus dealership. Complimentary reprices applicable for new Lexus vehicle registered and service intervals may vary, depending on model. Please refer to the Warranty and Services Guide for details. These services apply to Lexus vehicles registered and normally operated in the continental United States, U.S. territories and Canada. 50. Do not rely exclusively on the Rear Cross-Traffic Alert system. Always look over your shoulder and use your mirrors to confirm rear clearance. There are limitations to the function, detection and range of the system. See Owner's Manual for additional limitations and details. 51. Intuitive Parking Assist (IPA) is designed to assist drivers in avoiding potential collisions at speeds of 9 mph or less. Certain factors, including an object's speed, shape, size and composition, may affect the system's effectiveness. Always look around outside the vehicle and use mirrors to confirm clearance. See Owner's Manual for additional limitations and details. 52. Automatic Braking is intended to assist a driver, but it is the driver's responsibility to be aware of the vehicle's surroundings. The system cannot prevent all collisions, and performance is dependent on road, weather and ehicle conditions. See Owner's Manual for additional limitations and details. 53. Intuitive Parking Assist with Auto Brake and Rear Pedestrian Detection is designed to assist drivers in avoiding potential collisions at speeds of 9 mph or less Certain vehicle and environmental factors, including an object's or person's speed, shape, and size may affect the system's effectiveness. Always look around outside the vehicle and use mirrors to confirm clearance. See Owner's Manual for additional limitations and details. 54. Dynamic Navigation and Dynamic Voice Command are dependent on an operative telematics device, a cellular connection, navigation map data, GPS signal strength, and other factors outside of Lexus control, which can limit system functionality or availability. Services not available in every city or roadway. Use common sense when relying on information provided. Service may vary by vehicle and region. Registration is required. Subscription required after trial. Terms of Use apply. Data charges may apply. See Owner's Manual and lexus.com/enform for additional limitations and details. To learn about Lexus Enform's data collection, use, sharing and retention practices, please visi required after trial. Items of Use apply. Data cnarges may apply, see *Cwiner's Yianual* and lexus. Com/rentorm for a datitional limitations and details. To learn about Lexus Enforms data collection, use, sharing and retention practices, please visit depends on an operative telematics device, a cellular connection, navigation map data, GPS signal strength and other factors outside of Lexus' control, which can limit system functionality or availability. Use common sense when relying on this information. Services may vary by vehicle and region. Registration required. Subscription required after trial control, which can limit system functionality or availability. Use common sense when relying on this information. Services may vary by vehicle and region. Registration required. Subscription required after trial control, and retention practices, please visit https://www.lexus.com/privacyvts/. The Destination Assist rial period is and to extra cost and begins on the original date of purchase or lease of a new vehicle. Plad subscription required after trial to access the service. 56. Qi wireless charging may not be compatible with all mobile phones, MP3/WMA players and like models. When using the wireless charging in system, avoid placing metal objects between the wireless charger and the mobile device when charging is active. Diong so may cause metal objects to accome hot and could cause burns. 57. Performance figures are for comparison only and were obtained with prototype vehicles by professional drivers. 58. Preliminary MPG estimates determined by Lexus. EPA estimates not available at time of publishing. Use for comparison purposes only. Your mileage will comparison only a variable at unit of control of the control of th excluding Hawaii. 61. This floor liner or floor mat was designed specifically for use in your model and model year vehicle and SHOULD NOT be used in any other vehicle. To avoid potential interference with pedal operation, each liner or mat must be secured with its fasteners. Do not install a floor liner or mat on top of an existing floor liner or mat. 62. Cargo and load capacity limited by weight and distribution. Always properly secure cargo and cargo area. 63. Lexus Genuine Accessory Warranty will only apply when the installation is performed by a trained Lexus-approved installer. See Lexus dealer for details. 64. Lexus Universal Tablet Holder is intended for passengers only. Drivers should always be sure to obey traffic regulations and maintain awareness of the road and traffic conditions at all times. Use of aftermarket accessories may pose an increased risk of injury to occupants in the vehicle in the event of an accident. Tablet, phone, music and vide player sold separately. 65. Genuine Lexus Paint Protection Film by 3 M^M is designed for specific sections of the vehicle most prone to chipping and may vary depending on vehicle model. Select applications may require an additional charge Lexus Genuine Accessory Warranty only applies when installation is performed by a trained Lexus-approved installer. See Lexus dealer for details.

Lexus strives to build vehicles to match customer interest, and thus they typically are built with popular options and option packages. Not all options/packages are available separately, and some may not be available in a largeions of the country. See lexus.com for information about options/packages commonly available in your area. If you would prefer a vehicle without any or with different options, contact your dealer to check for current availability or the possibility of placing a specific order. Specifications, features, equipment, technical data, performance figures, options, and color and trium are based upon information available at time of publishing, are subject to change without notice, and are for mainland U.S.A. vehicles only. Vehicles shown may be prototypes, shown using visual effects and/or shown with options. Actual models may vary. Colors depicted may vary based on multiple factors, including ambient lighting and the format in which they are being viewed (e.g., computer, mobile device, or print). See your Lexus dealer for details. Lexus reminds you to wear seatbelts, secure children in rear seat, obey all traffic laws and drive responsibly. For more information, call 800-USA-LEXUS (872-5398) or visit lexus.com. To learn more about your financing options, contact your Lexus dealer for crall Lexus in famorial services at 800-874-7050.

WHAT AMAZING IDEAS WILL YOU INSPIRE NEXT?

