

SB SF EX TS XD





WESTERN STAR. A COMPANY BUILT ON ONE STRONG FOUNDATION.

With more than 50 years of history, we've had our share of ground-breaking models. But none has stood the test of time like the 4900. Whether you're looking for a truck to handle business on the highway or off, there's few out there to match the power, dependability and durability of the Western Star® 4900.

Starting with our spacious all-steel cab and built with an incredible array of rugged, long-lasting components, each 4900 delivers incredible value as easily as it does on-the-job performance. But keep reading and find out how a new 4900 can help your business perform well into the black.

SAFE AND SOUND.

Our cabs are built to keep you safe. Bonded instead of riveted, precision welded for strength, then dipped and protected with a multi-stage e-coat process for long lasting corrosion resistance and superior paint finish. And for extreme-duty applications, Western Star also offers a severe service cab option with additional reinforcements to withstand anything you can throw at it.



KEEP YOUR COOL.

It's one of the many things a Western Star is known for. Whether extreme cold or extreme heat, we make sure to keep the engine at its designed operating temperature to maximize fuel economy and prolong engine life. How? By offering a range of field repairable radiators, from the standard 1,500 sq. in. aluminum crossflow radiator to the 1,875 sq. in. copper brass model. It's that whole giving you a lot of options thing again.

CUSTOM. RIGHT FROM THE FACTORY.

We might have mentioned Western Star will work to get you what you need. And you'll find plenty of factory-installed options like twin steer chassis, lift axles and all-wheel drive. These OEM options are specifically designed for our trucks, so they not only save you time and money, they're fully covered by your factory warranty.





HERE'S A FEW DOZEN REASONS TO BUY A NEW 4900. Durable door handles are Optional butterfly hood or access easy to open, even with hatch allows for engine maintenance without tilting the hood. gloves on. Five-piece heavy-duty C-channel crossmembers with 3/8" gussets available Spec up to triple frame rails for the heaviest loads. Extreme durability cab with a multi-stage e-coat process Double door seals reduce Steering shaft slip joints concealed from the elements for longer life and greater durability. noise and improve climate for maximum strength, safety and corrosion resistance. control efficiency. for severe-duty applications. In-cab electrical panels help **Bolted crossmembers** Air and electrical lines are Optimal space for suspended away from the frame rail to prevent failures from debris buildup. prevent corrosion and possible damage for greater vehicle uptime. for easier replacement. equipment controls, even with in-cab batteries. Heavy-duty hood pivot option resists twisting and contributes to longer component life, reducing repairs and downtime. Shot-peened frame rails improve strength, longevity and durability. Numerous 5th wheel options to match your on-highway application. Rubber fuel tank strap isolators prevent fuel Robust point-to-point wiring for simplified body connection. Wide range of tilt fiberglass hood options ranging from classic to sloped supervisibility. 1 Front frame extension option built from 120,000 psi steel, with a straight-through rail design to eliminate bolt-on extensions and provide maximum strength. Rubber bump stops provide an improved ride over rugged terrain. Easy-opening, 90-degree tilt hood with spring assist reduces effort 10 00 and helps ensure routine maintenance checks are made. Engine- or frame-mounted radiators available for your application. Heavy-duty, end-of-frame Half-round yokes for easy field maintenance. Optional all-bolted trailer damage. Threaded spring pin and ease of replacement. improves ride and reduces maintenance. Optimized door openings make getting in and out of Clean back-of-cab Ground tapered frame ends Standard Grade 8 fasteners Concealed forged steel door add strength and allow easy repair in the field. with recessed bolts to prevent options for faster, hinges for increased longevity corrosion and trailer damage. easier body installations and strength, as well as improved door fit and alignment. 1800-square-inch. two-piece windshield for excellent visibility. Standard insulation **Custom-pierced frame rails** eliminate unnecessary holes that can compromise frame strength. package means less road noise.

4 WESTERNSTAR.COM 5

POWER AND EFFICIENCY. HERE'S TO PLENTY OF BOTH.

Getting a Star is all about choices, and we make sure there's power and profitability in every one. That's why you'll find a selection of powerplants from both Detroit and Cummins. You'll also get all the power takeoff options you're looking for. Front engine or rear engine, we have you covered. Versatile, efficient, powerful and dependable. There's no shortage of getting what you want around here.

DETROIT™ DD13®



DETROIT[™] **DD15**[®] 400-505HP, 1550-1750lb-ft.



DETROIT[™] **DD16**[®] 500-600HP, 1850-2050lb-ft.



CUMMINGS X15 400-650HP, 1450-2050lb- ft.







MORE UPTIME. MORE PROFITABILITY. EVEN MORE TO LOVE.

Detroit™ Virtual Technician™

Our innovative feature that transmits critical engine data and diagnostics within minutes. It identifies problems and lets you know whether it's okay to keep driving or whether you should stop immediately, saving time and money on costly repairs. And should you need service, it will direct you to the nearest location with the needed parts in stock.

Telematics Partners

Wester Star is pleased to offer telematics fleet-managment solutions from Zonar Systems. An industry leader and innovator, Zonar has developed many proven products,including the Ground Traffic Control® (GTC) web-based fleet tracking application and the 2020® android communications tablet. Ground Traffic Control and 2020 tablet can be integrated with the connectivity platform installed on all Western Star trucks built with a Detroit™ engine.



Virtual Technician comes standard in all Western Star truck models featuring Detroit engines.











6 WESTERNSTAR.COM

COMFORT DOESN'T MAKE IT SOFT. IT JUST MAKES IT COMFORTABLE.

There's nothing wrong with a work space that's a pleasure to work in. And this work space is a big pleasure. In fact, it's one of the biggest available, especially between the seats and the shoulders. More than six-and-ahalf feet where it's needed most.

You'll even find more storage, with new door panels with pockets that maximize space while providing a strong handhold while getting in. Of course, the best way to experience it is behind the wheel, which your nearest dealer can arrange for you. Try one on for size and see how it fits.





EXTRA QUIET. EXTRA COMFORT.

Insulation is something you won't find in short supply. From our incredibly thick floor pad, to the foam insulation that's found throughout, to the honeycomb construction of our sleepers, you'll be well insulated from the world outside.

LUXURIOUS ACCOMMODATIONS.

The sleeper on a 4900 is your home away from home. A space designed to fit you instead of the other way around. With real wood cabinets built so you can create the layout you want. And surrounded with appointments to make your time on the road even better.



SEAT FABRIC OPTIONS







Laredo Leather

BASE INTERIOR COLOR

PREMIUM INTERIOR COLORS



Obsidian Black





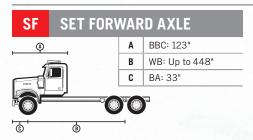
Buckskin



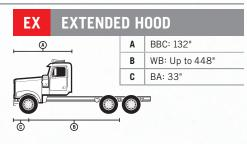
Maple Leaf

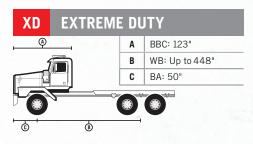
WESTERNSTAR.COM





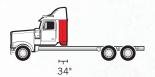
SB	SET BACK AXLE			
<u> </u>		Α	BBC: 123"	
4	=	В	WB: Up to 448"	
		C	BA: 50"	
6	8			

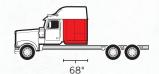


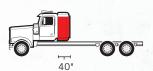


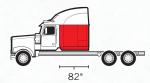
TS	TWIN STEER, SB			
		Α	BBC: 123"	
		В	WB: Up to 448"	
		С	BA: 50"	
6	B			

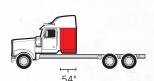
SLEEPER DIMENSIONS











ROOF OPTIONS



ULTRA LOW ROOF Available with 40", 54" and 68" sleepers.



LOW ROOF Available with 40", 54" and 68" sleepers.



HIGH ROOF STRATOSPHERE Available with 34", 40", 54", 68" and 82" sleepers.



ULTRA HIGH ROOF STRATOSPHERE Available with 82" sleeper.

Daimler Truck Financial

Financing that works for you.



