

Visit us online to create your ideal Infiniti, get pricing and more.

www.infinitiUSA.com

CONNECT Join our community, and get the latest on Infiniti.

Facebook.com/Infiniti 🛛 🕑 Twitter.com/InfinitiUSA

Always wearyour seat belt, and please don't drink and drive. ©2016 INFINITI. IN-18024 Reorder #16507i (2/16, 55K, CG) A Reducing our environmental footprint is an important goal at Infiniti. That's why this brochure uses paper stock that is certified to contain a minimum of 10% post-consumer waste materials.

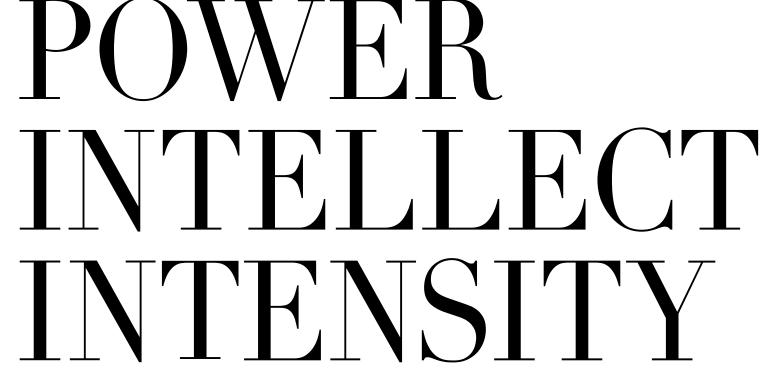


2016



# POWER

Wherever you go, your presence stirs a reaction, and the Infiniti Q50 reflects the way you are seen by the world. Through an increase in performance and advancement in technologies, you'll always find yourself out in front.



## ELEVATING YOUR POWER AND POTENTIAL

something special.



SIGN OF PERFORMANCE At Infiniti, performance is more than delivering a heightened driving experience. We believe it should unleash a more dynamic driver in you. And now, a shared passion can be boldly displayed by the letter S. Whether it is more intense power, tuning or design, every Infiniti Sport Model represents



**RED SPORT** The Q50 Red Sport 400 represents the most powerful engine in its lineup: the new 3.0L twin-turbo 400-hp engine.



**SPORT** The Q50 Sport represents an enhanced styling package and tuned setup while featuring the new 3.0L twin-turbo 300-hp engine.







ALL-NEW 3.0-LITER TWIN-TURBO 400-HP ENGINE A formidable new powerplant inspired by the legendary VQ engines, this 400-hp twin-turbo V6 engine integrates water-cooled air charging, advanced electronic valve timing control, and a turbo speed sensor for faster response at a higher peak.



ALL-NEW 3.0-LITER TWIN-TURBO 300-HP ENGINE A variant of the new V6, this twin-turbo V6 delivers power you would expect from Infiniti performance engineering. Thanks to the lightweight aluminum engine block and friction-reducing technologies, 300 hp and 295 lb-ft of torque is ready on tap.



**3.5-LITER V6 ENGINE WITH INFINITI DIRECT RESPONSE HYBRID**<sup>®</sup> A combined system power of 360 horsepower responds to your call with thrilling immediacy, while it achieves a surprising 34 highway mpg<sup>2</sup>. It transitions from all-electric mode to full-power hybrid mode with an intense and organic response.



**2.0-LITER TURBOCHARGED ENGINE** Honed for eager response and quick acceleration when you want it, the turbo spools quickly to produce 208 hp at 5500 rpm. It also outputs a stirring 258 lb-ft of torque starting at just 1500 rpm while reaching 31 mpg on the highway<sup>2</sup>.

AN ELECTRIFYING CONNECTION The Q50 steers with innovation. Choose hydraulic rack-and-pinion steering, RACK EPS<sup>1</sup> with Sport mode, or 2nd-gen Direct Adaptive Steering.<sup>(9)</sup> The world's first digital steering system, Direct Adaptive Steering steers quickest while filtering out unwanted vibration. Tuned for a more natural connection, it also offers multiple settings to personalize performance.

3

**ENHANCED HANDLING** The all-new Dynamic Digital Suspension<sup>1</sup> monitors chassis vitals and continually adjusts the suspension to deliver a smooth ride yet maintains tight handling in the turns. Activate Sport mode and dial up the suspension for even sharper handling whenever you feel like it. Working along with Direct Adaptive Steering,<sup>1</sup> it completes a digital handling system for confidence over any winding road.

## INTENSIFY THE FEELING OF PERFORMANCE

Unleash the intelligence and force of the Q50, and free yourself to drive precisely the way you desire.

**INTUITIVE TRACTION** Intelligent All-Wheel Drive<sup>1</sup> infinitely adjusts for better available traction by sending anywhere from zero to 50% of the power to the front wheels when you need it, and 100% to the rear wheels for sporty response when you don't. You get AWD traction without sacrificing rear-drive feel.

MORE RESPONSIVE BRAKING With ventilated discs and 4-piston opposed front calipers and 2-piston opposed rear calipers, the available Sport Brakes<sup>1</sup> provide great stopping force from both sides of the rotor at the same time for better bite, more friction and direct feel.

A CONTINUOUS RUSH Acceleration Swell is our vision of power, dedicated to delivering a shape and feel to acceleration. By precisely tuning the engine to unleash torque at a broader rev range, the force you feel seems to increase the faster you go, making Swell feel more like a limitless rush than a momentary thrill.



**ENHANCING THE DRIVE** The Infiniti Drive Mode Selector allows you to personalize the driver settings—from steering, engine and suspension inputs—to best fit your needs of the moment.

## SHAPED WITH PURPOSE AND INTENSITY

Break free from convention with design that adds a new dimension to premium styling and leaves an unmistakable impression wherever you go.

SIGNATURE STARE OF INTENSITY Undeniably Infiniti, the human-eye-like LED headlights and taillights replicate each other whether the lights are on or off.

**IMPRESSION AMPLIFIED** Expressing signature Infiniti design, the doublearch grille is prominently placed front and center. The arc of the bottom, like a natural reflection to that of the top, gives the front fascia a distinctive appearance.

**AERODYNAMIC ADVANTAGE** The upper and lower body of the Q50 directs air to flow over, around and under the Q50, turning it into effective downforce. The overall design achieves zero lift at the front and rear and helps reduce the effect of wind turbulence at higher speeds.

**ATHLETIC STANCE** Large 19-inch alloy wheels<sup>1</sup> not only complement the sporty proportions of the Q50 but are designed to make handling more responsive. The lightweight construction inherently reduces unsprung weight and helps contribute to quicker turn-ins.









HELPING YOU STAY ON PATH Working with Direct Adaptive Steering<sup>1</sup>, Active Lane Control<sup>™1,3</sup> evaluates the road ahead and can make small steering input angle adjustments if your Q50 experiences minor direction changes due to uneven road surfaces or crosswinds.

MAINTAIN YOUR LANE The Lane Departure Warning and Lane Departure Prevention Systems<sup>1,4</sup> monitor lane markings and will warn you if you start to drift. If the drift continues, the Lane Departure Prevention System will provide brief steering input to ease your Q50 back towards the center of your lane.

KNOW YOUR WAY Find your way through busy streets and unfamiliar territory. Infiniti InTouch<sup>™</sup> Navigation<sup>1,5</sup> lets you choose a view that's most intuitive to you—a 2D overhead view or a 3D Birdview perspective. Now, you can access reliable unlimited search capabilities directly from your vehicle. Search for a destination without knowing the specific name or category, and then save it or start your journey. A connected Online Search is based on the latest available information.

# MASTER THE WAY YOU MOVE THROUGH THE CITY

Whether the roads are clear or chaotic, intelligent technologies are always adapting to evolving conditions.





MANAGE YOUR PACE Set your desired speed and distance, and Intelligent Cruise Control (Full-Speed Range)<sup>1,6</sup> will automatically adjust your speed in slowing traffic, all the way to a complete stop. Once the way clears, Intelligent Cruise Control will bring you back up to your preset speed.

**KEEP YOUR DISTANCE** Distance Control Assist<sup>1,7</sup> looks ahead and warns you if your following distance becomes too short. If detected, and you do not take your foot off the accelerator pedal, the system will partially engage the brakes and push back on the accelerator pedal.

## A HEIGHTENED VISION OF WHAT'S AROUND YOU

STALL IN

Naturally and instantly, your abilities are amplified—in the way you see and in the comfort you feel, all without you having to think about it.

**INTUITIVE FRONT LIGHTING** Illuminate where you truly want to be. The Adaptive Front lighting System<sup>1</sup> (AFS) improves visibility at intersections and around curves by sensing your steering and turning the headlights to see not just ahead but around as well.

**RECIRCULATE. REFRESH. RELAX.** Just as you don't think about breathing, the Advanced Climate Control System<sup>1,8</sup> adjusts without you asking. Constantly monitoring the incoming air, it senses outside fumes and automatically closes the vents, recirculating purified air throughout the interior. The system actively cleans the air, helping remove up to 99.5% of allergens.

ASSISTING EFFICIENCY To help improve fuel economy, the Eco Pedal<sup>1</sup> system counteracts with the pedal push-back control mechanism if an excess of pressure on the accelerator is detected. An indicator on the instrument panel will also indicate the optimal level for fuelefficient driving.



SEE EVERY SIDE Gain a new perspective on what's around you. With the Around View<sup>®</sup> Monitor with Moving Object Detection and the Front and Rear Sonar System<sup>3,9:10</sup> four cameras and one virtual 360<sup>®</sup> view from above make it easy to see and maneuver in even the tightest spaces.

**STAYING ALERT** The Moving Object Detection<sup>1,11</sup> system will sound an audible alert when a moving object is detected around the Q50.

## PREPARED FOR

**SENSES WHERE YOU CAN'T SEE** The Blind Spot Warning and Blind Spot Intervention<sup>®</sup> Systems<sup>1,12</sup> use sensors to detect vehicles entering the blind spot area. First, a warning light will illuminate; then, if you move toward the occupied lane, a warning sounds. A brief steering input will also be provided to help guide your Q50 back to your current driving lane.

**ADVANCED WARNING** Forward Emergency Braking<sup>1,13</sup> adds another dimension of security. It detects vehicles in the lane ahead of you, and if deceleration is required, the accelerator pedal is pushed up and the brakes are applied to help minimize a collision—or even help prevent one.

**RECOGNIZING DANGER** Predictive Forward Collision Warning<sup>1,14</sup> uses radar to continuously monitor not only the vehicle directly ahead of you but also the vehicle in front of that one. If the system detects a potential risk, it provides an audible and visual alert.

MORE SURE WHEN BACKING Backup Collision Intervention<sup>1,15</sup> helps increase your awareness and ability to react. As you back up, the system warns you if approaching vehicles or large stationary objects are detected behind your Q50 and can help you avoid a collision by applying the brakes.



## PREPARED FOR

**STRONGER AND LIGHTER** Ultra high-strength steel is twice as strong as conventional steel and is built around you to enhance your safety in case of a collision.

**ENHANCED PROTECTION** Based on the severity of the crash and seat belt usage, the Infiniti Advanced Air Bag System adjusts inflation in the dual-stage front supplemental air bags. Also featured are front seat-mounted side-impact supplemental air bags and roof-mounted curtain side-impact supplemental air bags.<sup>16</sup>

**PREPARED TO PROTECT** During emergency braking situations, the Pre-Crash Seat Belts<sup>1</sup> are automatically tightened.

## WHAT YOU CAN'T SEE

## WHAT YOU CAN'T AVOID



## IN TOUCH WITH YOUR CONNECTED WORLD

Infiniti InTouch<sup>™</sup> makes your world flow. Your life is always moving, and Infiniti InTouch<sup>™</sup> with Navigation and Infiniti InTouch<sup>™</sup> Services seamlessly bring your world into your car. Stay ahead and in contact with your voice, text, email, calendar, navigation and music<sup>1,5</sup>

A PREMIUM CONNECTION Every time you get into the Q50, experience a seamless connection with technology that responds like the technology you hold in your hand. Connecting your smartphone to Infiniti InTouch<sup>™</sup> with Navigation and Infiniti InTouch<sup>™</sup> Services<sup>1,5</sup> brings your world into your car, allowing you to safely read email or text, catch up on the latest news, listen to your playlist, navigate unfamiliar streets or call your friends. It even remembers your personal driving preferences.

**MORE OF YOUR WORLD** Personalize your Q50 to keep you moving ahead instead of catching up. Sync a selection of your favorite apps from your smartphone to your car, and even synchronize your email and calendar. Access unlimited search capabilities.

ADJUSTS TO YOU Infiniti InTouch<sup>™5</sup> delivers an intuitive experience right from your driver's seat in the manner that best suits you. Once your smartphone is connected, you can interact with the state-of-the-art system however you find easiest. The top screen can be operated by touch, steering wheel switches or the Infiniti Controller; it is primarily used for driving information, including the monitor system and navigation. The bottom screen can be operated by touch and lets you manage the infotainment systems, such as the apps, audio and climate control. **HIGH-QUALITY SOUND** The Infiniti Studio on Wheels<sup>®</sup> by Bose<sup>®1</sup> boasts 14 speakers, three of which are 10-inch subwoofers to add palpable depth to every form of music. Their positioning and sound delivery is precision-engineered specifically for the interior of the Q50 to filter out noise and distortion, and to surround you with rich and realistic sound.

**BLUETOOTH® STREAMING AUDIO** Turn your Bluetooth®-enabled smartphone into a source of music, and listen to your top playlists over the Q50's audio system!<sup>7</sup>

HANDS-FREE VERSATILITY With the Infiniti Bluetooth® Hands-free Phone System<sup>17</sup> you can make and receive wireless calls using voice recognition. No fumbling. No need for a headset. Just press a button on the steering wheel.








Reveal true craftsmanship that goes into everything you see and the materials you touch.

PLEASING TO THE EYES The soothing glow of the Fine Vision electroluminescent gauges has been designed to not only be brighter, but the contrast delivers information clearly, even at a glance.

CONSISTENT SWITCH FEEL Touch a button. Then touch the one next to it. Every button and switch is crafted with the same level of precision, so you sense a consistent Infiniti feel under the fingertip. With this attention paid to a switch, imagine how the remaining surfaces feel.



SOFTER SEAT BELTS The seat belt is one of the few surfaces you continually touch, so we use a variable herringbone weave that is 20% softer than standard fabrics. This makes it more comfortable to wear, easier to pull out, and even less likely to snag your finer fabrics.







## TAILORED TO YOUR EVERY ARRIVAL

Begin every journey with a special moment. Be at the center of thoughtful conveniences that always make you feel special.

**INVITING YOU IN** For added convenience and safety, Welcome Lighting responds to your presence automatically with a sequence of exterior then interior lights. The puddle lights illuminate the ground below, and then the interior lights glow to help you settle in. The choreographed sequence ends with the Start/Stop button pulsing, waiting for you to bring it to life.



INFINITI INTELLIGENT KEY Recognizing you upon your approach, the Infiniti Intelligent Key lets you unlock the doors and trunk, and even start the engine without taking the key out from your pocket or purse. And as you enter, it slides your seat back for you, then adjusts your steering wheel and outside mirrors automatically to your preferences!

**OPTIMIZED COMFORT** The dual occupant memory system<sup>1</sup> allows two custom profiles. Depending on which key you possess, the preferred settings for the seat, steering column, and mirrors are automatically executed with the press of a button, giving both drivers an intimate level of comfort.

**MORE COMFORTABLE QUICKLY** Here, every aspect of your entrance is as hospitable as possible. Heated front seats<sup>1</sup> will keep you warm during winter months or chilly nights with a simple push of a button.




## MAKE IT UNIQUELY YOURS

#### EXTERIOR COLORS





**INTERIOR COLORS** 



WHEELS



17 X 7.5-INCH, SPLIT 5-SPOKE ALUMINUM-ALLOY WHEELS WITH ALL-SEASON RUN-FLAT PERFORMANCE TIRES

Infiniti has taken care to ensure that the color swatches presented here are the closest possible representations of actual vehicle colors. Swatches may vary slightly due to the printing process and whether viewed in daylight, fluorescent or incandescent light. Please see the actual colors at your local Infiniti Retailer.

\* Additional cost applies for this option. \*\* Q50 Red Sport 400 only. \*\*\* Q50 Red Sport 400 AWD receives 19 x 9-inch front and rear wheels with all-season run-flat performance tires.

#### INTERIOR TRIM



19 X 8.5-INCH, TRIPLE 5-SPOKE ALUMINUM-ALLOY WHEELS WITH ALL-SEASON OR SUMMER RUN-FLAT PERFORMANCE TIRES\*



19 X 9-INCH FRONT, 19 X 9.5-INCH REAR STAGGERED UNIQUE ALUMINUM-ALLOY WHEELS\*\*\* WITH SUMMER RUN-FLAT PERFORMANCE TIRES\*\*

## GENUINE INFINITI ACCESSORIES

The same exacting standards applied to the creation of an Infiniti vehicle go into designing and manufacturing Genuine Infiniti Accessories. With a wide array of quality products designed to integrate seamlessly, you can be assured of a custom fit and finish.<sup>18</sup> For more information and to shop online for Genuine Infiniti Accessories, go to parts.InfinitiUSA.com.

ACCESSORIES SHOWN 19-inch split 5-spoke bright aluminum-alloy wheels, midnight black grille, splash guards, welcome lighting, rear decklid spoiler.









**INFINITI INTERIOR AMBIENT LIGHTING** The warm and engaging glow welcomes you as you get settled. It adds ambiance to the interior and enhances its modern appeal.

**REAR DECKLID SPOILER** Custom-designed for perfect fit and factorymatched color, it enhances your Q50's sporty, aerodynamic appearance.

**STAINLESS STEEL ILLUMINATED KICK PLATES** The Infiniti logo glows softly along the bottom of the front door sills—a signature flourish you and your passenger will appreciate every time you get in.

**CARPETED TRUNK MAT** Moisture resistance and durable construction from high-density, cut-pile carpeting gives it superior spill protection and anti-wear characteristics as it helps guard your cargo area from damage.





**INFINITI 4G WI-FI** Enables you to seamlessly and securely conduct internet activities in stationary or moving vehicles. Your vehicle becomes a roving Wi-Fi hotspot, connecting up to five Wi-Fi-enabled devices to the internet in and around the car.<sup>19</sup>

**CARGO ORGANIZER**<sup>20</sup> Collapsible and constructed of durable and flexible material, it helps keep your packages and other items from moving around while driving. Protecting them and your trunk from damage while reducing clutter.

## SPECIFICATIONS

		Q50 2.0t	Q50 2.0t Premium	Q50 3.0t Premium	Q50 Sport	Q50 Red Sport	Q50 Hybrid Premium
POWER						400	
Engine							
-	ocharged 16-valve Inline 4-cylinder engine, aluminum-alloy block and head with Idle Stop Start	•					
	00 (2997cc), Turbocharged 24-valve engine, aluminum-alloy block and heads with water-cooled			•	•		
	00 (2997cc), Turbocharged 24-valve engine, aluminum-alloy block and heads with water- em, turbo speed sensor and dual water pumps					•	
3.5-liter V6 with Infiniti D	irect Response Hybrid, utilizing a lithium-ion battery and 50 kW electric motor						•
Valvetrain							
	aft (DOHC), 4 valves per cylinder with hydraulic Variable Valve Timing Control System						
	aft (DOHC), 4 valves per cylinder with Tydrautic variable valve Timing Control System	-		•	•	•	_
(CVTCS) optimizes open				Ŭ	Ū	Ŭ	
	aft (DOHC), 4 valves per cylinder with microfinished camshafts. Steel intake and exhaust riable Valve Timing Control System (CVTCS) optimizes opening of intake and exhaust valves						٠
Fuel Economy							
EPA Estimated Fuel Econ	omy (mpg)² (city/highway)—RWD	23/31	23/31	19/29	19/29	20/27	28/34
EPA Estimated Fuel Econ	omy (mpg)² (city/highway)—AWD	22/28	22/28	19/28	18/26	19/26	27/31
Horsepower							
208 hp @ 5,500 rpm		•	•				
300 hp @ 6,400 rpm				•	•		
400 hp @ 6,400 rpm			-			•	-
360 hp (Hybrid System N	let Power)						•
Torque							
258 lb-ft @ 1,500-3,500	rpm	•	•				
295 lb-ft @ 1,600-5,200	rpm			•	•		
350 lb-ft @ 1,600-5,200	rpm					•	
Peak engine 258 lb-ft an	d peak electric motor 214 lb-ft						•
Transmission							
senses driving style and	7-speed automatic with Adaptive Shift Control (ASC). Driver-adaptive learning algorithm adjusts automatic shifting accordingly. Manual shift mode offers sequentially selectable ownshift Rev Matching (DRM)	•	•				
coolers. Driver-adaptive	7-speed automatic with Adaptive Shift Control (ASC) and dual automatic transmission fluid learning algorithm senses driving style and adjusts automatic shifting accordingly. Manual ntially selectable manual gearshifts and Downshift Rev Matching (DRM)			٠	•	٠	٠
Navi Synchronized Adapti	ve Shift Control		0	0	0	0	•
Infiniti Drive Mode Selec	tor settings allow driver to choose between Standard, Sport, Snow, Eco or Personal mode	•	•	•	•	•	•
Hill start assist		•	٠	۰	٠	٠	•
<b>Drive Type</b> Rear-wheel drive							
		•	•	•	•	•	•
Intelligent All-Wheel Driv		0	0	0	0	0	0
HANDLING							
Steering							
Туре	Hydraulic Electronic Power Steering with vehicle-speed-sensitive adjustability	•	•				
	RACK EPS			•	•	•	
	Direct Adaptive Steering			0	0	0	•
Turning diameter	36.7 feet (RWD)	٠	•	٠	٠	٠	٠
	37.4 feet (AWD)	0	0	0	0	0	0
Active Trace Control <sup>21</sup>	Active Trace Control (adjusts vehicle braking and engine torque to help enhance cornering feel)	•	•	•	٠	•	٠

		Q50 2.0t	Q50 2.0t Premium		Q50 Sport	-	Q50 Hybrid Premium
HANDLING (continued)							
Suspension							
Standard Front	Independent, double-wishbone with coil springs over Dual Flow Path® shock absorbers, stabilizer bar	۰	٠	•			
Standard Rear	Independent, multi-link with coil springs over Dual Flow Path® shock absorbers, stabilizer bar	۰	•	•			
Dynamic Digital Suspension Front	Independent, double-wishbone with coil springs over shock absorbers, stabilizer bar. Continuously variable electronically controlled shock absorbers provide high damping force at low frequency vibrations (flat ride) and low damping force at high frequency vibrations (smooth ride)				•	•	
Dynamic Digital Suspension Rear	Independent, multi-link with coil springs over shock absorbers, stabilizer bar. Continuously variable electronically controlled shock absorbers provide high damping force at low frequency vibrations (flat ride) and low damping force at high frequency vibrations (smooth ride)				•	•	
Sport-tuned Front	Independent, double-wishbone with coil springs over double piston shock absorbers, stabilizer bar. Double piston shock absorbers provide high damping force at low frequency vibrations (flat ride) and low damping force at high frequency vibrations (smooth ride)						•
Sport-tuned Rear	Independent, multi-link with coil springs over double piston shock absorbers, stabilizer bar. Double piston shock absorbers provide high damping force at low frequency vibrations (flat ride) and low damping force at high frequency vibrations (smooth ride)						•
Brakes							
Standard (Front/Rear)	12.6 x 1.1-inch ventilated discs/12.1 x 0.6-inch ventilated discs; 4-wheel, 4-channel ABS	•		•			•
Sport	4-piston opposed front calipers with 14.0 x 1.3-inch ventilated discs/2-piston opposed rear calipers with 13.8 x 0.8-inch ventilated discs; 4-wheel, 4-channel ABS				•	•	
Hybrid	Regenerative Braking System						•
Wheels and Times							
Wheels and Tires	17						
Standard	17 x 7.5-inch, split 5-spoke aluminum-alloy wheels with 225/55R17 all-season run-flat performance tires	•	- T	•			
Sport RWD	19 x 8.5-inch, triple 5-spoke aluminum-alloy wheels with 245/40R19 summer run-flat performance tires			0	۰		•
Red Sport 400 RWD	19 x 9.0-inch front and 19 x 9.5-inch rear staggered unique aluminum-alloy wheels with summer run-flat performance tires					۰	
Sport AWD	19 x 8.5-inch, triple 5-spoke aluminum-alloy wheels with 245/40R19 all-season run-flat performance tires			o (AWD)	• (AWD)		(AWD)
Red Sport 400 AWD	19 x 9.0-inch unique aluminum-alloy wheels with all-season run-flat performance tires					• (AWD)	
Spare Tire	Temporary use, T145/70R18			0			
EXTERIOR							
Features							
	llights with Daytime Running Lights and front LED fog lights	•		•			
	its (high/low automatic change)		-	0	0	0	0
	center high-mounted stoplight (CHMSL)	•	•	•	•	•	•
	anagement for low coefficient of drag (Cd) and zero-lift front and rear aerodynamics	•	•	•	•	•	•
UV-reducing solar glass		•	•	•	•	•	•
	moonroof with one-touch auto-open/close, tilt feature and sliding sunshade	0	•	•	•	•	•
	em with door handle touch selective unlocking of driver's door or all doors	•	•	•	•	•	•
	windows using Infiniti Intelligent Key	•	•	•	•	•	•
Remote Engine Start <sup>22</sup>			-	0	0	0	•
	ors with integrated LED turn signal lamp	•	•	•	•	•	•
	rors with reverse tilt-down feature		0	0	•	•	•
	variable intermittent front windshield wipers	•	•	•	•	•	•
Rain-sensing front windshi			0	0	0	0	•
Front door handle courtesy		•	•	•	•	•	•
Rear window defroster with		•	•	•	•	•	•
Dual chrome exhaust finis		•	•	•	•		•
Unique dual exhaust tips w	vith brushed satin finish					•	

Q50 2.0t Q50 2.0t Q50 3.0t Q50 Q50 Q50 Hybrid Premium Premium Sport Red Sport Premium 400

Features						
Infiniti Intelligent Key with Push Button Ignition	•	•	•	•	•	•
Dual Zone Automatic Temperature Control (ATC) system with microfilter	•	٠	٠	•	•	٠
Advanced Climate Control System (ACCS) with auto-recirculation, Plasmacluster® air purifier and Grape Polyphenol Filter®			0	0	0	0
Rear console-mounted air vents and rear floor heater ducts	•	٠	•	•	•	٠
Power windows with illuminated switches and one-touch auto-up/down with auto-reverse feature	•	•	•	•	•	٠
Power door locks with automatic locking feature	•	•	•	•	•	٠
Valet key and trunk lockout feature	•	•	•	•	•	٠
Retained accessory power for windows and moonroof (if equipped)	•	•	•	•	•	•
Sequential welcome lighting illuminated entry system with delayed fade-out	•	•	•	•	•	•
Front sun visors with illuminated vanity mirrors	•	•	•	•	•	•
Dual overhead front map lights with overhead sunglasses storage; rear seat reading lights	•	•	•	•	•	•
Front seatback map pockets; front door pockets	•	•	•	•	•	•
Dual front and rear cup holders and front door bottle holders	•	•	•	•	•	•
Front armrest with storage compartment, two 12-volt power outlets, auxiliary input jacks and two USB connection ports <sup>23</sup>	•	•	•	•	•	•
Fold-down rear-center armrest with cupholders	•	•	•	•	•	•
Battery saver helps prevent accidental discharging if electrical accessories are left on	•		•		•	
Front and rear carpeted floor mats	•	•	•	•	•	
	Ť	Ť	Ŭ	Ū	Ť	
Seating and Trim						
Leather-appointed seating		0	0	•	•	٠
Kacchu aluminum interior trim	٠	٠	٠	•	•	
Maple wood trim			0	0	0	٠
8-way power driver's seat with adjustable manual lumbar support: 8-way power front-passenger's seat	•	•	•			
8-way power driver's seat with adjustable power lumbar support: 8-way power front-passenger's seat		0	0			•
8-way power sport type leather-appointed front seats. Driver's seat power lumbar and power torso support adjustments with manual thigh extension				•	•	
60/40-split folding rear seatbacks		0	0	•	٠	
Dual occupant memory system for driver's seat, mirrors and steering wheel settings, linked to individual Intelligent Keys		0	0	•	•	٠
Entry/exit assist for driver's seat and steering wheel		0	0	•	•	•
Heated front seats		0	0	0	0	•
Heated steering wheel		0	0	0	0	•
Leather-wrapped 3-spoke steering wheel and shift knob with aluminum accent	•	•	•	•	•	•
Aluminum front doorsill kick plates with Infiniti logo	•	•	•	•	•	•
Aluminum-accented pedals and footrest		-		•	•	
Audio and Entertainment System						
6-speaker audio system with high-definition AM/FM radio, CD with MP3 playback capability, Radio Data System (RDS) and speed-sensitive volume control	•					
Infiniti Studio on Wheels® by Bose® 14-speaker Premium Audio System, including 3-way component front door speakers with 10-inch subwoofers and a parcel shelf-mounted subwoofer, CD player with MP3 playback capability, Radio Data System (RDS) and speed-sensitive volume control		•	•	•	•	٠
Infiniti InTouch™ Apps⁵	•	٠	0	•	•	•
Two USB connection ports for iPod® interface, flash drive or other compatible devices <sup>23</sup>	•	٠	•	•	•	•
SiriusXM Satellite Radio with 3-month trial subscription <sup>24</sup>	•	٠	•	•	•	•
Driver's Audio Stage		•	•	•	•	•
Multimedia music playback of digital files from a USB flash drive on WVGA color display <sup>23</sup>		•	0	•	•	•
Steering wheel-mounted audio controls	•	•	•	•	•	•

#### IN

#### SA

#### Sa

	Q50 2.0t	Q50 2.0t Premium	Q50 3.0t Premium	Q50 Sport	-	Q50 Hybri Premium
INTERIOR (continued)					400	
Instrumentation and Driver Controls						
Infiniti InTouch <sup>™</sup> dual display system screens, LCD/VGA 8-inch upper and 7-inch lower color vehicle-information displays <sup>5</sup>			•	•	•	
Infiniti InTuition <sup>™</sup> fully customizable digital environment for audio, climate control, feature displays, IT functions and navigation settings stored in each Infiniti Intelligent Key	•	•	•	•	٠	•
Infiniti Voice Recognition for audio and vehicle information systems		•	•	•	•	
Bluetooth <sup>®</sup> Hands-free Phone System <sup>17</sup>	•	•	•	•	•	•
SiriusXM Travel Link services, including weather, fuel prices, movie times, sports scores and stocks <sup>24</sup>	•	•	•	•	•	•
Energy usage instrument meter with special split-screen viewing display. Direct Response Hybrid® system display shows energy flow and real-time fuel efficiency						•
RearView Monitor <sup>25</sup>	•	•	•	•	•	
Around View <sup>®</sup> Monitor with Moving Object Detection and Front and Rear Parking Sensors <sup>9,10</sup>		0	0	0	0	•
Multi-function trip computer with fuel range and outside temperature display	٠	•	•	•	•	•
Active Noise Control						•
Infiniti InTouch <sup>™</sup> Navigation with Lane Guidance and 3D building graphics <sup>5</sup>		0	0	0	0	•
Infiniti InTouch <sup>™</sup> Services with 1 year of safety, security, and convenience services <sup>5</sup>		0	0	0	0	•
Active Sound Control						•
Fine Vision electroluminescent gauges	•	•	•	•	•	•
Tilt and telescopic steering column	•	•	•			
Power tilt and telescopic steering column		0	0	•	•	•
Solid-magnesium paddle shifters				•	•	-
Auto-dimming inside mirror with HomeLink® Universal Transceiver		•	•	•	•	•
<b>Safety</b> Infiniti Advanced Air Bag System (AABS) includes dual-stage front supplemental air bags with an occupant- classification sensor. Air bag inflation rate depending on crash severity. If the front-passenger's seat is empty, a sensor will deactivate the air bag <sup>16</sup>	•	•	٠	•	•	•
	•		•			
Driver and front-passenger side-impact supplemental air bags <sup>16</sup>		•	•	•	•	
Roof-mounted curtain side-impact supplemental air bags for front and rear-seat outboard occupant head protection <sup>16</sup>	•	•	•	•	•	•
Front seat belts with pretensioners and load limiters, driver's seat Emergency Locking Retractor (ELR) and passenger's seat ELR and Automatic Locking Retractor (ALR)	•	•	۰	•	•	•
Second-row 3-point seat belts with ELR and ALR	•	•	•	•	•	•
Zone Body construction with reinforced passenger compartment and front and rear crumple zones	•	•	•	•	•	•
LATCH System (Lower Anchors and Tethers for CHildren) helps simplify proper installation of compatible child restraint seats	•	•	•	۰	•	•
Brake Assist (BA) <sup>26</sup>	•	•	•	•	•	•
4-wheel Anti-lock Braking System (ABS) with Electronic Brake force Distribution (EBD)	•	•	•	•	•	•
Vehicle Dynamic Control (VDC) <sup>27</sup> with Traction Control System (TCS)	•	•	•	•	•	•
Tire Pressure Monitoring System (TPMS) provides specific information for each tire and low pressure warning <sup>28</sup>	0	•	•	•	•	•
Slide-away brake pedal assembly	•	•	•	•	•	•
Emergency inside trunk release	•	•	•	•	•	•
Approaching Vehicle Sound for Pedestrians (VSP)						•
Front-seat Pre-Crash Seat Belts			0	0	0	0
Backup Collision Intervention (BCI) <sup>15</sup>		0	0	0	0	•
Blind Spot Warning (BSW) System <sup>12</sup>		0	0	0	0	•
Blind Spot Intervention® (BSI®) System <sup>12</sup>			0	0	0	0
Predictive Forward Collision Warning (PFCW) <sup>14</sup>		0	0	0	0	•
Forward Emergency Braking (FEB) <sup>13</sup>		0	0	0	0	•
Lane Departure Warning (LDW) and Lane Departure Prevention (LDP) Systems with Active Lane Control $^{\scriptscriptstyle{ imes},4}$			0	0	0	0

Q50 2.0t	Q50 3.0t Premium	-	Q50 Red Sport	Q50 Hybrid Premium
			400	

Security						
Remote keyless entry system with door handle touch selective unlocking of driver's door or all doors	•	•	٠	٠	٠	٠
Vehicle Security System with Infiniti Vehicle Immobilizer System	٠	•	•	٠	٠	•
Infiniti Intelligent Key backup slot to start vehicle if keyfob battery is depleted	•	•	•	٠	•	•

#### **OPTION PACKAGES**

SAFETY FEATURES (continued)

OPTION PACKAGES						
Moonroof Package Power sliding tinted glass moonroof with one-touch auto-open/close, tilt feature and sliding sunshade	0	۰	۰	۰	۰	٠
<b>Spare Tire Package</b> Temporary spare tire/wheel and jack kit			0			
<b>Leather-appointed Seating Package</b> <i>Requires Driver Assistance Package</i> . Leather-appointed seating (front and rear)		0	0	٠	٠	•
Premium Plus Package 2.0t <i>Requires Illuminated Kick Plates</i> . Memory auto-dimming outside mirrors with reverse link ● Power tilt and telescopic steering wheel with memory and easy entry ● Infiniti InTouch <sup>™</sup> with Navigation with Lane Guidance and 3D building graphics <sup>5</sup> ● Infiniti InTouch <sup>™</sup> Services with 1 year of safety, security, and convenience services <sup>5</sup> ● Navigation Synchronized Adaptive Shift Control ● SiriusXM <sup>®</sup> Traffic <sup>24</sup> ● Voice Recognition for navigation functions ● 60/40 split-folding rear seats with center armrest pass- thru ● Memory front driver seat ● Power lumbar adjustment for front driver seat ● Heated steering wheel ● Heated front seats		0				
<b>Premium Plus Package 3.0t</b> <i>Requires Illuminated Kick Plates.</i> Includes Premium Plus Package 2.0t contents, plus Remote Engine Start <sup>22</sup>			0			
Premium Plus Package 3.0t Sport Requires Illuminated Kick Plates. Infiniti InTouch <sup>™</sup> with Navigation with Lane Guidance and 3D building graphics <sup>5</sup> • Infiniti InTouch <sup>™</sup> Services with 1 year of safety, security, and convenience services <sup>5</sup> • Navigation Synchronized Adaptive Shift Control • SiriusXM <sup>®</sup> Traffic <sup>24</sup> • Voice Recognition for navigation functions • Heated steering wheel • Heated front seats • Remote Engine Start <sup>22</sup>				0	0	
<b>Direct Adaptive Steering</b> <i>Requires 19-inch Sport Tire and Wheel Package on 3.0t Premium. Requires Maple Wood</i> <i>Accent Package on Sport models.</i> Direct Adaptive Steering			0	0	0	•
Technology Package (For 3.0t & Hybrid) Requires Direct Adaptive Steering package on 3.0t models. Requires   Illuminated Kick Plates on Hybrid models.   Adaptive Front lighting System with auto-leveling headlights • High beam assist headlights (high/low automatic change) • Distance Control Assist (DCA) <sup>7</sup> • Blind Spot Intervention <sup>®</sup> (BSI <sup>®</sup> ) System <sup>12</sup> • Front-seat Pre-Crash Seat Belts • Intelligent   Cruise Control (Full-Speed Range) <sup>6</sup> • Lane Departure Warning <sup>4</sup> • Lane Departure Prevention <sup>4</sup> with Active Lane Control <sup>7143</sup> • Advanced   Climate Control System with auto-recirculation, Plasmacluster <sup>®</sup> air purifier and Grape Polyphenol Filter <sup>8</sup> • Eco Pedal			0	0	0	0
Driver Assistance Package Requires Premium Plus Package. Forward Emergency Braking <sup>13</sup> • Predictive Forward Collision Warning <sup>14</sup> • Rain sensing wipers • Around View <sup>®</sup> Monitor with Moving Object Detection and Front and Rear Sonar System <sup>9,10</sup> • Blind Spot Warning <sup>12</sup> • Backup Collision Intervention <sup>15</sup>		0	0	0	0	•
Maple Wood Accent Package Requires Leather-appointed Seating Package on 3.0t Premium. Requires Driver Assistance Package on Sport models. Genuine Maple Wood			0	0	0	٠
1 <b>9-inch Sport Tire and Wheel Package RWD</b> <i>Requires Maple Wood Accent Package.</i> 19 x 8.5-inch, triple 5-spoke aluminum-alloy wheels with 245/40R19 summer run-flat performance tires			0	٠		
19-inch Sport Tire and Wheel Package AWD <i>Requires Maple Wood Accent Package</i> . 19 x 8.5-inch, triple 5-spoke aluminum-alloy wheels with 245/40R19 all-season run-flat performance tires			0	۰		
19-inch Accessory Tire & Wheel Package RWD <i>Requires Maple Wood Accent Package.</i> 19-inch Accessory bright finish aluminum-alloy wheel with summer run-flat tires				0		
<b>19-inch Accessory Tire &amp; Wheel Package AWD</b> <i>Requires Maple Wood Accent Package.</i> 19-inch Accessory bright finish aluminum-alloy wheel with all-season run-flat tires				0		

#### INDIVIDUAL OPTIONS<sup>29</sup>

Splash Guards (4-piece set)	0	0	0	0	0
All-season Floor Mats and Trunk Protector <sup>20</sup>	0	0	0	0	0
Carpeted Trunk Mat, Trunk Net <sup>20</sup> and First Aid Kit	0	0	0	0	0

INDIVIDUAL OPTIONS <sup>29</sup> (continued)	Q50 2.0t	Q50 2.0t Premium	Q50 3.0t Premium	Q50 Sport	-	Q50 Hybrid Premium
Stainless Steel Illuminated Kick Plates (Requires Premium Plus or Sport Premium Plus Package.)		o	0	0	0	0
Infiniti Welcome Lighting		0	0	0	0	0
Interior Accent Lighting		0	0	0	0	0
Rear Decklid Spoiler (Requires Sport Premium Plus Package.)				0	0	

Q50 2.0t Q50 2.0t Premium

# DIMENSIONS

Exterior												
Coefficient of drag (Cd)	0.26	0.26	0.26	0.26	0.26	0.28	0.29	0.26	0.28	0.28	0.26	0.26
Overall length (inches)	188.3	188.3	188.3	188.3	188.3	189.1	189.1	188.3	189.1	189.1	188.3	188.3
Overall width (inches)	71.8	71.8	71.8	71.8	71.8	71.8	71.8	71.8	71.8	71.8	71.8	71.8
Overall height (inches)	57.2	57.2	57.2	57.2	56.8	56.8	56.8	57.2	57.2	57.2	56.8	57.2
Wheelbase (inches)	112.2	112.2	112.2	112.2	112.2	112.2	112.2	112.2	112.2	112.2	112.2	112.2
Track width (inches)–Front/Rear	60.8/61.6	60.8/61.6	60.8/61.6	60.8/61.6	60.8/61.8	60.4/61.4	60.6/61.4	60.8/61.8	60.4/61.4	60.4/61.6	60.4/61.4	60.4/61.4

#### Interior

Headroom with moonroof (inches)–Front/Rear	39.5/36.8	39.5/36.8	39.5/36.8	39.5/36.8	39.5/36.8	39.5/36.8	39.5/36.8	39.5/36.8	39.5/36.8	39.5/36.8	39.5/36.8	39.5/36.8
Headroom without moonroof (inches)–Front/Rear	40.2/37.5	_	40.2/37.5	_	_	_	_	_	_	_	_	_
Legroom (inches)–Front/Rear	44.5/35.1	44.5/35.1	44.5/35.1	44.5/35.1	44.5/35.1	44.5/35.1	44.5/35.1	44.5/35.1	44.5/35.1	44.5/35.1	44.5/35.1	44.5/35.1
Shoulder room (inches)–Front/Rear	56.7/56.1	56.7/56.1	56.7/56.1	56.7/56.1	56.7/56.1	56.7/56.1	56.7/56.1	56.7/56.1	56.7/56.1	56.7/56.1	56.7/56.1	56.7/56.1
Hip room (inches)–Front/Rear	53.2/52.5	53.2/52.5	53.2/52.5	53.2/52.5	53.2/52.5	53.2/52.5	53.2/52.5	53.2/52.5	53.2/52.5	53.2/52.5	53.2/52.5	53.2/52.5
Weight and Capacity												
Passenger volume-with moonroof (cubic feet)	100.0	100.0	100.0	100.0	100.0	100.0	100.0	100.0	100.0	100.0	100.0	100.0
Passenger volume-without moonroof (cubic feet)	101.9	—	101.9	—	—	—	—	—	—	_	—	—
Cargo volume (cubic feet)	13.2	13.2	13.2	13.2	13.5	13.5	13.5	13.5	13.5	13.5	9.4	9.4
Curb weight (lbs)	3666	3705	3798	3838	3707	3822	3853	3886	3996	4005	3994	4166
Weight distribution (percent) (front/rear)	54/46	54/46	55/45	55/45	56/44	56/44	56/44	58/42	57/43	57/43	54/46	55/45

Headroom without moonroof (inches)–Front/Rear	40.2/37.5	_	40.2/37.5	_	_	_	_	_	_	_	_	_
Legroom (inches)–Front/Rear	44.5/35.1	44.5/35.1	44.5/35.1	44.5/35.1	44.5/35.1	44.5/35.1	44.5/35.1	44.5/35.1	44.5/35.1	44.5/35.1	44.5/35.1	44.5/35.1
Shoulder room (inches)-Front/Rear	56.7/56.1	56.7/56.1	56.7/56.1	56.7/56.1	56.7/56.1	56.7/56.1	56.7/56.1	56.7/56.1	56.7/56.1	56.7/56.1	56.7/56.1	56.7/56.1
Hip room (inches)–Front/Rear	53.2/52.5	53.2/52.5	53.2/52.5	53.2/52.5	53.2/52.5	53.2/52.5	53.2/52.5	53.2/52.5	53.2/52.5	53.2/52.5	53.2/52.5	53.2/52.5
Weight and Capacity												
Passenger volume-with moonroof (cubic feet)	100.0	100.0	100.0	100.0	100.0	100.0	100.0	100.0	100.0	100.0	100.0	100.0
Passenger volume-without moonroof (cubic feet)	101.9	—	101.9	_	—	_	—	—	—	_	—	—
Cargo volume (cubic feet)	13.2	13.2	13.2	13.2	13.5	13.5	13.5	13.5	13.5	13.5	9.4	9.4
Curb weight (lbs)	3666	3705	3798	3838	3707	3822	3853	3886	3996	4005	3994	4166
Weight distribution (percent) (front/rear)	54/46	54/46	55/45	55/45	56/44	56/44	56/44	58/42	57/43	57/43	54/46	55/45
Fuel capacity (gallons)	20.0	20.0	20.0	20.0	20.0	20.0	20.0	20.0	20.0	20.0	17.8	17.8

This brochure is intended for general descriptive and informational purposes only. It is subject to change and does not constitute an offer, representation or warranty (express or implied) by Nissan North America, Inc. Interested parties should confirm the accuracy of any information in this brochure as it relates to a vehicle directly with Infiniti Retailer before relying on it to make a purchase decision. Nissan North America, Inc., reserves the right to make changes, at any time, without prior notice, in prices, colors, materials, equipment, specifications, and models and to discontinue models or equipment. Due to continuous product development and other pre- and post-production factors, actual vehicle, materials and specifications may vary from this brochure. Some vehicles shown with optional equipment. See the actual vehicle for complete accuracy. Availability and delivery times for particular models or equipment may vary. Specifications, options and accessories may differ in Hawaii, U.S. territories and other countries. For additional information on availability, options or accessories, see your Infiniti Retailer or visit Infiniti website.

a delevery times for particular models or equipment may vary. Specifications, options and accessories may differ in Hawaii, U.S. territories and other countries. For additional information on availability, options of accessories every our findit life table or or stellar for additional barry (560 3 cm Premium) (260 5 cm Premium) (260 5

Q50 2.0t	Q50 2.0t	Q50 3.0t	Q50	Q50 Red Sport	Q50 3.0t	Q50	Q50 Red Sport	Q50 Hybrid	Q50 Hybrid
AWD	Premium AWD	Premium	Sport	400	Premium AWD	Sport AWD	400 AWD	Premium	Premium AWD