SAFARI TRIM LEVELS



Safari SLT Standard interior equipment includes six-way power driver's seat, AM/FM stereo with cassette and CD player, rear air conditioning and rear heat plus all the SLE features.



Safari SLE Standard equipment includes seating for eight, overhead console with multifunction LED readout, AM/FM stereo with cassette and more. See specifications.



Safari Conversion Van Conversion vans are supplied to GMC dealers by outside manufacturers independent of GMC. See page 24 for information on alterations and warranties.



Safari SLT



Safari SLE

Safari SLT Standard exterior equipment includes brushed aluminum wheels, remote keyless entry, dual electronic outside mirrors, roof-mounted luggage rack, dutch doors with rear window defogger plus all the SLE features. Safari SLE Standard exterior equipment includes lower body cladding, dual foldaway mirrors with electronic control, automatic daytime running lamps with automatic headlamps and more. See specifications on page 22 for more details.



Safari Conversion Van¹



Safari Cargo Van

Safari Conversion Van Conversion vans are supplied to GMC dealers by outside manufacturers independent of GMC. See page 24 for information on alterations and warranties. Safari Cargo Van With a side access height of 46.8," a rear access width of 57.2" and a load floor length of more than eight feet, the Safari cargo van offers as much as 170.4 cubic feet of cargo space and can accommodate even the bulkiest cargo with relative ease.







Chrome Appearance With matching center cap, standard on SLE models.

Styled Steel Wheel
With chrome center cap,
available on SL models.





Steel Wheel With gray center cap, standard on SL models.

Wheel Styles With a wide choice of wheels from which to select, you can tailor the look of your Safari to match the exterior appearance or your personal tastes.

 $^{\rm 1}{\rm Shown}$ with conversion supplied by an independent supplier. See page 24 for information about alterations and warranties.

Color and Trim: Combinations



Solid Paint Treatment
Standard on all SL, SLE and SLT models.



Two-Tone Paint Treatment

Available on all SLE models and on SLE and SLT models.

	INTERIOR COLORS				INTERIOR COLORS		
EXTERIOR COLORS, Solid	Medium Neutral	Medium Dark Pewter	Navy	TWO-TONE COLORS, Lower	Medium Neutral	Medium Dark Pewter	Navy
Cadet Blue Metallic	SL	SL	SL	with Dark Bronzemist Metallic	SLT, SLE		
				with Light Autumnwood Metallic	SLT, SLE		SLE
				with Silvermist Metallic		SLT, SLE	SLE
Copper Metallic	SLT, SLE, SL	SLT, SLE, SL		with Dark Bronzemist Metallic	SLT, SLE		
				with Light Autumnwood Metallic	SLT, SLE		
				with Silvermist Metallic		SLT, SLE	
Dark Bronzemist Metallic	SLT, SLE, SL	SLT, SLE, SL		with Light Autumnwood Metallic	SLT, SLE		
Forest Green Metallic	SL	SL		with Dark Bronzemist Metallic	SLT		
				with Light Autumnwood Metallic	SLT, SLE		
				with Silvermist Metallic		SLT, SLE	
Ivory White	SLT, SLE, SL	SLT, SLE, SL	SLE, SL	with Dark Bronzemist Metallic	SLT, SLE		
				with Light Autumnwood Metallic	SLT, SLE		
				with Silvermist Metallic		SLT, SLE	SLE
Light Autumnwood Metallic	SLT, SLE, SL			with Dark Bronzemist Metallic	SLT, SLE		
				with Silvermist Metallic	SLT		
Light Toreador Red Metallic	SL	SL		with Dark Bronzemist Metallic	SLT, SLE		
				with Light Autumnwood Metallic	SLT, SLE		
				with Silvermist Metallic		SLT, SLE	
Medium Dark Teal Metallic	SLT, SLE, SL	SLT, SLE, SL		with Dark Bronzemist Metallic	SLT, SLE		
				with Light Autumnwood Metallic	SLT, SLE		
				with Silvermist Metallic		SLT, SLE	
Silvermist Metallic	SLT	SLT, SLE, SL	SLE, SL				
Storm Grey Metallic	SL	SL	SL	with Dark Bronzemist Metallic	SLT, SLE	SLT, SLE	
				with Light Autumnwood Metallic	SLT, SLE	SLT, SLE	
				with Silvermist Metallic	SLE	SLT, SLE	SLE

All colors are basecoat-clearcoat for high gloss and durable finish.

Color and Trim: Interior. Exterior



Medium Dark Pewter Ultrasoft Leather




Medium Neutral Ultrasoft Leather



Cadet Blue Metallic



Copper Metallic



Medium Dark Pewter Deluxe Cloth



Dark Bronzemist Metallic



Forest Green Metallic



Ivory White



Medium Dark Pewter Custom Cloth



Navy Custom Cloth



Light Autumnwood Metallic



Light Toreador Red Metallic



Medium Neutral Deluxe Cloth



Medium Dark Teal Metallic



Silvermist Metallic



Storm Gray Metallic

Equipment: Interior

Interior			
S = Standard A = Available	SL	SLE	SLT
AIR BAGS			
Driver and front passenger ¹	S	S	S
AIR CONDITIONING			
Front (non-CFC refrigerant)	S	S	S
Front and rear (non-CFC refrigerant); includes 105-amp generator	А	А	S
AUDIO SYSTEMS			
AM/FM stereo, seek and scan, digital clock and 6-speaker system (UM7)	S		
AM/FM stereo with cassette, seek and scan, digital clock and 8-speaker system (UM6)	Α	S	
AM/FM stereo with cassette, seek and scan, digital clock, auto reverse, automatic tone control, speed sensitive volume, Theftlock* security device and 8-speaker system (ULO)	А		
AM/FM stereo with compact disc player, seek and scan, digital clock, random select, automatic tone control, speed sensitive volume, Theftlock security device and 8-speaker system (UNO)	A	А	A
AM/FM stereo with cassette and compact disc player, seek and scan, digital clock, auto reverse, random select, automatic tone control, speed sensitive volume, Theftlock security device and 8-speaker system (UPO)	A	A	S
CARGO NET			
Located in the rear compartment area	Α	S	S
CHILD SEAT TOP TETHER ANCHOR	S	S	S
CHILD SECURITY SLIDING DOOR LOCK			
Located at rear edge of sliding door	S	S	S
CIGARETTE LIGHTER	S	S	S
CONSOLE, OVERHEAD			
Includes four adjustable reading lamps, dome lamp, two storage compartments and garage door opener compartment, and LED displays of fuel economy, fuel used and remaining, elapsed time, outside temperature, trip meter and compass	A	S	S
CUPHOLDERS			
Two in front, one in center and two in rear	S	S	
Two in front, three in center and four in rear (8-passenger seating only)			S
Two in front, one in center and four in rear (7-passenger seating only)			А

	SL	SLE	SLT
DOOR PANELS			
Interior-colored Custom Cloth window sills, carpet lower and side reflectors	S	S	
Interior-colored Deluxe Cloth window sills, carpet lower and side reflectors			S
FLOOR COVERING			
Full-length, interior-colored carpet on wheel housings and floor	S	S	S
FLOOR MATS			
Front and rear interior-colored rubber floor mats for all seating positions	Α	S	S
GAUGES			
Speedometer, odometer, trip odometer, voltmeter, fuel level, oil pressure and engine temperature gauges	S	S	S
HEADLAMP WARNING			
Lights-on warning tone	S	S	S
HEADLINER			
Interior-colored cloth	S	S	S
HEATER/DEFOGGER			
Includes rear heater ducts and side window defoggers	S	S	S
HEATER, REAR	А	Α	S
HOMELINK TRANSMITTER ²			
Includes programmable 3-channel universal remote for a compatible garage door opener, security lighting, estate gate, etc. (requires overhead console)		A	А
LIGHTING			
Illuminated entry with 20-second dome lamp delay	S	S	S
Three dome lamps (front, center and rear), stepwell lamps, glovebox lamp and ashtray lamp	S		
Four adjustable reading lamps (front), two adjustable reading lamps (center), one dome lamp (rear), stepwell lamps, glovebox lamp and ashtray lamp (includes overhead console)	А	S	S
MIRROR, REARVIEW			
With day and night feature	S	S	S
POWER DOOR LOCKS (includes driver lockout prevention)	Α	S	S
POWER OUTLETS, DUAL			
Located on passenger side of engine cover	S	S	S
POWER OUTLET, REAR			
Located on driver side, near floor at rear of vehicle	S	S	S

Equipment: Interior.Mechanical

Interior (continued)			
S = Standard A = Available	SL	SLE	SLT
POWER WINDOWS			
Includes express-down feature on driver window	Α	S	S
RADIO CONTROLS, CENTER SEAT			
Six function controls, dual headphone jacks and dual volume controls (ULO and UPO radios only)		А	А
SAFETY BELTS, FRONT			
Height-adjustable outboard seating position lap and shoulder belts	S	S	S
SAFETY BELTS, CENTER AND REAR			
Outboard seating position lap and shoulder belts with child comfort guides, and center seating position lap belts	S	S	S
SEAT FABRIC			
Custom Cloth	Α	S	
Deluxe Cloth			S
Ultrasoft leather seating areas			Α
SEATS, FRONT			
Reclining high-back bucket seats with integrated head restraints, adjustable driver's lumbar support, map pockets and armrest	S	S	S

	SL	SLE	SLT
SEATS, CENTER			
Removable 3-passenger bench	S	S	
Removable 3-passenger bench with fold-down center console, including dual cupholders			S
Two reclining high-back bucket seats with dual armrests and integrated head restraints	Α	А	
Two reclining high-back bucket seats with dual armrests and adjustable head restraints			А
SEATS, REAR			
Removable 3-passenger bench	S	S	
Removable 3-passenger bench with fold-down center console, including dual cupholders			S
SEATS, POWER (not available with vinyl seats)			
6-way power driver seat	Α	Α	S
6-way power driver and passenger seats	Α	Α	Α
STEERING WHEEL			
Custom steering wheel in Graphite	S	S	
Leather-wrapped sport steering wheel in Graphite		Α	S
Tilt capability and cruise control	Α	S	S
SUN VISORS			
With driver- and passenger-side visor mirrors and extenders	S		
TOP TETHER ANCHOR	S	S	S

Mechanical			
S = Standard A = Available	SL	SLE	SLT
ALL-WHEEL DRIVE	Α	Α	Α
BATTERY RUNDOWN PROTECTION	S	S	S
BRAKE/TRANSMISSION SHIFT INTERLOCK			
Automatic transmission safety feature	S	S	S
BRAKES			
Four-wheel antilock braking system	S	S	S
COLD CLIMATE PACKAGE			
Includes engine block heater and antifreeze protection to -40 degrees Fahrenheit	А	А	А
COOLANT			
Long-life engine coolant (up to 5-year/150,000-mile change interval) ³	S	S	S
DIFFERENTIAL, LOCKING REAR	А	А	А

	SL	SLE	SLT
EXHAUST			
Aluminized stainless steel muffler and tailpipe	S	S	S
ON-BOARD DIAGNOSTICS, SECOND GENERATION	S	S	S
PASSLOCK THEFT DETERRENT SYSTEM	S	S	S
POWER STEERING, VARIABLE POWER ASSIST	S	S	S
RETAINED ACCESSORY POWER	S	S	S
STEERING COLUMN			
Energy-absorbing steering column	S	S	S
TRAILERING EQUIPMENT			
6-wire harness	S	S	S
Heavy duty trailering package, including weight-distributing hitch and 8-wire harness	А	А	А
TOW/HAUL FEATURE	S	S	S

¹ Always use safety belts and proper child restraints, even with air bags. See the *Owner's Manual* for more safety information and refer to "A Note on Child Safety" on page 24.
² Operation of system requires the purchase of a receiver from HomeLink.

³ Maintenance needs vary with different uses and driving conditions. See the *Owner's Manual*.

Equipment: Exterior . Specifications: Engine

Exterior			
S = Standard A = Available	SL	SLE	SLT
BODYSIDE CLADDING			
Located on lower portion of vehicle		S	S
BODYSIDE MOLDING			
Gray body-side with bright insert	Α		
BUMPER, FRONT			
Body-colored	S	S	S
BUMPER, REAR			
Body-colored with black step pad	S	S	S
CENTER HIGH-MOUNTED STOP LAMP	S	S	S
DAYTIME RUNNING LAMPS with automatic headlamp control	S	S	S
DOORS, REAR			
Cargo	S	S	Α
Dutch with alternate liftgate door and rear washer/wiper	Α	Α	S
GRILLES AND HEADLAMPS			
Flash to pass headlamps	S	S	S
Gray grille and headlamp bezels with single sealed halogen headlamps	S		
Deluxe grille with composite halogen headlamps and bright trim		S	S
LUGGAGE RACK			
Roof-mounted, black	Α	S	S
MIRRORS			
Dual foldaway, black	S		
Dual foldaway with electronic control, black	Α	S	S

	SL	SLE	SLT
REMOTE KEYLESS ENTRY (with panic alarm)			
Includes two remotes (requires power locks)	А	S	S
RUNNING BOARDS		Α	Α
SIDE DOOR BEAMS			
Driver, passenger and sliding door	S	S	S
TIRES, FOUR			
All-season blackwall steel-belted radial tires	S	S	S
All-season white outlined letter steel-belted radial tires	Α	Α	Α
TIRE AND WHEEL, SPARE			
Compact size, located under floor at rear of vehicle	S	S	S
WHEELS			
Steel wheel with metal center cap	S		
Styled Steel wheel	Α		
Chrome appearance wheel	Α	S	
Brushed aluminum wheel	Α	Α	S
WINDOW EQUIPMENT			
Glass, light-tinted Solar-Ray® on all windows	S		
Glass, deep-tinted Solar-Ray, except windshield & front doors	Α	S	S
Intermittent windshield wipers/washer	S	S	S
Intermittent rear window wiper/washer (rear dutch door models only)	S	S	S
Rear window defogger (rear dutch door models only)	Α	Α	S
Swing-out glass for side sliding door window and driver-side front quarter window	S		S
Swing-out glass for side sliding door window, rear door windows and driver-side front quarter window		S	А

A NOTE ON CONVERSION VANS: Your GMC dealer can help you select from a wide range of conversion packages available for Safari, or can even help you design your own custom conversion, using GMC quality-approved conversion manufacturers. Ask your dealer about Safari models and packages that make it conversion-ready. See *An

important note about alterations and warranties" on page 24.
For specification details and other equipment available, see your GMC dealer. Some of the available features listed here may be included in, or ordered only with, specific marketing packages or special packages.

Engine	
ENGINE	Vortec 4300
FUEL TYPE	Gasoline
CAPACITY/CONFIGURATION/CYLINDERS	4.3L V6
ORDERING CODE	L35
CUBIC INCH DISPLACEMENT	262
BORE AND STROKE (mm)	101.60 x 88.39

COMPRESSION RATIO	9.2:1
VALVE TRAIN	Overhead valve
FUEL DELIVERY	Sequential fuel injection
SAE NET HORSEPOWER @ RPM	190 @ 4400
SAE NET TORQUE @ RPM (lb-ft)	250 @ 2800

Specifications: Standard Tech Data. Trailering. Dimensions

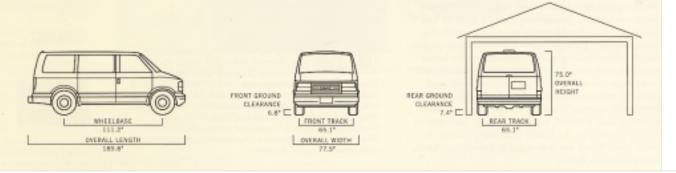
Standard	MODEL TYPE	Rear-Wheel Drive	All-Wheel Drive
Technical Data	GROSS VEHICLE WEIGHT RATING (lbs)	5950	6100
reemmrear bata	FRONT SUSPENSION	Independent coil springs	Independent torsion bars
	Axle capacity (lbs)	2800	3050
	Spring capacity (lbs)	2800	-
	Torsion-bar capacity (lbs)	=	3050
	REAR SUSPENSION	Single-stage steel spring	Single-stage steel spring
	Axle capacity (lbs)	3150	3150
	Spring capacity (lbs)	3150	3150
	BRAKES	Front disc/rear drum with 4-wheel antilock	Front disc/rear drum with 4-wheel antilock
	TRANSMISSION	Electronic 4-speed automatic with overdrive	Electronic 4-speed automatic with overdrive
	STEERING	Variable power assist	Variable power assist
	FUEL TANK CAPACITY	27 gallons	27 gallons
	DELCO® FREEDOM® BATTERY, CCA	600	600
	ALTERNATOR	100 amps	100 amps

Tr	аi	I e	r i	n a	Data
	ч.			9	Dutu

DRIVE TYPE	AXLE RATIOS	MAXIMUM TRAILER WEIGHT
REAR-WHEEL DRIVE	3.23	5100
	3.42	5600
	3.73	6000
ALL-WHEEL DRIVE	3.42	5300
	3.73	5800

Maximum trailer weight ratings are calculated assuming a standard equipped base vehicle plus driver. The weight of optional equipment, passengers, cargo and required trailering equipment will reduce the maximum trailer weight your truck can tow. Trailer tongue weight should be 10 to 15% of total loaded trailer weight. See the *GMC Trailering Guide* for further details.

Dimensions



A Note On Child Safety Children generally are safer if they are secured in a rear seat using the appropriate child safety seats and restraints, which is why General Motors recommends that child safety seats be properly secured in a vehicle's rear seat. Never place a rear-facing infant restraint in the front seat of any vehicle equipped with an active air bag. See the Owner's Manual and child safety seat instructions for more safety information. Always wear safety belts, even with air bags.

Safari Has Many Standard Safety Features, Including:

Occupant Protection Equipment. Lap/shoulder belt, rear outboard. Adjustable upper belt anchors, front outboard. Driver and front passenger air bags. Side door beams. Child security door locks, sliding side door. Child comfort guides, center and rear outboard shoulder belt. Safety belt cinch capability for child seats. Tether anchor.

Crash Avoidance Equipment. Four-wheel antilock brake system. Brake/transmission shift interlock. Automatic daytime running lamps. Door warning lights or reflectors. Halogen headlamps. Maintenance-free battery. Tires with built-in tread wear indicators. Audible brake lining wear indicators with front disc brakes. Side window defogger, front. Tinted glass windshield.

Theft Deterrence Equipment. Laser-etched VIN plate. Marked body parts. Passlock theft deterrent system. Steering column lock. Single two-sided key system. Remote hood release.

Trailering With Your Safari Safari is built strong and durable to handle the demands of towing. Certain equipment that prepares Safari for trailering is standard: variable power assist steering, power brakes, a large fuel tank, a 100-amp alternator, a front stabilizer bar, special transmission oil and engine oil coolers. For other available traileringrelated equipment, talk to your dealer. You'll need a hitch, of course. In addition, if you plan to tow frequently, you should equip your Safari with the available towing package (RPO Z82), which includes a weight-distributing hitch platform and a heavy duty eight-wire electrical harness. Also required with this package are a hitch ball, mounting head, and equalizing and anti-sway assemblies—available through aftermarket sources. If you have any questions about trailering with a Safari, before you buy, feel free to ask your dealer for the GMC Trailering Guide. Be sure to read it and use it as a guide before you hitch a trailer to your Safari.

A Word About This Brochure We have tried to make this brochure comprehensive and factual. We reserve the right, however, to make changes at any time and without notice, in prices, colors, materials, equipment, specifications, models and availability. Information may have been updated since the time of printing. Please check with your GMC dealer for complete details. GMC reserves the right to lengthen or shorten the model year for any product for any reason, or to start and end model years at different times.

Assembly GMC models and their components are assembled or produced by different operating units of General Motors, its subsidiaries or suppliers to General Motors worldwide. We sometimes find it necessary to produce GMC models with different or differently sourced components than originally scheduled. Since some options may be unavailable when your vehicle is assembled, we suggest you verify that your vehicle includes the equipment you ordered, or, if there are changes, that they are acceptable to you. GMC regularly sends its dealers useful GMC product service bulletins. To obtain these bulletins, ask your dealer or call I-800-GMC-8782.

Engines GMC vehicles are equipped with engines produced by different operating units of General Motors, its subsidiaries or suppliers to General Motors worldwide.

On The Web See more of Safari on our website: www.safari.gmc.com

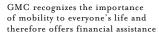
- · More photos and information
- · Hot links to related subjects and features
- · Spec out your own vehicle
- · Convenient dealer locator
- · Pricing guide

Or call I-888-4A SAFARI (I-888-427-2327).



© 1999 GM Corp. All rights reserved. Buckle Up, America! Safari, GM, GMC, the GMC logo, Delco, Freedom, Solar-Ray, Passlock,

Commitment Plus and Design, and The GM Card are registered trademarks of General Motors Corporation. Do one thing. Do it well, and Vortec are trademarks of General Motors Corporation. Theftlock is a registered trademark of Delco Electronics Corporation. GMAC is a registered trademark of General Motors Acceptance Corporation. HomeLink is a registered trademark of the Prince Corporation.



to persons with disabilities through the General Motors Mobility Program. This program can provide up to \$1000 reimbursement toward the cost of aftermarket mobility adaptive equipment for drivers or passengers when installed or reinstalled on any eligible purchased or leased new GM vehicle. For details and free resource information, call I-800-323-9935 (TTY users: I-800-833-9935).

GMC is proud to be a partner in Roadside As conservation with The Nature Conservancy, an organization dedicated to protecting the diversity of life on Earth. GMC contributes both money and trucks to

support this worthwhile organization.



GMC backs your new vehicle with its no deductible, Bumper to Bumper limited warranty. The entire vehicle is warranted

for repairs, including parts and labor, to correct problems in materials or workmanship, for three years or 36,000 miles, whichever comes first (except normal maintenance). The warranty covers towing to the nearest GMC dealership, and there is no deductible for warranty repairs during the warranty period. The warranty transfers automatically with vehicle ownership during the warranty period. GMCs are designed and built to resist corrosion. All body sheet-metal components are warranted against rust-through corrosion for six years or 100,000 miles, whichever comes first. Application of additional rust-inhibiting materials is not required, and none is recommended. See your GMC dealer for terms and conditions of these limited warranties. An important note about alterations and warranties: Installations or alterations to the original equipment vehicle (or chassis) as distributed by General Motors are not covered by the General Motors New Vehicle Limited Warranty. The special body company, assembler, equipment installer or upfitter is solely responsible for warranties on the body or equipment and any alterations (or any effect of the alterations) to any of the parts, components, systems or assemblies installed by GM. General Motors is not responsible for the safety or quality of design features, materials or workmanship of any alterations by such suppliers.



GMC supports the National Safe Kids Campaign,* a grassroots program dedicated to promoting child passenger safety.

Qualified approved customers can conveniently arrange GMAC® leasing and financing right at your GMC dealership. For more information, see your dealer or call I-800-32-SMART.



The GM MasterCard gives you an important financial advantage, GM Card Earnings. GM Card Earnings can be used to purchase or lease a new GM car or truck (excludes Saturn, Saab, EVI). Card mem-

bers receive 5% in earnings on any GM Card purchase - accumulating up to \$500 per account year. That's over and above any other discount or incentive. Call I-800-8GM-CARD.

COMMITMENT PLUS

From the owner orientation—and full tank of gas—you receive when you take possession of your Safari to the 24-hour Roadside Assistance, Courtesy Transportation and Travel Benefits, Commitment Plus is a portfolio of owner privileges that lasts throughout your warranty. For expert product information, Roadside Assistance or other services, call 1-800-GMC-8782.

GMC Orientation

Thorough introduction
to your Safari
Complimentary full
tank of fuel







Courtesy Transportation¹

- Free one-way shuttle (up to 10 miles away)
- •Reimbursement for alternate transportation (for overnight service)

PREMIUM Roadside Assistance

·Warranty towing, flat tire change, jumpstarts and more ·Available around the clock





Travel Benefits

- ·Trip routing service
- Reimbursement for trip interruption (for warranty repairs)²

¹Discuss the details with your dealer when making an appointment. ²See your GMC dealer or call 1-800-GMC-8782 for complete details, including conditions and restrictions.