

ADVANCING A LEGENDARY

TRADITION.

Over 60 years ago, a challenge was issued to automotive manufacturers across the country: Build a compact, lightweight, highly capable vehicle for use by the armed forces. The development of the Willys MB sprang from that challenge. Its spirited performance and heroic nature were the beginning chapters in the storybook legend of the Jeep® Brand.

Each year, Jeep engineers and designers work together to

advance the tradition of rugged versatility that began in 1941. That tradition inspires innovative features that drove the development of the 2002 Jeep Liberty. The unique new energy of Liberty, along with the strength of the tried-and-true Wrangler and the prowess of Grand Cherokee, the most capable Jeep vehicle ever,

future of the Jeep Brand. On-road.

Off-road. Any road.



4/6
QUALITY AND AUTHENTICITY



14 INDOORS



4WD SYSTEM



16
X/SE
SPECIFICATIONS



10 POWER



18
SPORT/SAHARA
SPECIFICATIONS



12 OPEN AIR



20/22
ACCESSORIES
AND PROVISIONS





CREATED WITH EXCELLENCE AND INTEGRITY.

HIGH ALTITUDE. Colorado's Pikes Peak, 14,110 feet, where the summit typically is 30 degrees cooler than the base. EXTREME HUMIDITY. Corpus Christi, Texas, where the air is so thick, sweat doesn't evaporate. SEARING HEAT. California's Death Valley, where a 201°F ground temperature — 11 degrees short of water's boiling point — has been recorded. FRIGID COLD. Fairbanks, Alaska, where subzero temperatures can continue for weeks.

Only the most severe conditions are enlisted to create Jeep® vehicles. These punishing on- and off-road trials include some of the original arsenal of tests used to qualify Jeep vehicles for military use at the Aberdeen, Maryland Proving Grounds. Why go to such extremes? Because the sturdier body and chassis components that emerge from this aggressive testing will help you in off-road situations, to be sure, but they'll also prove valuable when you hit a pothole, navigate deep snow or traverse washboard gravel roads every day. It's all part of advancing a legendary tradition that's sixty years running. But it's only part of the story.

After testing, approved designs are assembled with a single-minded goal: to produce the highest-quality sport-utility



Look for this symbol throughout this catalog. Next to it, a keyword is listed. This means more detailed content is available on our Web site. To view it, go to jeep.com and enter the keyword in the designated area.

vehicles in the world. For the workers at Toledo Assembly II, where Jeep Wrangler is built, the following engineering, design and build processes help ensure quality:

- · Daily Customer Satisfaction Audits
- Physical audits where vehicles are torn apart and each weld is examined for consistency
- Dedicated Quality Technicians empowered to break off the line to address quality issues
- Daily testing of Wranglers in the following areas: A/C cool-down, shaker tests that simulate various road conditions, gloss and distinctness of image in the paint shop, and water testing for soft and hardtop sealing

Crafted to the highest standards, like the heroic Willys MB that started it all, Jeep vehicles today are built to persevere—and endure.

Grand Cherokee Limited shown in Black. Liberty Limited Edition shown in Bright Silver. Wrangler Sport shown in Flame Red.





LEGEND

LIVES IN WRANGLER.

for the adventurous soul.

As the direct descendant of the legendary Willys MB, Jeep® Wrangler stands apart from a crowd of imitators. With its signature vertical grille and round headlamps leading the way, the icon of the Jeep Brand looks and acts like no other. "The signature four-wheeler, is all," Four Wheeler magazine said. "Top off, windshield folded down on the hood, low range, low gear. That's when you know you're wheelin'." Choose Wrangler X for excitement and extreme adventure. Along with SE, Sport and Sahara, Wrangler X is the perfect companion



The Wrangler X, with standard 190-horsepower 4.0L Power Tech I-6 engine, five-speed manual transmission and AM/FM stereo radio with cassette player, can really take you places.



California's Rubicon Trail, one of the toughest off-road adventures in North America, is its proving ground. A true test of man and machine, with massive boulders and oppressively tight passageways, the Rubicon feeds on a steady diet of sheetmetal and frayed nerves. Wrangler knows the Rubicon. As a rite of passage, Wrangler prototypes made the crossing and haven't stopped since. With over 60 years of cumulative research and development, Wrangler's resumé rings true. Its proven transfer case, powerful engines with plenty of low-end torque, low axle ratios, and maximized approach, departure and breakover angles mean that real fun and adventure are a rock crawl away. The authentic 4x4, the original ... Jeep Wrangler for 2002.









Jeep. Jamboree access is one of the spectacular benefits of being a Jeep vehicle owner. There are over 30 Jamboree weekends scheduled for 2002, with a variety of skill levels to challenge you and your vehicle. Out on the trail you'll be treated to an unforgettable driving—and life—experience.

Camp Jeep* is the ultimate family gathering — three days of unforgettable outdoor fun, adventure and entertainment. Crafted exclusively for Jeep owners, there are activities for every kind of enthusiast; 4x4 trail rides, survival skills workshop, Jeep 101 instructional courses, engineering roundtables, children's activities, kayaking clinics, mountain biking, tubing — and the list goes on. To create memories for years to come, schedule soon for Camp Jeep 2002.

To request a 2002 Jeep Jamboree Guidebook call (800) 925-JEEP. For information on Camp Jeep, call (800) 789-JEEP. For more information on both, visit us at jeep.com.



LEAD THE PACK WITH COMMAND-TRAC.

As you start up the Mohawk Trail, your mind drifts ... you remember your first off-road event at a Jeep. Jamboree. Getting up before sunrise, the early morning mist rising over the trees, your 4x4 going over seemingly impossible obstacles. Wrangler won your heart that day.

You've continued to see what's out there — because you've got the one that can take you. Whether rock climbing or camping in the backcountry, you're never far away from experiencing a world others only dream about.









The spirit of a true rock climber resides under the skin of every Wrangler. Its stout transfer case features authentic low-range 4WD operation, axle ratios are geared low enough for rock crawling, and generous approach (44.3 degrees), breakover (25.4 degrees) and departure (32.1 degrees) angles make coming and going easy.

Wrangler X shown in Solar Yellow.

With a history of proven four-wheel-drive (4WD) performance, the extremely capable Wrangler can take you there and back with Command-Trac.®

For off-road confidence, Wrangler's standard "shift-onthe-fly" part-time 4WD system is easy to engage. Whenever extra traction is needed, simply move the classic floorshifter from 2H (two-wheel drive) to 4H (4WD high-range) at speeds up to 55 mph. When dry pavement resumes, just reverse the process to disengage 4WD, putting the transfer case back into 2WD.

Underneath, Wrangler's Quadra-Coil™ suspension system delivers a smooth, comfortable highway ride. To get a working definition of traction - the art of keeping all four tires securely planted on terra firma - venture off-road on some rocky terrain. Front and rear coil springs are mounted to a rigid frame, allowing incredible articulation. Live solid axles with front and rear upper and lower control arms, stabilizer bars and gas-charged shock absorbers provide confidence off-road like no other. "The Wrangler will always be the perfect four-wheeler to get you from the Rubicon Trail to Ruby's Fish Shack in the woods," AutoWeek magazine said.



All Jeep® prototypes must pass the rigors of Jeep durability testing — off-road and on. One of the extreme off-road test cycles includes repeatedly fording more than 20 inches of water. Wrangler Sahara shown in Shale Green.



POWERFUL

PASSION FOR ADVENTURE.

Whether you want to commune with nature to rejuvenate your soul, or trek to your favorite fishing hole, Wrangler's ready when you are. "Perhaps no other sport utility best represents the idea of wind in your hair, go-anywhere ability and flat out freedom than the Jeep. Wrangler," said Automobile Magazine. "The Wrangler encourages drivers to seek out hills, mud and nature, and to find out what lies beyond the next mountain."



The "Go-Devil" engine, with its superb power and torque, helped Willys win the contract for vehicles to be used in World War II. Today, with twice the power and substantially more torque than the original, Wrangler's 2.5L Power Tech I-4 engine is supremely capable of tackling your next off-road adventure.

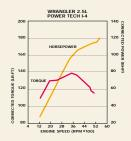


The 4.0L Power Tech I-6 has efficiency, reliability and durability thanks to a rail coil distributorless ignition system, an efficient "splitter vane" water pump, less restrictive exhaust manifold and durable multilayer steel exhaust gasket.

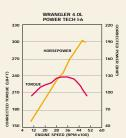
Tough and reliable, Wrangler's robust engines have plenty of low-end torque to get you where you want to go. The 4.0L Power Tech I-6 engine (standard on X, Sport and Sahara) harnesses 190 horse-power and 235 pound-feet of torque. That's plenty for steep hill climbs and for brisk acceleration on the open road. With a peak horsepower in the 4,600-rpm band, Wrangler has optimum passing power when you need it.

The spark that drives the rugged Wrangler SE to off-road adventure is a tried-and-true 2.5L Power Tech I-4 engine, reigning in 120 horsepower and 140 pound-feet of torque.

These smooth, powerful engines were designed and field tested for the torque required to climb hills and mountains with ease.



Wrangler's 2.5L Power Tech I-4 engine delivers 120 horsepower @ 5,400 rpm and 140 lb-ft of torque @ 3,500 rpm.



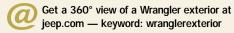
Wrangler's 4.0L Power Tech I-6 engine delivers 190 horsepower @ 4,600 rpm and 235 lb-ft of torque @ 3,200 rpm.





Wrangler Sport shown in Sienna.

Wrangler's torque-rich engines are a perfect fit with the Mopar Accessories hitch receiver that can be purchased and installed at your Jeep, dealer. The 4.0L Power Tech I-6 engine can confidently haul up to 2,000 pounds when so equipped. That's plenty of pull for a lightweight boat or a pair of jet skis for some weekend fun at the lake. The 2.5L Power Tech I-4 can also tow up to 2,000 pounds when teamed with the five-speed manual transmission, and 1,000 pounds with the three-speed automatic. And because your favorite boat launch may lie beyond the pavement, Jeep engineers have thoroughly trailer-tested Wrangler off-road to confirm accurate towing capabilities.



Wrangler Sport shown in Amber Fire.


FREEDOM

TO BREATHE.


The Appalachian Trail in the Great Smoky Mountains is calling your name. Remove the soft top, fold down the front windshield and let the sun shine in. Wrangler's open-air access lets you drink in the scenery — the majestic beauty that revives your soul. Finally, you reach the top — and like a salmon swimming upstream to the rapids of its birthplace, you're overwhelmed with a feeling that says, "I'm home."

Wrangler offers multiple ways for you to open up and commune with nature. Four Wheeler magazine described Wrangler as "a breath of fresh air in a world polluted with all-wheel drive pretenders." Breathe in life with Wrangler's choice of tops. All are durable, removable, and easy to clean. The standard soft top is made of a tough,

vinyl-coated cotton/poly-blend and features two quick-release header latches up front for ease of use when unlatching and lowering the soft top. The optional hardtop offers the ultimate in four-season protection. With the Dual-Top option, available on Sport and Sahara, you get both — for the best of both worlds.



Wrangler's four-ply soft top features available deep-tinted windows (standard on Sahara) and an exclusive door frame design that protects you from the elements and helps reduce wind noise. Easy to install and remove, you're always just a few short minutes away from "wind-in-your-hair" freedom. In harsh weather conditions, a hardtop can't be beat. Wrangler Sport shown in Steel Blue.







Secure your valuables in the optional Add-A-Trunk, a functional 2.5 cubic feet of lockable storage space — even with the top down. Flip over the Add-A-Trunk top and you'll find a convenient tailgate tray complete with two cup holders.



Purposeful and practical, Wrangler Sahara's interior can take you to your next adventure in style and comfort. Standard is a leather-wrapped two-spoke tilt steering wheel, Trailcloth high-back, body-conforming front bucket seats (in Dark Green and Camel) with lateral supports, air conditioning, seatback storage pouches, fully padded Sport Bar in matching Camel, and front carpeted floor mats.

Properly secure all cargo.





WIDEN YOUR HORIZONS.

Finally, you've arrived at your destination, atop a mountain in the scenic Idaho Panhandle National Forest. You sweep your eyes across a beautiful vista, overlooking Idaho and Montana. Thanks to your Wrangler and your spotting partner, you begin settling in for the show. After folding down the standard four-ply soft top and front windshield, you've got the best seat in the house for one of nature's featured late afternoon movies: Sunset at Silver Valley. If you're lucky, it will be a double feature, with the Northern Lights and Milky Way. Who says drive-ins aren't alive and well?



Get in shape for a great escape with

Wrangler. Whether it's off-road adventure in the mountains or camping in the High Sierras — you can escape the pressures of everyday life in comfort with Wrangler. Reclining cloth bucket seats have lateral support wings to help hold you tight for off-road ventures. The rear seat offers you the ultimate flexibility — fold it or just take it out. A mini-floor console is standard on X, SE and Sport. For Sahara, it's a full-floor center console (with subwoofer) for your favorite CDs and four generous cup holders (two front, two rear) for your beverages. Getting there doesn't have to be rough.

For 2002, Wrangler's available premium sound system features two new tweeters (shown) for crystal-clear high-range response. Pumping up the bass is a 50-watt power amplifier and full-floor center console sub-woofer. With two Sound Bar speakers (shown) and two instrument panel-mounted midrange speakers, seven speakers shower your ears with your favorite tunes. Use the unique toggle switch balance knob to custom tailor the sound for the best acoustics and ultimate sweet spot.



INDOORS



Thanks to removable carpet, water-resistant seat fabrics and drain plugs in the floor, Wrangler's interior can be hosed out after your offroad adventures.



Wrangler's Sentry
Key* Engine
Immobilizer uses
onboard electronics
and a circuit chip
in the key to prevent the engine
from starting
without a valid
ignition key.



Standard off-road capable air bags* are designed not to deploy during jarring off-road driving. A standard weatherized on/off switch lets you disengage the passenger air bag if a child is riding in the front seat.



Felt but not seen; the available eight-inch subwoofer (standard on Sahara) is nicely tucked away in the full-floor center console.

Purposeful, practical and functional; everything in Wrangler is where it should be — within reach. Wrangler Sport instrument panel shown in Camel.





*Certified to Federal Regulations that allow less forceful front air bags. Always use seat belts. Children 12 and under can be in the front seat only with the front-passenger air bag turned off and correctly using an infant or child restraint system, or a seat belt that is right for their age and size.



Patriot Blue Pearl Coat \cdot X (shown), SE



Amber Fire Pearl Coat \cdot X (shown), SE



Steel Blue Pearl Coat \cdot X (shown), SE



Sienna Pearl Coat · X (shown), SE



Stone White \cdot X (shown), SE



Flame Red \cdot X (shown), SE



Silverstone Metallic \cdot X (shown), SE



Solar Yellow \cdot X (shown), SE



Black · X (shown), SE



Shale Green Metallic \cdot X (shown), SE

Top Colors



Black



Tan



Sutton vinyl, standard on SE. Shown in Agate, also available in Camel.



Nomad cloth, standard on X, optional on SE. Shown in Camel, also available in Agate.

Wheels



15-inch Styled Steel Standard on SE.



15-inch Full-Face Steel Standard on X. Also available in the Full-Face Wheel and Tire Group on X and SE.



15-inch Ecco Cast Aluminum Available in the Ecco Wheel and Tire Group on SE. Also available in the Wheel Plus Group on X.

X/SE Specifications





EXTERIOR DIMENSIONS (inches unless or	therwise specified)
Length	
Wheelbase	93.4
Overall Length	152.0
Overhang, front/rear	24.1/35.2
Width	
Track, front/rear	58.0/58.0
Overall Width	66.7
Height	
Overall Height	70.9
Ground Clearance (at curb weight)	
Approach Angle/Departure Angle	44.3/32.1
Breakover Angle	25.4
Running Ground Clearance	10.0

INTERIOR DIMENSIONS (inches unless otherwise specified)

Head Room, front/rear	
Soft Top	42.3/40.6
Hardtop	40.9/39.4
Leg Room, front/rear	41.4/34.9
Shoulder Room, front/rear	51.9/57.3
Hip Room, front/rear	51.0/43.5
Cargo Volume (cu ft) Soft top/Hardtop	
Behind Rear Seat	11.5/11.1
Rear Seat Tumbled	38.9/37.7
Rear Seat Removed	55.2/53.5
Seating Capacity (Std/Max)	2/4

9 1 7	
CAPACITIES/WEIGHTS	
Fuel Tank (gal)	19.0
Cooling System (qt)	
2.5L Power Tech I-4	14.1
4.0L Power Tech I-6	14.5
Base Curb Weight (lb)	
2.5L Power Tech I-4	3,094
4.0L Power Tech I-6	3,294
Payload Capacity	
(with all occupants and cargo)	800(1)
Maximum Gross Vehicle Weight Rating (lb)	4,450

POWER TRAIN

Engines	2.5L	4.0L
	Power Tech I-4	Power Tech I-6
Horsepower, SAE net @ rpm	120 @ 5,400	190 @ 4,600
Torque, net lb-ft @ rpm	140 @ 3,500	235 @ 3,200
Displacement, cu in (cc)	150 (2,464)	242 (3,958)
Bore x Stroke, in (mm)	3.88×3.19	3.88×3.41
	(98.4 x 81.0)	(98.4 x 86.7)
Compression Ratio	9.2:1	8.8:1

POWER TRAIN (continued)

Fuel System	Sequential multipoint	
,	electronic fuel injection	

Transmissions

Standard 5-speed manual with overdrive and synchronized forward gears; hydraulically assisted, adjustment-free clutch (9.125" with 2.5L and 10.5" with 4.0L)

Optional 3-speed automatic with lockup

torque converter

Gear Ratios, :1	5-speed manual (2.5L I-4)	5-speed manual (4.0L I-6)	3-speed automatic (2.5L/4.0L)
1st	3.93	4.04	2.74
2nd	2.33	2.33	1.54
3rd	1.45	1.38	1.00
4th	1.00	1.00	_
5th	0.85	0.78	_
Reverse	4.74	3.75	2.20
Axle Ratio, :1	$4.11^{(2)}$	$3.07^{(2)}$	$3.73/3.07^{(2)}$

FOUR-WHEEL-DRIVE SYSTEM

Command-Trac® NV231	Part-time; two speed with shift-on-the-fly; includes low-range (2.72:1); single-lever transfer case mode operation	

BODY/SUSPENSION/CHASSIS			
Body Design	Body-on-frame with rectangular-shaped tubular steel frame; includes reinforced body mounts, transfer case shield/frame and gusseted box section crossmembers		
Quadra-Coil™	Front - Live solid axle with four locating arms,		
Suspension	coil springs, track and stabilizer bars, steering damper and gas-charged shock absorbers; 2,200-lb gross axle weight rating Rear – Live solid axle with four locating arms coil springs, track and stabilizer bars and gas-charged shock absorbers; 2,600-lb gross axle weight rating		
	*		

Limited-slip rear axle differential includes synthetic axle lubricant (not available on SE) Trac-Lok Rear Differential Power-assisted recirculating ball, 14:1 ratio Steering 3.0, lock-to-lock Turns **Turning Diameter** 32.8 ft, curb-to-curb

Front — Hydraulic, power-assisted, low-drag ventilated disc brakes; composite steel; 11.0" **Brake System**

rotor diameter

Rear – Hydraulic, power-assisted, self-adjusting drum brakes (9.00" x 2.50"); composite steel

Antilock brake system, 3-channel with four wheel-speed sensors



 ⁷⁷⁵ with Dual-Top option.
 3.73.1 axle ratio included with each of the following features: 2.5L Power Tech
 I-4 engine with 3-speed automatic; high altitude requirement; Trac-Lok and ABS ordered together.

X/SE Standard Features and Options

SE Standard Features (Package A)

Air Bags* - Next Generation multistage driver and front-passenger, includes weatherized front-passenger air bag on/off switch

Alternator - 117-ampere

Axle Ratio - 4.11:1

Battery - 500-ampere, maintenance-free

Brakes - Front disc/rear drum

Child Seat Restraint — User-ready top-tether anchors to minimize movement of compatible aftermarket child seats

Console – Mini-floor center with 2 cup holders

Doors - Half-hard with zip-out windows

Engine - 2.5L Power Tech I-4

Fender Flares and Rock Sills - Black

Fuel Tank - 19-gallon, composite, driver-side filler and tethered cap

Glass - Light-tinted windshield

Glove Box - Locking

Instrument Cluster - Gauges: 100-mph speedometer, tachometer,odometer, trip odometer, electrical system voltmeter; fuel level, oil pressure, engine coolant temperature; indicator parking brake, ABS, turn signals, high-beam headlamp, seat belts, air bags, low fuel, check engine/emissions

Lighting, Exterior — Headlamps, seven-inch round sealed-beam halogen with chrome bezels

Interior - Courtesy lamp, located on the driver's side below the instrument panel

Mirrors, Exterior – Dual, manual-folding, black

Interior — Rearview day/night

Seat Belts - Three-point Unibelt for all seating positions, front height-adjustable

Seats - Sutton vinyl, front-reclining high-back bucket seats with passenger tip-and-slide

Skid Plates - Fuel tank and transfer case

Steering Wheel - Soft-feel

Tires – P205/75R15 Goodyear Wrangler RT/S, black sidewall, all-terrain and P225/75D15 compact spare

Top - Four-ply, easy-folding, soft

Transmission - Five-speed manual with Clutch-Starter Interlock (cannot start engine until clutch pedal is applied)

Wheels – 15"x6" Styled Steel

 ${\bf Wiper\,System-} \ {\bf Variable, intermittent}$

SE A Package Options

Air Conditioning[†] - Manual temperature controls

Engine Block Heater

Floor Mats - Front, carpeted

Seat – Fold-and-Tumble $^{\text{TM}}$ rear seat (includes rear seat, cargo area and wheelhouse carpet)

Sound System - AM/FM stereo radio with cassette player and four speakers (two in the instrument panel and two mounted in the overhead sound bar)

Tire - Full-size spare with matching wheel

Tow Hooks – Two front, one rear

Transmission – 3-speed automatic with Brake-Park Interlock (cannot shift out of Park after engine start until brake pedal is applied) **Wheels** – Full-Face Wheel and Tire Group, includes P225/75R15 outline

white letter, all-terrain tires with matching spare tire and wheel

SE N Package Standard Features (Includes All SE A Package Standard Features, and the following:)

Seat – Fold-and-Tumble rear seat (includes rear seat, cargo area and wheelhouse carpet)

Sound System - AM/FM stereo radio with cassette player and four speakers (two in the instrument panel and 2 mounted in the overhead sound bar)

SE N Package Options (Includes All SE A Package Options, and/or the following:)

Add-A-Trunk - 2.5 cubic feet of lockable storage with integrated tailgate trav

Convenience Group – Includes additional courtesy lamp under instrument panel, engine compartment lamp and full center console

Doors - Full hard doors with roll-up windows

Seats - Nomad cloth

Sound System – AM/FM stereo radio with CD player and four speakers (two speakers in the instrument panel and two midrange speakers mounted in the overhead sound bar)

Spare Tire Cover

Speed Control – Electronic with steering wheel-mounted controls (includes leather-wrapped steering wheel)

Steering Group – Includes height-adjustable steering column, and leather-wrapped steering wheel

Top - Hardtop, includes full hard doors with roll-up windows, rear

wiper/washer and rear defroster Wheels - Ecco Wheel and Tire Group, includes P225/75R15 outline

white letter, all-terrain tires with matching spare tire and wheel

- * Certified to the Federal Regulations that allow less forceful front air bags. Always use seat belts. Children 12 and under can be in the front seat only with the front-passenger air bag turned off and correctly using an infant or child restraint system.
- [†] There are special cooling requirements for non-factory installed air conditioning. Failure to follow these requirements may invalidate warranty.
- * Included with high-altitude requirement or when Trac-Lok and ABS ordered together.

X Standard Features

(Includes All SE Standard Features, with the following changes:)

Axle Ratio - 3.07:1

Clutch - 10.5" diameter

Engine - 4.0L Power Tech I-6

Seats - Nomad cloth

Tires – P215/75R15 Goodyear Wrangler RT/S, vertically serrated band,

black sidewall all-terrain

Wheels - 15"x7" Full-Face Steel

X Options

(Includes All SE Options, and/or the following:)

Antilock Brakes (ABS) - 4-wheel

Axle Ratio* - 3.73:1

Deep-Tint Windows - Rear quarter and liftgate

Differential – Rear, Trac-Lok limited-slip (requires full-size spare tire) Wheel Plus Group — Includes AM/FM stereo radio with CD player, seven speaker sound (full center console-mounted subwoofer, two midgrade speakers and two tweeters in instrument panel and two midrange speakers mounted in the overhead sound bar) and Ecco Wheel and Tire Group (requires Convenience Group)





Patriot Blue Pearl Coat \cdot Sport



 ${\bf Amber\ Fire\ Pearl\ Coat\cdot Sport}$



Steel Blue Pearl Coat \cdot Sport



Sienna Pearl Coat · Sahara (shown), Sport



Stone White · Sahara (shown), Sport



 $Flame\ Red \cdot Sport$



 $Silverstone\ Metallic \cdot Sport$



 $Solar\,Yellow \cdot Sport$



Black · Sahara (shown), Sport



Shale Green Metallic • Sahara (shown), Sport

Top Colors



Black



Tan



Nomad cloth, standard on Sport. Shown in Camel, also available in Agate.



Trailcloth, standard on Sahara. Available only in Dark Green/Camel.

Wheels



15-inch Full-Face Steel Standard on Sport.



15-inch Ecco Cast Aluminum Available in the Ecco Wheel and Tire Group on Sport.



15-inch Canyon Cast Aluminum Standard on Sahara. Also available in the 30-inch Tire and Wheel Group on Sport.

SPORT/SAHARA Specifications





EXTERIOR DIMENSIONS (inches unless otherwise specified)
Length
Wheelbase 93.4
Overall Length 152.0
Overhang, front/rear 24.1/35.2
Width
Track, front/rear 58.0/58.0
Overall Width 66.7
Height
Overall Height 70.9
Ground Clearance (at curb weight)
Approach Angle/Departure Angle 44.3/32.1
Breakover Angle 25.4
Running Ground Clearance 10.0

INTERIOR DIMENSIONS (inches unless otherwise specified)

Head Room, front/rear	
Soft Top	42.3/40.6
Hardtop	40.9/39.4
Leg Room, front/rear	41.4/34.9
Shoulder Room, front/rear	51.9/57.3
Hip Room, front/rear	51.0/43.5
Cargo Volume (cu ft) Soft top/Hardtop	
Behind Rear Seat	11.5/11.1
Rear Seat Tumbled	38.9/37.7
Rear Seat Removed	55.2/53.5
Seating Capacity	4

CAPACITIES/WEIGHTS	
Fuel Tank (gal)	19.0
Cooling System (qt)	
4.0L Power Tech I-6	14.5
Base Curb Weight (lb)	
4.0L Power Tech I-6	3,294
Payload Capacity	
(with all occupants and cargo)	800(1)
Maximum Gross Vehicle Weight Rating (lb)	4,450

POWER TRAIN

Engine	4.0L	
_	Power Tech I-6	
Horsepower, SAE net @ rpm	190 @ 4,600	
Torque, net lb-ft @ rpm	235 @ 3,200	
Displacement, cu in (cc)	242 (3,958)	
Bore x Stroke, in (mm)	3.88×3.41	
	(98.4 x 86.7)	
Compression Ratio	8.8:1	

POWER TRAIN (continued)

Fuel System	Sequential multipoint electronic fuel injection
Transmissions	Standard 5-speed manual with overdrive and synchronized forward gears; hydraulically assisted, adjustment-free clutch (10.5") Optional 3-speed automatic with lockup
	torque converter

Gear Ratios, :1	5-speed manual	3-speed automatic
1st	4.04	2.74
2nd	2.33	1.54
3rd	1.38	1.00
4th	1.00	_
5th	0.78	_
Reverse	3.75	2.20
Axle Ratio, :1	$3.07^{(2)}$	$3.73/3.07^{(2)}$

FOUR-WHEEL-DRIVE SYSTEM	
Command-Trac® NV231	Part-time; two speed with shift-on-the-fly; includes low-range (2.72:1); single-lever transfer case mode operation

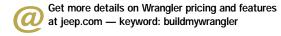
BODY/SUSPENSION/CHASSIS

BODA/2025EN2ION/CHA22I2		
Body Design	Body-on-frame with rectangular-shaped tubular steel frame; includes reinforced body mounts, transfer case shield/frame and gusseted box section crossmembers	
Quadra-Coil™	Front — Live solid axle with four locating	
Suspension	arms, coil springs, track and stabilizer bars, steering damper and gas-charged shock absorbers; 2,200-lb gross axle weight rating Rear – Live solid axle with four locating arms, coil springs, track and stabilizer bars and gas-charged shock absorbers; 2,600-lb gross axle weight rating	
Trac-Lok Rear Differential	Limited-slip rear axle differential includes synthetic axle lubricant	
Steering	Power-assisted recirculating ball, 14:1 ratio	
Turns	3.0, lock-to-lock	
Turning Diameter	32.8 ft, curb-to-curb	
Brake System	Front – Hydraulic, power-assisted, low-drag ventilated disc brakes; composite steel; 11.0" rotor diameter Rear – Hydraulic, power-assisted, self-adjusting drum brakes (9.00" x 2.50"); composite steel	

four wheel-speed sensors

Antilock brake system,(3) 3-channel with





 ⁷⁷⁵ with Dual-Top option.
 3.73:1 axle ratio included with each of the following features: Dana 44-3 rear axle; high altitude requirement; 30° Tire and Wheel Group with 5-speed manual; Trac-Lok and ABS ordered together.
 Not available with Dana 44-3 rear axle.

SPORT/SAHARA Standard Features and Options

Sport Standard Features

Air Bags* – Next Generation multistage driver and front-passenger, includes weatherized front-passenger air bag on/off switch

Alternator — 117-ampere

Axle Ratio — 3.07:1

 ${\bf Battery-500}\hbox{-ampere, maintenance-free} \\ {\bf Brakes-Front\ disc/rear\ drum}$

Child Seat Restraint - User-ready top-tether anchors to minimize movement of compatible aftermarket child seats

Convenience Group - Includes additional courtesy lamp under instrument panel, engine compartment lamp and full center console with 4 cup holders, 2 for front passenger and 2 for rear passenger, locking storage bin and storage tray

Doors - Full hard doors with roll-up windows

Fender Flares and Rock Sills - Black

Glass – Light-tinted windshield

Glove Box - Locking

Instrument Cluster - Gauges: 100-mph speedometer, tachometer, odometer, trip odometer, electrical system voltmeter; fuel level, oil pressure, engine coolant temperature; indicator parking brake, ABS, turn signals, high-beam headlamp, seat belts, air bags, low fuel, check engine/emissions

Lighting, Exterior - Headlamps, seven-inch round sealed-beam halogenwith chrome bezels and fog lamps, two bumpermounted round-halogen

Interior -Courtesy lamp, located on the driver's side below the instrument panel

Mirrors, Exterior - Dual, manual-folding, black

Interior - Rearview day/night

Seat Belt - Three-point Unibelt for all seating positions, front height-adjustable

Seats — Fold-and-Tumble™ rear (includes rear seat, cargo area and wheelhouse carpet)

Nomad cloth with front reclining high-back buckets and passenger tip-and-slide

Skid Plates - Fuel tank and transfer case

Sound System - AM/FM stereo radio with cassette player and four speakers (two in the instrument panel and two midrange mounted in the overhead sound bar)

Tire - P215/75R15 Goodyear Wrangler RT/S, vertically serrated band, black sidewall all-terrain

- Full-size spare with matching wheel

Top – Four-ply, easy-folding, soft **Tow Hooks** – Two front, one rear

Transmission - Five-speed manual with Clutch-Starter Interlock (cannot start engine until clutch pedal is applied)

Wheels - Full-Face Steel

Wiper System - Variable, intermittent

Sport Standard Features

Add-A-Trunk - 2.5 cubic feet of lockable storage with integrated tailgate tray

Air Conditioning - Manual temperature controls

Antilock Brakes (ABS)* - Four-wheel

Axle - Dana 44-3 heavy-duty rear (includes 3.73:1 axle ratio, not available with ABS)

Axle Ratio[§] − 3.73:1

Deep-Tinted Windows - Rear quarter and lift gate

Differential - Rear, Trac-Lok limited-slip

Doors – Half-hard with zip-out windows

Engine Block Heater

Floor Mats - Front, carpeted

Sentry Key® Engine Immobilizer — Theft-deterrent system with encoded kev. Includes 2 kevs

Sound System – AM/FM stereo radio with CD player

Spare Tire Cover (not available with 30-inch Tire and Wheel Group) Speakers - Seven, including a full-center storage console-mounted subwoofer, two speakers in the instrument panel, two tweeters in the instrument panel and two midrange speakers mounted in the overhead sound bar (requires Convenience Group)

Sport Options (cont.)

Speed Control - Electronic with steering wheel-mounted controls (includes leather-wrapped steering wheel)

Steering Group — Includes height-adjustable steering column and leather-wrapped steering wheel

Steps - Bodyside

Tires — P225/75R15 Goodyear Wrangler GS-A, outline white letter all-terrain - 30-inch Tire and Wheel Group, includes heavy-duty suspension and

30"x9.5" R15 LT Goodyear Wrangler GS-A, outline white letter, all-terrain tires with matching spare tire and wheel Top — Hardtop, includes rear wiper/washer, rear defroster and deeptinted quarter and liftgate windows

— Dual Top, includes hardtop and soft top, with matching colors Transmission - Three-speed automatic with Brake-Park Interlock (cannot shift out of Park after engine start until brake pedal is applied) Wheels – Ecco Wheel and Tire Group, includes P225/75R15 outline white letter, all-terrain tires with matching spare tire and wheel - Canyon Cast Aluminum (included in 30-inch Tire and Wheel Group)

- Certified to the Federal Regulations that allow less forceful front air bags. Always use seat belts. Children 12 and under can be in the front seat only with the front-passenger air bag turned off and correctly using an infant or child restraint system.
- There are special cooling requirements for non-factory installed air conditioning. Failure to follow these requirements may invalidate warranty. Not available with the Dana 44-3 rear axle.
- § Included with each of the following features: Dana 44-3 rear axle; high altitude requirement; 30-inch Tire and Wheel Group with 5-speed manual; Trac-Lok and ABS ordered

Sahara Standard Features (Includes All Sport Standard Features, and/or the following:)

Air Conditioning - Manual temperature controls Deep-Tinted Windows – Rear quarter and liftgate Fender Flares and Rock Sills – Body color

Floor Mats - Front, carpeted

Seats – Trailcloth with storage pouches located on the back of front seats Sentry Key Engine Immobilizer – Theft-deterrent system with encoded key. Includes two keys

Sound System – AM/FM stereo radio with CD player

Speakers - Seven, including a full-center storage console-mounted subwoofer, two speakers in the instrument panel, two tweeters in the instrument panel and two midrange speakers mounted in the overhead sound bar

Sport Bar Cover - Color-keyed, Camel

Steering Group — Includes height-adjustable steering column and leather-wrapped steering wheel

Steps - Bodyside

Tires - 30-inch Tire and Wheel Group

Wheels - Canyon Cast Aluminum (included in 30-inch Tire and Wheel Group)

Sahara Options

Add-A-Trunk – 2.5 cubic feet of lockable storage with integrated tailgate trav

Antilock Brakes (ABS)* - four-wheel

Axle - Dana 44-3 heavy-duty rear (includes 3.73:1 axle ratio, not available with ABS)

Axle Ratios - 3.73:1

Differential — Rear, Trac-Lok limited-slip

Doors – Half-hard with zip-out windows

Engine Block Heater

Tops - Hardtop, includes rear wiper/washer, rear defroster and deep-tinted quarter and liftgate windows

— Dual Top, hardtop and soft top, with matching colors

Transmission - Three-speed automatic with Brake-Park Interlock (cannot shift out of Park after engine start until brake pedal is applied)



DEDICATION TO DETAIL.

THAT'S A MOPAR DIFFERENCE.

Genuine Mopar Accessories are carefully developed by a DaimlerChrysler engineering team. Painstaking attention is paid to quality at each step of the process, from design, engineering and safety standards, to materials, installation and testing. To top it off, Mopar Accessories are backed by a comprehensive warranty.* That's a Mopar Difference you'll recognize and appreciate for years down the road.



Sound Deck Subwoofer — Want to really rock your Wrangler? Covering both lows and highs is a proven 8-inch subwoofer and two premium tweeters in a custom enclosure. Completely in sync with your Wrangler's electrical system, the 49-watt built-in amplifier provides clean, crisp, defined power. In the midrange, two upgraded midrange speakers for the instrument panel provide the ultimate in stereo imaging. Available in colors to match your Wrangler's interior, the Sound Deck can fold forward when additional cargo space is needed. Features exclusive Jeep, logo.



Molded Bug Deflector — Be kind to your local bugs and get a sturdy, shatter-resistant deflector. The deflector has a wraparound style that creates an airstream to help direct bugs and other road debris up and away from hood and windshield — without adversely affecting wiper operation.



Deluxe Antitheft Tire Cover — Made of foss-backed denim fabric with heavy-duty zipper, this cover helps protect the spare tire from the elements.



Tubular Light Bar — Custom designed, installs directly onto the windshield frame and includes mounting tabs for up to four Mopar Off-Road Lights (in-vehicle wiring and lights sold separately). Bar will not affect the operation of Wrangler's soft top and is prewired for easy installation. Shown in Chrome.

* When installed on a DaimlerChrysler vehicle that is within the Basic Limited Warranty period, Mopar Accessories are covered by either the 3-year/36,000-mile Basic Limited Warranty, or the 12-month/12,000-mile Mopar Basic Limited Warranty, whichever is more favorable to you. This warranty is backed by thousands of DaimlerChrysler Motors Corporation dealerships throughout the country. See your dealer for full details.



Liberty Limited Edition shown with Chrome Grille, T-Hood Cover, Roof-Mount Bike Carriers, Molded Running Boards and Chrome Wheels. Wrangler Sport shown with Tubular Front Bumper, Tubular Light Bar, Off-Road Lights, Fog Lights and Aluminum Wheels. Grand Cherokee Limited shown with Molded Brush Guard and Premium Running Boards.

 $^{^\}dagger$ This product is designed solely to enhance the appearance of the vehicle. Since its safety characteristics are limited, it is not intended to prevent injury or damage in the event of an accident.

THE MARK OF SERIOUS

JEEP ENTHUSIASTS.

There are Jeep owners, and there are Jeep enthusiasts. How do you spot the difference? Look for their official Jeep Provisions, of course. Each Provisions item is carefully chosen to reflect the active lifestyles and distinctive tastes of Jeep enthusiasts. From wearables to luggage, bicycles to boomboxes, we offer a wide variety of exclusive Jeep gear you'll be proud to give – and happy to receive. To request the latest copy of the Jeep Provisions catalog, call (800) 789-JEEP or visit jeep.com.




Jeep CD Boombox — Now you can take the tunes with you — anywhere. Features include: splash- and shock-resistant case; tire-tread bottom; AM/FM radio and programmable compact disc and cassette player.



Jeep T-Shirt — A classic Jeep T-shirt is tough to beat. All sizes feature heavyweight 100 percent preshrunk cotton with double-needle sleeves, bottom hems, and necklines and shoulders that are taped to resist stretching. A must for any Jeep purist.



Jeep Hats/Sunglasses — To stay cool or look cool, you can depend on Jeep hats and sunglasses. The popular hats are made of 100 percent cotton. To help you enjoy the summer sun without a worry, get a pair of our scratchand impact-resistant sunglasses made of high-quality polycarbonate lenses that feature 100 percent UV protection.





Jeep Keowee Kayak — Ride the rapids in this stable and comfortable kayak that's built for all-day fun. Kit includes: kayak, paddle and a fully illustrated manual for the beginning or experienced sea kayaker.

Jeep Mountainboards — You provide the slope, we'll provide the adventure. Designed for peak performance in rugged conditions, the hottest new stick on the planet is completely human-powered and gravity-driven for living life without limits.

Wrangler TSi Mountain Bike — Extremely capable in rugged terrain, the Wrangler TSi mountain bike features a lightweight, all-aluminum 18-inch frame with adjustable front and rear suspension. A mega-range 24-speed Shimano component system allows you to go virtually anywhere.





BASIC LIMITED WARRANTY

At DaimlerChrysler Corporation, our commitment to complete customer satisfaction is evident in every sport-utility vehicle we sell. Long after a vehicle is driven away from the showroom, we will be there to ensure that our customers remain pleased with every new-vehicle purchase. To prove this commitment, all Jeep® vehicles are covered by the 3/36 Basic Limited Warranty* which includes a 3-year/36,000-mile (whichever comes first) Limited Warranty† and Roadside Assistance† for 3 years or 36,000 miles. Roadside Assistance provides 24-hour, 7-day-a-week Emergency Road Service, contacted by a nationwide toll-free number. A 5-year or 100,000-mile Outer-Panel Rust-Through Limited Warranty covers the cost of all parts and labor needed to repair exterior sheet metal panels if perforated by corrosion. The 3/36 Basic Limited Warranty stays with the vehicle, transferring automatically to subsequent owners at no cost during the warranty period.

*See your dealer for additional details and a copy of this limited warranty.

Covers the complete vehicle against defects in materials and workmanship. Excludes wiper blades, clutch disc, brake pads, linings, rotors and drums, normal maintenance items (these items are covered against defects for 12 months or 12,000 miles, whichever comes first) and tires (covered by their own manufacturer's warranty).

[†] Roadside Assistance services are provided by Cross Country Motor Club, Inc. (In California, Cross Country Motor Club of California, Inc.)

FINANCING OPTIONS

You have choices when financing a vehicle. Chrysler Financial's Gold Key Advantage™ products have the flexibility to meet your vehicle needs and your lifestyle. Each product offers the option and convenience of automatic monthly billing that we call AUTO-PAY™ and excellent customer service to make your financing experience pleasant. Gold Key Lease™ payments are typically lower and for a shorter term than conventional financing. At lease end, you have options: 1) turn the vehicle in and lease a new one; 2) buy the vehicle and keep it; 3) buy the vehicle and sell it. If you

like the idea of driving the vehicle you want and paying less for it, ask your dealer about Gold Key Lease. Gold Key Plus™ is a great alternative to leasing for customers who want low payments and pride of vehicle ownership -Gold Key Plus offers both. Decide how long the vehicle will be driven and the trade-in value is guaranteed (less excess mileage and wear and tear). As with leasing, you have the option to simply turn in the vehicle at the end of the term or refinance the remaining balance and keep the vehicle. Gold Key Conventional Financing offers the pride of ownership and unlimited mileage. Once the vehicle is paid off, it's yours. Flexible payment plans and finance products are available for qualified buyers. Many of these plans can be customized to fit your particular budget and make your new vehicle(s) even more affordable. The College Graduate Program offers special incentives to qualified college graduates who purchase or lease a new vehicle. Ask your dealer for complete details on any of Chrysler Financial's wide variety of financing products or visit www.chryslerfinancial.com. Commercial Finance Options (CFO) include several finance and lease options for small and midsize businesses, municipalities and small-fleet operators.

Chrysler Financial programs are offered subject to availability and state and local laws. Gold Key Advantage, Gold Key Lease, Gold Key Plus and AUTO-PAY are trademarks of DaimlerChrysler Services.

DAIMLERCHRYSLER SERVICE CONTRACTS

Additional protection for owners is available through optional DaimlerChrysler Service Contracts. These service plans are available in a variety of time and mileage combinations to meet your driving needs. Ask your dealer for more information or call (800) 442-2666.

Jeep, Grand Cherokee, Liberty, Wrangler, the Jeep grille, Quadra-Coil, Fold and Tumble, Sentry Key, Command-Trac and Camp Jeep are trademarks of DaimlerChrysler.

All product illustrations, specifications and competitive comparisons are based upon current information at the time of publication approval. Although descriptions are believed to be correct, complete accuracy cannot be guaranteed. DaimlerChrysler Corporation reserves the right to make changes at any time, without notice or obligation, in prices, specifications, equipment, colors and materials, and to change or discontinue models. Some of the equipment shown or described throughout this catalog is available at extra cost. See your dealer for the latest information.

FREE TO ROAM.

Four-wheel-drive freedom brings with it a great deal of responsibility. With sensible sport-utility vehicle use, the beauty of our global landscape can be preserved through the ages. As a Founding Member and Official Sponsor of Tread Lightly!, we urge all Jeep® vehicle owners to partner with us and follow Tread Lightly! guidelines for responsible off-highway use. Starting with: "Allow for future use of the outdoors; leave it better than you found it." To learn more, visit treadlightly.org or call (800) 966-9900.



THERE'S ONLY ONE

For more information, visit us at jeep.com or call (800) 925-JEEP.

Jeep is a registered trademark of DaimlerChrysler.