STAY CONNECTED

VISIT US ONLINE TO CREATE YOUR IDEAL INFINITI

www.infinitiusa.com

JOIN OUR COMMUNITY, AND GET THE LATEST INFO

This brochure is intended for general descriptive and informational purposes only. It is subject to change and does not constitute an offer, representation or warranty (express or implied) by Nissan North America, Inc. Interested parties should confirm the accuracy of any information in this brochure as it relates to a vehicle directly with an INFINITI Retailer before relying on it to make a purchase decision. Nissan North America, Inc. reserves the right to make changes, at any time, without prior notice, in prices, colors, materials, equipment, specifications, and models and to discontinue models or equipment. Due to continuous product development and other pre- and post-production factors, actual vehicle, materials and specifications may vary from this brochure. Some vehicles shown with optional equipment.

Final production vehicle may vary. Always wear your seat belt, and please don't drink and drive. ©2021 INFINITI. IN-06473 Reorder #22502i (10/21, 12.5K, KSL) & Reducing our environmental footprint is an important goal at INFINITI. That's why this brochure uses paper stock that is certified to contain a minimum of 10% post-consumer waste materials.







* ROLL WITH DISTINCTION 1 19 X 7.5-inch Silver-Painted Aluminum-Alloy Wheels 2 20 X 8.5-inch Black-Painted and Machine-Finished Aluminum-Alloy Wheels** 3 20 X 8.5-inch Silver-Painted and Machine-Finished Aluminum-Alloy Wheels** 4 20 X 8.5-inch Dark-Painted Aluminum-Alloy Wheels**



A POWER OR EFFICIENCY? YES The first production variable compression turbo engine, the INFINITI VC-Turbo™ continuously transforms for optimal power and efficiency.^{1,3,4} The secret is its unique multi-link system that varies the compression ratio between 8:1 for more power to 14:1 for greater mileage. When your engine literally changes from within whether you need to pass quickly or cruise steadily, the best of power and efficiency is yours.





A YOUR DRIVE EVOLVED WITH EASE Take back your commute. Based on some of the same technologies that will make full autonomy possible in the future, ProPILOT Assist⁵ can automatically react to the flow of highway traffic and can help you stay centered in your lane, even around gentle curves. So you'll never feel "stuck" in traffic again. And to help increase your awareness of posted speed limits, available Traffic Sign Recognition⁶ gives you a reminder on your instrument panel, Head-Up Display^{7,8} and top navigation screen.^{7,9}

*INFINITI has taken care to ensure that the color swatches presented here are the closest possible representations of actual vehicle colors. Swatches may vary slightly due to the printing process and whether viewed in daylight, fluorescent or incandescent light. Please see the actual colors at your local INFINITI Retailer. *Additional cost applies for this option.

EXTERIOR COLORS*

LUNAR WHITE (QM1)

MAJESTIC WHITE (QAB)**

SLATE GRAY (KBZ)*

GRAPHITE SHADOW (KAD)

DYNAMIC SUNSTONE RED (NBA)*

HERMOSA BLUE (BW5)

BLACK OBSIDIAN (KH3

MINERAL BLACK (GAT)**


^ PAINT WITH PERSONALITY

From sophisticated to dynamic, color inspires your own personal style.

INTERIOR COLOR/MATERIAL*







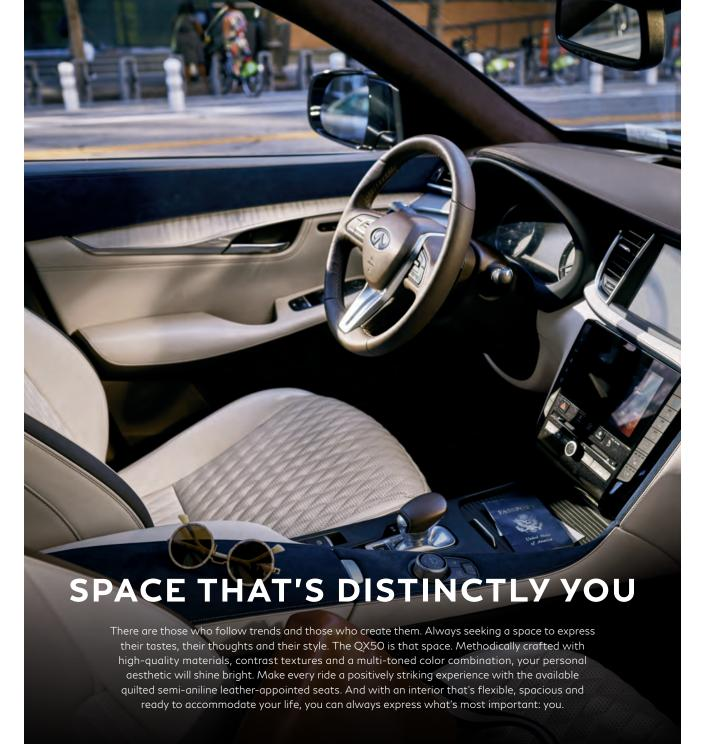
INTERIOR TRIM*



NATURAL MAPLE WOOD

^ EVERY CHOICE IS BOLD A rich and modern palette is the foundation for a premium space. Engage the senses with a striking combination of sight and touch.

*INFINITI has taken care to ensure that the color swatches actual vehicle colors. Swatches may vary slightly due to the printing process and whether viewed in daylight, fluorescent or incandescent light. Please see the actual colors at your local INFINITI Retailer, **Additional cost applies for this option



Y IN SYNC WITH YOUR LIFE INFINITI

InTouch™ with wireless Apple CarPlay® integration lets you bring your iPhone® experience along for the ride.¹⁰ Or make your Android Auto™ compatible phone your preferred driving companion.¹⁰



Either way, your focus is priority with dual screens that display navigation^{7,9} up top, and features like climate controls down below. Connection even extends to your passengers with an enhanced Wi-Fi Hotspot.¹⁰

ADAPT TO THE MOMENT Needs can change. Move the sliding and reclining secondrow seats² forward to expand capacity and carry longer cargo without folding the seat, or slide them back to free up almost six inches of legroom. Passengers will enjoy the freedom to stretch out - and the comfort to open up.

HANDS FULL? NO PROBLEM Your schedule is full, and so are your hands. The swing of a foot opens the available Motion Activated Liftgate with ease. To enter the cabin, the Intelligent Key can stay in your pocket. Your preferences are instantly recalled, right down to your last temperature and radio presets – even your available personalized driver settings.

YOUR SENSES EXPANDED We're always advancing automotive technology, striving to find new ways to anticipate the obstacles around you. Many are INFINITI world's first technologies like Predictive Forward Collision Warning,¹¹ which can alert you to a potential collision two cars ahead. Blind Spot Intervention®12 uses sensors to help detect cars in your blind spot area and can intervene to help avoid a collision. The available Around View® Monitor with Moving Object Detection¹³ can help elevate your vision as you park with a virtual composite 360° view from above. 14 Finally, you can expand your awareness with the available Head-Up Display⁸ for SENSORY trim.







TRIM LEVELS & PACKAGES

Forward Emergency Braking with pedestrian detection²⁰

Predictive Forward Collision Warning¹¹

High Beam Assist headlights

Lane Departure Warning²¹

Blind Spot Intervention®12

Rear Automatic Braking²²

Rear Cross Traffic Alert²⁴

Blind Spot Warning¹²

RearView Monitor²³

Lane Departure Prevention²¹

MECHANICAL AND PERFORMANCE

2.0L VC-Turbo[™] 4-cylinder engine (268 hp @ 5,600 rpm, 280 lb-ft @ 1,600-4,800 rpm)

Continuously Variable Transmission with manual shift mode

Front-Wheel Drive or INFINITI Intelligent All-Wheel Drive¹⁵

LED automatic-on/off headlights

· LED signature daytime running lights

· 19-inch silver-painted aluminum-alloy wheels with 235/55R19 run-flat, all-season tires

· Body-color, manual folding and power adjustable outside mirrors

Body-color door handles with chrome accent and welcome light LED

Rear privacy glass

QX50 PURE

Dual exhaust finishers

· Laminated front-row side window glass

CRAFTSMANSHIP

Leatherette seating

· Painted aluminum interior trim accents

Dual-zone automatic climate control

· 8-way power adjustable front seats

2-way driver power lumbar

• Rear seat slide, recline and fold-flat function (60:40 split)²

· Leather-wrapped steering wheel

Leather-accented shifter

Stainless steel front kick plates

Paddle shifters

TECHNOLOGY

ProPILOT Assist: Steering Assist and Intelligent Cruise Control with full-speed range, stop & hold, and auto resume^{5,16}

INFINITI InTouch™ Services¹0

 INFINITI InTouch™ dual display system, with upper 8-inch and lower 7-inch LCD touch-screen displays¹⁰

HD Radio® Technology

6-speaker audio system with AM/FM radio and CD player

· Wireless Apple CarPlay® integration for your compatible iPhone®10

Siri® Eyes Free¹⁰

 Android Auto™ integration for your compatible Android phone¹⁰

Bluetooth® Hands-free Phone System¹0

· Streaming Audio via Bluetooth®10

5 USB charging ports (2 Type-C, 3 Type-A)¹⁷

SiriusXM® Radio with Advanced Audio features and 3-month trial access¹⁰

Power rear liftgate

· Auto-dimming rearview mirror

· Intelligent Key with Push Button Ignition

Rear parking sensors¹⁸

Wi-Fi Hotspot with 30-day trial access¹⁰

Hands-free Text Messaging Assistant¹⁹

Active noise cancellation

QX50 LUXE

Includes all QX50 PURE standard features, plus:

Panoramic moonroof with power sunshade

Roof rails²⁵

LED front fog lights

Power auto folding, heated outside mirrors

CRAFTSMANSHIP

Leather-appointed, perforated seating

4-way driver power lumbar

Heated front seats

TECHNOLOGY

Remote Engine Start²⁶

HomeLink® Universal Transceiver

Optional Package: 1

Includes all QX50 LUXE standard features, plus:

CRAFTSMANSHIP

QX50 ESSENTIAL

Climate-controlled front seats

Heated steering wheel

Textured aluminum interior trim accents

Bose® 16-speaker Performance Series Audio

Bose® Performance Series metallic speaker grilles on tweeters

TECHNOLOGY

Navigation with 3D building graphics, 5-year trial access to Premium Traffic and MapCare^{9,10}

SiriusXM® Traffic with 3-month trial access to real-time traffic information¹⁰

SiriusXM[®] Travel Link[®] with 3-month trial access to weather, fuel prices, stock prices, sports scores, movie listings and parking¹⁰

Around View® Monitor with Moving Object Detection¹³

Front parking sensors¹⁸

Rain-sensing wipers

Traffic Sign Recognition⁶

Dual-occupant memory system for driver's seat and outside mirrors

Outside mirrors with reverse tilt-down feature SAFETY

Includes all QX50 ESSENTIAL standard features, plus:

20-inch silver-painted, machine-finished aluminum-alloy wheels with 255/45R20 run-flat, all-season tires

Unique cube design LED headlights (with auto levelizer) Chrome inner taillight and headlight accents

CRAFTSMANSHIP

OX50 SENSORY

Semi-aniline leather-appointed, perforated seating

Black Ultrasuede® upper door, upper instrument panel, seat and center console lid accents (Graphite interiors only) 4-way passenger power lumbar

Heated rear seats (outboard only)

TECHNOLOGY

· Motion Activated Liftgate

· Adaptive Front Lighting System

Power tilting and telescoping steering column · Dual-occupant memory system for steering wheel

Head-Up Display⁸

Includes all QX50 SENSORY standard features, plus:

MECHANICAL AND PERFORMANCE

QX50 AUTOGRAPH AWD

Direct Adaptive Steering®

3,000-lb. maximum towing capacity²⁷

Tow hitch, receiver and wiring harness²⁷

20-inch dark-painted, aluminum-alloy wheels with 255/45R20 run-flat, all-season tires

Metallic cargo area scuff plates

CRAFTSMANSHIP

Semi-aniline leather-appointed, perforated seating with guilting

Natural Maple Wood interior trim accents

Ultrasuede® headliner and pillars

Enhanced LED interior ambient lighting

Rear-passenger window sunshades

TECHNOLOGY

Advanced Climate Control System²⁸

Tri-zone automatic climate control

PACKAGE

SAFETY

· 20-inch black-painted and machine-finished wheels

Black outside mirror caps

accent and liftgate finisher

Body-color rear diffuser

Graphite headliner, sun visors and pillars









1 APPEARANCE PACKAGE

with 255/45R20 run-flat, all-season tires

Black grille mesh

Black exterior accents – grille surround, front fender

Build your vehicle at infinitiusa.com





1 MATTE CHROME BODY SIDE MOLDINGS 2 20-INCH WHEELS

^ EXTERIOR Style without pretense. Matte Chrome Body Side Moldings underscore the powerful lines of your QX50 while protecting your side panels. Large 20-inch wheels enhance another aspect of your vehicle − its athletic stance. When you're on the go, a Lifestyle Receiver Mount for 2-inch mounted carriers can accommodate our full line of Affiliated Yakima® Accessories,²9 including bike and snowboard carriers.²5 Every accessory amplifies the true nature of your INFINITI.

Y INTERIOR Take life with you. Keep your purse or tablet close by with a Console Net located inside the cabin. Out in the elements? Embrace your adventurous nature with All-Season Floor Mats that collect dirt and sand, preserving your interior footwells. Sometimes, life is full of imperfect moments. Keep your QX50 protected with a Brushed Stainless Steel Rear Bumper Protector that guards against scrapes when loading and unloading cargo.²⁵





ALL-SEASON FLOOR MATS

BRUSHED STAINLESS STEEL REAR BUMPER PROTECTOR



Y CARGO Be prepared to pack anything. A Cargo Organizer keeps small items neatly arranged, giving you peace of mind. While Cargo Block Stabilizers and a Cargo Mat work together to help secure bulky items from sliding or tipping.²⁵





CARGO ORGANIZER²⁵

 INFINITI RADIANT ILLUMINATED KICK PLATES

* LIGHTING Illuminate elegance with signature lighting accessories. The effect lends an upscale ambience and offers a modern appeal that is unmistakable. From the soft glow of the INFINITI logo along the front door sills to the drama of INFINITI Radiant Exterior Welcome Lighting, brilliance is all around. Turn it on.

ADDITIONAL ACCESSORIES TO CONSIDER:

Remote Engine Start²⁶
Silver-Painted Grille
Hatch Tent
Hideaway Cargo Net²⁵
Carpeted Floor Mats
Console Net
Matte Chrome Front Lip Finisher
Matte Chrome Mirror Caps





^ ROLL UP CONFIDENTLY

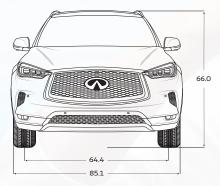
With 20-inch black-painted and machine-finished wheels, this QX50 selection radiates a commanding presence that carries through to an interior trimmed in dauntless Graphite – from leather-appointed seats to headliner – for a look that's consistent throughout the cabin.⁷

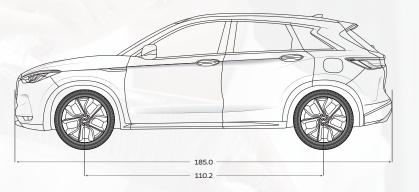


TECHNICAL SPECS

INTERIOR DIMENSIONS	
Cargo volume ²⁵ – behind first-row – without / with panoramic moonroof (cubic feet)	65.1 / 64.4
Cargo volume ²⁵ – behind second-row – without / with panoramic moonroof (cubic feet)	31.4 / 31.1
Head room without panoramic moonroof – first-row / second-row (inches)	41 / 39.1
Head room with panoramic moonroof – first-row / second-row (inches)	40 / 38.4
Leg room – first-row / second-row (inches)	39.6 / 38.7
CAPACITY	
Maximum tow capacity ²⁷	3,000 lbs.
Fuel tank	16 gallons
Seating	5-passengers
FUEL ECONOMY	
Estimated Fuel Economy FWD³ – city / highway / combined (mpg)	23 / 29 / 26
Estimated Fuel Economy AWD ⁴ – city / highway / combined (mpg)	22 / 28 / 25

See infinitiusa.com for complete list of specifications.





All dimensions are measured in inches.

1VC-Turbo** engine laumched in model-year 2019 INFINITI wehicles. 2 Slide-forward function should not be performed with the Child Restraint System occupied. Do not ride in a moving vehicle when the seatback is rective protection, the seat should be upright. See Owner's Manual for safety information. 3 2022 QX56 FWD EPA Fuel Economy Estimates 22 City/29 Highway, Actual mileage may vary with driving conditions. Use for comparison only, 5 ProPILOT Assist cannot prevent collisions. It is the driver's responsibility to be in control of the vehicle at all times. Always monitor traffic conditions and keep both hands on the steering wheel. System operates only when lane markings are detected. Does not function in all weather traffic and road conditions. System has one of the driver may need to steep, brake or accelerate at any time to maintain safety. See Owner's Manual for safety information. 6 Traffic Signs in all conditions. Driver should monitor all traffic sags and obey all traffic laws. 7 Available on select models. 8 Do not use for extended periods of time. See Owner's Manual of restory information. 9 Never program while driving, GPS mapping may not be detailed in all or areas or reflect current road status. 10 Available feature send only beginning the send of the comparison of the compar