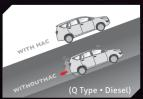




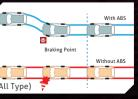


Engineered with sophisticated protective design to ensure maximum safety for every passengers. Providing excellent peace of mind and reassurance in every elegantly comforting ride.

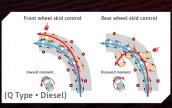




HILL ASSIST CONTROL (HAC)
Prevents vehicle from rolling back
on steep hills.



ABS & EBD
Ensure maximum braking safety.



VEHICLE STABILITY CONTROL (VSC)More control during acceleration and cornering.



ISOFIX WITH TETHER ANCHOR
Securely keeps child seat
in place

PREMIUM ILLUMINATION LED (Q&VType)

Premium ambient light provides exquisite traveling comfort.



SUPREME > PERFORMANCE > REBORN

With superior power comes the sense of ultimate fulfillment. Toyota's new engine technology brings you improved acceleration and grand performance for the definitive driving experience.



6 SPEED A/T WITH SPORT SEQUENTIAL SWITCHMATIC (All Type)

The latest transmission system offers smooth driving that adds excitement with increased efficiency.



NEW DRIVE MODE SYSTEM (All Type) ECO • NORMAL • POWER MODE

More than one way to drive. Eco Mode helps optimize fuel efficiency to cruise in comfort. Power Mode maximizes engine response for enhanced acceleration.

V type is the legend that escalates to new heights. Experience the superior class of premium, pleasure and performance.



PREMIUM ILLUMINATION LED (Q & V Type) Premium ambient light provides exquisite traveling comfort.



ELEGANT INSTRUMENT PANEL DESIGN (V Type) New sophisticated dashboard design with state-of-the-art instruments and stylish panel



16" ALLOY WHEEL DESIGN (V Type) Remarkable style that leaves strong impression.



NEW 8" ADVANCED ENTERTAINMENT SYSTEM Take pleasure in the state-of the-art entertainment system.



G type is the legend in greatness like never before. Discover the all-new driving experience of premium, pleasure, and performance.



New sophisticated dashboard design with state-of-the-art instruments and stylish panel.



16" ALLOY WHEEL **DESIGN** (G Type)
Remarkable style that leaves strong impression.



G TYPE

V TYPE



TILT AND TELESCOPIC STEERING (All Type) Fully adjustable steering wheel for driving comfort and confidence.



GLOVE BOX WITH CHILLER FUNCTION

(All Type) Luxury compartment for

enhanced convenience













SD CARD

NEW 7" ADVANCED ENTERTAINMENT SYSTEM Take pleasure in the state-of the-art entertainment system.

The legend returns with a luxurious interior like never before. Spacious cabin environment with first-class comfort, new amenities and premium elegance to enrich your journey with pleasure.



Q type is the legend in its ultimate leap of advancement. The highest mark of premium, pleasure, and performance with

New GD Engine & Dual VVT-i Engine.



Q TYPE • DIESEL



TFT TYPE MID (Q & V Type) Innovative color display provides a range of essential information.



AUTO A/C (Q & V Type) Leading-edge A/C technology with automatic temperature



ALL AUTO WINDOW (Q Type) SMART ENTRY KEY (Q Type) Convenience on every side.



Begin your journey with



Q TYPE • GASOLINE

NEW 8" ADVANCED ENTERTAINMENT SYSTEM

Take pleasure in the state-of the-art entertainment system.













HDMI™



BLUETOOTH™







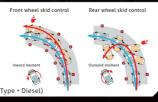




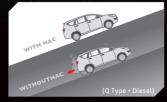
17" ALLOY WHEEL DESIGN (Q Type Diesel) Remarkable style that leaves strong impression.



16" ALLOY WHEEL **DESIGN** (Q Type Gasoline) Remarkable style that leaves strong impression



VEHICLE STABILITY CONTROL (VSC) (Q Type · Diesel) More control during acceleration and cornering.



HILL ASSIST CONTROL (HAC) (Q Type • Diesel) Prevents vehicle from rolling back on steep hills.

BEYDNDRIVE



NEW SUPER GD ENGINE

VNTURBO NEW GD ENGINE . DIESEL

Raising the bar with greater power. More efficient and extra quiet.

(All Type)





NEW DUAL VVT-I ENGINE • GASOLINE

Better, cleaner and more efficient. Reach your destination in superior driving pleasure.

(All Type)





SPESIFIKASI / SPECIFICATIONS Engine Type 1TR-FE 4 Cylinders In-line, 16 valve DOHC with Dual WFi 2 GD FTV 4 Cylinder In-line, 16 valve DOHC with VNT Intercooler 36.7/1,200-2,600 34.9/1,200-2,800 36.7/1,200-2,600 34.9/1,200-2,800 36.7/1,200-2,600 34.9/1,200-2,800 CHASSIS 6 Speed A/T with 5 Speed M/T Sport Sequential Sport Sequential Sport Sequential Sport Sequential

Gear Ratio	2 nd	2.090	2.330	2.090	2.330	2.090	2.330	2.090	2.330	2.090	2.330	2.090	2.330	
	3 rd	1.488	1.436	1.488	1.436	1.488	1.436	1.488	1.436	1.488	1.436	1.488	1.436	
	4th	1.000	1.000	1.000	1.000	1.000	1.000	1.000	1.000	1.000	1.000	1.000	1.000	
	5 th	0.687	0.838	0.687	0.838	0.687	0.838	0.687	0.838	0.687	0.838	0.687	0.838	
	6th	0.580	-	0.580	-	0.580	-	0.580	-	0.580	-	0.580	-	
	Reverse	3.732	4.220	3.732	4.220	3.732	4.220	3.732	4.220	3.732	4.220	3.732	4.220	
	Final Drive	4.555						3.583						
Suspension	Front	Double Wishbone with Coil Spring and Stabilizer												
	Rear	4 Link with Coil Spring and Lateral Road												
Brake System	Front	Ventilated Disc												
	Rear	Drum												
Tire & Wheels Size		205/65 R16 Alloy 215/55 R17 Alloy 215/55 R17 Alloy											R17 Alloy	
Spare Tire		205/65 R16 Alloy 215/55 R17 Alloy											R17 Alloy	
SAFETY & SECURITY	Υ													
Anti-theft System		Alarm		Alarm + immobilizer			Alarm		Alarm + immobilizer					
Door Ajar Warning		with wi			with (each	with (each door display)		with		with (each door display)				
Light and Key Remind	Warning						W	ith						
Seat Belt Warning		with (D+P)												
Back Sonar		with												
	Front	3PELR*2												
Seatbelt	2 nd row		3PE	LR*3		3PELR*2			3PEI	LR*3		3PELR*2		
	3 rd row	3PELR*2												
ISOFIX & Tether Ancor				·			W	ith	·	·	·			

[•] Untuk peningkatan mutu dan penyesuaian dengan perkembangan teknologi, PTToyota-Astra Motor sewaktu-waktu dapat mengubah spesifikasi, perlengkapan standar atau data lain dalam lembar spesifikasi ini / PT Toyota-Astra Motor reserves the right to alter any details of specifications and equipments without prior notice.

PILIHAN WARNA / COLOR OPTIONS



Super White 2

SRS Airbag



Silver Metallic



Avant Garde Bronze Dark Gray Mica Metallic



Attitude Black



Front D+P, D-Knee, Side, CSA

Alumina Jade

Pilihan warna dalam brosur dapat sedikit berbeda dengan warna mobil sesungguhnya / Color options in the brochure might slightly be different from the actual color of the car.



oyota didukung oleh sales outlet dan yanan purna jual (service & spare parts) yang tersebar di seluruh Indonesia dan selalu siap melayani Anda. Untuk mengetahui dealer Toyota terdekat i kota Anda, hubungi Toyota Customer

GRATIS SERVIS % 50.000 km / 4thn*

Authorized Toyota Dealer

Pairing the vehicles and smartphone to get every entertainment or information in your driving ways.

DIGITAL LIVING NETWORK ALLIANCE™ (Q & V Type)

*898# www.toyota.astra.co.ld







PT TOYOTA-ASTRA MOTOR Jl. Laksda Yos Sudarso Sunter II - Jakarta 14330

ENTERTAINMENT



ADVANCED ENTERTAINMENT SYSTEM

Take pleasure in the state-of the-art entertainment system.



Mirroring connection for your smartphone to your vehicles through Wifi signal.



Connects you to various favorite sites of information or entertainment in every driving moments.



Allows you control the audio car through your voice commands.



Control the audio entertainment without touching the screen and simply by using the gesture of your hand.



WEB BROWSER (Q & V Type)

Stay connected and browse every updates that happens in the internet world through your luxury head unit.



Mirroring connection for your smartphone to your vehicles through USB cable.



Pair your vehicle and your smartphone to listen any kind of music that has been saved in your



Gdlna

Connection to your smartphone through Wifi to access images, songs or videos only.

[•] Spesifikasi dan kelengkapan dapat berbeda dengan gambar di brosur ini, tergantung model kendaraan / Details and specifications may differ from the picture shown, depending on models.