



Every Colorado. Every job. Every time.

The Colorado doesn't know "no". It'll take on anything you throw at it anywhere, anytime and won't be outdone, ever. And we're not just talking about the top of the range models. Every Colorado is built tough so no matter which one you choose, you'll get the same powerful 2.8L Duramax diesel engine giving you a 3.5 tonne towing capability, all backed by a 5 year unlimited kilometre warranty. With over 21 variants in the Colorado range, you can bet you're going to find one that's just right for you – 4 x 4 or 4 x 2, Single Cab or Crew Cab, Chassis or Pickup. You're more capable in the not to be outdone Holden Colorado.

Power ahead.

At the heart of every Colorado beats a big 2.8L Duramax diesel engine.

General Motors turns to the Duramax diesel engine range it developed globally, to power its trucks around the world. With credentials like that and years of proven performance, you know you've got a big engine that'll always perform at its peak. When you're overtaking out on the open road or up a winding hill, you'll feel the difference 147kW of power can make. This engine also delivers 500Nm* of torque so you get all the low down grunt to pull a heavy trailer or boat.

That's just the sort of capability you'll appreciate in tough, super slippery, muddy and steep situations. You know you'll be throwing all kinds of tools, equipment and other gear in the back, but thanks to a 1 tonne payload¹ your Colorado will drive even better when it's fully loaded.



Weekend Warrior.

When you want to get away, get off the beaten track and get amongst it, your Colorado's your best mate.

It's capable of everything you are, thanks to Holden's DuraGrip system, which delivers more traction, more often. Most utes come fitted with a rear-locking differential, which has to be manually engaged and can't be used on sealed surfaces. DuraGrip transfers power to the wheel that has traction, automatically giving you superior on-road handling and all the capability you need to get dirty.

Roll Over Mitigation uses a variety of vehicle monitoring technology to reduce the risk of ending up with your Colorado on its roof. And Hill Descent Control is a system that cleverly enables your Colorado to crawl down the steepest decline without you having to brake. Every Colorado is loaded with technology like this to make the unaccessible, accessible.





Tow with more go.

Stepping up to a bigger boat, bigger caravan or bigger anything isn't going to faze the Colorado one bit.

With impressive 3.5 tonne towing, it won't be beaten.

And when you're towing your pride and joy, Trailer Sway

Control technology will minimise side-to-side movement,
to keep you safer and help prevent potential accidents.

There's also Tyre Pressure Monitoring', making sure you
have the right tyre pressure for the job. This ensures the

Colorado is capable on and off road, whilst towing a
heavy load.

Big on features.

Take a look inside the Colorado and you'll see it's not to be outdone on the latest technology. Apple CarPlay® and Android Auto® take the things you like doing with your phone and put them on the colour touch-screen in front of you. You can get directions, make calls, send and receive messages, and listen to music, all in a way that lets you stay focused on the road ahead. That touch-screen is also where you'll find integrated Sat Nav* so you can forget about ever getting lost.

Remote Start* is tech built for purpose. Now you can start your Colorado remotely using your keyfob; great if you want to warm things up before jumping inside on cold winter mornings or cool it down in summer. And to make you even more comfortable, your leather seats are heated.

The engineers of the Colorado have thought of everything. There's the premium DuraGuard Spray-on tub liner* and they've even given you three 12V power outlets to make it easy to run extra lights when you're working late or put air into a biscuit before you jump in the boat.

Strong on safety.

When it comes to keeping you safe, the Colorado once again refuses to be outdone.

It has been awarded a 5-star ANCAP safety rating across the entire range, with 7 airbags standard. There's even a driver's knee airbag for your added protection. One of the more advanced safety features is Forward Collision Alert with Head Up Warning'. This uses a digital camera mounted on the windscreen with state-of-the-art image processing to observe and warn you of vehicles stopping ahead. There's also Lane Departure Warning' to alert you when you're drifting out of your lane. Every Colorado gives you more peace of mind with two ISOFIX anchorage points to keep young ones safe. And when you're parking, a rear camera# and parking sensors# will help keep your Colorado looking as good as new for longer – just the way you want it.

^LTZ/LTZ+ and Z71 models only #Standard on pickup models only





Front Park Assist^

Lane Departure Warning^

Forward Collision Alert with Head Up Warning^

(7) airbags, including driver's knee airbag

Electronic Stability Control & Traction Control

Trailer Sway Control and Roll Over Mitigation

2 x ISOFIX child restraint anchor points

₹ Tyre Pressure Monitoring System^

Rear Park Assist#

Rear View Camera#

Auto Headlamps



Accessories.



Warn® Winch

Rear Steel Step, Colorado Decal and Towing Package

Not to be outdone on accessories.

Bash Plate

Just like your new Colorado, Holden Genuine Accessories are designed, engineered and tested for Australian conditions, so you know they're not just going to make you look more stylish, they're also fully integrated to add to the capability and safety of your Colorado. They're the only accessories tested to Holden's highest quality standards, meeting and often exceeding all relevant Australian regulations. And of course, only Holden Genuine Accessories are supported by Holden's vast nationwide Dealer network. Whether it's for work or play, you'll find all the accessories you need to take your Colorado to the next level.





Tub liner

LS/LT

Colorado LS is the no-nonsense ute that's tough and rugged for everyday use, with all the standard features you need to make hard work seem easy. But this is a vehicle that gives you much more than power and performance. With ISOFIX child restraint anchor points in the back and unexpected technology, including Apple CarPlay® and Android Auto®, the Colorado LS is all about enhancing your lifestyle. It makes driving a ute more enjoyable without compromising its versatility.



Colorado LS Crew Cab Pickup shown in Summit White (left). Colorado LT Crew Cab Pickup shown in Power Blue (right).

Standard across the range

- 2.8L Duramax turbo diesel engine (147kW)
- Holden MyLink infotainment system with Apple CarPlay[®] and Android Auto[®]
- 7" colour touch-screen
- 6-speaker audio system (Crew Cab only)
- USB input with iPod connectivity
- 7 airbags
- Electric power steering
- Leather wrap steering wheel
- LED DRLs
- Remote window activation
- Rear Park Assist#

- Rear View Camera#
- Hill Start Assist
- Electronic Stability Control
- Hill Descent Control
- Body coloured exterior mirrors with side turn signal
- Power adjustable exterior mirrors
- Vinyl floor
- (Single & Crew Cab only)
 Rear ventilation duct
- (Crew Cab only)
- DuraGrip system featuring Helical Limited Slip Differential (LSD)
- Full size spare wheel

LT (4x2 only) with additional features to the LS:

- 17" Alloy wheels (5)
- Digital Radio (DAB+)
- Carpet interior flooring
- Tailgate lock

- Front fog lights
- Side steps
- *Standard on pickup models only.

LSX 4x4 Crew Cab

Whether it's working hard or playing hard, you'll look better doing it with the Colorado LSX. It's tough on the inside, and looks even tougher on the outside. The black extended sports bar gives a bold and staunch stance on the road, that's enhanced with a black grille at the front and a distinctive decal at the rear. Fender flares create a wider tougher look, complemented by a black 18-inch wheel and tyre package that's hard to miss.

Additional features to the LS

- 18" Arsenal Grey metallic wheels (5)
- Gloss black front grille
- Extended sports bar black
- Fender flares (F & R) black
- Soft tonneau cover
- Rear "COLORADO" decal
- Tailgate lock



LTZ / LTZ+ Z71 4x4

Colorado LTZ takes lifestyle vehicles to a whole new level. Here, Apple CarPlay® and Android Auto® technology is enhanced with safety features like Forward Collision Alert with Head Up Warning and Lane Departure Warning to ensure your safety is the top priority. The Colorado LTZ also gives you the convenience of Remote Engine Start¹ and a more refined interior with leather as standard, an 8-inch colour touch-screen and embedded Sat Nav. On the outside, 18-inch alloy wheels and an alloy sports bar complete the stylish look. With 3.5 tonne towing and 500Nm¹ of torque this is all the power you need, combined with all the features you want to get the most out of life.



Additional features to the LS

- Holden MyLink infotainment system with:
- -8" colour touch-screen
- Embedded Satellite Navigation
- Embedded Voice Recognition
- 7-speaker premium audio system (Crew Cab only)
- 18" alloy wheels (5)
- Remote Engine Start
- Front Park Assist
- Digital Radio (DAB+)
- Forward Collision Alert with Head Up Warning
- · Lane Departure Warning
- Tyre Pressure Monitoring System
- Electrochromatic rear view mirror
- Heated exterior mirrors
- DuraGuard Spray-on tub liner (pickup models only)

- Power folding exterior mirrors
- Rain-sensing wipers
- LED tail lights
- Soft tonneau cover
- Alloy sports bar
- Electronic climate control
- Chrome exterior mirrors with side turn signal
- Chrome exterior and interior door handles
- 6-way electric adjustable driver's seat
- Leather-appointed seat trim with heated front seats^o (NCO)
- Rear Privacy Glass

 (available on Crew Cab only)
- Carpet interior flooring
- Front fog lamps
- Side stepsTailgate lock

LTZ+ additional features to the LTZ

Towbar

+ Auto models only ° 4x4 CrewCab only It doesn't get any better than this top-of-the-range Colorado Z71. This is the ultimate Colorado, with the convenience of Apple CarPlay® and Android Auto®, embedded Sat Nav and Remote Engine Start,+ plus the safety of Forward Collision Alert with Head Up Warning. You'll also appreciate heated front leather seats and stylish Arsenal Grey metallic 18-inch alloy wheels, together with a Sailplane sports bar and integrated nudge bar. The Colorado Z71 looks as good as it drives, with style and performance credentials that ensure it's in a class of its own.

Additional features to the LTZ

- 18" Arsenal Grey metallic wheels (5)
- Z71 embroidered front seat headrests
- Sailplane sports bar & side rails with Z71 graphics
- Unique soft tonneau cover
- Gloss Black exterior door handles & exterior mirrors
- Black tailgate handle
- Black body side mouldings
- Z71 hood decals

- Roof rails
- Unique front fascia with integrated nudge bar
- Gloss black front grille
- Fender flares (F & R) black
- Underbody protection (Stage 1)
- Soft drop tailgate



Z71 does not include heated mirrors
+ Auto models only



Features.

• Standard • Optional

▲ Optional accessory (dealer fit)

4X2

Tow hook - front (2)

Front and rear mudflaps

Black exterior door handles Body coloured exterior mirrors

Black body side beltline moulding Integrated nudge bar Body coloured front bumper Black rear bumper Chrome rear bumper Front arille surround - chrome

Front grille surround - black

Front grille chrome fins (radiator)
Front grille gloss black fins (radiator)
Chrome tailgate handle
Black tailgate handle
Soft tonneau cover
Soft tonneau cover Z71
Alloy sports bar

Sailplane sports bar and side rails

Decal package Z71: Sports bar, tailgate and bonnet

Side steps Black body side mouldings

Roof rails

Rear decal Towing package

Rear privacy glass Extended sports bar - black Fender flares (F & R) - black

Soft drop tailgate

Driver

Remote Engine Start*

Bluetooth® connectivity

Driver's foot rest Rear View Camera

Rear Park Assist Front Park Assist

Bluetooth®
Cruise control
Audio controls
Leather wrap steering wheel

Electronic cruise control

Wiring provisions for Rear View Camera

Power adjustable exterior mirrors Power folding exterior mirrors Heated exterior mirrors

Steering wheel height adjust

Premium gear knob (manual)

Variable intermittent wipers

Rain sensing wipers

Rear window demister

Chrome gear selector (automatic)

Enhanced multi-function display: vehicle information menu,

Electrochromatic (light sensitive) rear view mirror

Multifunction steering wheel controls featuring:

trip information menu, fuel economy menu, warning/messages

Chrome exterior mirrors Black exterior mirrors

Body coloured exterior door handles

Body coloured exterior door handles with chrome strip

 Single Cab Chassis
 Crew Cab Chassis
 Pickup Pickup
 Pickup Pickup
 Single Cab Chassis
 Space Cab Chassis
 Pickup Chassis
 Pickup Chassis
 Pickup Pickup
 Pickup Pickup
 Pickup Pickup
 Pickup Pickup
 Pickup Pickup
 Pickup Pickup
 Pickup Pickup

 LS
 LTZ
 LTZ
 Z71

A A • • A A • A • •

• • •

. . .

•

A A A A A A A A

	4X2				4X4									
	Single Cab chassis	Crew Cab chassis	Pickup	Pickup	Pickup	Single Cab chassis	Space Cab chassis	Pickup	Crew Cab chassis	Pickup	Pickup	Pickup	Pickup	Picku
	LS	LS	LS	LT	LTZ	LS	LS	LTZ	LS	LS	LSX	LTZ	LTZ+	Z71
Engine and transmission														
2.8L 4-cylinder Duramax turbo diesel engine	•	•	•	•	•	•	•	•	•	•	•	•	•	
6-speed manual transmission										•		•	•	
6-speed automatic transmission with active select			•	•	•	0		•	0	0	0	0	0	0
Shift on the fly 4WD														
DuraGrip system including Helical Limited Slip Differential (LSD)														
Engine sump guard														
Underbody protection (Stage 1)		_	•	•	•	_		•	_	•	•	•	•	
Safety and handling														
Forward Collision Alert (FCA)												•		
Lane Departure Warning (LDW)							_							
Front airbags for driver and front passenger	•	•	•	•	•	•	•	•	•	•	•	•	•	•
Front seat side impact airbags	•	•	•	•	•	•	•	•	•	•	•	•	•	•
Full length side curtain airbags	•	•	•	•	•	•	•	•	•	•	•	•	•	•
Driver's knee airbag	•	•	•	•	•	•	•	•	•	•	•	•	•	•
Front disc brakes	•	•	•	•	•	•	•	•	•	•	•	•	•	•
Tyre pressure monitoring / indicator					•			•				•	•	•
High ride height	•	•	•	•	•	•	•	•	•	•	•	•	•	•
Independent double wishbone, coil spring front suspension	•	•	•	•	•	•	•	•	•	•	•	•	•	
Leaf spring rear suspension	•	•	•	•	•	•	•	•	•	•	•	•	•	
- Anti-lock Braking System (ABS) - Electronic Brakeforce Distribution (EBD) - Roll Over Mitigation (ROM) - Traction Control System (TCS) - Hill Start Assist (HSA) - Trailer Sway Control (TSC) - Hill Descent Control (HDC)														
Guard frame window protector			•	•						•				
Electric Power Steering (EPS)	•	•	•	•	•	•	•	•	•	•	•	•	•	
Front seatbelt sash height adjust	•	•	•	•	•	•	•	•	•	•	•	•	•	•
Rear 3-point lap sash seatbelts		•	•	•	•		•	•	•	•	•	•	•	
Automatic Locking Retractor (ALR) - Rear Seat		•	•	•	•				•	•	•	•	•	
Driver and front passenger seatbelt warning lamp and tone	•	•	•	•	•	•	•	•	•	•	•	•	•	
Rear seat seatbelt warning reminder		•	•	•	•				•	•	•	•	•	
Rear seat child restraint anchor points (3)		•	•	•	•				•	•	•	•	•	
ISOFIX child restraint anchor points		•	•	•	•				•	•	•	•	•	
Security														
Alarm	•	•	•	•	•									
Remote keyless entry	•	•	•	•	•	•	•	•	•	•	•	•	•	
Tailgate lock				•	•			•			•	•	•	
Engine immobiliser	•	•	•	•	•	•	•	•	•	•	•	•	•	
Flip keys (2)	•	•	•	•	•	•	•	•	•	•	•	•	•	
Wheels														
16" × 6.5" steel wheel 245/70 R16 111S HT tyre	•	•	•			•	•		•	•				
17" × 7" alloy wheel 255/65 R17 110S HT tyre				•										
18" × 7.5" alloy wheel 265/60 R18 110T HT tyre					•			•				•	•	
18" × 7.5" alloy wheel Arsenal Grey 265/60 R18 110T HT tyre											•			
Full size spare wheel	•	•	•	•	•	•	•	•	•	•	•	•	•	
Lighting														
LED Daytime running lamps	•		•	•	•			•			•		•	
Automatic on/off headlights					•									
Halogen reflector headlights														
Forced on headlamps	0	0	0	0	0	0	0	0	0	0	0	0	0	0
	0		0	0		0				0	0			0
Manual levelling headlights														
Chrome headlamp bezel														
LED tail lights														

[•] Standard • Optional

A Optional accessory (dealer fit)
+ Auto models only

Features.

	4X2					4X4								
	Single Cab chassis	Crew Cab chassis	Pickup	Pickup	Pickup	Single Cab chassis	Space Cab chassis	Pickup	Crew Cab chassis	Pickup	Pickup	Pickup	Pickup	Pick
	LS	LS	LS	LT	LTZ	LS	LS	LTZ	LS	LS	LSX	LTZ	LTZ+	Z7
Entertainment														
Phone projection featuring Apple CarPlay® and Android Auto®	•	•						•		•	•	•		
MyLink infotainment system with 7" touch-screen	•													
MyLink infotainment system with 8" touch-screen	_	_	_	_		_	_		_	_	_			
Digital Radio (DAB+)				•	•			•				•	•	
Embedded satellite navigation					•								•	
Speaker: quantity	2	6	6	6	7	2	4	4	6	6	6	7	7	7
Steering wheel mounted audio controls	•	•	•	•	•	•	•	•	•	•	•	•	•	
USB input with iPod® connectivity	•		•	•	•			•				•	•	
Auxiliary input	•		•	•	•		•	•				•	•	
Roof mounted antenna	•	•	•		•									
Seating														
Cloth seat trim		•										NCO	NCO	
Leather-appointed seat trim													0	
Front heated seats (paired with leather-appointed seat trim)												•		
Front heated seats (paired with leather-appointed seat triff)														
Embroidered front headrests Z71			•	•	•			•		•	•	•	•	
6-way adjustable driver's seat														•
	•	•	•				•		•	•	•			
5-way electric adjustable driver's seat					•			•				•		•
4-way adjustable front passenger seat	•					•	•	•						
6-way adjustable front passenger seat		•	•	•	•				•	•	•	•	•	•
Two rear folding jump seats		_						•	_					
Head restraints - driver and front passenger	•	•	•	•	•	•	•	•	•	•	•	•	•	•
Head restraints - 3 rear passengers		•	•	•	•				•	•	•	•	•	•
Rear seat centre armrest		•	•	•	•				•	•	•	•	•	•
Cabin comfort														
Air conditioning with pollen filter	•	•	•	•	•	•	•	•	•	•	•	•	•	•
Electronic climate control					•			•				•	•	•
Rear floor ventilation ducts		•	•	•	•				•	•	•	•	•	•
Power windows, with express driver and passenger up and down	•	•	•	•	•	•	•	•	•	•	•	•	•	•
Power windows, with express rear passenger up and down		•	•	•	•				•	•	•	•	•	•
Remote window activation via keyfob	•	•	•	•	•	•	•	•	•	•	•	•	•	•
Dual front reading lamps	•	•	•	•	•	•	•	•	•	•	•	•	•	•
Centre dome lamp	•	•	•	•	•	•	•	•	•	•	•	•	•	•
Two 12 volt power outlets in centre dash	•	•	•	•	•	•	•	•	•	•	•	•	•	•
2 volt power outlet in rear of centre console		•	•	•	•				•	•	•	•	•	•
Vanity mirror on front passenger sunvisor with cover	•	•	•	•	•	•	•	•	•	•	•	•	•	•
Jet black instrument panel with dark ash grey stitch	•	•	•	•	•	•	•	•	•	•	•	•	•	•
Chrome interior door handles					•			•				•	•	•
Aluminium door insert - natural	•	•	•	•		•	•		•	•	•			
Aluminium door insert - brushed					•			•				•	•	
Driver and front passenger pillar assist handle	•	•	•	•	•	•	•	•	•	•	•	•	•	•
Front passenger overhead assist handle	•	•	•	•	•	•	•	•	•	•	•	•	•	•
Rear passenger overhead assist handles with coat hooks		•	•	•	•				•	•	•	•	•	•
Floor covering - vinyl	•	•	•			•	•		•	•	•			
Floor covering - carpet				•	•			•				•	•	
Storage and cargo														
Front dual cup holders in centre console	•	•	•	•	•	•	•	•	•	•	•	•	•	
Door pockets with integrated bottle storage	•	•	•	•	•	•	•	•	•	•	•	•	•	
Front seat cushion pocket driver and passenger					•			•				•	•	
Driver and front passenger seat back pocket					•			•				•	•	
Rear seats with 60/40 split fold base and under seat storage		•	•	•	•				•	•	•	•	•	
Coat hooks (2)		•	•	•	•				•	•	•	•	•	
DuraGuard Spray-on tub liner					•			•				•	•	
Roof console – sunglass holder & dual reading lamps					•			•						
iso, sono sangiass noider a dual redaing lattips					•									

Technical specifications.

	2.8L Duramax Diesel								
Engine	2.8L double overhead cam 4-cy	linder common rail injection Duramax	x Diesel with 4 valves per cylinder						
Capacity (cc)	2776								
Compression ratio	16:5:1	16:5:1							
Bore × stroke (mm)	94 × 100	94 × 100							
Maximum power (ECE, kW)*	147 @ 3600rpm	147 @ 3600rpm							
Maximum torque (ECE, Nm)*	440 @ 2000rpm - manual	500	@ 2000rpm - automatic						
Gear ratios	6-speed manual	6-sp	eed automatic						
1st	4.02	4.06							
2nd	2.21	2.37							
3rd	1.46	1.55							
4th	1	1.16							
5th	0.76	0.85							
6th	0.59	0.67							
Reverse	3.63	3.2							
Final drive ratio	4.11	3.42							
Transfer case ratio (4x4 only)									
Low range	2.62 : 1								
High range	1:1	1:1							
Fuel tank capacity (L)	76								
Fuel	Diesel								
Electronic Stability Control (ESC)		System (ABS), Electronic Brakeforce ssist (HSA), Trailer Sway Control (TSC)	Distribution (EBD), Traction Control System (TCS), and Roll Over Mitigation (ROM)						
Brakes	Front disc, rear drum brakes								
Front diameter (mm)	300								
Rear diameter (mm)	295								
Track: Front and rear (mm)	1570								
Turning circle (kerb to kerb, m)	12.7								
4x4 system	Electronic select shift on the fly	4x4, 2-speed transfer case (4x4 mod	dels only)						
Suspension	Independent double wishbone,	coil spring front suspension, leaf sprir	ng rear suspension						
Steering	Electric Power Steering (EPS)								
Service	and then every 12,000km or 12		due at 12,000km or 12 months (whichever occurs first) the last service. Additional services may be required er's Handbook)						
Angles ⁻	Approach angle (°)	Departure Angle (°)	Ramp breakover angle (°)						
LTZ 4x4 Crew Cab pickup	28.3	23.1#	22.1"						
Wading depth (mm)	4x2		4x4						
	600		600						

Wading depth (mm)	4x2	4x4
	600	600

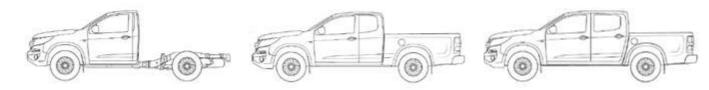
*Maximum figures as per ECE regulations ^At kerb mass *Pickup variants only

[•] Standard • Optional A Optional accessory (dealer fit) NCO No cost option

Body styles and weights.

			4x2				lx4			
					2.8L Duramax Diesel					
		2.8L Du	ramax Diesel			2.8L Duro	ımax Diesel			
Gross Combined Mass (GCM) (kg)	6000				6000					
Gross Vehicle Mass (GVM) (kg)	3150				3150					
Curb Mass (kg) / Payload (kg)#	Chassis+		Pickup		Chassis+		Pickup			
Single Cab	Man	Auto	Man	Auto	Man	Auto	Man	Auto		
LS		1663 / 1487			1770 / 1380	1763 / 1387				
Space Cab										
LS						1856 / 1294				
LTZ								2077 / 1073		
Crew Cab										
LS		1824 / 1326		1968 / 1182	1927 / 1223	1920 / 1230	2072 / 1078	2065 / 1085		
LSX							2110 / 1040	2103 / 1047		
LT				2005 / 1145						
LTZ				2036 / 1114			2144 / 1006	2137 / 1013		
LTZ+							2179 / 971	2172 / 978		
Z71							2170 / 980	2163 / 987		
Towing Mass* (kg)										
Braked	3500				3500					
Unbraked	750				750					
Max tow ball load (kg)^	350				350					
Axle load limits		·	·				·	·		
Front	1450				1450					
Rear	1850				1850					

Single Cab	4x2	4x4	Space Cab	4x2	4x4	Crew Cab	4x2	4x4
Chassis	LS	LS	Chassis	-	LS	Chassis	LS	LS
			Pickup	-	LTZ	Pickup	LS, LT, LTZ	LS, LSX, LTZ, LTZ+, Z71



Vehicle dimensions.

A body width F tray height

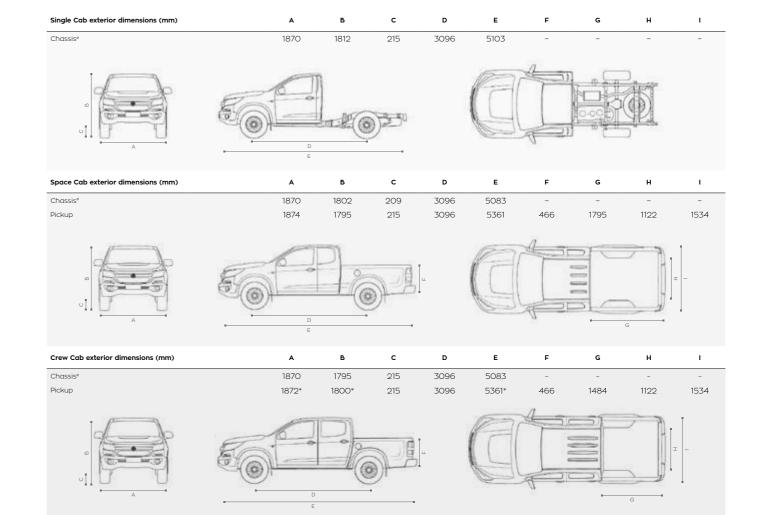
B height C ground clearance H tray width btw. arches

D wheelbase I tray width

E length

*LTZ Measurement shown

*All measurements exclude tray



Interior dimensions (mm)	Front Headroom	Rear Headroom	Front Legroom	Rear Legroom	Front Shoulder Room	Rear Shoulder Room
Single Cab	1005	-	1045	-	1447	-
Space Cab	1005	947	1045	675	1447	1481
Crew Cab	1005	973	1045	856	1447	1472






 $^{^*}P lease refer to inside back page of this brochure for vehicle loading example \\ ^*Maximum load with braked trailer \\ ^*Curb Mass for chassis variants without optional tray \\ ^*Maximum load with braked brailer \\ ^*Curb Mass for chassis variants without optional tray \\ ^*Maximum load with braked brailer \\ ^*Curb Mass for chassis variants without optional tray \\ ^*Maximum load with braked brailer \\ ^*Curb Mass for chassis variants without optional tray \\ ^*Maximum load with braked brailer \\ ^*Curb Mass for chassis variants \\ ^*Maximum load with braked brailer \\ ^*Curb Mass for chassis variants \\ ^*Maximum load with braked brailer \\ ^*Curb Mass for chassis variants \\ ^*Maximum load with braked brailer \\ ^*Maximum load with brailer \\ ^*Maximum load with$ "Please refer to the vehicle load calculator on the inside back page of this brochure.

Colour and trim.

Colours and Trims

Exterio	r Colou	ır					Interior Trim
Solid		Prestig	ge*				
Summit White	Absolute Red	Mineral Black*	Nirate Silver*	Dark Shadow*	Power Blue*	Orange Crush*	
•	•	•	•	•	•	•	Jet Black Cloth
•	•	•	•	•	•	•	Jet Black Cloth
•	•	•	•	•	•	•	Jet Black Cloth
•	•	•	•	•	•	•	Jet Black Cloth
•	•	•	•	•	•	•	Jet Black Leather-appointed seat trim
•	•	•		•		•	Jet Black Leather-appointed seat trim with Z71 Embroidered Front Headrests
	Solid	Solid		Solid Prestige*	Solid Prestige*	Solid Prestige*	Solid Prestige Solid Prestige Absolute Red Mineral Black* Nirate Silver* Dark Shadow* Orange Crush*

^{*} Prestige paints are available at an additional cost and certain colours may not be available from time to time. Variations between colours shown and actual paint colours/interior trim colours may occur due to the printing process. Actual vehicle colours may appear different under certain light conditions. Trim patterns are not to scale. Indicative only. Customers are encouraged to contact their Holden Dealer for current colour availability.



Jet Black Cloth - LS/LT/LSX



Jet Black Cloth - LTZ Space Cab & 4x2



Jet Black Leather-appointed - Z71 & LTZ/LTZ+ 4x4 Crew Cab



Dark Shadow*



Nitrate Silver*

Absolute Red

Mineral Black*





Summit White

Power Blue*





Orange Crush*

• Standard • Optional

Capacity example.

Vehicle Load Example - Tow	ing	Example 1 Light Towing 1000 kg Trailer	Example 2 Heavy Towing 3500 kg Trailer	
Vehicle:			2.8L 4x4 LS Space Cab Chassis Auto	2.8L 4x2 LTZ Crew Cab Pickup Auto
Gross Combined Mass (GCM):	kg	6000 kg	6000 kg
less	(Total Trailer Mass less Tow Ball Load)			
Trailer Axle Load:		kg	900 kg	3150 kg
=Total	(NOTE: This value must not exceed the GVM of 3150 kg. If this value is greater you must use the applicable GVM to continue calculating the Colorado's remaining load capacity)	kg	3150 kg	2850 kg
less:				
Curb Mass:	(refer to weights table in brochure)	kg	1856 kg	2036 kg
less:				
Tow Ball Load:	(refer to towing section of owner's handbook)	kg	100 kg	350 kg
less:				
All Occupants:		kg	160 kg	160 kg
less:				
Mass of any optional access	ories (if fitted to vehicle)			
Tow Bar Package:		kg	34^ kg	30^ kg
Canopy:		kg		58 kg
Fitted Body/Tray:		kg	135 kg	
Other:		kg		
Other:		kg		
= Remaining Load Capacity*		kg	865 kg	216 kg

 $To calculate the payload capacity, visit \verb|https://www.holden.com.au/cars/colorado/payload-calculator/linearity. The payload capacity is a substitution of the payload capacity and the payload capacity is a substitution of the payload capacity and the payload capacity is a substitution of the payload capacity and the payload capacity is a substitution of the payload capacity and the payload capacity is a substitution of the payload capacity and the payload capacity is a substitution of the payload capacity and the payload capacity is a substitution of the payload capacity and the payload capacity is a substitution of the payload capacity and the payload capacity is a substitution of the payload capacity and the payload capacity is a substitution of the payload capacity and the payload$

It's the little things that add up to Holden Complete Care.

At Holden, we've been caring for Australians for more than 150 years and over that time, we've learned that it's the little things we can do for you that matter most.

Learn more at holden.com.au/completecare





5 year unlimited km warranty.1

Now you're better covered with a 5 year unlimited kilometre warranty standard across the range.

You've got more peace of mind from the moment your new Holden is registered, so you can get in and enjoy it without a care in the world.

Take your time test drive.2

Take up to 24 hours to see if it's the car you feel completely comfortable with. Drive it to work, show your friends, see what the family thinks. There's no pressure and no 'hard sell'.



At your call roadside assistance.

With Holden Roadside Assistance⁵, if the unexpected happens rest assured we'll be there to help. Flat battery, keys locked in the car, puncture.



Know your cost servicing.3

Know what a scheduled service will cost before you even drop off your car, for the life of the car. Our trained expert technicians ensure your car is getting the best possible care.



Keep you moving rental service.

While your car's being serviced, take advantage of Holden Rental Service⁶, where we give you the option of a replacement Holden. Because we believe nothing should keep you from driving.



Tailored to you finance.

With Holden Financial Services⁴ we offer competitive and flexible finance options that make it easy to get into the Holden that's right for you. You can organise the whole thing in one place, easy as that







^{*}This figure is the maximum load your vehicle is permitted to carry without exceeding its GVM/GCM rating. The load must be appropriately distributed and the maximum allowable front and rear axle load limits must not be exceeded. #Speak to your Holden Dealer for more information on recommended body lengths. "Two different tow bar masses shown; one for pickup box and one for cab chassis models

