SIERRA HD MODELS

2022 FEATURES, SPECS AND OPTIONS



Due to current supply-chain shortages, certain features shown have limited or late availability, or are no longer available. See the window label or a dealer regarding the features on an individual vehicle.

We have tried to make this guide comprehensive and factual. We reserve the right, however, to make changes at any time, without notice, in prices, colors, materials, equipment, specifications, models and availability. Specifications, dimensions, measurements, ratings and other numbers in this guide and other printed materials provided at the dealership or affixed to vehicles are approximations based on design and engineering drawings, prototypes and laboratory tests. Your vehicle may differ due to variations in manufacture and equipment. Since some information may have been updated since the time of publication, please check with your GMC dealer for complete details.





PRO



SLE



SLT



AT4



DENALI

YOUR SIERRA HD AWAITS					
KEY FEATURES See your GMC dealer or gmc.com for more feature details and requirements.	PRO	SLE	SLT	AT4	DENALI
EXTERIOR					
Vertical Trailering Mirrors (Power-Fold/-Extend on SLT, AT4 and Denali)	•	•	•	•	•
World's First Six-Function GMC MultiPro™ Tailgate	0	•	•	•	•
MultiPro Audio System by KICKER®¹ (Accessory)	_	0	0	0	0
Spray-on Bedliner	0	0	0	•	•
12 Cargo Bed Tie-Downs	•	•	•	•	•
Front Recovery Hooks ²	•	•	•	•	•
Side Bed Steps	•	•	•	•	•
CornerStep Rear Bumper	•	•	•	•	•
LED Fog Lamps	_	0	•	•	•
LED Roof Marker Lamps (Standard on All 3500 HD Dual Rear Wheel [DRW] Models)	0	0	0	0	•
LED Wheel Arch Lamps	•	•	•	•	•
Power-Retractable Assist Steps With LED Perimeter Lighting	_	_	_	0	0

Due to current supply-chain shortages, certain features shown have limited or late availability, or are no longer available. See the window label or a dealer regarding the features on an individual vehicle.

¹Non-GM warranty. Limited warranty by KICKER®, 3 years/36,000 miles, whichever comes first. For more information, contact your dealer. ²To avoid the risk of injury, never use recovery hooks to tow a vehicle. For more information, see the Recovery Hooks section of the vehicle Owner's Manual.



PRO



SLE



SLT



AT4



DENALI

YOUR SIERRA HD AWAITS					
KEY FEATURES See your GMC dealer or gmc.com for more feature details and requirements.	PRO	SLE	SLT	AT4	DENALI
INTERIOR					
40/20/40 Front Bench Seat	•	•	•	_	-
Heated and Ventilated Front Bucket Seats	_	-	O ¹	•1	•
Heated Leather-Wrapped Steering Wheel	_	O ¹	•1	• 1	•
Rear Air Vents (Double Cab and Crew Cab Models)	•	•	•	•	•
Rear Seatback Storage	_	0	•	•	•
Premium Floor Liners With Removable Carpet Inserts	_	_	0	•	0
Bose® Premium Audio System With Richbass Woofer	_	_	0	0	•

● Standard O Available — Not Available

Due to current supply-chain shortages, certain features shown have limited or late availability, or are no longer available. See the window label or a dealer regarding the features on an individual vehicle.









SLT



AT4



DENALI

YOUR SIERRA HD AWAITS					
KEY FEATURES See your GMC dealer or gmc.com for more feature details and requirements.	PRO	SLE	SLT	AT4	DENALI
CAPABILITY					
6.6L Gasoline V8 Engine With Direct Injection	•	•	•	•	•
6.6L Duramax Turbo Diesel V8 Engine	0	0	0	0	0
Allison® 10-Speed Automatic Transmission	0	0	0	0	0
All-Terrain Tires (Single Rear Wheel [SRW] Models Only) (Standard on All 3500 HD SRW Models)	0	0	•	•	•
Mud-Terrain¹ Tires (2500 Heavy Duty Models Only)	_	_	_	0	_
Traction Select System With Tow/Haul Mode	_	•	•	•	•
Digital Variable Steering Assist	_	_	•	•	•
Duralife Brake Rotors	•	•	•	•	•
Automatic Locking Rear Differential	•	•	•	•	•
AutoTrac Transfer Case (2-Speed Active)	_	0	0	•	•

Due to current supply-chain shortages, certain features shown have limited or late availability, or are no longer available. See the window label or a dealer regarding the features on an individual vehicle.



PRO



SLE



SLT



AT4



DENALI

YOUR SIERRA HD AWAITS					
KEY FEATURES See your GMC dealer or gmc.com for more feature details and requirements.	PRO	SLE	SLT	AT4	DENALI
SAFETY AND TECHNOLOGY					
ProGrade™ Trailering System With In-Vehicle Trailering App¹	_	0	•	•	•
Extended-Hold Hill Start Assist	•	•	•	•	•
Multicolor 15" Diagonal Head-Up Display	_	_	_	0	0
Rear Camera Mirror ²	_	_	_	0	0
High Definition Surround Vision ² With 2 Trailer-View Camera Provisions	_	_	0	0	•
Bed View Camera ² (Double Cab and Crew Cab Models)	0	0	0	0	•
Front and Rear Park Assist² (Features Will Not Function on Certain Models Without Dealer Retrofit; See Dealer for Details)	0	0	0	0	•
Lane Change Alert With Side Blind Zone Alert ²	0	0	0	0	•
Lane Departure Warning ²	_	0	0	0	•
Forward Collision Alert ²	0	0	0	0	•
Safety Alert Seat ²	_	_	0	0	•
Wireless Charging ³	_	_	0	0	•

Due to current supply-chain shortages, certain features shown have limited or late availability, or are no longer available. See the window label or a dealer regarding the features on an individual vehicle.

● Standard O Available — Not Available

¹App functionality and features vary with vehicle equipment and trim level. Data connection may be required. Some features require active service plan and working electrical system. User terms and limitations apply. ²Safety or driver-assistance features are no substitute for the driver's responsibility to operate the vehicle in a safe manner. Read the vehicle Owner's Manual for important feature limitations and information. ³The system wirelessly charges one compatible mobile device. Some phones have built-in wireless charging technology and others require a special adapter/back cover. To check for phone or other device compatibility, see my.gmc.com/learn or consult your carrier.



PRO



SLE



SLT



AT4



DENALI

YOUR SIERRA HD AWAITS					
KEY FEATURES See your GMC dealer or gmc.com for more feature details and requirements.	PRO	SLE	SLT	AT4	DENALI
SAFETY AND TECHNOLOGY CONTINUED					
Apple CarPlay ^{®1} Compatibility (Wireless on SLT, AT4 and Denali)	•	•	•	•	•
Android Auto™² Compatibility (Wireless on SLT, AT4 and Denali)	•	•	•	•	•
SiriusXM®³ (With Platinum Plan 3-Month Trial Subscription)	0	•	-	-	_
SiriusXM With 360L4 (With Platinum Plan 3-Month Trial Subscription)	_	0	•	•	•

● Standard O Available — Not Available

Due to current supply-chain shortages, certain features shown have limited or late availability, or are no longer available. See the window label or a dealer regarding the features on an individual vehicle.

¹Vehicle user interface is a product of Apple® and its terms and privacy statements apply. Requires compatible iPhone® and data plan rates apply. Apple CarPlay, Siri, iPhone and Apple Music are trademarks of Apple, Inc., registered in the U.S. and other countries.

²Vehicle user interface is a product of Google and its terms and privacy statements apply. Requires the Android Auto app on Google Play and a compatible Android smartphone. Data plan rates apply. You can check which smartphones are compatible at g.co/androidauto/requirements. Android, Google Play and Android Auto are trademarks of Google LLC.

³If you decide to continue service after your trial, your selected subscription plan will automatically renew thereafter. You will be charged at then-current rates. Fees and taxes apply. To cancel, you must call SiriusXM at 1-866-635-2349. See SiriusXM Customer Agreement for complete terms at siriusxm.com. All fees and programming subject to change.

©2022 SiriusXM Radio, Inc. All rights reserved.

⁴Some features, including streaming content and listening recommendations, require GM connected vehicle services vary by vehicle model and require active service plan, working electrical system, cell reception and GPS signal. See onstar.com for details and limitations.

- PACKAGES



PRO



SLE



SLT



۸Тл



DENALI

YOUR SIERRA HD AWAITS

SELECT PACKAGES

See your GMC dealer or qmc.com for more package details and requirements.

PRO

CONVENIENCE PACKAGE Includes keyless entry, EZ-Lift Tailgate (power-lock and -release), tinted glass, LED cargo bed lighting, rear-window defogger, cruise control and outside power-adjustable vertical trailering mirrors with heated upper glass; Regular Cab also includes power windows (express-up/-down driver and express-down passenger) and power door locks

1SA DRIVER ALERT PACKAGE Includes Front and Rear Park Assist¹ (features will not function on certain models without dealer retrofit; see dealer for details), Lane Change Alert with Side Blind Zone Alert₁ Rear Cross Traffic Alert¹ and perimeter lighting

1SA SAFETY CONFIDENCE PACKAGE Includes Forward Collision Alert, Automatic Emergency Braking, cruise control, steering wheel audio controls and 4.2" diagonal Driver Information Center with color display

SLE

SLE CONVENIENCE PACKAGE Includes dual-zone climate control, 10-way power driver seat including power lumbar, heated driver and front outboard passenger seats,² heated steering wheel,² manual-tilt and -telescoping steering column, rear-window defogger, keyless open and start, steering-column lock, remote start, content theft alarm, front 40/20/40 split bench with under-seat storage on Crew Cab and Double Cab models, 2 charge-only USB ports³ for second row, LED cargo bed lighting, rear auxiliary 12-volt power outlet and fog lamps; Single Rear Wheel (SRW) models also include roof marker lamps and rear wheelhouse liners (limited availability)

SLE VALUE PACKAGE Includes SLE Convenience Package and spray-on bedliner (Crew Cab and Double Cab models)

SLE PREFERRED PACKAGE Includes 120-volt power outlet, 120-volt bed-mounted power outlet, 8" diagonal Premium GMC Infotainment System, Sirius XM with 360L⁶ (with Platinum Plan 3-month trial subscription), High Definition Rear Vision Camera, 2 USB ports, Hitch Guidance with Hitch View, in-vehicle Trailering App, Universal Home Remote, rear sliding power window (Crew Cab and Double Cab models) and cloth Rear-Seat Storage Package (Crew Cab models)

SLE REMOTE START PACKAGE Includes remote start and rear-window defogger

SLT

SLT CONVENIENCE PACKAGE Includes bucket seats with center console, ventilated front seats, rear sliding power window, Universal Home Remote, 2 USB ports [inside console with bucket seats] with auxiliary input; Single Rear Wheel (SRW) models also include LED roof marker lamps

SLT PREFERRED PACKAGE Includes Bed View Camera, High Definition Surround Vision with 2 auxiliary trailer-view camera provisions, 8" diagonal Premium GMC Infotainment System with Navigation, Bose Premium Audio System with Richbass woofer and wireless charging.

SLT PREMIUM PACKAGE Includes SLT Convenience Package; SLT Preferred Package; Driver Alert Package I; spray-on bedliner; 6" rectangular, cab-length chrome assist steps (Crew Cab models only); and 6" rectangular chrome assist steps (Double Cab models only)

Due to current supply-chain shortages, certain features shown have limited or late availability, or are no longer available. See the window label or a dealer regarding the features on an individual vehicle.

Safety or driver-assistance features are no substitute for the driver's responsibility to operate the vehicle in a safe manner. Read the vehicle Owner's Manual for important feature limitations and information. ²Feature will not function on certain models without dealer retrofit. See dealer for details. ³Not compatible with all devices. ⁴Functionality varies by model. Full functionality requires compatible Bluetooth® and smartphone, and USB connectivity for some devices. ⁵Some features, including streaming content and listening recommendations, require GM connected vehicle services. GM connected vehicle services vary by vehicle model and require active service plan, working electrical system, cell reception and GPS signal. See onstar.com for details and limitations. ⁶App functionality and features vary with vehicle equipment and trim level. Data connection may be required. Some features require active service plan and working electrical system. User terms and limitations apply. ⁷Map coverage available in the United States, Puerto Rico and Canada. ⁸The system wirelessly charges one compatible mobile device. Some phones have built-in wireless charging technology and others require a special adapter/back cover. To check for phone or other device compatibility, see my,gmc.com/learn or consult your carrier.

- PACKAGES



PRO



SLF



SLT



AT4



DENALI

YOUR SIERRA HD AWAITS

SELECT PACKAGES CONTINUED

See your GMC dealer or qmc.com for more package details and requirements.

AT4

AT4 PREFERRED PACKAGE Includes Bed View Camera, High Definition Surround Vision with 2 auxiliary trailer-view camera provisions, Universal Home Remote, rear sliding power window, 8" diagonal Premium GMC Infotainment System² with Navigation, Bose Premium Audio System with Richbass woofer, roof marker lamps and wireless charging 4

AT4 PREMIUM PLUS PACKAGE Includes AT4 Preferred Package, Driver Alert Package I, Driver Alert Package II, 20" machined aluminum wheels with high-gloss black accents, power sunroof, Technology Package and AT4 high-clearance steps

DENALI

DENALI ULTIMATE PACKAGE Includes Technology Package and power sunroof

DENALI BLACK DIAMOND EDITION Includes 6.6L Duramax Turbo Diesel engine, Ebony Twilight Metallic exterior color, Denali Ultimate Package, auxiliary trailer camera, MultiPro Audio System by KICKER®, premium front and rear floor liners with removable carpet inserts, Trailer Tire Pressure Monitoring System, power-retractable assist steps with stainless-steel accents and LED perimeter lighting and 20" high-gloss black painted aluminum wheels (SRW models only)

ADDITIONAL PACKAGES

DRIVER ALERT PACKAGE I¹ Includes Front and Rear Park Assist (features will not function on certain models without dealer retrofit; see dealer for details), Lane Change Alert with Side Blind Zone Alert, Rear Cross Traffic Alert and perimeter lighting (available on SLE, SLT and AT4)

DRIVER ALERT PACKAGE II Includes Forward Collision Alert, Lane Departure Warning, Automatic Emergency Braking, IntelliBeam—auto high beams and Following Distance Indicator (available on SLE, SLT and AT4)

TECHNOLOGY PACKAGE Includes Rear Camera Mirror, ¹ 8" digital Driver Information Center (AT4 models) and multicolor 15" diagonal Head-Up Display (available on AT4 and Denali)

X31 OFF-ROAD AND PROTECTION PACKAGE Includes off-road suspension with twin-tube Rancho® shocks, Hill Descent Control, skid plates, spray-on bedliner, all-weather floor liners, X31 badge on bed, plus either 18" 6-spoke machined aluminum wheels with Dark Gray Metallic accents and all-terrain blackwall tires on SLE or 20" 6-spoke machined aluminum wheels with Bright Silver accents and all-terrain blackwall tires on SLT (available on SRW Double Cab and Crew Cab SLE and SLT)

X31 OFF-ROAD PACKAGE Requires 4WD model. Includes off-road suspension with twin-tube Rancho shocks, Hill Descent Control, skid plates and X31 hard badge on bed. Not available with Dual Rear Wheel (DRW) models (available on SRW Pro, SLE and SLT).

SNOW PLOW PREP/CAMPER PACKAGE Requires 4WD model. Includes 220-amp alternator, increased front GAWR, skid plates, pass-through dash grommet hole and roof emergency light provisions (available on all trims).

GOOSENECK/FIFTH-WHEEL PREP PACKAGE Includes hitch platform with tray to accept ball, stamped bed holes with removable caps installed, integrated trailer brake controller on Pro models and bed-mounted 7-pin trailer harness. Additional package content including Bed View Camera¹ and spray-on bedliner varies by trim. See your dealer or gmc.com for more details (available on all trims).

HEAVY-DUTY FRONT SPRING/CAMPER PACKAGE Includes increased front GAWR (available on all trims)

Due to current supply-chain shortages, certain features shown have limited or late availability, or are no longer available. See the window label or a dealer regarding the features on an individual vehicle.

¹Safety or driver-assistance features are no substitute for the driver's responsibility to operate the vehicle in a safe manner. Read the vehicle Owner's Manual for important feature limitations and information. ²Functionality varies by model. Full functionality requires compatible Bluetooth and smartphone, and USB connectivity for some devices. ³Map coverage available in the United States, Puerto Rico and Canada. ⁴The system wirelessly charges one compatible mobile device. Some phones have built-in wireless charging technology and others require a special adapter/back cover. To check for phone or other device compatibility, see my.gmc.com/learn or consult your carrier. ⁵Non-GM warranty. Limited warranty by KICKER®, 3 years/36,000 miles, whichever comes first. For more information, contact your dealer. ⁶Requires available Trailer Tire Pressure Monitoring System and installation of trailer tire pressure monitor sensors.



PRO



SLE



SLT

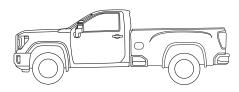


AT4



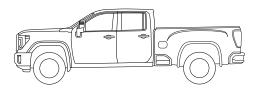
DENALI

YOUR SIERRA HD AWAITS



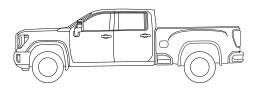
REGULAR CAB LONG BED

Available on Pro and SLE in single- or dual-rear-wheel configurations.



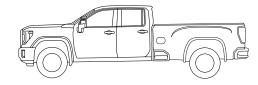
DOUBLE CAB STANDARD BED

Available on Pro, SLE and 2500 HD SLT in single-rear-wheel configurations.



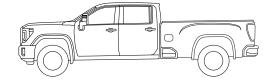
CREW CAB STANDARD BED

Available on Pro, SLE, SLT, AT4 and Denali in single-rear-wheel configurations.



DOUBLE CAB LONG BED

Available on Pro and SLE in single- or dual-rear-wheel configurations. Available on 2500 HD SLT in single-rear-wheel configuration only.



CREW CAB LONG BED

Available on Pro, SLE, SLT and Denali in single- or dual-rear-wheel configurations.

Available on AT4 in single-rear-wheel configuration only.

Due to current supply-chain shortages, certain features shown have limited or late availability, or are no longer available. See the window label or a dealer regarding the features on an individual vehicle.

YOUR SIERRA HD AWAITS

6.6L DURAMAX TURBO DIESEL V8 ENGINE SPECIFICATIONS

MODEL	САВ	BED	MAX GVWR (LBS) ¹	MAX GCWR (LBS) ²	MAX CONVENTIONAL TRAILER WEIGHT RATING (LBS) ³	MAX FIFTH-WHEEL TRAILER WEIGHT RATING (LBS) ³	MAX GOOSENECK TRAILER WEIGHT RATING (LBS) ³	MAX PAYLOAD (LBS) ⁴
	Regular 2WD	Long	10,750	26,000	14,500	18,510	18,510	3,715
	Regular 4WD	Long	10,960	26,000	14,500	18,190	18,190	3,650
	Double 2WD	Standard	10,900	26,000	14,500	18,200	18,200	3,561
	Double 4WD	Standard	11,200	26,000	14,500	17,890	17,890	3,546
250	Double 2WD	Long	11,100	26,000	14,500	18,040	18,040	3,595
2500	Double 4WD	Long	11,450	26,000	14,500	17,750	17,750	3,657
	Crew 2WD	Standard	11,050	27,500	18,500	18,500	18,500	3,553
	Crew 4WD	Standard	11,350	27,500	18,500	18,500 ⁵	18,500⁵	3,563 ⁶
	Crew 2WD	Long	11,200	27,500	18,500	18,500	18,500	3,536
	Crew 4WD	Long	11,550	27,500	18,500	18,500	18,500	3,597
	Regular 2WD	Long	11,500	29,700	14,500	21,500	21,500	4,215
	Regular 4WD	Long	11,800	29,700	14,500	21,500	21,500	4,217
	Double 2WD	Long	11,850	29,700	14,500	21,490	21,490	4,130
	Double 4WD	Long	12,150	29,700	14,500	21,210	21,210	4,148
3500 SRW	Crew 2WD	Standard	11,750	29,700	20,000	21,500	21,500	4,135
	Crew 4WD	Standard	12,100	29,700	20,000	21,300 ⁸	21,300°	4,185°
	Crew 2WD	Long	11,900	29,700	20,000	21,330	21,330	4,013
	Crew 4WD	Long	12,250	29,700	20,000	21,04010	21,04010	4,07811
	Regular 2WD	Long	14,000	43,900	20,000	32,000	36,00012	6,523
	Regular 4WD	Long	14,000	40,000	20,000	31,760	31,760	6,196
	Double 2WD	Long	14,000	40,000	20,000	31,500	31,500	6,059
3500 DRW	Double 4WD	Long	14,000	40,000	20,000	31,340	31,340	5,777
	Crew 2WD	Long	14,000	40,000	20,000	31,400	31,400	5,892
	Crew 4WD	Long	14,000	40,000	20,000	31,180 ¹³	31,18013	5,66214

¹Maximum Gross Vehicle Weight Rating (GVWR). When properly equipped; includes weight of vehicle, passengers, cargo and equipment. ²Gross Combination Weight Rating (GCWR) when properly equipped; includes weight of vehicle and trailer combination, including the weight of driver, passengers, fuel, optional equipment and cargo in the vehicle and trailer. ³Requires properly equipped vehicle. Maximum trailering ratings are intended for comparison purposes only. Before you buy a vehicle or use it for trailering, carefully review the trailering section of the Owner's Manual. The trailering capacity of your specific vehicle maximum payload ratings are intended for comparison purposes only. Before you buy a vehicle or use it to haul people or cargo, carefully review the vehicle loading section of the Owner's Manual and check the carrying capacity of your specific vehicle on the label on the inside of the driver's doorjamb. ⁵Denali max rating is 1,860 lbs. ⁶AT4 max rating is 3,331 lbs. Denali max rating is 3,439 lbs. Denali max rating is 3,439 lbs. Denali max rating is 3,897 lbs. ⁸AT4 max rating is 3,897 lbs. ¹⁰AT4 max rating is 4,050 lbs. Denali max rating is 3,931 lbs. ¹²Requires available Max Trailering Package and gooseneck hitch. ¹³Denali max rating is 3,931 lbs. ¹⁴Denali max rating is 3,472 lbs.

YOUR SIERRA HD AWAITS

6.6L GASOLINE V8 ENGINE SPECIFICATIONS

MODEL	САВ	BED	MAX GVWR (LBS) ¹	MAX GCWR (LBS) ²	MAX CONVENTIONAL TRAILER WEIGHT RATING (LBS) ³	MAX FIFTH-WHEEL TRAILER WEIGHT RATING (LBS) ³	MAX GOOSENECK TRAILER WEIGHT RATING (LBS) ³	MAX PAYLOAD (LBS) ⁴
	Regular 2WD	Long	10,150	24,000	14,500	17,370	17,370	3,979
	Regular 4WD	Long	10,450	24,000	14,500	17,060	17,060	3,965
	Double 2WD	Standard	10,250	24,000	14,500	17,050	17,050	3,762
	Double 4WD	Standard	10,550	24,000	14,500	16,740	16,740	3,747
	Double 2WD	Long	10,400	24,000	14,500	16,930	16,930	3,792
2500	Double 4WD	Long	10,750	24,000	14,500	16,650	16,650	3,854
	Crew 2WD	Standard	10,350	24,000	14,500	16,940	16,940	3,751
	Crew 4WD	Standard	10,650	24,000	14,500	16,650 ⁵	16,650 ⁵	3,760 ⁶
	Crew 2WD	Long	10,500	24,000	14,500	16,840	16,840	3,800
	Crew 4WD	Long	10,850	24,000	14,500	16,550 ⁷	16,550 ⁷	3,8628
	Regular 2WD	Long	10,750	24,000	14,500	17,200	17,200	4,481
	Regular 4WD	Long	11,100	24,000	14,500	16,950	16,950	4,534
	Double 2WD	Long	11,100	24,000	14,500	16,700	16,700	4,373
	Double 4WD	Long	11,400	24,000	14,500	16,500	16,500	4,391
3500 SRW	Crew 2WD	Standard	11,000	24,000	14,500	16,700	16,700	4,316
	Crew 4WD	Standard	11,350	24,000	14,500	16,530°	16,530°	4,36510
	Crew 2WD	Long	11,150	24,000	14,500	16,700	16,700	4,333
	Crew 4WD	Long	11,500	24,000	14,500	16,41011	16,410 ¹¹	4,39812
	Regular 2WD	Long	14,000	24,000	16,800	16,800	16,800	7,442
	Regular 4WD	Long	14,000	24,000	16,800	16,710	16,710	7,145
	Double 2WD	Long	14,000	24,000	16,400	16,400	16,400	6,985
3500 DRW	Double 4WD	Long	14,000	24,000	16,390	16,270	16,270	6,703
	Crew 2WD	Long	14,000	24,000	16,300	16,200	16,200	6,894
	Crew 4WD	Long	14,000	24,000	16,240 ¹³	16,120 ¹⁴	16,12014	6,610 ¹⁵

¹Maximum Gross Vehicle Weight Rating (GVWR). When properly equipped; includes weight of vehicle, passengers, cargo and equipment. ²Gross Combination Weight Rating (GCWR) when properly equipped; includes weight of vehicle and trailer combination, including the weight of driver, passengers, fuel, optional equipment and cargo in the vehicle and trailer. ³Requires properly equipped vehicle. Maximum trailering sare intended for comparison purposes only. Before you buy a vehicle or use it for trailering, carefully review the trailering section of the Owner's Manual. The trailering specific vehicle may vary. The weight of passengers, cargo and options or accessories may reposer only and options or accessories may reposer only. Before you buy a vehicle or use it to houl people or cargo, carefully review the vehicle loading section of the Owner's Manual and check the carrying capacity of your specific vehicle on the label on the inside of the driver's doorjamb. ⁵AT4 max rating is 16,380 lbs. Denali max rating is 16,270 lbs. ⁶AT4 max rating is 3,348 lbs. ⁹AT4 max rating is 16,210 lbs. ⁹AT4 max rating is 3,488 lbs. ⁹AT4 max rating is 16,210 lbs. ¹⁴Denali max rating is 4,196 lbs. Denali max rating is 4,075 lbs. ¹³Denali max rating is 16,010 lbs. ¹⁴Denali max rating is 6,374 lbs.

YOUR SIERRA HD AWAITS

ENGINE SPECIFICATIONS

ENGINE	BORE & STROKE (IN./MM)	BLOCK MATERIAL	CYLINDER HEAD MATERIAL	COMPRESSION RATIO	VALVETRAIN	FUEL DELIVERY	HORSEPOWER	TORQUE
6.6L Duramax Turbo Diesel V8	4.05 x 3.89 / 103 x 99	Cast iron	Cast aluminum	16.0 : 1	Overhead valve, four valves per cylinder	Common-rail direct fuel injection	445 @ 2800	910 @ 1600
6.6L gasoline V8	4.06 x 3.86 / 103.25 x 98	Cast iron with nodular iron main caps	Cast aluminum	10.75 : 1	Overhead valve, two valves per cylinder, Variable Valve Timing	Direct fuel injection	401 @ 5200	464 @ 4000

TRANSMISSION SPECIFICATIONS

TRANSMISSION TYPE	GEAR RATIOS (:1)	FIRST	SECOND	THIRD	FOURTH	FIFTH	SIXTH	SEVENTH	EIGHTH	NINTH	TENTH	REVERSE	FINAL DRIVE RATIO
Allison 10-speed automatic (6.6L Duramax Turbo Diesel V8)		4.54	2.87	2.06	1.72	1.48	1.26	1.00	0.85	0.69	0.63	4.54	3.42
6L90 6-speed automatic (6.6L gasoline V8)		4.03	2.36	1.53	1.15	0.85	0.67	-	_	_	-	3.06	3.73