










MULTI

Faceted function





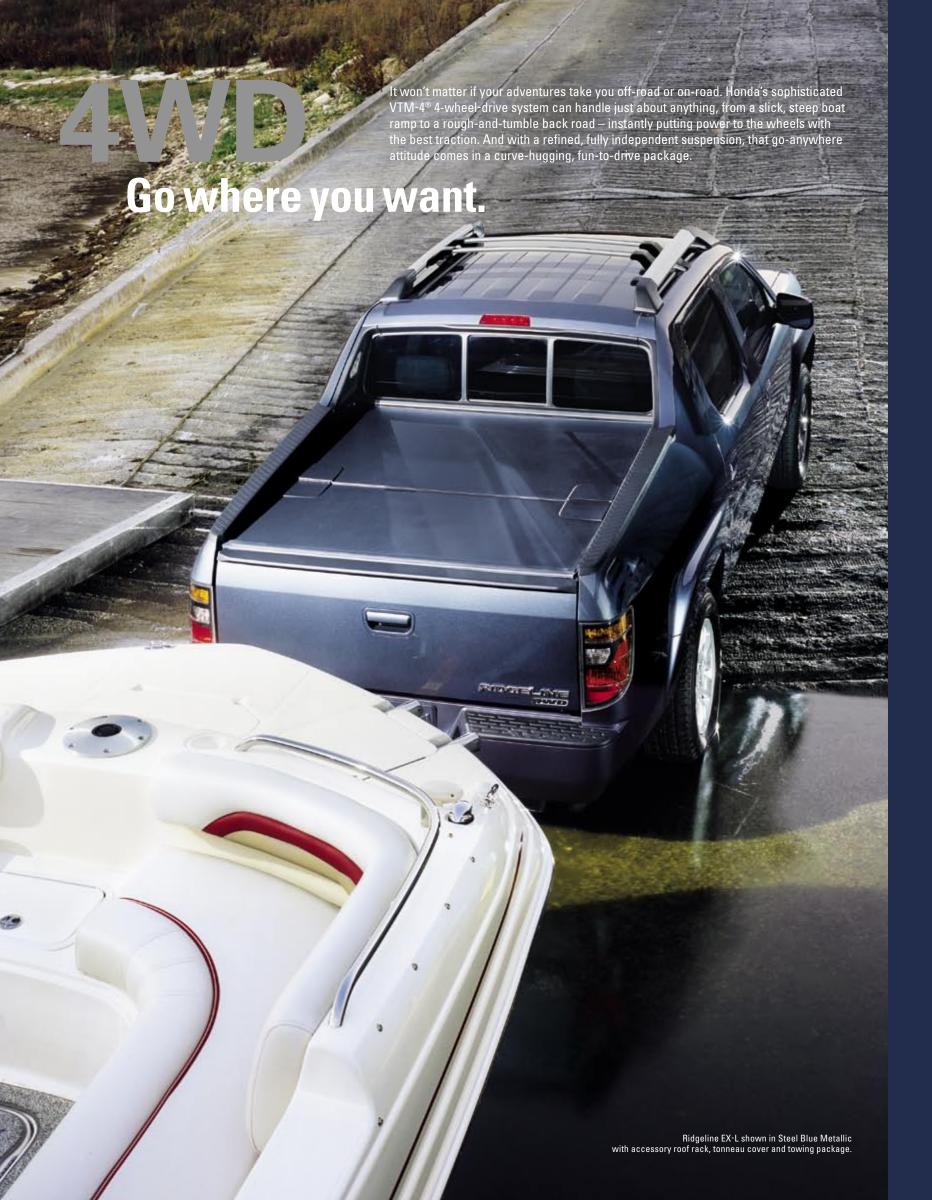


Swing the dual-action tailgate to the side for quick access to the huge In-Bed Trunk. It'll swallow a weekend's worth of gear, easy. The tailgate can also fold down, and is designed to support 137 kg. Slide in a thick stack of 4x8 plywood or load a couple of Honda dirt bikes or an ATV.* The 5-foot-long (1524 mm), super-durable, steel-reinforced composite cargo bed resists dents and corrosion, and is reinforced by high-strength steel crossmembers to handle a 1/2-ton payload. And cargo lights and tie-downs help make loading a breeze.









SUSPENSION

Unlike most trucks' solid rear axle, the Ridgeline has an independent suspension, both front and rear. So its rugged off-road abilities are paired with a refined on-road ride, a stable, firmly planted feel, responsive steering and confidence-inspiring cornering. And you still get more than 200 mm of ground clearance.



INTEGRATED CLOSED-BOX FRAME

The rugged closed-box frame is integrated with unibody construction. It's the best of all worlds: a tough, tow-ready truck with a smooth ride that won't bust your guts.

FRONT DIFFERENTIAL

Under normal driving conditions, the VTM-4 system channels all power to the front differential.
This maximizes efficiency when 4WD isn't needed, like when on dry pavement.

4-WHEEL-DRIVE SYSTEM

Sensors continually monitor traction at each whee and send a stream of data to the VTM-4 ECU. The ECU then instantly distributes torque to all four wheels to maintain optimum traction.

PROPELLER SHAFT


The centre propeller shaft continually sends power to the rear differential, where it can be transmitted the rear wheels. It also features a special damper to help reduce vibration.

VTM-4 LOCK

When you need to start off in extreme low-traction conditions, such as ice or loose gravel, just push a button to lock the rear differential for extra help to get moving. And it can stay locked up to 29 km/h.

REAR DIFFERENTIAL UNIT

Electromagnetic clutches in the rear differential can be signaled by the VTM-4 system to deliver up to 70% of engine power to the rear wheels for reassuring 4WD.



We've got your back. And front. And sides.

Get behind the wheel of a truck, and you feel like you could take on just about anything. And no other truck backs up that feeling with as much high-tech, real-world readiness as the Ridgeline. From its reinforced, rigid unibody to airbags to sophisticated stability systems, this pickup truck is a showcase of Honda's automotive "safety for everyone" initiative — a powerful statement of how we're dedicated to putting advanced safety technology in all our vehicles.

INTEGRATED CLOSED-BOX FRAME The coverage show, that is not useful of polishines as what you have under the when even it. So when now that the have prefidence, we are rared with internal high-strength actine editions. A doch the farme rail and all seven reconstructions the strength of t



REINFORCED UNIBODY

The body structure of the Ridgeline is designed to be highly rigid for enhanced crash protection. It works with front and rear crumple zones that absorb and dissipate crash energy.



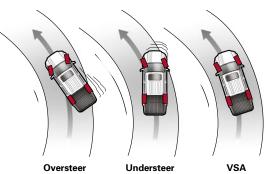
BRAKE ASSIST AND EBD

Brake Assist helps apply maximum braking in emergency situations. And Electronic Brake Distribution (EBD) varies the braking force at each wheel – helpful when hauling uneven loads.



ANTI-LOCK BRAKING

The anti-lock braking system in the Ridgeline benefits from a 4-channel design, so each wheel is controlled individually. Combined with its large brake rotors, short stops are a snap.



VEHICLE STABILITY ASSIST

Vehicle Stability Assist (VSA®) monitors traction and automatically corrects oversteer or understeer. It can help keep you on your intended path, before you may even know there's a problem.



TIRE PRESSURE MONITORING

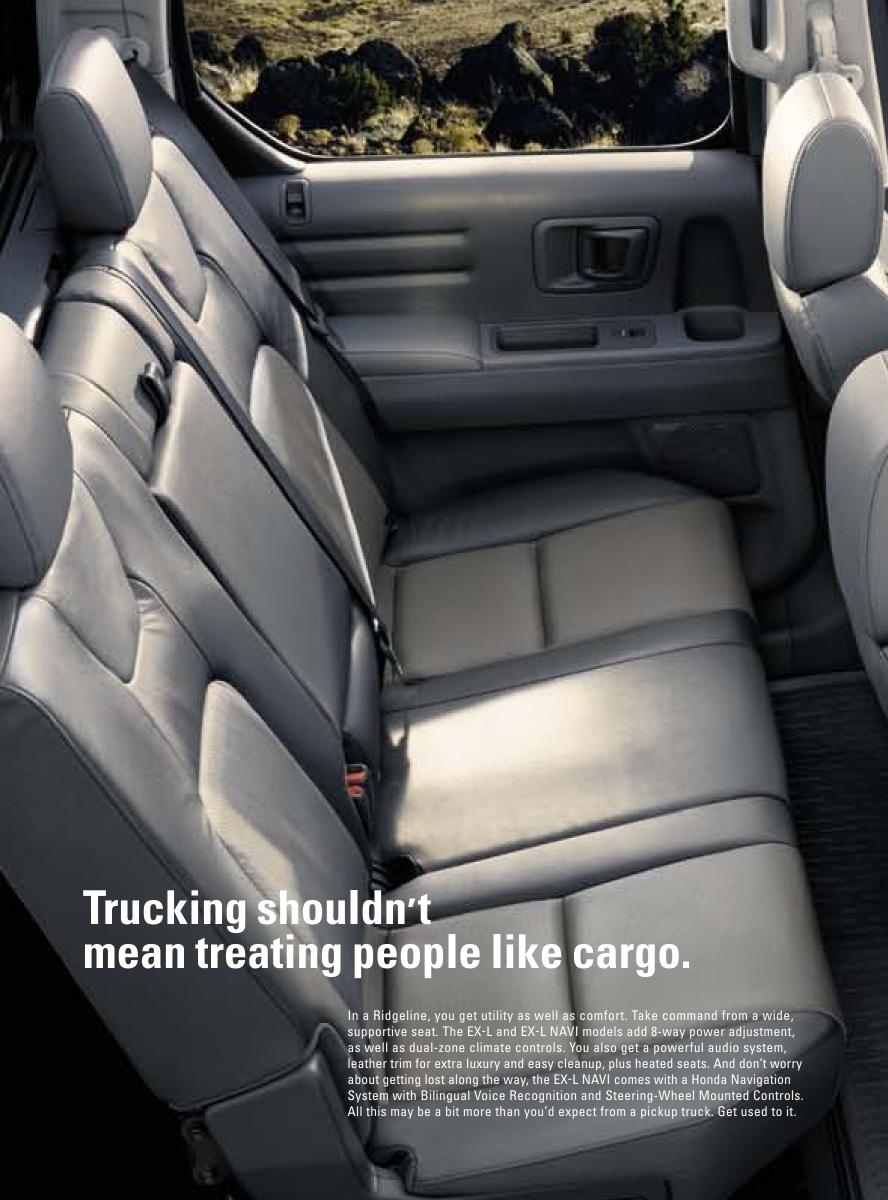
A standard Tire Pressure Monitoring System (TPMS) continually checks the pressure at each tire, and an in-dash display will alert the driver when a particular tire's pressure is low.



AIRBAGS

Front, side, and side curtain airbags are all standard.* And a rollover sensor can detect different rollover scenarios, and then deploy the side curtain airbags appropriately.

*Honda reminds you and your passengers to always buckle up.







AUDIO SYSTEM: Pump tunes through a powerful, 6-speaker audio system. Select models add a hidden 6-disc in-dash CD changer, a subwoofer and even an MP3 auxiliary input jack.

LIFT-UP REAR SEAT: The workhorse-like utility of the Ridgeline extends into the passenger compartment. The rear bench seat is not only comfortable, it offers plenty of extra under-seat storage on the flat floor, too.





MOONROOF: The power moonroof, standard on the EX-L NAVI and available on the EX-L, can help keep you in touch with the outdoors. And while it provides a fresh air experience, it's also designed to minimize wind buffeting when open.

60/40 SPLIT: The innovative 60/40 split rear seat offers lots of options as far as how you configure passengers and cargo. Bed's full? Want more lockable storage? You're just an easy flip or two away from ready-to-roll.





CENTRE CONSOLE: The centre console is a cargo bay in and of itself. It'll even get bigger when you slide the front edge forward. It has a wide armrest, a hidden tray for small items and a sliding beverage holder/food tray.

STORAGE SOLUTIONS: Fold up half the rear seat, and take a passenger along with a whole lot of gear. The rear centre console has bright courtesy lights that brighten up the floor area, even with the seat down.





POWER SLIDING REAR WINDOW:

With just the push of a button, you can open the power sliding rear window and let in a little fresh air. A warning alerts the driver to close it before exiting.

REAR STORAGE: Thanks to the lift-up seat and wide-opening doors, even a full-size mountain bike will fit right in.* Whether you need that space for passengers, cargo or some of both, the Ridgeline is ready.

*Honda reminds you to properly secure items in the cargo are







Fully loaded or jam-packed with all the extras, the choice is yours.

While the new Ridgeline LX comes equipped with just about everything you'd have in your new truck "I need" column, we left room for a few things from the "I want" side, too. So check out the EX-L model's extras, and if you really want to live it up, consider the Ridgeline EX-L NAVI. And talk to your Dealer about the many available Ridgeline accessories. With Ridgeline, all the choices are good ones.

- 255-hp, 3.5-litre, 24-Valve SOHC VTEC V6 Engine

- Fresh Air Intake
 5-Speed Automatic Transmission
 Variable Torque Management® 4-Wheel Drive System (VTM-4)
 Locking Rear Differential
- Heavy-Duty Power Steering Cooler
- Heavy-Duty Radiator with Dual 160-Watt Fans
- Integrated Closed-Box Frame with Unibody Construction
 Steel-Reinforced Composite (SRC) Cargo Bed
 4-Wheel Independent Suspension

- Anti-Lock Braking System (ABS) with EBD and
- Drive-by-Wire Throttle System[™]
- Vehicle Stability Assist (VSA) with Traction Control
 Front, Side and Side Curtain Airbags with Rollover Sensor
- Tire Pressure Monitoring System (TPMS)
- 100-Watt AM/FM/CD Audio System with 6 Speakers
- In-Bed Trunk[™]
- Dual-Action Tailgate[™]
- Power Windows and Door Locks
 60/40 Lift-Up Rear Seat with Underseat Storage

RIDGELINE EX-L

- Adds to or replaces LX features:
- 17-Inch Alloy Wheels
- Available Power Moonroof

- Security System
 Body-Coloured Heated Side Mirrors
 Dual-Zone Automatic Climate Control System
- Steering Wheel-Mounted Audio Controls
- Driver's Seat with 8-Way Power Adjustment and Lumbar Support
- Heated Front Seats
- Rearview Mirror with Compass
- Leather-Wrapped Steering Wheel
- HomeLink® Garage Door Opener
- 160-Watt AM/FM/6-Disc In-Dash CD Changer Audio System with 7 Speakers including
- Exterior Temperature Indicator

RIDGELINE EX-L NAVI

- Adds to or replaces EX-L features:
- Ambient Console Lighting
- Power Moonroof
- · Honda Navigation System with Bilingual Voice Recognition & Steering-Wheel Mounted Controls
- · MP3/Digital Media Auxiliary Jack

COLOUR Make a statement.






AMMONITE GREEN METALLIC



REDROCK PEARL

Exterior / Interior Colours	LX	EX-L	EX-L NAVI
Ammonite Green Metallic	Olive	Olive Leather	Olive Leather
Billet Silver Metallic	Grey	Grey Leather	Grey Leather
Nighthawk Black Pearl	Grey	Grey or Beige Leather	Grey or Beige Leather
Redrock Pearl	Grey	Grey Leather	Grey Leather
Steel Blue Metallic	Grey	Grey Leather	Grey Leather





ENGINE 3.5-Litre, 24-Valve, SOHC VTEC® V6 Engine 255 hp @ 5750 rpm

252 lb.-ft. @ 4500 rpm Bore and Stroke (mm): 89 x 93 Compression Ratio: 10.0:1

Direct Ignition System with Immobilizer Drive-by-Wire Throttle System™ Fresh-Air Intake Multi-Point Fuel Injection

DRIVETRAIN

5-Speed Automatic Transmission Gear Ratios: 1st: 2.693, 2nd: 1.566, 3rd: 1.023, 4th: 0.729, 5th: 0.531 Reverse: 1.889, Final Drive: 4.533

Heavy-Duty Automatic-Transmission Cooler **Locking Rear Differential** Variable Torque Management® 4-Wheel-Drive System (VTM-4®)

TOWING

2745 kg Gross Vehicle Weight Rate (GVWR) 4574 kg Gross Combined Weight Rating (GCWR) 705 kg (1,550 lbs.) Total Payload Capacity 2268 kg (5,000 lbs.) Towing Capacity²

Heavy-Duty Power-Steering Cooler Heavy-Duty Radiator with Dual 160-Watt Fans Pre-Wired for 4- and 7-Pin Trailer Connection Pre-Wire for Trailer Brake Controller

BODY/SUSPENSION/CHASSIS

All-Season Tires: P245 / 65 R17 Body Contruction: Fully Boxed High-Strength Steel (HSS) Frame Rails and Crossmembers with Internal Stiffeners Body Type: Integrated Closed-Box Frame with Unibody Construction MacPherson Strut Front Suspension Multi-Link Rear Suspension with Trailing Arms Power-Assisted Ventilated Front Disc / Rear Solid Disc Brakes (mm): 320 / 333

Stabilizer Bar (mm, front / rear): 23.0 / 25.0 Steel-Reinforced Composite (SRC) Cargo Bed Steering Ratio: 18.5:1 Steering Wheel Turns, Lock-to-Lock: 3.38 Turning Diameter, Curb-to-Curb (m): 12.9 Variable-Assist Power Rack-and-Pinion Steering

SAFETY

3-Point Seatbelts at All Seating Positions 4-Wheel Anti-lock Braking System (ABS) 8 km/h Impact Absorbing Bumpers Adjustable Front Seatbelt Anchors Child-Proof Rear Door Locks Driver and Front Passenger Dual-Stage, Dual-Threshold Airbags (SRS) Driver and Front Passenger Side Airbags (SRS) with Passenger Seat Occupant Detection System (OPDS)

Electronic Brake Distribution (EBD) Front 3-Point Seatbelts with Automatic Tensioning System Headrests at All Seating Positions Lower Anchors and Tethers for Children (LATCH) (2nd Row 3 positions) Side Curtain Airbags with Rollover Sensor Tire Pressure Monitoring System (TPMS) Vehicle Stability Assist (VSA®) with Traction Control System (TCS)

58 / 42

14.4 / 10.1

58 / 42

14.4 / 10.1

EXTERIOR MEASUREMENTS EX-L NAVI EX-L LX 3100 Wheelbase (mm) 3100 3100 Length (mm) 5253 5253 5253 Height (mm) 1786 1786 (1808 w/ Moonroof) 1808 Width (mm, no mirrors / mirrors) 1938 / 2217 1938 / 2217 1938 / 2217 Track (mm. front / rear) 1705 / 1700 1705 / 1700 1705 / 1700 Ground Clearance (mm) 208 208 208 Approach / Rampover / Departure Angles (degrees) 24.5 / 21 / 22 24.5 / 21 / 22 24.5 / 21 / 22 1524 / 2006 Cargo Bed Length (mm, tailgate up / down) 1524 / 2006 1524 / 2006 Cargo Bed Width (mm, between wheel wells) 1257 1257 1257 Heavy-Duty Tie-Down Cleats (6) Capacity (kg per cleat) 159 159 159 In-Bed Trunk™ Capacity (L) 240.7 240.7 240.7 2040 (2059 w/ Moonroof) Curb Weight (kg) 2043 2064

Weight Distribution (%, front/rear) INTERIOR MEASUREMENTS

Headroom (mm, front/2nd row)	1034 / 993	1034 / 993 (983 / 991 w/ Moonroof)	983 / 991
Legroom (mm, front/2nd row)	1036 / 925	1036 / 925	1036 / 925
Shoulder Room (mm, front/2nd row)	1605 / 1590	1605 / 1590	1605 / 1590
Hiproom (mm, front / 2nd row)	1463 / 1453	1463 / 1453	1463 / 1453
Passenger Volume (L)	3171	3171 (3084 w/ Moonroof)	3084
Cargo Volume (L, underneath 2nd row seat)	74	74	74
Cargo Volume (<i>L, 2nd row seat folded</i>)	1172	1172 (1118 w/ Moonroof)	1118
Seating Capacity	5	5	5

58 / 42

FUEL ECONOMY Fuel Consumption, City / Highway (L/100km) – A.T.

Fuel Capacity (L) Regular Unleaded Required Fuel Regular Unleaded Regular Unleaded

14.4 / 10.1

Leather-Trimmed Seats MP3 / Digital Media Auxiliary Jack

EXTERIOR FEATURES	LX	EX-L	EX-L NAVI
Dual-Action Tailgate	•	•	•
Front Mud Guards	•	•	•
Heat Rejecting Green Tinted Glass	•	•	•
Heavy-Duty Front and Rear Tow Hooks	•	•	•
Hidden Roof-Mounted Antenna	•	•	•
In-Bed Trunk™	•	•	•
Integrated Bed Lights (4) with Auto-Off Timer	•	•	•
Large Foldable Side Mirrors	•	Body-Coloured / Heated	Body-Coloured / Heated
Multi-Reflector Halogen Headlights	•	Auto-Off	Auto-Off
Power Moonroof		Available	•
Rear Privacy Glass		•	•
Security System		•	•
Variable Intermittent Windshield Wipers with Automatic Heated Wiper Zone	•	•	•
Wheels	17" styled steel	17" Alloy	17" Alloy
***************************************	17 Otylou otool	17 71110 y	17 7110 y
COMFORT & CONVENIENCE			
12-Volt Accessory Outlets (2 front, 1 rear)	•	•	•
Adjustable Steering Column	•	•	•
Air Conditioning (CFC-Free)			
with Micron Air Filtration	•	•	•
Automatic Dual-Zone Climate Control System		•	•
All-Weather Heavy-Duty Floor Mats	•	•	•
Beverage Holders <i>(2 front, 4 rear)</i>	•	•	•
Coin Holder	•	•	•
Column-Mounted Shift Lever	•	•	•
Cruise Control	•	•	•
Door Mounted Entry Lights (4)		•	•
Door-Pocket Storage Bins	•	•	•
Front and Rear Map Lights (4)	•	•	•
Front Passenger Illuminated Vanity Mirror	•	•	•
HomeLink® Garage Door Opener³			•
		•	•
Honda Navigation System with Bilingual Voice Recognition & Steering-Wheel Mounted Controls			•
Keyless Remote Entry	•	•	•
Leather-Wrapped Steering Wheel		•	•
Maintenance Minder	•	•	•
Multifunctional Centre Console Storage with Sliding Armrest	•	•	•
Power Door Locks	•	•	•
Power Sliding Rear Cabin Window	•	•	•
Power Windows with Driver's One Touch Up / Down	•	•	•
Rearview Mirror with Compass		•	
Remote Fuel Filler Door Release	•	•	•
Seatback Pockets	•	•	•
Steering Wheel-Mounted Controls	Cruise	Cruise / Audio	Cruise / Audio / NAVI
Sunglasses Holder	•	•	•
CEATING			
SEATING			
60 / 40 Fold-Up Rear Seat with Underseat Cargo Zone	Γ \Λ/ \Λ/ Ι	0.14/	• 0 M/ D
Driver's Seat Adjustment	5-Way Manual	8-Way Power	8-Way Power
Driver's Seat Height Adjustment	Manual	Power	Power

Driver's Seat Height Adjustment Manual Power Power Driver's Seat Lumbar Support Power Power **Heated Front Seats**

AUDIO SYSTEMS 100-Watt AM / FM / CD Audio System with 6 Speakers 160-Watt AM / FM / 6-Disc In-Dash CD Changer Audio System with 7 Speakers including Subwoofer

¹Fuel consumption (regular unleaded) for comparison purposes only. See Dealer for latest 2006 EnerGuide published by NRCan when available. ² Towing requires the addition of the Honda accessory trailer hitch and harness. Refer to the Owner's Manual for additional towing information. ³ Based on internal Honda testing for frontal and side impacts. ⁴ HomeLink® is a registered trademark of Prince Corporations, a wholly owned subsidiary of Johnson Controls™. ⁵ 3-Year/60,000 km Limited Warranty: Ordinary maintenance or adjustments, parts subject to normal wear and replacement, and certain items are excluded. See your Honda Dealer for terms and conditions of this limited warranty, Always use seatbelts and appropriate child seats. Children 12 and under are safest when properly restrained in the rear seat. Specifications, features, illustrations and equipment shown in this brochure are based upon the latest available information at the time of printing. Although descriptions are believed to be correct, accuracy cannot be guaranteed. Honda Canada Inc., reserves the right to make changes at any time, without notice or obligation, in colours, specifications, accessories, materials and models. Some features mentioned herein are not available in all areas. See your Honda Dealer for details. Some vehicles may be shown with optional equipment. Available = Optional. All images contained herein are either owned by Honda Canada Inc., or used under a valid licence, it is a violation of federal law to reproduce these images without express written permission from Honda Canada Inc., or the individual copyright owner of such images. Honda, the H-mark symbol, Ridgeline, Drive-by-Wire Throttle System, In-Bed Trunk, Variable Torque Management, VSA, VTEC and VTM-4 are trademarks of Honda Motor Co., Ltd. © 2005 Honda Canada Inc. Printed in Canada. 03/05.



There are hundreds of Genuine Honda Accessory combinations to suit your personality, so go ahead – get in and stand out. Whether you add Front Bumper Trim or Fender Flares, all Honda accessories are crafted with the same attention to detail as your Ridgeline. So for unparalleled quality, choose only Genuine Honda Accessories and experience a whole new level of performance. See your Dealer for full details.



We're here. At Honda, assistance and support are always available. The team of trained technicians at your Honda Dealership will keep your vehicle in terrific shape. Honda accessories installed at the time your car was purchased are covered under the 3-year/60,000 km limited warranty.5 And if you ever need more information or assistance, feel free to call us at 1-888-9-HONDA-9.



Whether you buy or lease a Honda, Honda Canada Finance Inc. can assist you with the process. Ask your Dealer which lease or purchase plan best suits



Visit us online.

For all of the latest Honda information, including our product specifications, pricing, photos and more, visit our website at honda.ca. It has everything you need to "design" your own Honda and personalize it with items from our list of quality accessories.









Trucks: The brand new Ridgeline is the latest, and biggest, player in Honda's lineup of versatile, capable vehicles. The Pilot can transport up to eight passengers, and do it with the utmost in comfort. The CR-V is the perfect choice for your adventures in real life. One look at the Element is all you need to know that this truck was built to get you and your stuff on the move. And they're all built with loads of other truck essentials, like rough-road capability, rigid construction and plenty of cargo room.