





ALWAYS THE SOUL OF A SPORTS CAR.


























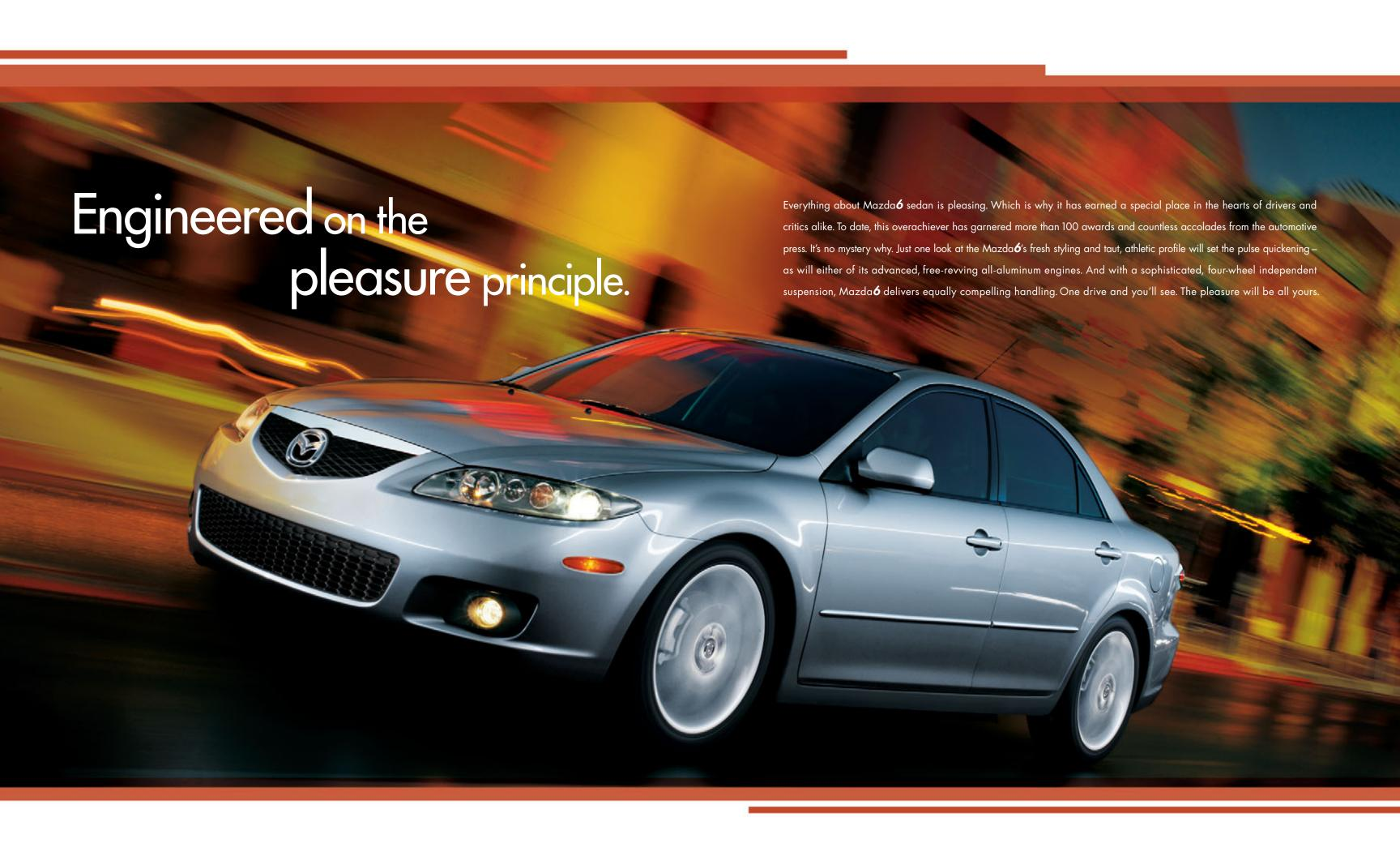


Rediscover the Emotion of Motion.

All children instinctively know it. A few adults still remember it. One unique car company refuses to outgrow it. In grown-up language, it means the exhilaration and liberation that come from experiencing sheer motion. But as usual, children put it much better. And simply call it "zoom-zoom". We practice it every day. It's why we build the kind of cars we do. And why you'll find the soul of a sports car engineered into everything we make... including the innovative Mazda6 family, an ingenious trio of vehicles designed to expand your definition of a sports sedan.

Mazda**6** sedan, Mazda**6** Sport hatchback and Mazda**6** Sport Wagon are about so much more than just room and practicality. Treat yourself to the Mazda Test-Drive Experience, and you'll soon discover the responsive acceleration and steering, superb braking and surefooted handling that bring this family of family cars to a whole new level of performance.

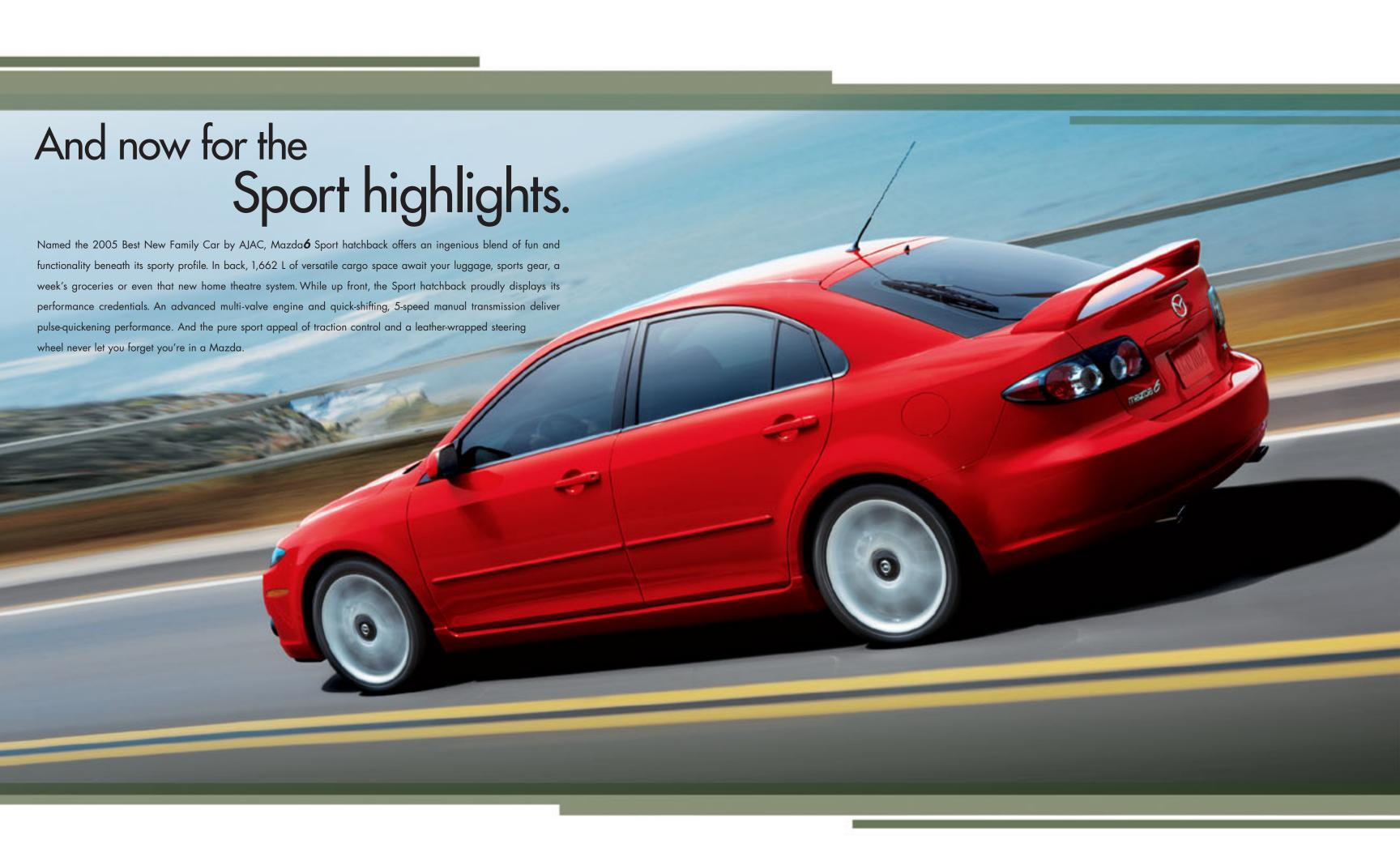

















Here's your opening.

Beyond the obvious benefits of room and convenience, Mazda Sport hatchback has a lot of high-octane style to offer. In fact, this complete package features goodies like 17-inch alloys (18-inch alloys are standard on the GT-V6 model), aggressive aerostyling cues, fog lights and a body-coloured rear spoiler. Other desirable features, like a leather-wrapped steering wheel and shift knob, power-operated heated door mirrors and electroluminescent gauges, add even more to the experience, while dual exhaust mufflers with bright oval tips make a statement to those you've left behind you.

A. PRIME MOVER. Mazda**6** Sport hatchback provides seating for five adults plus a substantial 626 L of cargo* space with its 60/40-split fold-down rear seatback in the upright position. **B.** ON THE LEVEL. All Mazda**6** models feature a hassle-free "automatic fold-flat" mechanism that lets you create a virtually flat load floor without removing any headrests. **C.** USE YOUR LEVERAGE. To automatically "fold-flat" the 60/40-split fold-down rear seatback or move the rear seat-bottom forward, simply pull the two remote-control levers inside the liftgate.

*Please remember to properly secure all cargo. We recommend use of the accessory cargo net.














Within every Mazda6 you'll find inspired engineering that enhances the driving experience through significant occupant protection and peace-of-mind. On all trim levels, for example, Mazda6's four-wheel independent suspension, Anti-lock Brake System (ABS) with EBFD and Traction Control System (TCS) help promote stable handling in emergency situations. And in frontal crash tests for driver and front-seat passenger conducted by the National Highway Traffic Safety Administration (NHTSA)*, Mazda6 sedan and Mazda6 Sport Wagon earned Five Stars in 2005 and 2006 – the highest rating possible!

*For complete test results, visit www.nhtsa.dot.gov

†Tests conducted in the U.S. on the 2005/2006 Mazda**6** sedan and wagon. Highest rating possible for driver and front passenger frontal impact and rollover protection by the U.S. NHTSA.







A. Important safety features include standard dual front air bags*, dual front side air bags and side air curtains offering protection for the occupants.

B. Mazda**6**'s "crushable" pedal assembly is engineered to fold away in the event of an accident, thus minimizing the chance of a serious ankle or leg injury.

*Always wear your safety belt and secure children in the rear seat.

1. REAR GUARD – Every Mazda6 features an integral rear seatback reinforcement "barrier". In the event of a collision, it offers an additional measure of structural protection between rear-seat passengers and the contents of the vehicle's trunk or cargo area. 2. QUICK REFLEXES – The sophisticated design of Mazda6's patented multi-link independent rear suspension enhances handling precision in emergencies, while its compactness also contributes to the generous amount of trunk or cargo area space. 3. STOPPING POWER – In addition to power-assisted, four-wheel disc brakes for fade-resistant stops, an Anti-lock Brake System (ABS) with Electronic Brake Force Distribution (EBFD) plus a sophisticated Traction Control System (TCS) are standard. 4. SUPER STRUCTURE – Mazda's Triple "H" construction adds extra steel reinforcements to critical body areas, enhancing the structural integrity, impact-protection and handling capability of every Mazda6. 5. SAFETY ZONES – Every Mazda6 incorporates integral front and rear crumple zones to help absorb the energy of a collision and better protect occupants.



In either of its two distinct trim levels, Mazda**6** sedan combines invigorating performance with extraordinary value. So which one is right for your right foot? Drive it. You'll know.

TECHNICAL HIGHLIGHTS

Among its many features, Mazda 6 GS includes:

- Two engine options: 156-hp 2.3 L 16-valve all-aluminum 4-cylinder engine or 212-hp 3.0 L 24-valve all-aluminum V6 engine
- 5-speed close-ratio manual gearbox
- Double-wishbone independent front suspension
- Multi-link independent rear suspension
- Friction-optimized rack-and-pinion steering
- Power-assisted 4-wheel disc brakes
- Anti-lock Brake System (ABS) with
- Electronic Brake Force Distribution (EBFD)
- Traction Control System (TCS)
- Air conditioning and cruise control
- AM/FM CD player with 4 speakers and 2 tweeters
- Power windows and door locks
- Dual front side air bags; dual side air curtains

- 17-inch alloy wheels (GT-I4 only) • 18-inch alloy wheels (GT-V6 only)

 - Body-coloured front grille
 - Automatic climate controls
 - Anti-theft alarm system

The GT version adds:

Side sill extensions

- Leather-trimmed upholstery
- Heated front seats
- Premium Bose® audio system
- Power glass moonroof
- Headlights Xenon (HID) (GT-V6 only)

And every answer MAZDA 6 SPORT WAGON

Mazda**6** Sport Wagon expands your definition of a sports sedan – by over 1,712 L with the rear seats down. With a rousing 212-hp and tuned suspension, it's tailor-made for drivers demanding outstanding performance plus exceptional versatility.

TECHNICAL HIGHLIGHTS

Mazda 6 Sport Wagon GS has many features, including:

- 212-hp 3.0 L 24-valve all-aluminum V6 engine
- 5-speed close-ratio manual gearbox
- Double-wishbone independent front suspension
- Multi-link independent rear suspension • Friction-optimized rack-and-pinion steering
- Power-assisted 4-wheel disc brakes
- Anti-lock Brake System (ABS) with
- Electronic Brake Force Distribution (EBFD) Traction Control System (TCS)
- 17-inch alloy wheels
- Air conditioning and cruise control
- AM/FM CD player with 4 speakers and 2 tweeters
- Power windows and door locks
- Dual front side air bags; dual side air curtains

- The GT version adds: • 18-inch alloy wheels
- Automatic climate controls
- Anti-theft alarm system
- Leather-trimmed upholstery
- Heated front seats
- Premium Bose[®] audio system Power glass moonroof
- Headlights Xenon (HID)

MAZDA6 SEDAN ACCESSORIES



2007 MAZDA6 SEDAN / MAZDA6 SPORT HATCHBACK / MAZDA6 SPORT WAGON ACCESSORIES



Pictured above from left to right: Cargo organizer, raised rear spoiler, sport grille.

Auto-dimming mirror with

compass and HomeLink®

Cargo net

Cargo tray

• Cargo organizer

Engine block heater





· Auto-dimming mirror with

compass and $\text{HomeLink}^{\otimes}$

2-tone gear shift knob

Alarm shock sensor upgrade

All-weather floor mats

Auto-dimming mirror

with compass

- 2-tone parking-brake handle
- 2-tone steering wheel
 - Cargo mat
- Cargo tray • Remote engine starter

MP3 player

Raised rear spoiler

• Rear chrome finisher

Wheel locks — Chrome (set of four)

Rear lip spoiler

- Wheel locks Chrome (set of four)
- Cargo net

MAZDA6 SPORT WAGON ACCESSORIES

MAZDA6 SPORT HATCHBACK ACCESSORIES









Roof carrier cargo box — long

• Roof rack — cross bars

Pictured above from left to right: Cargo organizer, cargo tray, roof rack — cross bars (bike attachment).

- 2-tone gear shift knob
- 2-tone parking-brake handle

- Cargo tray

Cargo net

Cargo organizer

- Rear chrome finishe
- (bike attachment) Wheel locks — Chrome (set of four)

For further information, please refer to the Mazda 6 sedan, Mazda 6 sedan, Mazda 6 sport hatchback and Mazda 6 Sport Wagon Accessories Brochure. Mazda notes that all Genuine Mazda Accessories, if installed by your Mazda Dealer prior to or at an initial vehicle retail delivery, carry the same new-vehicle basic warranty as the Mazda**6** sedan, Mazda**6** Sport hatchback and Mazda**6** Sport Wagon.



Available in two stylish trim levels, this Mazda6 is a genuine sports sedan that delivers uncompromised performance along with surprising flexibility. Open its beautifully integrated liftgate, fold down the rear seats, and Mazda**6** Sport hatchback is ready to accommodate over 1,662 L of whatever you feel like bringing along.

® Bose is a registered trademark of Bose Corporation.

TECHNICAL HIGHLIGHTS

Mazda**6** Sport hatchback boasts many features, including: • Two engine options: 156-hp 2.3 L 16-valve all-aluminum 4-cylinder

- engine or 212-hp 3.0 L 24-valve all-aluminum V6 engine
- 5-speed close-ratio manual gearbox • Double-wishbone independent front suspension
- Multi-link independent rear suspension
- Friction-optimized rack-and-pinion steering
- Power-assisted 4-wheel disc brakes • Anti-lock Brake System (ABS) with Electronic Brake Force
- Distribution (EBFD) Traction Control System (TCS)
- 17-inch alloy wheels
- Air conditioning and cruise control
- AM/FM CD player with 4 speakers and 2 tweeters
- Power windows and door locks
- Dual front side air bags; dual side air curtains

The GT version adds:

- 18-inch alloy wheels (GT-V6 only)
- Automatic climate controls Anti-theft alarm system
- Leather-trimmed upholstery Heated front seats
- Premium Bose® audio system
- Power glass moonroof Headlights — Xenon (HID)

EXTERIOR COLOURS


















INTERIOR

GT

(LEATHER)

Black

Black

Black

Black

Beige

Black

Black







BLACK CLOTH

BLACK LEATHER



MAZDA6 SEDAN COLOUR & TRIM

MAZDA6 SPORT HATCHBACK COLOUR & TRIM

GS

(CLOTH)

Black

Black

Black

Black

Black

Black

Black

XTERIOR	INTERIOR						
	GS (CLOTH)	GT (LEATHER)					
Glacier White	Black	Black					
Black Onyx	Black	Beige					
mokestone Metallic	Beige	Beige					
Redfire Metallic	Black	Black					
Glacier Silver Metallic	Black	Black					
tormfront Grey Metallic	Black	Black					
ungsten Grey Metallic	Black	Black					
Oark Cherry Mica	Beige	Beige					

MAZDA6 SPORT WAGON COLOUR & TRIM

EXTERIOR	INTERIOR						
	GS (CLOTH)	GT (LEATHER)					
Black Onyx	Black	Black					
Glacier Silver Metallic	Black	Black					
Stormfront Grey Metallic	Black	Black					
Smokestone Metallic	Beige	Beige					
Tungsten Grey Metallic	Black	Black					
Dark Cherry Mica	Beige	Beige					

	Glacier Silver Metallic
	Bright Red
	Tungsten Grey Metallic
	Dark Cherry Mica
	Bright Island Blue Metallic
	Stormfront Grey Metallic

			_			
M A	ZD	A	6 1	WН	ΕE	LS

EXTERIOR

Black Onyx









hatchback: GS-I4, GT-I4, GS-V6, GT-V6 / Mazda 6 Sport Wagon: GS-V6, GT-V6

		MODELS: M	azda 6 sedan: GS-I4,	GT-14, GS-V6, GT-V6 / Mazda 6 Spor					
ENGINE		GS-14, GT-14		GS-V6, GT-V6					
Туре		2.3L DOHC 16-valv	re 4-cylinder	3.0L DOHC 24-valve V6					
Displacement		2,260 сс		2,967 сс					
Compression ratio		9.7:1		10.0:1					
Horsepower SAE n	et*	156 @ 6,500 rpm		212 @ 6,000 rpm					
Torque SAE net lb.	ft.	154 @ 4,000 rpm		197 @ 5,000 rpm					
Fuel system		Multi-port Electron	c Fuel Injection (EFI)	Multi-port Electronic Fuel Injection (EFI)					
Recommended fue	el	Regular		Regular					
*Horsepower calcu	ulated using SAE m	ethod, revised Augu	st 2004.						
DRIVETRAIN	l .								
Туре	Front engir	ne/front-wheel drive	•						
Transmission	5-speed mo	peed manual							
		d electronically controlled <i>Sport</i> mode automatic with overdrive, optional on 14 Sport hatchback)							
	6-speed ele	6-speed electronically controlled <i>Sport</i> mode automatic with overdrive, optional on V6							
CHASSIS									
Frame	Monocoque								
Front suspension	Independer	nt, high-mount doub	le-wishbone, coil spring	s and stabilizer bar					
Rear suspension	Independer	nt, E-type multi-link	, coil springs and stabili	zer bar					
Steering	Rack-and-p	inion with engine-r	pm-sensing variable pov	ver assist					
Minimum turning	circle 11.8 m (cui	rb-to-curb)							
Brakes	Power-assis	sted with dual diagonal hydraulic circuits							
	4-wheel di	disc brakes							
	Anti-lock B	rake System (ABS) onic Brake Force Dis	(4-wheel, 4-sensor, 3-ch tribution (EBFD)	annel)					
	Anti-lock B with Electro		tribution (EBFD)	annel)					
	Anti-lock B with Electro Ventilated	onic Brake Force Dis	tribution (EBFD)	annel)					
Curb weight (kg)	Anti-lock B with Electro Ventilated	onic Brake Force Dis front discs: 299 mm	tribution (EBFD)	annel) SPORT WAGON					
Curb weight (kg)	Anti-lock B with Electro Ventilated Solid rear o	onic Brake Force Dis front discs: 299 mm discs: 280 mm	tribution (EBFD)						

Seating		5 perso	ns	V	asher fluid to	ınk	4.4L					
Fuel tank		68L		Coolant capaci			I4: 7.5L; V6:	10.2L				
EXTERNAL DIM	ENSI	ONS (mm)										
Wheelbase		2,675										
Track (fr/rr)		1,540/	1,540/1,540 (205 tires)									
		1,530/	1,530 (215 t	ires)								
Overall length		4,745 (sedan, Sport	t hatchback);	4,770 (Sport	Wagon)						
Overall width		1,780	1,780									
Overall height		1,440 (1,440 (sedan, Sport hatchback); 1,455 (Sport Wagon)									
Ground clearance		130 (la	130 (laden)									
INTERNAL DIM	ENSI	O N S										
	SEDAN SPORT HATCHB							SPORT WAGON				
Headroom — with moor	m — with moonroof (fr/rr) (mm)		966/9	966/942		/932	966/981					
Headroom — without m	oonroof	(fr/rr) (mm)	984/942 984/932		/932	984/981						
Legroom (fr/rr) (mm)		1,074		927	1,074/926		1,07	4/926				
Shoulder room (fr/rr)	(mm)		1,421/1	,403	1,421	/1,403	1,421	/1,403				
Cargo volume (L)			429)	6	26	9	59				
DIN cargo volume (with from the top of the ceil		ıts folded down), –		1,6	562	1,712					
Passenger volume (L)			2,73	4	2,3	721	2,784					
Total volume (L)			3,16	3	3,3	347	3,743					
FUEL ECONOMY	RAT	ING S** (L	/100km)									
			14				V6					
	5	MT	5AT	Sport	5MT		6AT	Sport				
	City	Highway	City	Highway	City	Highway	City	Highway				
SEDAN	10.0	6.9	10.0	7.0	12.2	8.1	12.0	7.9				
SPORT HATCHBACK	10.0	6.9	10.0	7.0	12.2	8.1	12.0	7.9				
SPORT WAGON – –							12.0	7.9				

^{**}Estimated fuel economy. Your actual fuel consumption may vary.

MAZDA**6** SEDAN MAZDA 6 SPORT WAGON







MAZDA 6 SPORT HATCHBACK

MAZDA WARRANTY The basic warranty on the Mazda 6 sedan, Mazda 6 Sport hatchback and Mazda 6 Sport Wagon covers all parts found to be factory defective for 3 years or 80,000 km, whichever comes first. Additional warranties cover powertrain components for a period of 5 years or 100,000 km, whichever comes first, body sheet metal perforation for 5 years and unlimited mileage and specific emission control components for up to 8 years or 128,000 km. Exclusions from coverage are limited to maintenance items or adjustments (repairs not requiring parts replacement) on vehicles over 12 months old and repairs due to normal wear and tear. Ask your Mazda Dealer for additional information. ROADSIDE ASSISTANCE PROGRAM As part of our commitment to your total satisfaction, 2007 Mazda **6** sedan, Mazda **6** Sport hatchback and Mazda $m{6}$ Sport Wagon owners are automatically enrolled in our Roadside Assistance Program. Roadside Assistance protects your Mazda $m{6}$

sedan, Mazda**6** Sport hatchback and Mazda**6** Sport Wagon for the duration of the 3-year basic limited warranty. Should you require assistance during this period, our service will help to get your vehicle back on the road and minimize any inconvenience. For complete details on this program, see your Mazda Dealer. MAZDA MOBILITY ASSISTANCE PROGRAM Mazda Canada believes that vehicle access is vital for everyone. Under this program, physically-

challenged customers who purchase or lease a new, unused Mazda vehicle may be eligible to receive assistance from Mazda Canada Inc. to aid with the cost of acquiring and installing adaptive driving aids on their vehicle. For complete details on this program, see your Mazda Dealer. MAZDA TEST-DRIVE EXPERIENCE Exhilaration begins with the Mazda Test-Drive Experience — a uniquely designed road trip engineered to take you miles beyond the ordinary test-drive. Down local streets, on-ramps, highways and off-ramps. Through straightaways, S-curves and corners. It's all about putting a Mazda to the test under real-world conditions. It's about discovering the superb acceleration, braking, steering, handling and ride quality that every Mazda offers. And rediscovering that fun, connected-to-the-road feeling we call "zoom-zoom".

READY TO ROLL Our pre-delivery commitment means every new Mazda is checked out, gassed up and fitted with floor mats.



For peace-of-mind motoring, we've created the Mazda Added Protection Plan (M.A.P.). M.A.P. complements your Mazda Limited Warranty for up to 7 years or 160,000 km, and protects you from unexpected repair expenses and the rising cost of repairs. All M.A.P. plans include Personal Budget and Repair Inflation Protection. In addition, all M.A.P. plans include Premium Roadside Assistance, which extends the roadside assistance coverage offered during the new-vehicle A D D E D | limited-warranty period throughout the M.A.P. term. The Premium Roadside Assistance offers Towing, Winching, Battery Boost, Out-of-Fuel Coverage, Tire Service, Lockout Service, Emergency Travel Expense Reimbursement and Travel Planning and Dealer Locator. Should you ever decide to sell your Mazda vehicle, M.A.P. is transferable to future owners and will enhance the resale

value of your vehicle. The Mazda Added Protection Plan is fully backed and administered by Mazda Canada Inc. For more information, please contact your Mazda Dealer.



Ask your dealer about Mazda's competitive program for recent university and college graduates.

Product changes and options availability: Following publication of this brochure, certain changes in standard equipment, options, prices and the like, or product delays may have occurred which would not be included in these pages. Your Mazda Dealer is your best source for up-to-date information. Mazda reserves the right to change product specifications at any time without incurring obligations. Options and accessories shown or described in this brochure are available at extra cost and may be offered only in combination with other options or subject to additional ordering requirements or limitations. E. & O. E.

		SEI	DAN		-	_	BACK		WA	ORT SON	
ENGINEERING FEATURES	GS- I4	GT- I4	GS- V6	GT- V6	GS- I4	GT- I4	GS- V6	GT- V6	GS- V6	GT- V6	SEAT AND TRIM
5-speed manual transmission	S	S	S	S	S	S	S	S	S	S	Reclining front bucket seats with slide adjustmen
5-speed electronically controlled Sport mode automatic with overdrive	0	0	_	_	0	0	_	_	_	_	Driver's manual seat lifter
6-speed electronically controlled <i>Sport</i> mode automatic with overdrive	_	_	0	0	_	_	0	0	0	0	
Anti-lock Brake System (ABS) with Electronic Brake Force Distribution (EBFD)	S	S	S	S	S	S	S	S	S	S	8-way power-adjustable driver's seat with manual lumbar support adjustment
Traction Control System (TCS)	S	S	S	S	S	S	S	S	S	S	Heated front seats
WHEELS AND TIRES	1								, ,		60/40-split fold-down rear seatback with centre
16" steel wheels	S	l _	l _	l _	I _	l _	_	_	l _	_	Trunk-mounted rear seatback release levers
17" alloy wheels	SP	S	S	-	S	S	S	-	S	_	
18" alloy wheels	_	_	_	S	_	_	_	S	_	S	Cloth upholstery
205/60R16 all-season steel-belted radial tires	S	_	-	_	-	_	_	_	_	_	Leather-trimmed upholstery
215/50R17 all-season steel-belted radial tires	SP	S	S	-	S	S	S	-	S	_	Leather-wrapped 3-spoke steering wheel
215/45R18 all-season steel-belted radial tires	_	_	_	S	_	_	_	S	_	S	Leather-wrapped shift knob (MT and AT)
Temporary spare tire	S	S	S	S	S	S	S	S	S	S	Leather-wrapped parking-brake handle
EXTERIOR FEATURES	1								, ,		INSTRUMENT PANEL AND STORAG
Front mud guards	S	l _	S	l _	I _	_	_	_	S*	_	Two 12-volt power outlets
Front and rear sport-type bumpers	S	S	S	S	S	S	S	S	S	S	Black gauges with white lettering and red night-
Body-coloured protective bodyside mouldings	S	S	S	S	S	S	S	S	S	S	Electroluminescent gauges with red night-time ill
Body-coloured bumpers and door handles	S	S	S	S	S	S	S	S	S	S	Tachometer, engine-coolant temperature gauge a
Body-coloured normal and additional additional and additional a	S	S	S	S	S	S	S	S	S	S	Twin trip odometers
Black mesh front grille with chrome trim bar	S	_	S	_	-	_	_	_	S	_	Warning lights for low windshield washer fluid le
Body-coloured front grille	_	5	_		_ S	5	S	5	GFX	<u> </u>	low fuel level, door ajar, check engine, oil pressu
Body-coloured side sill extensions	-	S	-	S	S	S	S	S	GFX	S	parking brake, high beam and safety belts
Body-coloured sade sin extensions	-	_	-	_	S	S	S	S	GFX	S	Front door storage pockets with bottle holders
	5	_ S		_ S	2	S	S	S	S	<u>S</u>	Driver's side seatback pocket
Body-coloured power-operated heated door mirrors Headlights — Xenon (HID)	2	2	2	S	2	S	2	S	2	<u>S</u>	<u> </u>
Variable intermittent wipers	5	_ S	_ S	S	- S	S	5	S	5	<u>S</u>	Coin holder with mat and lid — driver's side
·	_	-	-	-	2	2	2	2	2	<u>S</u>	Centre-dash panel storage compartment with ma
Intermittent rear wiper	-	-	-	<u>-</u>	2	2	2	-	-	<u>S</u>	(not available with NAV system)
Black headlight housings	-	S	_ S	2	2	2	2	S	GFX S	5	Centre-console armrest with covered dual storage
Automatic headlight shut off	S	_	-	_	-	-	-	-	-		Illuminated lockable glove compartment
Fog lights	SP	S	S	S	S	S	S	S	S	S	Storage fasteners
Sporty taillights	-	S	-	S	S	S	S	S	GFX	S	Side trim pockets in cargo area (left and right)
Sporty roof-mounted antenna	S	S	S	S	S	S	S	S	S	S	Storage tray in cargo area (not available with B
Dual exhaust mufflers with bright oval finishers	S	S	S	S	S	S	S	S	S	S	Movable barrier cargo net
AUDIO											Retractable cargo cover
AM/FM CD player with 4 speakers and 2 tweeters	S	-	S	-	S	-	S	-	S	_	SAFETY AND SECURITY
AM/FM 6-disc in-dash CD changer, Bose® audio system with 4 speakers, 2 tweeters and subwoofer	_	S	_	S	_	S	_	S	_	S	Dual front air bags
Steering-wheel-mounted audio controls	SP	S	S		S					S	Dual front side air bags
COMFORT AND CONVENIENCE	31	,	,	,	1 ,	,	,	,)	3	Dual side air curtains
Manual climate controls	S		S	_	S	_	S	-	S	_	Side-door impact-protection beams
Automatic climate controls		5		5	_	5		5	_	<u> </u>	<u> </u>
Rear-seat heater ducts	<u>-</u>	S	_ S	S	<u>-</u>	S	<u>-</u>	S	_ د	S	Triple "H" construction
Power glass moonroof with sunshade	-	S	0	S	_	S	0	S	0	5	Whiplash-reducing adjustable front seat head res
Voice-activated navigation system with retractable 7" display	-	3	U	_	ļ-	3	U		U	_	Adjustable rear seat headrests
<u> </u>	-	-	-	0	-	-	-	0	-	0	Optimized brake and accelerator pedal layout (cru
Auto up/down system for front windows (keyless [down only] and key cylinder)	S	S	S	S	S	S	S	S	s	S	3-point safety belts for all occupants
Power windows with driver's/front passenger's	,	,	,	,	,	,	J	,	,		Height-adjustable front shoulder belt "B" pillar o
one-touch up and down feature	S	S	S	S	S	S	S	S	S	S	Driver and front safety-belt pretensioners with fo
Power door locks	S	S	S	S	S	S	S	S	S	S	Child-proof rear-door locks
Remote keyless entry system with retractable key,	Ť			-	-			-	-		ISOFIX child safety-seat anchors in rear seat (upper
welcome mode and panic alarm (includes two transmitters)	S	S	S	S	S	S	S	S	S	S	Engine immobilizer theft-deterrent system
Internal fuel door and hood release	S	S	S	S	S	S	S	S	S	S	· ·
Steering-wheel-mounted cruise controls	S	S	S	S	S	S	S	S	S	S	Anti-theft alarm system
Tilt and telescopic steering wheel	S	S	S	S	S	S	S	S	S	S	S = Standard
Auto-dimming rearview mirror with HomeLink®	_	S	-	S	1-	S	-	S	-	S	
Dual front map lamps with sunglass holder	S	S	S	S	S	S	S	S	S	S	*Except if equipped with GFX package
Rear overhead dual map lamps	S	S	S	S	S	S	S	S	S	S	
Delayed courtesy lights (front and rear map lights, front door lights)	S	S	S	S	S	S	S	S	S	S	Speed produces 17" allanb. d. 015 /5000
Cargo area lamp	S	S	S	S	S	S	S	S	S	S	Sport package: 17" alloy wheels, 215/50R1 leather-wrapped shift knob, parking-brake ha
Illuminated covered driver and passenger vanity mirrors	S	S	S	S	S	S	S	S	S	S	Mazda 6 sedan GS-14)
Dual front and rear cup holders	S	S	S	S	S	S	S	S	S	S	GFX package: Side sill extensions, body-colou
Passenger assist grips (3)	S	S	S	S	S	S	S	S	S	S	console trim, black housings on the headlight
Coat hooks (2)	S	,	S	S	5	S	S	S	S	<u>S</u>	
LOUI HOURS (A)	ز		ز	د ا	ر ر	ز	J	J	J	,	@ Dage is a registered trademark of Dage Corneration @ Her

		SED	AN		Н	ATCH			WA
TAT AND TOIM	GS-	GT-	GS-	GT-	GS-	GT-	GS-	GT-	GS-
EEAT AND TRIM Reclining front bucket seats with slide adjustment	I4	I4 _	V6	V6	I4 _	I4 _	V6	V6	V6
Driver's manual seat lifter	S	_	_	_	_	_	_	_	-
I-way power-adjustable driver's seat	3	_	_	_	_	_	_	_	-
r-way power-aajostable arrver's sear vith manual lumbar support adjustment	SP	S	S	S	s	S	S	S	s
leated front seats	-	S	-	S	-	S	-	S	-
0/40-split fold-down rear seatback with centre armrest	S	S	S	S	S	S	S	S	S
runk-mounted rear seatback release levers	S	S	S	S	S	S	S	S	S
loth upholstery	S	_	S	_	S	_	S	_	S
eather-trimmed upholstery	-	S	-	S	-	S	-	S	-
eather-wrapped 3-spoke steering wheel	SP	S	S	S	S	S	S	S	S
eather-wrapped shift knob (MT and AT)	SP	S	S	S	S	S	S	S	S
eather-wrapped parking-brake handle	SP	S	S	S	S	S	S	S	S
NSTRUMENT PANEL AND STORAGE									
wo 12-volt power outlets	S	S	S	S	S	S	S	S	S
lack gauges with white lettering and red night-time illumination	S	-	S	-	-	-	-	-	S
lectroluminescent gauges with red night-time illumination	-	S	-	S	S	S	S	S	GFX
achometer, engine-coolant temperature gauge and fuel gauge	S	S	S	S	S	S	S	S	S
win trip odometers	S	S	S	S	S	S	S	S	S
Varning lights for low windshield washer fluid level,									
ow fuel level, door ajar, check engine, oil pressure, volts,									
arking brake, high beam and safety belts	S	S	S	S	S	S	S	S	S
ront door storage pockets with bottle holders	S	S	S	S	S	S	S	S	S
Oriver's side seatback pocket	S	S	S	S	S	S	S	S	S
oin holder with mat and lid — driver's side	S	S	S	S	S	S	S	S	S
entre-dash panel storage compartment with mat and lid not available with NAV system)	S	S	S	S	s	S	S	S	s
entre-console armrest with covered dual storage compartments	S	S	S	S	S	S	S	S	S
lluminated lockable glove compartment	S	S	S	S	S	S	S	S	S
torage fasteners	_	_	_	_	4	4	4	4	8
ide trim pockets in cargo area (left and right)	_	_	_	_	S	S	S	S	S
	_	_	_	_	3	3	3	3	S
torage tray in cargo area (not available with Bose® audio)	_	_	_	_	_	_	_	_	S
letractable cargo cover	_	_	_	_	_	_	_	_	S
AFETY AND SECURITY	_	_		_	_	_	_	_	,
Oval front air bags	S	S	S	S	s	S	S	S	S
Oual front side air bags	S	S	S	S	S	S	S	S	S
Oual side air curtains	S	S	S	S	S	S	S	S	S
ide-door impact-protection beams	S	S	S	S	S	S	S	S	S
riple "H" construction	S	S	S	S	S	S	S	S	S
Vhiplash-reducing adjustable front seat head restraints	S	S	S	S	S	S	S	S	S
djustable rear seat headrests	_	_	_	_	S	S	S	S	S
Optimized brake and accelerator pedal layout (crushable box design)	S	S	ς	S	S	S	S	S	S
-point safety belts for all occupants	S	S	S	S	S	S	S	S	S
leight-adjustable front shoulder belt "B" pillar anchors	S	S	S	S	S	S	S	S	S
Oriver and front safety-belt pretensioners with force limiters	S	S	S	S	S	S	S	S	S
hild-proof rear-door locks	S	S	S	S	S	S	S	S	S
SOFIX child safety-seat anchors in rear seat (upper and lower type)	S	S	S	S	S	S	S	S	S
ingine immobilizer theft-deterrent system	S	S	S	S	S	S	S	S	S
Inti-theft alarm system	_	S	_	S	_	S	_	S	_
um men uutiii sysiciii	_	J	_	J	_	J	_	J	_
= Standard 0 = Optional SP = Sport package GFX = GFX	pack	age	-	= No	t avai	ilable			

7 all-season tires, 8-way power-adjustable driver's seat, fog lights, ndle and steering wheel with mounted audio controls. (Available on

red rear spoiler and front grille, electroluminescent gauges, dark grey ts and sporty taillights. (Available on Mazda**6** Sport Wagon GS-V6)