



STRONGEST FRAME
TOWING — 4990 KG (11,000 LBS.)
PAYLOAD — 1356 KG (2990 LBS.)
SELECTION OF MODELS, TRIM AND
CARGO BOX CONFIGURATIONS

CLASS-EXCLUSIVES

4-DOOR REGULAR CAB
5.4L 3-VALVE TRITON® V8 ENGINE
WITH VARIABLE CAM TIMING
OVERHEAD RAIL MODULAR INTERIOR
STORAGE SYSTEM

NEW FOR 2008

CARGO MANAGEMENT SYSTEM REVERSE CAMERA SYSTEM

¹Properly equipped Traditional Full-Size Pickups under 3855 kg (8500 lbs.) GVWR.

ITS ADVANTAGES ARE CLEAR

F-150 LEADS THE WAY. Today, pickups are measured not only by capability, but by innovation and refinement as well. Even by these high standards, F-150 is the undisputed leader. No other vehicle in its class can match it for hauling and towing. Innovative new features deliver utility and convenience you won't find on any other truck. Plus, its ride and handling have literally set the standard for what drivers expect from a pickup. That's everything you'd expect from F-Series – Canada's #1-selling line of pickup trucks for 41 years in a row.

²Based on Canadian Vehicle Manufacturers' Association statistical sales report, December 2006.

F-150 FX4 SuperCab in Bright Red.

Shown on a closed course with a professional driver demonstrating the off-road abilities that exemplify F-150 FX4 toughness and capability.

THE STRONGEST FRAME

FULLY BOXED CONSTRUCTION means it's up to the task. Cruise the highway, pull a large trailer or hit a rugged stretch of trail, and the solid feel of a fully boxed frame enhances the experience. Beyond its rugged capabilities, F-150 offers refined ride and handling qualities.

OUTSTANDING STOPPING POWER

STANDARD 4-WHEEL VENTED-DISC ANTI-LOCK BRAKE SYSTEM Electronic Brakeforce Distribution (EBD) manages the rear brakes to ensure maximum capability under heavy loads.



TUNED MOUNTS AND THROUGH-RAIL WELDS

Special body mounts help isolate the cab from road vibration, while through-rail welded crossmembers reduce frame flex. The result? A quiet interior and a smooth ride.

THE 5.4L FFV TRITON® V8 OFFERS MAXIMUM POWER

- 5.4L FLEXIBLE FUEL VEHICLE (FFV) TRITON V8¹ Many F-150s are equipped with this configuration of the 5.4L Triton V8, and that gives you the power of choice at the pump. Just fill up with E85 (85% ethanol/15% gasoline), straight gasoline or any combination of gasoline and E85, and the engine automatically adjusts for hassle-free driving. The benefits of ethanol-based fuel include lower greenhouse gas emissions and production from renewable resources.
- 3-VALVE HEADS deliver optimal power and efficiency.
- ELECTRONIC THROTTLE CONTROL This drive-by-wire technology provides seamless engine response, optimal fuel efficiency and reduced emissions.
- VARIABLE CAM TIMING delivers performance tailored to engine speed and load. It delivers low-speed torque to get big loads under way, plus high-speed power for passing acceleration and efficient highway cruising.

¹See Specifications for availability.



HIGH-STRENGTH STEEL RAILS

are fully boxed to form an exceptionally rigid structure. This is one big reason F-150 can deliver best-in-class hauling and towing capabilities.

OUTBOARD-MOUNTED REAR SHOCKS

The rear shocks are located outside the frame rails to help reduce body lean and to control axle motion on washboard surfaces. The 76-mm (3-in.) wide rear leaf springs provide enhanced control, and contribute to 4990-kg (11,000-lb.) towing and 1356-kg (2990-lb.) payload capabilities — both best-in-class.

COIL-OVER-SHOCK FRONT SUSPENSION

This independent suspension system features cast-aluminum lower control arms and upper wishbones. It's a proven design that responds quickly to changing road surfaces, delivering excellent ride and control.

COLLAPSIBLE FRONT

Stamped-steel "horns" that help manage crash forces are positioned forward of the front frame rails.

HYDROFORMED FRONT FRAME RAILS

Hydroform moulding provides consistent material thickness, decreased thermal fatigue and increased strength — all-important features for the components that support the engine, transmission and front suspension.

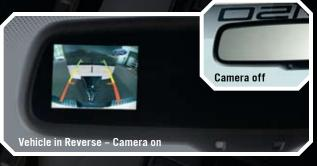


THE SMARTEST INNOVATION

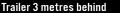
WORKS HARD, WORKS SMART. Year after year, Ford turns bright ideas into rugged features. 2008 is no different, offering tough technology and innovation to help F-150 work harder than ever. Next time you say, "Somebody should have thought of that," it's likely that somebody at Ford already has, and it'll be on a Built Ford Tough® truck soon.

ALL-NEW REVERSE CAMERA SYSTEM

This amazing new available feature includes a camera mounted in the tailgate and a video display in the rearview mirror. The system is activated whenever the vehicle is put into Reverse gear. The wide-angle camera provides a bird's-eye view of the trailer ball, and the built-in distance guide on the video display makes the Reverse Camera System ideal for trailer hook-up or backing up to a loading dock. The system stays on for 3 seconds after shifting out of Reverse, allowing you to confirm the security of your trailer hook-up. It can be combined with the Reverse Sensing System to provide visual and audible warnings when certain objects are behind your truck.









Trailer at hitch

ALL-NEW CARGO MANAGEMENT SYSTEM

Multiple components add up to an exceptionally complete and versatile Cargo Management System. [A] Cleats are rated at 272-kg (600-lbs.) each (2 cleats per rail maximum). A Front Header Bar option (not shown) provides additional cleat mounting across the front of the box. Optional Load Bars lock to the cleats with a single click, and T-channels accept common roof-rack accessories for carrying bikes, skis, etc., up to a 45-kg (100-lb.) maximum load. 🖸 An optional Bed Divider is rated to retain loads of up to 181 kg (400 lbs.) on the floor of the cargo box. D Optional Composite Storage Bins attach to the side rail and can be locked with the same key as your vehicle.

SYSTEM FEATURES: Corrosion-resistant aluminum and composite construction • 2 dual-channel side rails; 4 adjustable cleats

OPTIONAL FEATURES: Front Header Bar • Load Bars (2) • Bed Divider • Storage Bins (2)

Base System



Optional Load Bars



Optional Bed Divider



Optional Storage Bins



BEST-IN-CLASS

MAX. TOWING¹ 4990 KG (11,000 LBS.)

MAX. PAYLOAD¹ 1356 KG (2990 LBS.)



EXCLUSIVE 4-DOOR REGULAR CAB

Only F-150 Regular Cab gives you 4 doors and outstanding interior room, including 481 litres (17 cu. ft.) of secure storage.





NEW STX WHEELS & STRIPES PACKAGE

Shown at left, this package includes:

18" Silver-Painted Aluminum Wheels with Bright Centre Caps and Exposed Lug Nuts • OWL All-Season Tires (4x2) • OWL All-Terrain Tires (4x4) • Fog Lamps • Silver Hood Stripe • Silver Lower-Body Fade Stripe • Power Equipment Group including Power Windows, Door Locks and Mirrors

SIRIUS TA

All F-150 CD audio systems come with SIRIUS Satellite Radio² offering you digital-quality programming, including sports, news, talk, entertainment and 100% commercial-free music. It even includes 6 months of prepaid service.

²Factory-installed option. See your Ford of Canada Dealer or contact SIRIUS at 1-888-539-7474 for more information.

THE SLICKEST VALUE

STREETWISE STYLE meets Built Ford Tough® in STX. With tunes pumping from your MP3 player via the standard audio input jack, you'll feel as cool behind the wheel as you look from the street.

XLT STANDARD EQUIPMENT:

- Chrome Grille Surround with Black Honeycomb Insert
- Chrome Front and Rear Step Bumpers
- Power Windows and Door Locks
- 2nd-Row Power Windows (SuperCab and SuperCrew)
- Power Sideview Mirrors
- Remote Keyless-Entry System
- Premium Cloth 40/20/40 Split Front Seat with Driver Manual Lumbar
- Cruise Control
- Autolamp Automatic On/Off Headlamps
- Colour-Coordinated Carpet and Floor Mats
- Outside Temperature and Compass Displays
- Electronic Shift-On-the-Fly (ESOF) (4x4 only)

KEY OPTIONAL FEATURES:

- XTR Package
- Power Moonroof
- Deluxe Mirror Package
- 17" Machined-Aluminum Wheels with Painted Accents
- Two-Tone Exterior Paint

XTR PACKAGE (SHOWN)

THIS DISTINCTIVE SET OF CHROME FEATURES ADDS REAL SHINE TO ONE OF THE BEST LOOKING TRUCKS ON THE ROAD.

- 18" Chrome-Clad Aluminum Wheels
- Chrome H-Bar Grille with Chrome Surround
- 5-in. Chrome Tubular Step Bars
- Chrome Exhaust Tip
- Colour-Coordinated Leather-Wrapped Steering Wheel



OPTIONAL POWER MOONROOF





WIDE-OPEN VIEW

Optional manual telescoping/folding trailer tow mirrors let you see around a big trailer, and their large viewing area inspires confidence whether you're towing or not.

CAPTAIN'S COMMAND

Step up from the standard premium cloth 40/20/40 split front seat to premium cloth captain's chairs with driver manual lumbar and centre console (right).



SuperCab and SuperCrew both feature a 60/40 split flip-up rear bench.

THE TOUGHEST DECISION

DO YOU TAKE YOUR STYLE ON-ROAD OR OFF? FX2 SPORT (below) brings its lean custom style to an agile 4x2 drivetrain. A Triton® V8 provides the force you need in town or on the highway. FX4 (right) draws maximum power from its 5.4L Triton while displaying rugged good looks and off-road toughness. Now all you have to do is make up your mind.

FX2 SPORT Special equipment

OPTIONAL ON XLT 4X2 SUPERCAB OR SUPERCREW. ADDS TO XLT STANDARD EQUIPMENT:

- Triton V8 with 4-Speed Automatic
- Body-Colour Bumpers, Valance, Grille Surround and Door Handles
- Billet-Style Grille
- Fog Lamps
- 20" Painted Cast-Aluminum Wheels
- Chrome Exhaust Tip
- Black/Red Sport Cloth 40/20/40 Split Front Seat with Manual Driver Lumbar (Regular Cab)
- Black/Red Sport Cloth Front Captain's Chairs with Dual Manual Lumbar and Power Driver Seat (SuperCab and Crew Cab)
- Flow-Through Console and Floor Shifter (SuperCab and Crew Cab)
- Unique Carpeted Floor Mats



F-150 FX4 SuperCab with optional B ack sport leather-trimmed front captain's chairs with flow-through centre console and floor shifter, FX4 Plus Package and other options.

FX4 STANDARD EQUIPMENT INCLUDES XLT 4x4 STANDARD FEATURES, PLUS:

- 5.4L Triton V8 with 4-Speed Automatic
- Electronic Shift-On-the-Fly (ESOF) 4x4
- · Skid Plates and Off-Road Shocks
- Limited-Slip Rear Axle
- Front Tow Hooks and Fog Lamps
- 18" Machined Cast-Aluminum Wheels
- Sport Cloth 40/20/40 Split Front Seat
- Leather-Wrapped Steering Wheel
- Black Rubber Off-Road Floor Mats
- · Keyless-Entry Keypad





LARIAT STANDARD EQUIPMENT REQUIRES SUPERCAB OR SUPERCREW WITH STYLESIDE BOX. INCLUDES XLT STANDARD FEATURES, PLUS:

- Leather-Trimmed Split Front Seat with Heated Power Driver and Passenger Seats with Dual Manual Lumbar
- Leather-Wrapped Steering Wheel with Secondary Audio and Climate Controls
- AM/FM Stereo/6-Disc In-Dash CD Changer with MP3 Capability, Audio Input Jack and SIRIUS Satellite Radio
- Electronic Automatic Temperature Control
- Rear Window with Privacy Glass and Defroster
- Auto-Dimming Rearview Mirror
- Colour-Coordinated Carpet and Floor Mats
- 18" Bright-Aluminum Wheels
- Chrome Front and Rear Step Bumpers and Body-Colour Wheel-Lip Mouldings
- Light Pueblo Gold Honeycomb Grille with Chrome Surround
- Power Heated Sideview Mirrors with Turn-Signal Indicator and Auto-Dimming Driver Side
- Message Centre with Trip Computer
- Trailer Tow Package
- Keyless-Entry Keypad

LARIAT CHROME PACKAGE (SHOWN) LARIAT SHINES EVEN BRIGHTER WITH THIS OPTIONAL CHROME PACKAGE.

- 18" Chrome-Clad Aluminum Wheels OWL All-Season Tires (4x2) OWL All-Terrain Tires (4x4)
- 5-in. Chrome Tubular Step Bars Chrome Billet-Style Grille • Chrome Mirror Caps • Black Door and Tailgate Handle Bezels with Chrome Straps



THE HIGHEST REWARDS

NOTHING SAYS SUCCESS like F-150 LARIAT. It's a great-looking pickup you'll be proud to drive for work or pleasure. Now that you've put in all that time getting ahead, you deserve an F-150 LARIAT to show for it.







Optional 20" machined-aluminum wheel.

THE MOST EXCLUSIVE

LIMITED isn't just the name of this very special F-150, it describes the exclusive nature of its availability as well. Only 750 are scheduled for delivery in Canada.

l i mitted



LIMITED SPECIAL EQUIPMENT

INCLUDES LARIAT SUPERCREW WITH 5.5-FT. BOX FEATURES, PLUS:

White Chocolate Tri-Coat Metallic Monotone Paint • 22" Polished Forged-Aluminum Wheels with Painted Accents and Chrome Centre Cap • 4-in. Polished Stainless Steel Tubular Step Bars • "LIMITED" Dimensional Boxside Lettering

- Dark Shadow Grey Headlamp Bezels Smoked Taillamps Deluxe Mirror Package with Body-Colour Mirror Caps
- Sport-Tuned Shocks Serialization Plate Body-Colour Billet-Style Grille with Chrome Surround Body-Colour Bumper Fascia, Wheel-Lip Mouldings and Front and Rear Bumpers with Unique Front Valance Unique Two-Tone Leather-Trimmed Captain's Chairs with Power Driver and Passenger Seat with Manual Driver and Passenger Lumbar
- Flow-Through Console with Unique Accent-Colour Lid and Leather Shift Knob Unique Cluster/Centre Stack/Door Panel Accents Leather-Trimmed Steering Wheel with Cruise Control



CUSTOM TOUCHES

Unique two-tone leather-trimmed seats, instrument panel and door panels, plus a custom serialization plate, make this an F-150 like no other.



2008 1 OF 750

LIVITED

VIN# 1FTRW14568FB01010

F-150 LIMITED in White Chocolate Tri-Coat.

THE MOST CELEBRATED

THE 60^{TH} ANNIVERSARY EDITION F-150. It all started with the introduction of the 1948 Ford pickup — the very first F-Series. Powered by the legendary Ford Flathead V8, contractors, ranchers and masters of every trade made it their workhorse. The latest in a long line of special F-150 pickups, this new edition pays tribute to what has become the best-selling line of trucks in Canada.





60[™] ANNIVERSARY EDITION SPECIAL EQUIPMENT

INCLUDES XLT SUPERCAB OR SUPERCREW STANDARD FEATURES. PLUS:

- Unique Dark Shadow Grey/Black Two-Tone Paint
- 60TH Anniversary Tailgate and Door Badges
- Chrome H-Bar Grille with Chrome Surround
- 5-in. Chrome Tubular Step Bars
- Chrome Exhaust Tip
- Accent-Colour Wheel-Lip Mouldings and Bumpers
- 60TH Anniversary Boxside Graphic
- 20" Machined-Aluminum Wheels with Unique Centre Caps
- Sport Cloth Front Captain's Chairs with Power Driver Seat and Dual Manual Lumbars
- 60TH Anniversary Console Badge with Laser-Engraved Serialization Plate
- Leather-Wrapped Steering Wheel
- Unique Cluster/Centre Stack/Door-Panel Finish
- Carpeted Floor Mats with 60TH Anniversary Logo

U.S. model shown.

UNIQUE REFINEMENT

In the past decade, Ford has taken the lead in redefining the truck cabin. What was once purely utilitarian has evolved, incorporating sophisticated design, comfort and amenities.





THE MOST ATTITUDE

NEW 105TH ANNIVERSARY FORD HARLEY-DAVIDSON[™] F-150. Incredible as it sounds, Henry Ford introduced the first Ford production model the very same year that William S. Harley and Arthur Davidson rolled out the first Harley-Davidson[®] motorcycle. Unleash this F-150, and you'll feel their power and spirit ringing through the years.





105[™] Anniversary Ford Harley-Davidson[™] F-150 in optional Black/Vintage Copper two-tone.

ADDS TO LARIAT SUPERCREW STANDARD FEATURES:

Monochromatic Black Clearcoat with Unique Bodyside Graphics
 Chrome Billet-Style Grille with Body-Colour Surround
 Blacked-Out Headlamps and Smoked Taillamps
 Sport-Tuned Shocks and V-Rated Tires
 22" Polished Forged-Aluminum Wheels with the Bar & Shield Logo on Centre Caps
 Black Ground Effects with Bright Accents
 Rubber Bed Mat with HARLEY-DAVIDSON Bar & Shield Logo
 "105™ Anniversary Harley-Davidson F-150" Badges
 Black/Dusted Copper Leather-Trimmed Front Captain's Chairs with the Bar & Shield Logo and 60/40 Split Flip-Up Rear Bench
 Leather-Trimmed Flow-Through Centre Console
 Power-Adjustable Performance Pedals
 High-Gloss Piano-Black Interior Accents

OPTIONAL:

• All-Wheel Drive • Black/Vintage Copper Two-Tone with Dimensional Chrome Boxside Lettering



THE FINEST BREEDING

WHEN ONLY A THOROUGHBRED WILL DO, the F-150 KING RANCH is as fine as they come. Its unique appointments include an exclusive paint scheme, yards of rich Castaño leather, and the legendary "Running "brand. Add these to a heritage as old as the West, and the F-150 KING RANCH pedigree is complete.







KING RANCH® SPECIAL EQUIPMENT INCLUDES LARIAT SUPERCREW STANDARD FEATURES, PLUS:

Castaño Leather-Trimmed, Power, Heated Front Captain's Chairs with Manual Lumbar, Memory Driver Seat and KING RANCH Badges • Castaño Leather-Trimmed Front Flow-Through Console and Steering Wheel • Castaño Leather-Trimmed 60/40 Split Fold-Up Rear Bench Seat • 18" 7-Spoke Cast-Aluminum Wheels with KING RANCH "Running **W"* Centre Caps • Two-Tone Exterior with Pueblo Gold Lower Accents • Pueblo Gold H-Bar Grille with Chrome Surround • Pueblo Gold Platform Running Boards, Box Top and Tailgate Mouldings • Power-Folding Sideview Mirrors with Security Approach Lamps and Auto-Dimming Driver Side • KING RANCH Badges with "Running **W"* Brand

MODEL LINEUP

Each series includes the standard equipment of the previous series, except where additions/exceptions are noted. Vehicles shown may contain optional equipment.



XL

Chrome front and rear step bumpers • Black H-bar grille with black surround • Black front bumper upper fascia • Black manual sideview mirrors • 17" grey styled-steel wheels • Solartinted glass with fixed rear window • Air conditioning • AM/FM stereo with clock • Black vinyl floor covering • Cloth 40/20/40 split front seat • Black urethane steering wheel • Tire Pressure Monitoring System • Display centre • Rear 60/40 split flip-up bench seat (SuperCab) • Electronic Shift-On-the-Fly (ESOF) (4x4 models only)





STX

Body-colour front and rear step bumpers • Body-colour grille surround and front bumper upper fascia • AM/FM stereo with single-CD player and audio input jack • SIRIUS Satellite Radio • 17" 5-spoke machined-aluminum wheels • Cloth 40/20/40 split front seat with driver manual lumbar • Front-seat centre armrest with storage bin and cupholders (available Flareside model shown)





XLT

Chrome front and rear step bumpers • Black honeycomb-style grille with chrome surround
• Remote keyless-entry system • Power sideview mirrors • 17" chrome-clad steel wheels • Autolamp
• Fade-to-off interior lighting • Power accessory delay • Colour-coordinated carpet and floor
mats • Tachometer • Cruise control • Colour-coordinated steering wheel • Power windows, including 2ndrow on SuperCab and SuperCrew • Outside temperature and compass displays • Premium cloth 40/20/40
split front seat • Rear 60/40 split flip-up bench seat (SuperCab or SuperCrew)





FX4

"FX4 Off-Road" decals • Body-colour front and rear step bumpers (with monotone paint) • Colour-coordinated front and rear step bumpers (with two-tone paint) • Black H-bar grille with body-colour surround • Dark grey wheel-lip mouldings • Black leather-wrapped steering wheel • Black rubber off-road floor mats • Sport cloth 40/20/40 split front seat with driver and right-front-passenger manual lumbar • 18" machined cast-aluminum wheels • Limited-slip rear axle • Off-road tuned shocks • Trailer Tow Package • Skid plates — 2 steel (front crossmember and transfer case); 1 composite (fuel tank)





LARIAT

Chrome front/rear step bumpers and body-colour wheel-lip mouldings (with monotone paint) • Pueblo Gold front/rear step bumpers and wheel-lip mouldings (with two-tone paint) • Light Pueblo Gold honeycomb-style grille with chrome surround • Power, heated sideview mirrors with integrated turn signals and auto-dimming driver side • 18" bright-aluminum wheels • Lighted, covered visor vanity mirrors • Electronic Automatic Temperature Control • Rear-window defroster • Carpeted floor mats • Message centre • Universal Garage Door Opener • Colour-coordinated leather-wrapped steering wheel with secondary audio and climate controls • Power, heated, leather-trimmed driver and right-front-passenger seats with driver memory • Auto-dimming rearview mirror



U.S. models shown.

STANDARD FEATURES

MECHANICAL

Electronic Brakeforce Distribution (EBD)

Engine block heater

Fail-safe engine cooling system

Gas-pressurized shock absorbers

Hood-open assist mechanisms

Lightweight aluminum hood

Maintenance-free 58-amp.-hr. 540-CCA battery with battery saver

Power 4-wheel vented-disc brakes with Anti-lock Brake System (ABS)

Power rack-and-pinion steering

Spare tire with wheel lock

Stabilizer bar - Front

Stainless steel exhaust system (major components)

Suspension — Front: long-spindle, double-wishbone coil-over-shock

Tire Pressure Monitoring System (excludes spare)

Trailer tow — 4-pin connector

SAFETY/SECURITY

Personal Safety System® for driver and right-front passenger — Includes dual-stage front airbags! safety belt pretensioners, safety belt energy-management retractors, safety belt usage sensors, driver-seat position sensor, crash severity sensor, restraint control module and Front-Passenger Sensing System² 2-point front centre restraints (SuperCab and SuperCrew)

3-point restraints - All front-outboard seating positions, all rear-seat positions and Regular Cab front-centre position

Alert chimes - Headlamps-on, key-in-ignition and safety belt

Belt-Minder® safety belt reminder — Driver and right-front passenger

Brake/shift interlock

Fuel pump inertia shutoff switch

LATCH - Lower anchors and tether anchors for child-safety seats

Seat-Integrated Restraints (SIR) - Driver and right-front passenger (Regular Cab and SuperCab only)

 $SecuriLock ^{ \text{\tiny{\$}} } \ passive \ anti-theft \ engine \ immobilizer \ system$

Side-intrusion door beams

INTERIOR

Air conditioning

Assist/grab handles - Driver and right-front passenger

Coat hooks – 2

Cupholders - Front, 2 on instrument panel (n/a with Mechanical Shift-On-the-Fly) and 1 in each front-door map pocket

Display centre — Includes odometer, low fuel, door ajar and more

Front dome/map lights

Front-door map pockets

Gauges - Fuel, voltmeter, oil pressure, engine coolant temperature, speedometer and odometer

Glove compartment

Horn – Dual-note

Power points – Front (all models); rear (in SuperCab and SuperCrew models)

Tilt steering wheel

EXTERIOR

Bumpers – Front and rear step (all front bumpers with black lower valance)

Cargo box lamp — Integrated into centre high-mounted stop lamp

Cargo box tie-downs - 4

Headlamps – Aerodynamic clear-lens quad-beam halogen

Stake-bed pockets (n/a with Flareside or 5.5-ft. box)

Tailgate - Removable with key lock and Tailgate Assist™

Windshield wipers - Intermittent

4x4-ONLY STANDARD FEATURES

Electronic Shift-On-the-Fly (ESOF) transfer case

Tow hooks − 2 front

¹Always wear your safety belt, and in SuperCab and SuperCrew models, always secure children in the rear seat.

²Right-front-passenger seat only.

WHEELS



17" Grey Styled-Steel



17" 7-Lug Steel (Heavy-Duty Payload Package)



17" 5-Spoke Machined-Aluminum (STX – standard)



17" Chrome-Clad Steel (XLT – standard; STX – available)



17" Machined-Aluminum with Painted Accents (XLT – available)



18" Silver-Painted Aluminum (STX Wheels & Stripes Package — standard)



18" Chrome-Clad Aluminum (XTR Package and LARIAT Chrome Package)



18" Aluminum Sport (FX2 SPORT Package – optional)



18" Machined Cast-Aluminum (FX4)



18" Bright-Aluminum (LARIAT)



18" 7-Spoke Cast-Aluminum (KING RANCH®)



20" Painted Cast-Aluminum (FX2 SPORT Package standard)



20" 6-Spoke Machined-Aluminum (60TH Anniv. Package standard; FX4, LARIAT, KING RANCH — available)



22" Polished Forged-Aluminum (LIMITED Package – standard)



22" Polished Forged-Aluminum (Ford Harley-Davidson™ F-150 Package)

FEATURES & OPTIONS

STX XLT FX4 LARIAT MECHANICAL 4.2L V6 with 5-speed manual O/D (n/a with Flareside; 4x2 Regular Cab only) 0 0 0 − 4.2L V6 with 4-speed automatic O/D (4x2 Regular Cab only) 0 0 0 − 4.2L V6 with 4-speed automatic O/D (4x2 Regular Cab only) 0 0 0 − 4.2L V6 with 4-speed automatic O/D (4x2 Regular Cab only) 0 0 0 − 4.2L SOHC 3-valve Triton V8 with electronic 4-speed auto. O/D 0 0 0 5.4L SOHC 3-valve FTV (Flex. Fuel) Triton V8 with electronic 4-speed auto. O/D 17" grey styled-steel wheels 17" 5-spoke machined-aluminum wheels 17" 5-spoke machined-aluminum wheels 17" rhrome-clad steel wheels (requires Heavy-Duty Payload Package; Regular Cab and SuperCab only)² 18" machined cast-aluminum wheels 18" bright-aluminum wheels 18" bright-aluminum wheels 20" painted cast-aluminum wheels (requires FX2 SPORT Package; Pa						XL
State Stat						
LARIAT MECHANICAL						
LARIAT MECHANICAL 4.2L V6 with 5-speed manual O/D (n/a with Flareside; 4x2 Regular Cab only) 0						
MECHANICAL 4.2L V6 with 5-speed manual O/D (n/a with Flareside; 4x2 Regular Cab only) 0 0 0 − 4.2L V6 with 4-speed automatic O/D (4x2 Regular Cab only) 0 0 0 − 4.6L SOHC Triton [®] V8 with electronic 4-speed auto. O/D 0 − 0 0 5.4L SOHC 3-valve Triton V8 with electronic 4-speed auto. O/D 0 − 0 0 5.4L SOHC 3-valve FFV (Flex. Fuel) Triton V8 with electronic 4-speed auto. O/D; includes unique yellow fuel cap¹ 17" grey styled-steel wheels 17" s-spoke machined-aluminum wheels 17" machined-aluminum wheels with painted accents 17" machined-aluminum wheels (requires Heavy-Duty Payload Package; Regular Cab and SuperCab only)² 18" machined cast-aluminum wheels 18" pright-aluminum wheels 19" 20" painted cast-aluminum wheels 10" painted cast-aluminum wheels 10" painted cast-aluminum wheels 1						FX4
 ■ 0					١,	LARIAT
 ■ 0						MECHANICAL
○ ○ ○ — 4.2L V8 with 4-speed automatic O/D (4x2 Regular Cab only) ○ ○ ○ ○ — 4.6L SOHC Triton® V8 with electronic 4-speed auto. O/D ○ — ○ ○ ○ 5.4L SOHC 3-valve Triton V8 with electronic 4-speed auto. O/D includes unique yellow fuel cap¹ ○ — ○ — 17" grey styled-steel wheels ○ — — 17" s-spoke machined-aluminum wheels ○ — — 17" rhome-clad steel wheels with painted accents ○ — — 17" rhome-clad steel wheels ○ — — 18" machined-aluminum wheels with painted accents ○ — — 18" machined cast-aluminum wheels □ — — • • • 18" bright-aluminum wheels □ — — • • • 18" bright-aluminum wheels (requires FX2 SPORT Package) □ — — • • • 18" bright-aluminum wheels (requires FX2 SPORT Package) □ — — • • • 10	0	0	0	_	_	4.21 V6 with 5-speed manual O/D (n/a with Flareside: 4x2 Regular
 ◆ ● ● ● 4.6L SOHC Triton® V8 with electronic 4-speed auto. O/D ○ ● ● ○ 5.4L SOHC 3-valve Triton V8 with electronic 4-speed auto. O/D ○ 5.4L SOHC 3-valve FFV (Flex. Fuel) Triton V8 with electronic 4-speed auto. O/D: includes unique yellow fuel cap' ● ● ● 17" grey styled-steel wheels ● ● 17" s-spoke machined-aluminum wheels 17" s-spoke machined-aluminum wheels 17" machined-aluminum wheels with painted accents 17" 7-lug grey steel wheels (requires Heavy-Duty Payload Package; Regular Cab and SuperCab only)² ■ ● 18" machined cast-aluminum wheels ■ ● 18" bright-aluminum wheels 20" painted cast-aluminum wheels ■ 0 = 20" painted cast-aluminum wheels ■ 0 = 20" fe-spoke machined-aluminum wheels ■ 0 = 20" cast-aluminum wheels ■ 0 = 255/75R17 all-season BSW tires (5), 4x2 (Regular Cab and SuperCab) ■ 0 = P235/70R17 all-terrain BSW tires (5), 4x4 (Regular Cab and SuperCab) ■ 0 = P255/65R17 all-season OWL tires (4), 4x4 (optional on XLT Regular Cab and SuperCab; standard on SuperCrew) ■ 0 = P255/68R18 all-terrain OWL tires (4), 4x4 (optional on XLT Regular Cab and SuperCab, standard on SuperCrew) ■ P265/60R18 all-season OWL tires (4), 4x4 ■ 0 = P275/65R18 all-terrain OWL tires (4), 4x4 ■ 0 = P275/65R18 all-terrain OWL tires (4), 4x4 ■ 0 = P275/65R18 call-terrain OWL tires (4), 4x4 ■ 0 = P275/65R18 call-terrain OWL tires (4), 4x4 ■ 0 = P275/65R18 call-terrain OWL tires (4), 4x4 ■ 0 = P275/65R18 call-terrain OWL tires (4), 4x4 ■ 0 = P275/65R18 call-terrain OWL tires (4), 4x4 ■ 0 = P275/65R18 call-terrain OWL tires (4), 4x4 ■ 0 = P275/65R18 call-terrain OWL tires (4), 4x4 ■ 0 = P275/65R18 call-terrain OWL tires (5), (standard with Heavy-Duty Payload Package						
O ─ O O O 5.4L SOHC 3-valve Triton V8 with electronic 4-speed auto. O/D O ─ O 5.4L SOHC 3-valve FFV (Flex. Fuel) Triton V8 with electronic 4-speed auto. O/D; includes unique yellow fuel cap¹ ■				_	_	
O O O O S.4L SOHC 3-valve FFV (Flex. Fuel) Triton V8 with electronic 4-speed auto. O/D; includes unique yellow fuel cap' O O O O O O O O O O O O O O O O O O O		0		_	-	
 4-speed auto. O/D; includes unique yellow fuel cap¹ 17" grey styled-steel wheels 0 — 17" 5-spoke machined-aluminum wheels 17" chrome-clad steel wheels 0 — 17" machined-aluminum wheels with painted accents 17" 7-lug grey steel wheels (requires Heavy-Duty Payload Package; Regular Cab and SuperCab only)² 18" machined cast-aluminum wheels 18" bright-aluminum wheels 20" painted cast-aluminum wheels (requires FX2 SPORT Package) 20" painted cast-aluminum wheels (requires FX2 SPORT Package) 20" painted cast-aluminum wheels (requires FX2 SPORT Package) 20" 6-spoke machined-aluminum wheels 20" 6-spoke machined cast-aluminum whee		_	_			·
 17" grey styled-steel wheels 17" 5-spoke machined-aluminum wheels 17" chrome-clad steel wheels 17" chrome-clad steel wheels 17" chrome-clad steel wheels 17" chrome-clad steel wheels with painted accents 17" 7-lug grey steel wheels (requires Heavy-Duty Payload Package; Regular Cab and SuperCab only)² 18" machined cast-aluminum wheels 18" bright-aluminum wheels 20" painted cast-aluminum wheels (requires FX2 SPORT Package) 20" 6-spoke machined-aluminum wheels 10	0	-	0	•	ullet	
 17" 5-spoke machined-aluminum wheels 17" chrome-clad steel wheels 17" machined-aluminum wheels with painted accents 17" machined-aluminum wheels (requires Heavy-Duty Payload Package; Regular Cab and SuperCab only)² 18" machined cast-aluminum wheels 18" bright-aluminum wheels (requires FX2 SPORT Package) 20" painted cast-aluminum wheels (requires FX2 SPORT Package) 20" 6-spoke machined-aluminum wheels 20" 6-spoke machined-aluminum wheels 235/70R17 all-season BSW tires (5), 4x2 (Regular Cab and SuperCab) P235/758R17 all-terrain BSW tires (5), 4x4 (Regular Cab and SuperCab) P255/65R17 all-season OWL tires (4), 4x2 (optional on XLT Regular Cab and SuperCab; standard on SuperCrew) P255/60R18 all-season OWL tires (4), 4x4 (optional on XLT Regular Cab and SuperCab, standard on SuperCrew) P265/60R18 all-season OWL tires (4), 4x4 (set requires FX2 SPORT Pkg.) P275/65R18 all-terrain OWL tires (4), 4x4 <						
 O	_					
 O = 17" machined-aluminum wheels with painted accents 17" 7-lug grey steel wheels (requires Heavy-Duty Payload Package; Regular Cab and SuperCab only)² 18" machined cast-aluminum wheels 18" bright-aluminum wheels 20" painted cast-aluminum wheels (requires FX2 SPORT Package) 20" painted cast-aluminum wheels (requires FX2 SPORT Package) 20" 6-spoke machined-aluminum wheels 42 (Regular Cab and SuperCab) 20" 6-spoke machined-aluminum wheels 20" 6-spoke machined-aluminum wheels 42 (Regular Cab and SuperCab) 20" 6-spoke machined-aluminum wheels 20" 6-spoke machined-aluminum wheels 42 (Regular Cab and SuperCab) 44 (Regular Cab and SuperCab) 44 (Regular Cab and SuperCab) 44 (Aptional on XLT Regular Cab and SuperCab) 45 (A) (Av4 (optional on XLT Regular Cab and SuperCab) 46 (A) (Av4 (optional on XLT Regular Cab and SuperCab) 47 (A) (Av4 (optional on XLT Regular Cab and SuperCab) 47 (A) (Av4 (optional on XLT Regular Cab and SuperCab) 47 (A) (Av4 (optional on XLT Regular Cab and SuperCab) 47 (A) (Av4 (optional on XLT Regular Cab and SuperCab) 48 (A) (Av4 (optional on XLT Regular Cab and SuperCab) 49 (A) (Av4 (optional on XLT Regular Cab and SuperCab) 40 (A) (A) (Av4 (optional on XLT Regular Cab and SuperCab) 40 (A) (A) (Av4 (A) (Optional on XLT Regular Cab and SuperCab) 40 (A) (A) (Av4 (A) (A) (Av4 (A) (A) (A) (A) (A) (A) (A) (A) (A) (A)	Ξ		_			
 O — O — 17" 7-lug grey steel wheels (requires Heavy-Duty Payload Package; Regular Cab and SuperCab only)² — O — 18" machined cast-aluminum wheels — O — 18" bright-aluminum wheels — O — 20" painted cast-aluminum wheels (requires FX2 SPORT Package) — O — 20" bright-aluminum wheels (requires FX2 SPORT Package) — O — 20" painted cast-aluminum wheels — O — P235/70R17 all-season BSW tires (5), 4x4 (Regular Cab and SuperCab) O O — P255/75R17 all-terrain BSW tires (5), 4x4 (Regular Cab and SuperCab) O O — P255/65R17 all-season OWL tires (4), 4x2 (optional on XLT Regular Cab and SuperCab; standard on SuperCrew) O O — P255/70R17 all-terrain OWL tires (4), 4x4 (optional on XLT Regular Cab and SuperCab, standard on SuperCrew) — O — P265/60R18 all-season OWL tires (5), 4x2 (set requires FX2 SPORT Pkg.) — O — P275/65R18 all-terrain OWL tires (4), 4x4 — O O P275/65R18 all-terrain OWL tires (4) O D D LT245/70R17D all-terrain BSW tires (5), (standard with Heavy-Duty Payload Package, optional on 4x4; Regular Cab and SuperCab only)² — O O Axle upgrade (see dealer for details) O Axle upgrade (see dealer for details) O Axle Limited-slip rear (see dealer for details) O Axle Limited-slip rear (see dealer for details) Fuel tank — 98-litre (126-in. wheelbase on Regular Cab and 133-in. wheelbase on SuperCab) Fuel tank — 114-litre (SuperCrew 5.5-ft. box) Fuel tank — 135-litre (standard with 145-in., 150.5-in. and 168-in. wheelbase only) Reverse Sensing System (requires Trailer Tow Package) Traction Control (4x2 V8 only) 				_		
Package; Regular Cab and SuperCab only)²	_		-			
 — — — ● 18" bright-aluminum wheels — O — O D 20" painted cast-aluminum wheels (requires FX2 SPORT Package) — — O O D 20" 6-spoke machined-aluminum wheels ● — — P235/70R17 all-season BSW tires (5), 4x2 (Regular Cab and SuperCab) ● — — P235/75R17 all-terrain BSW tires (5), 4x4 (Regular Cab and SuperCab) ○ ● O — P255/65R17 all-season OWL tires (4), 4x2 (optional on XLT Regular Cab and SuperCab; standard on SuperCrew) ○ ● O — P255/70R17 all-terrain OWL tires (4), 4x4 (optional on XLT Regular Cab and SuperCab, standard on SuperCrew) — O — P265/60R18 all-season OWL tires (5), 4x2 (set requires FX2 SPORT Pkg.) — — O ○ P275/65R18 all-terrain OWL tires (4), 4x4 — O ○ P275/55R20 all-terrain DWL tires (4), 4x4 — O ○ P275/55R20 all-terrain DWL tires (4), 4x4 — O ○ Axle upgrade (see dealer for details) O O O Axle upgrade (see dealer for details) O O O ELT275/65R18C all-terrain OWL tires (4), 4x4² O O Eltank – 98-litre (126-in. wheelbase on Regular Cab and 133-in. wheelbase on SuperCab) — Fuel tank – 98-litre (126-in. wheelbase on Regular Cab and 133-in. wheelbase on SuperCab) — Fuel tank – 135-litre (standard with 145-in., 150.5-in. and 168-in. wheelbase only) — O O Reverse Sensing System (requires Trailer Tow Package) O O O Reverse Sensing System (requires Trailer Tow Package) O O O Skid plates – Steel plates for front crossmember and transfer 						
 O — 20" painted cast-aluminum wheels (requires FX2 SPORT Package) O 0 0 20" 6-spoke machined-aluminum wheels O 0 0 20" 6-spoke machined-aluminum wheels P235/70R17 all-season BSW tires (5), 4x2 (Regular Cab and SuperCab) P235/75R17 all-terrain BSW tires (5), 4x4 (Regular Cab and SuperCab) P255/65R17 all-season OWL tires (4), 4x2 (optional on XLT Regular Cab and SuperCab); standard on SuperCrew) P255/70R17 all-terrain OWL tires (4), 4x4 (optional on XLT Regular Cab and SuperCab, standard on SuperCrew) P255/60R18 all-season OWL tires (5), 4x2 (set requires FX2 SPORT Pkg.) P275/65R18 all-terrain OWL tires (4), 4x4 P275/65R18 all-terrain OWL tires (4), 4x4 P275/65R18 all-terrain OWL tires (4) P275/65R18 all-terrain OWL tires (4) P275/65R18 call-terrain OWL tires (4) P275/65R18 call-terrain OWL tires (4), 4x4 P275/65R18 call-terrain OWL tires (5), (standard with Heavy-Duty Payload Package, optional on 4x4; Regular Cab and SuperCab on SuperCab on	_	_	_	•		18" machined cast-aluminum wheels
 — — ● ● ● 20" 6-spoke machined-aluminum wheels ● — ● ● P235/70R17 all-season BSW tires (5), 4x2 (Regular Cab and SuperCab) ● ● ● P235/75R17 all-terrain BSW tires (5), 4x4 (Regular Cab and SuperCab) ○ ● ● ● P255/65R17 all-terrain BSW tires (4), 4x2 (optional on XLT Regular Cab and SuperCab; standard on SuperCrew) ○ ● ● ● P255/70R17 all-terrain OWL tires (4), 4x4 (optional on XLT Regular Cab and SuperCab, standard on SuperCrew) — ● P265/60R18 all-season OWL tires (5), 4x2 (set requires Fx2 sPORT Pkg.) — ● P275/65R18 all-terrain OWL tires (4), 4x4 — ● P275/65R18 all-terrain OWL tires (4) ● P275/55R20 all-terrain OWL tires (4) ● LT245/70R17D all-terrain BSW tires (5), (standard with Heavy-Duty Payload Package, optional on 4x4; Regular Cab and SuperCab only)² — — — ○ ○ LT275/65R18C all-terrain OWL tires (4), 4x4² ○ ○ ● Axle - Limited-slip rear (see dealer for details) ● O ● Eule tank — 98-litre (126-in. wheelbase on Regular Cab and 133-in. wheelbase on SuperCab) — ● ● Fuel tank — 114-litre (SuperCrew 5.5-ft. box) ● Fuel tank — 114-litre (SuperCrew 5.5-ft. box) ● Fuel tank — 135-litre (standard with 145-in., 150.5-in. and 168-in. wheelbase only) — ● ● Reverse Sensing System (requires Trailer Tow Package) ● Traction Control (4x2 V8 only) 4x4-ONLY FEATURES Mechanical Shift-On-the-Fly (MSOF) transfer case (Regular Cab and SuperCab) ○ O Skid plates — Steel plates for front crossmember and transfer 	_	_	_	_	•	18" bright-aluminum wheels
 P235/70R17 all-season BSW tires (5), 4x2 (Regular Cab and SuperCab) P235/75R17 all-terrain BSW tires (5), 4x4 (Regular Cab and SuperCab) P255/65R17 all-season OWL tires (4), 4x2 (optional on XLT Regular Cab and SuperCab; standard on SuperCrew) P255/65R17 all-terrain OWL tires (4), 4x4 (optional on XLT Regular Cab and SuperCab, standard on SuperCrew) P255/70R17 all-terrain OWL tires (4), 4x4 (optional on XLT Regular Cab and SuperCab, standard on SuperCrew) P265/60R18 all-season OWL tires (5), 4x2 (set requires FX2 SPORT Pkg.) P275/65R18 all-terrain OWL tires (4), 4x4 P275/55R20 all-terrain OWL tires (4) P275/55R20 all-terrain OWL tires (5), (standard with Heavy-Duty Payload Package, optional on 4x4; Regular Cab and SuperCab only)² T245/70R17D all-terrain OWL tires (4), 4x4² Axle upgrade (see dealer for details) Axle upgrade (see dealer for details) Axle - Limited-slip rear (see dealer for details) Fuel tank – 98-litre (126-in. wheelbase on Regular Cab and 133-in. wheelbase on SuperCab) Fuel tank – 114-litre (SuperCrew 5.5-ft. box) Fuel tank – 135-litre (standard with 145-in., 150.5-in. and 168-in. wheelbase only) Reverse Sensing System (requires Trailer Tow Package) Traction Control (4x2 V8 only) Ax4-ONLY FEATURES Mechanical Shift-On-the-Fly (MSOF) transfer case (Regular Cab and SuperCab) Skid plates – Steel plates for front crossmember and transfer 	_	_	•	_		20" painted cast-aluminum wheels (requires FX2 SPORT Package)
SuperCab) SuperCab) P235/75R17 all-terrain BSW tires (5), 4x4 (Regular Cab and SuperCab) P255/65R17 all-season OWL tires (4), 4x2 (optional on XLT Regular Cab and SuperCab; standard on SuperCrew) P255/70R17 all-terrain OWL tires (4), 4x4 (optional on XLT Regular Cab and SuperCab; standard on SuperCrew) P255/70R17 all-terrain OWL tires (4), 4x4 (optional on XLT Regular Cab and SuperCab, standard on SuperCrew) P265/60R18 all-season OWL tires (5), 4x2 (set requires FX2 SPORT Pkg.) P275/65R18 all-terrain OWL tires (4), 4x4 P275/55R20 all-terrain OWL tires (4), 4x4 P275/55R20 all-terrain OWL tires (5), (standard with Heavy-Duty Payload Package, optional on 4x4; Regular Cab and SuperCab only)² P275/65R18 Call-terrain OWL tires (4), 4x4² All Call Call Call Call Call Call Call C	_	_	_	•	0	20" 6-spoke machined-aluminum wheels
 P235/75R17 all-terrain BSW tires (5), 4x4 (Regular Cab and SuperCab) P255/65R17 all-season OWL tires (4), 4x2 (optional on XLT Regular Cab and SuperCab), standard on SuperCrew) P255/70R17 all-terrain OWL tires (4), 4x4 (optional on XLT Regular Cab and SuperCab), standard on SuperCrew) P255/70R17 all-terrain OWL tires (4), 4x4 (optional on XLT Regular Cab and SuperCab), standard on SuperCrew) P255/70R17 all-terrain OWL tires (5), 4x2 (set requires FX2 SPORT Pkg.) P275/65R18 all-terrain OWL tires (4), 4x4 P275/55R20 all-terrain OWL tires (5), (standard with Heavy-Duty Payload Package, optional on 4x4; Regular Cab and SuperCab only)² L1245/70R170 all-terrain OWL tires (4), 4x4² O O Axle upgrade (see dealer for details) Axle – Limited-slip rear (see dealer for details) Axle – Limited-slip rear (see dealer for details) Axle – Limited-slip rear (see dealer for details) Fuel tank – 98-litre (126-in. wheelbase on Regular Cab and 133-in. wheelbase on SuperCab) Fuel tank – 114-litre (SuperCrew 5.5-ft. box) Fuel tank – 114-litre (standard with 145-in., 150.5-in. and 168-in. wheelbase only) Reverse Sensing System (requires Trailer Tow Package) Traction Control (4x2 V8 only) Ax4-ONLY FEATURES Mechanical Shift-On-the-Fly (MSOF) transfer case (Regular Cab and SuperCab) Skid plates – Steel plates for front crossmember and transfer 	•	_	•	_	-	
 O O O O P255/65R17 all-season OWL tires (4), 4x2 (optional on XLT Regular Cab and SuperCab; standard on SuperCrew) O O O O P255/70R17 all-terrain OWL tires (4), 4x4 (optional on XLT Regular Cab and SuperCab, standard on SuperCrew) O O P265/60R18 all-season OWL tires (5), 4x2 (set requires FX2 SPORT Pkg.) O O P275/65R18 all-terrain OWL tires (4), 4x4 O O P275/55R20 all-terrain OWL tires (4), 4x4 O O O P275/55R20 all-terrain OWL tires (5), (standard with Heavy-Duty Payload Package, optional on 4x4; Regular Cab and SuperCab only)² O O O Axle upgrade (see dealer for details) O O O Axle upgrade (see dealer for details) O O O O O Eulatank – 98-litre (126-in. wheelbase on Regular Cab and 133-in. wheelbase on SuperCab) O O O Fuel tank – 114-litre (SuperCrew 5.5-ft. box) O O O Fuel tank – 135-litre (standard with 145-in., 150.5-in. and 168-in. wheelbase only) O O O Reverse Sensing System (requires Trailer Tow Package) O O O Reverse Sensing System (requires Trailer Tow Package) O O O Mechanical Shift-On-the-Fly (MSOF) transfer case (Regular Cab and SuperCab) O Skid plates – Steel plates for front crossmember and transfer 	•	_	•	_	-	P235/75R17 all-terrain BSW tires (5), 4x4 (Regular Cab and
Regular Cab and SuperCab, standard on SuperCrew) P255/70R17 all-terrain OWL tires (4), 4x4 (optional on XLT Regular Cab and SuperCab, standard on SuperCrew) P265/60R18 all-season OWL tires (5), 4x2 (set requires FX2 SPORT Pkg.) P275/65R18 all-terrain OWL tires (4), 4x4 P265/60R18 all-terrain OWL tires (4), 4x4 P275/55R20 all-terrain OWL tires (4) LT245/70R17D all-terrain BSW tires (5), (standard with Heavy-Duty Payload Package, optional on 4x4; Regular Cab and SuperCab only)² LT275/65R18C all-terrain OWL tires (4), 4x4² Axle upgrade (see dealer for details) Axle Limited-slip rear (see dealer for details) Axle Limited-slip rear (see dealer for details) Let tank — 98-litre (126-in. wheelbase on Regular Cab and 133-in. wheelbase on SuperCab) Let tank — 114-litre (SuperCrew 5.5-ft. box) Let tank — 114-litre (SuperCrew 5.5-ft. box) Let tank — 135-litre (standard with 145-in., 150.5-in. and 168-in. wheelbase only) Ax4-ONLY FEATURES Mechanical Shift-On-the-Fly (MSOF) transfer case (Regular Cab and SuperCab) Mechanical Shift-On-the-Fly (MSOF) transfer case (Regular Cab and SuperCab) Skid plates — Steel plates for front crossmember and transfer		_				
 O O O O P255/70R17 all-terrain OWL tires (4), 4x4 (optional on XLT Regular Cab and SuperCab, standard on SuperCrew) O O O P265/60R18 all-season OWL tires (5), 4x2 (set requires FX2 SPORT Pkg.) O O O P275/55R20 all-terrain OWL tires (4) O O O P275/55R20 all-terrain OWL tires (4) O O O LT275/65R18 all-terrain OWL tires (5), (standard with Heavy-Duty Payload Package, optional on 4x4; Regular Cab and SuperCab only)² O O O A Axle upgrade (see dealer for details) O O O Axle upgrade (see dealer for details) O O O Euclatank - 98-litre (126-in. wheelbase on Regular Cab and 133-in. wheelbase on SuperCab) O O O Euclatank - 114-litre (SuperCrew 5.5-ft. box) Fuel tank - 114-litre (standard with 145-in., 150.5-in. and 168-in. wheelbase only) O O O Reverse Sensing System (requires Trailer Tow Package) Traction Control (4x2 V8 only) Ax4-ONLY FEATURES Mechanical Shift-On-the-Fly (MSOF) transfer case (Regular Cab and SuperCab) O Skid plates - Steel plates for front crossmember and transfer 	0	•	0	_	-	
Regular Cab and SuperCab, standard on SuperCrew) P265/60R18 all-season OWL tires (5), 4x2 (set requires FX2 SPORT Pkg.) P275/65R18 all-terrain OWL tires (4), 4x4 P275/55R20 all-terrain OWL tires (5), (standard with Heavy-Duty Payload Package, optional on 4x4; Regular Cab and SuperCab only)² P275/65R18C all-terrain OWL tires (4), 4x4² Ale Ligrarian OWL tires (4), 4x4² Ale Limited-slip rear (see dealer for details) Ale Limited-slip rear (see dealer for details) Ale Limited-slip rear (see dealer for details) Fuel tank – 98-litre (126-in. wheelbase on Regular Cab and 133-in. wheelbase on SuperCab) Fuel tank – 114-litre (SuperCrew 5.5-ft. box) Fuel tank – 135-litre (standard with 145-in., 150.5-in. and 168-in. wheelbase only) Reverse Sensing System (requires Trailer Tow Package) Traction Control (4x2 V8 only) Ax4-ONLY FEATURES Mechanical Shift-On-the-Fly (MSOF) transfer case (Regular Cab and SuperCab) Skid plates – Steel plates for front crossmember and transfer	0	•	0	_	_	
 — — ● ● P275/65R18 all-terrain OWL tires (4), 4x4 — ● ○ ○ P275/55R20 all-terrain OWL tires (4) ● ● □ LT245/70R17D all-terrain BSW tires (5), (standard with Heavy-Duty Payload Package, optional on 4x4; Regular Cab and SuperCab only)² — — — ○ ○ LT275/65R18C all-terrain OWL tires (4), 4x4² ○ ○ ● ● Axle upgrade (see dealer for details) ○ ○ ● ● Axle - Limited-slip rear (see dealer for details) ● ● Fuel tank – 98-litre (126-in. wheelbase on Regular Cab and 133-in. wheelbase on SuperCab) — ● ● ● Fuel tank – 114-litre (SuperCrew 5.5-ft. box) ● Fuel tank – 135-litre (standard with 145-in., 150.5-in. and 168-in. wheelbase only) — ○ ○ ○ Reverse Sensing System (requires Trailer Tow Package) ○ ○ ○ ─ Traction Control (4x2 V8 only) Ax4-ONLY FEATURES Mechanical Shift-On-the-Fly (MSOF) transfer case (Regular Cab and SuperCab) ○ ○ ○ Skid plates – Steel plates for front crossmember and transfer 	-	-	•	-	•	P265/60R18 all-season OWL tires (5), 4x2 (set requires
 O O P275/55R20 all-terrain OWL tires (4) O O P275/55R20 all-terrain DSW tires (5), (standard with Heavy-Duty Payload Package, optional on 4x4; Regular Cab and SuperCab only)² O O O O Axle upgrade (see dealer for details) O O O O O O O O O O O O O O O O O O O	_					0.
 U — 0 — LT245/70R17D all-terrain BSW tires (5), (standard with Heavy-Duty Payload Package, optional on 4x4; Regular Cab and SuperCab only)² — 0 — 0 ○ LT275/65R18C all-terrain OWL tires (4), 4x4² ○ 0 0 0 ○ Axle upgrade (see dealer for details) ○ 0 0 ○ Euel tank – 98-litre (126-in. wheelbase on Regular Cab and 133-in. wheelbase on SuperCab) — 0 0 0 Fuel tank – 114-litre (SuperCrew 5.5-ft. box) Fuel tank – 135-litre (standard with 145-in., 150.5-in. and 168-in. wheelbase only) — 0 0 0 Reverse Sensing System (requires Trailer Tow Package) Traction Control (4x2 V8 only) Ax4-ONLY FEATURES Mechanical Shift-On-the-Fly (MSOF) transfer case (Regular Cab and SuperCab) ○ 0 0 Skid plates – Steel plates for front crossmember and transfer 	_		•	_	_	
Duty Payload Package, optional on 4x4; Regular Cab and SuperCab only)² — — — ○ ○ □ □ □ □ □ □ □ □ □ □ □ □ □ □ □	•		-	_		* *
O O O O Axle upgrade (see dealer for details) O O O O O O O O O O O O O O O O O O O	·					Duty Payload Package, optional on 4x4; Regular Cab and
O O O ● Axle — Limited-slip rear (see dealer for details) D D D D D D D Fuel tank — 98-litre (126-in. wheelbase on Regular Cab and 133-in. wheelbase on SuperCab) D D D D D Euel tank — 114-litre (SuperCrew 5.5-ft. box) Fuel tank — 135-litre (standard with 145-in., 150.5-in. and 168-in. wheelbase only) D D D D Reverse Sensing System (requires Trailer Tow Package) Traction Control (4x2 V8 only) Ax4-ONLY FEATURES Mechanical Shift-On-the-Fly (MSOF) transfer case (Regular Cab and SuperCab) Skid plates — Steel plates for front crossmember and transfer	_	_	_	0	0	LT275/65R18C all-terrain OWL tires (4), 4x4 ²
 ● ● ● ● Fuel tank — 98-litre (126-in. wheelbase on Regular Cab and 133-in. wheelbase on SuperCab) ● ● ● Fuel tank — 114-litre (SuperCrew 5.5-ft. box) ● ● ● Fuel tank — 114-litre (SuperCrew 5.5-ft. box) ● ● ● Fuel tank — 135-litre (standard with 145-in., 150.5-in. and 168-in. wheelbase only) ● ○ ○ ○ ○ Reverse Sensing System (requires Trailer Tow Package) ● Traction Control (4x2 V8 only) ■ Ax4-ONLY FEATURES ● Mechanical Shift-On-the-Fly (MSOF) transfer case (Regular Cab and SuperCab) ● ○ ○ ● ○ Skid plates — Steel plates for front crossmember and transfer 	0	0	•	0	0	Axle upgrade (see dealer for details)
wheelbase on SuperCab) — — ● ● Fuel tank — 114-litre (SuperCrew 5.5-ft. box) ● ● Fuel tank — 114-litre (SuperCrew 5.5-ft. box) Fuel tank — 135-litre (standard with 145-in., 150.5-in. and 168-in. wheelbase only) — — ○ ○ ○ Reverse Sensing System (requires Trailer Tow Package) — Traction Control (4x2 V8 only) Ax4-ONLY FEATURES Mechanical Shift-On-the-Fly (MSOF) transfer case (Regular Cab and SuperCab) O O O O Skid plates — Steel plates for front crossmember and transfer	0	0	0	•	•	· -
—	•	0	•	•	0	
	_	_	•			
wheelbase only) — — ○ ○ ○ Reverse Sensing System (requires Trailer Tow Package) O ○ ○ — ● Traction Control (4x2 V8 only) 4x4-ONLY FEATURES Mechanical Shift-On-the-Fly (MSOF) transfer case (Regular Cab and SuperCab) O — ○ ● ○ Skid plates – Steel plates for front crossmember and transfer	•		0	0	_	
— O O O Reverse Sensing System (requires Trailer Tow Package) O O O → Traction Control (4x2 V8 only) 4x4-ONLY FEATURES Mechanical Shift-On-the-Fly (MSOF) transfer case (Regular Cab and SuperCab) O → O O Skid plates – Steel plates for front crossmember and transfer	•	•				
O O O — ■ Traction Control (4x2 V8 only) 4x4-ONLY FEATURES O O O — Mechanical Shift-On-the-Fly (MSOF) transfer case (Regular Cab and SuperCab) O — O ■ O Skid plates — Steel plates for front crossmember and transfer	_	_	0	0	0	
O O O — Mechanical Shift-On-the-Fly (MSOF) transfer case (Regular Cab and SuperCab) O — O ● O Skid plates – Steel plates for front crossmember and transfer	0	0	-	_		
O O O — Mechanical Shift-On-the-Fly (MSOF) transfer case (Regular Cab and SuperCab) O — O ● O Skid plates – Steel plates for front crossmember and transfer						4x4-ONLY FEATURES
○ — ○ • ○ Skid plates — Steel plates for front crossmember and transfer	0	0	0	_	-	Mechanical Shift-On-the-Fly (MSOF) transfer case (Regular Cab
- - - - - - - - - -						
	0	_		•	$ \circ $	

					XL
					STX
					XLT
					FX4
					LARIAT
	_				SEATING
)	•	_	_		Front cloth 40/20/40 split with driver manual lumbar
)	_	_	_	-	Front vinyl 40/20/40 split
-	_	•	_	-	Front premium cloth 40/20/40 split with driver manual lumbar
	_	_	_	_	Front sport cloth 40/20/40 split with dual manual lumbar (late availability)
	_	_	_	•	Front leather-trimmed 40/20/40 split with dual manual lumbar
)	0	_	_	_	Front cloth captain's chairs with centre console and driver manual
	_				lumbar (SuperCab) ²
)	_	_	_	-	Front vinyl captain's chairs with centre console (SuperCab) ²
_	_	0	-	-	Front premium cloth captain's chairs with centre console and
					driver manual lumbar (SuperCab and SuperCrew only; SuperCab 4x4 requires ESOF)
_	_	_	0		Front sport cloth captain's chairs with flow-through console and
					floor shifter ³ (SuperCab and SuperCrew only) (late availability)
_	_	0	0	-	Front sport leather-trimmed captain's chairs with flow-through
					console and floor shifter ³ (SuperCab and SuperCrew only) (XLT
					requires FX2 SPORT Package)
_	_	_	0	_	Leather-trimmed 40/20/40 split front seat
-	-	-	0	0	Front leather-trimmed captain's chairs with flow-through console
					and floor shifter (FX4 requires FX4 Plus Package)
_	_	0	•	_	Power driver seat (SuperCab and SuperCrew only)
_	_	_	_		Power heated driver and right-front-passenger seat
•	_	_	0	0	Premium vinyl 60/40 split flip-up rear bench seat (SuperCab and FX4 SuperCrew only)
					INTERIOR
•	_	_	_		AM/FM stereo with clock
)	0	•	0	_	AM/FM stereo with single-CD player, audio input jack and clock
_	0	0	0	•	AM/FM stereo/6-disc in-dash CD changer with MP3 capability, audio input jack and clock
	0		0	0	Audiophile® Sound System — Includes 6-disc in-dash CD
					changer with MP3 capability, subwoofer and audio input jack
)	•	•	•	•	SIRIUS Satellite Radio — Includes 6-month prepaid subscription
		_ ا	-		(requires a CD audio system on XL)
)	0	•	_	•	Carpet - Colour-coordinated with carpeted front and rear floor mats
-	_	_	•	_	Carpet - Colour-coordinated with black rubber off-road floor mats
_	0	0	-	0	Carpet — Colour-coordinated with carpeted floor mats and black
					rubber floor mats
)	0	•	•	•	Cruise control – Steering wheel-mounted
_	•	•	•	•	Cupholders – Rear, 2 (SuperCab and SuperCrew)
-	_	•	•	•	Interior lights with rear dome light (SuperCab and SuperCrew only)
_	-	-	-		Message centre/trip computer — Includes display centre features
					plus distance-to-empty, average fuel economy, low oil pressure,
					check-engine temp, fail-safe engine cooling mode, low brake fluid and more
	_	0	0	0	Navigation System — DVD-based; includes Audiophile Sound
		_			System and in-dash screen (SuperCab and SuperCrew)
_	_	•	•		Overhead mini-console with small storage bin (Regular Cab only)
_		0	•	•	Overhead Rail Storage System — Includes large storage bin and
		-	-	•	rear dome light (rear dome and map lights with SuperCrew)
					(SuperCab and SuperCrew only; n/a with power moonroof or
					Rear-Seat DVD Entertainment System)

					XL
					STX
					XLT
					FX4
					LARIAT
					LANIAI
					INTERIOR continued
0	0	0	0	•	Power-adjustable pedals (n/a with 4.2L V6 manual)
_	_	0	•	•	Power door locks with autolock (autolock requires automatic transmission)
_	_	0	0	0	Power moonroof — Includes overhead mini-console without
					storage bin (SuperCab and SuperCrew only; n/a with Overhead Rail Storage System or Rear-Seat DVD Entertainment System)
0	0	0	0	_	Rear cargo storage unit (Regular Cab only; n/a with Audiophile Sound
					System)
•	•	_	_	_	Rear window — Fixed with solar tint
_	_	•	•	_	Rear window — Fixed with privacy tint
0	0	0	0	•	Rear window — Fixed with privacy tint and defroster
U	0	0	0	0	Rear window — Manual sliding with privacy tint (n/a with defroster)
_	_	0	0	0	Rear window — Power sliding with privacy tint (n/a with defroster;
					requires power driver seat; SuperCab and SuperCrew only)
_	_	0	0	0	Reverse Camera System with video display on auto-dimming rearview mirror (Styleside box only)
•	•	•	•	•	Tachometer (standard on XL and STX with manual transmission
					only)
_	_	_	_	•	Universal Garage Door Opener
•	•	_	_		Visors with passenger-side mirror Visors with covered mirrors
=			_	•	Visors with lighted, covered mirrors
•	•	_	_		Windows — 1st-row manual
_	_	•	•	•	Windows — 1st-row power solar-tinted with one-touch-down
					driver-side feature
•	•	•	•	_	Windows — 2nd-row fixed (XLT and FX4 Regular Cabs)
_	_	•	•	•	Windows – 2nd-row power (SuperCab and SuperCrew only)
					EXTERIOR
0	_	0	_		8-ft. box — Styleside (Regular Cab)
•	_	•	_	-	8-ft. box — Styleside (SuperCab with Heavy-Duty Payload Package
_					only)
0	0	0	0	0	6.5-ft. box — Styleside (Regular Cab) (late availability on FX4) 6.5-ft. box — Styleside (SuperCab)
	0	0	0		6.5-ft. box — Flareside (Regular Cab/SuperCab) (late availability
					on FX4)
_	_	0	0	0	6.5-ft. box — Styleside (SuperCrew)
_	_	0	0	-	6.5-ft. box — Flareside (SuperCrew)
_	0	0	0	0	5.5-ft. box — Styleside (SuperCab)
_	_	0	0	0	5.5-ft. box — Styleside (SuperCrew)
0	0	0	0	0	Bed extender (only available with 5.5-ft. box) Cargo Management System — Includes dual-channel side tracks
					and 4 tie-down cleats (requires 6.5-ft. Styleside box)
0	0	0	0	0	Cargo Management System accessory — Pickup box divider
0	0	0	0	0	Cargo Management System accessory – Pickup box front header bar
0	0	0	0	0	Cargo Management System accessory — Pickup box load bars (2)
0	0	0	0	•	Cargo Management Systemaccessory – Pickup box storage bins (2) Fog lamps (XL requires XL Décor Package)
$\overline{}$		0	•	•	Keyless-entry keypad — Driver door-mounted
© 201	17 SIF		Satell	ite Ra	dio Inc. "SIRIUS," the SIRIUS dog logo, channel names and logos are trademarks

© 2007 SIRIUS Satellite Radio Inc. "SIRIUS," the SIRIUS dog logo, channel names and logos are trademarks of SIRIUS Satellite Radio Inc.

FEATURES & OPTIONS (continued)

					XL
					STX
					XLT
					FX4
				Г	LARIAT
					EXTERIOR (continued)
0	0	0	0	_	Running boards — Black tubular step bars (XLT Regular Cab only)
_	_	0	_	0	Running boards — Black platform (SuperCab and SuperCrew only)
_	_	•		_	Running boards — Body-colour tubular step bars (requires FX2 SPORT Package; not available with Ford Harley-Davidson™ F-150 Package or LIMITED Package)
_	0	0	0	0	Running boards — 4-in. polished stainless steel tubular step bars
	0	0	0	0	Running boards -5 -in. chrome tubular step bars (SuperCab and SuperCrew only)
_	_	0	0	•	Sideview mirrors — Black, power heated with integrated turn signals and auto-dimming driver-side feature
0	0	-	-		Sideview mirrors — Manual glass/telescoping trailer tow
_	_	0	0	0	Sideview mirrors — Power heated glass with integrated turn signals, and manual telescoping trailer tow
_	_	_	0	0	Sideview mirrors — Power heated, power-folding with integrated turn signals and auto-dimming driver-side feature (SuperCrew only)
_	_	0	0	0	Two-tone paint — Standard on FX4 Flareside
					PACKAGES
•	_	_	_	_	XL Décor Package – Includes chrome front and rear bumpers, and cloth 40/20/40 split front seats
_	_	0	_		Tow & Go Package — Includes 5.4L engine, Trailer Tow Package and limited-slip rear axle
0	0	0	•	•	Trailer Tow Package (required for towing over 2268 kg [5000 lbs.]) — Includes Class IV frame-mounted trailer hitch receiver, 7-pin wiring harness, upgraded radiator and auxiliary transmission oil cooler (optional heavy-duty 72-amphr. battery)
0	_	•	_		Snow Plow Prep Package — Available with 4x4 only (requires Heavy-Duty Payload Package) and includes 1950-kg (4300-lb.) maximum front springs/GAWR (Regular Cab and SuperCab only) (note: restrictions apply, see your Ford of Canada Dealer for more information)
0		•			Heavy-Duty Payload Package — Increases GVWR to 3719 kg (8200 lbs.) for improved payload and towing; includes LT245/70R17D all-terrain BSW tires; 17" 7-lug steel wheels; heavy-duty shock absorbers, frame and 72-amphr. battery; upgraded springs and radiator; auxiliary transmission oil cooler; 2404-kg (5300-lb.) rear axle with 10.5-in. gear set and 4.10 axle (Regular Cab and SuperCab only; requires 5.4L gas engine)
		•			FX2 SPORT Package — Includes dark-accent billet-style grille with body-colour surround; body-colour bumpers; body-colour door and tailgate handles; 20" painted cast-aluminum wheels; P275/55R20 all-terrain OWL tires; chrome exhaust tip; headlamps with Medium Platinum bezels; fog lamps; "FX2 SPORT" decal; Deluxe Mirror Package with body-colour mirror caps; unique cluster/centre stack finish; leather-trimmed steering wheel; Black cloth captain's chairs with red inserts; power driver seat; flow-through console and floor shifter; unique carpeted floor mats; optional 18" aluminum sport wheels; and more (4x2 SuperCab or SuperCrew)

					XL
					STX
					XLT
					FX4
					LARIAT
					PACKAGES (continued)
_				0	LIMITED Package — Includes White Chocolate Tri-Coat Metallic monotone paint; sport-tuned shocks; body-colour front and rear bumpers; body-colour bumper fascia; unique bumper valance; body-colour front and rear wheel-lip mouldings; body-colour billet-style grille with chrome surround; 22" polished forged-aluminum wheels with painted accents and centre caps with chrome lug nuts and "LIMITED" lettering (includes 18" spare wheel and tire); chrome exhaust tip; high-gloss black B-pillar appliqué; body-colour door handle bezels with chrome strap; keyless-entry keypad; Deluxe Mirror Package with body-colour mirror caps; 4-in. polished stainless steel tubular step bars; "LIMITED" dimensional boxside lettering; Dark Shadow Grey headlamps; smoked taillamps; front flow-through console with unique accent-colour lid and leather shift knob; unique appliqué on centre panel, ashtray and door; unique accent door panel; unique instrument cluster face; serialization plate on ashtray; unique two-tone leather-trimmed captain's chairs with power driver and passenger seat and manual driver and passenger lumbar; unique leather-trimmed steering wheel; unique carpeted floor mats with stitched "LIMITED" logo; (SuperCrew 5.5-ft. box; 4x2 or All-Wheel Drive; other restrictions apply — see your Ford of Canada Dealer for details) (LIMITED production ends in November 2007)
_	_	_	_	0	KING RANCH® Package — Includes Castaño leather-trimmed
					captain's chairs with power, heated driver and front-passenger seats; memory driver seat; front flow-through console with Castaño leather-trimmed lid and floor shifter; Castaño leather-trimmed 60/40 split fold-up rear bench with folding armrest; 18" 7-spoke cast-aluminum wheels; unique KING RANCH logo wheel ornaments; colour-coordinated box top and tailgate mouldings, platform running boards and H-bar grille with chrome surround; power-folding sideview mirrors with security approach lamps; body-colour mirror caps, door handles and bezels; unique KING RANCH badges; unique KING RANCH floor mats; woodgrain-style trim; and more (SuperCrew only)
				0	Ford Harley-Davidson™ F-150 Package — Includes monochromatic Black exterior colour with unique bodyside graphic; 22" polished forged-aluminum wheels with painted accents and the Bar & Shield logo on centre caps; wheel lock kit; P275/45R22 all-season BSW V-rated tires; chrome, billet-style grille with body-colour surround; body-colour front and rear step bumper (monotone only); unique lower valance; unique side ground effects; Black/Dusted Copper leather-trimmed captain's chairs with the Bar & Shield logo; power driver seat; flow-through console and floor shifter with Black/Dusted Copper leather accents and "105™ Anniversary Harley-Davidson F-150" medallion; black interior with high-gloss accents and serialization badging; spun-metal instrument cluster; Black/Dusted Copper leather-wrapped steering wheel; blacked-out headlamps; smoked taillamps; Deluxe Mirror Package with body-colour caps; Overhead Rail Storage System; sport-tuned shock absorbers; front and rear wheel-lip mouldings; bodyside graphics with "Harley-Davidson" dimensional lettering (optional two-tone only); "105™ Anniversary Harley-Davidson F-150" tailgate and fender badges; rubber bed mat with chrome-steel cargo box tie-down hooks; chrome twin-tip exhaust; 3.73 limited-slip axle; unique ignition keys with Ford Harley-Davidson logo on key ends; unique power-adjustable pedals; unique embossed leather owner's guide portfolio; windshield outlined with the Bar & Shield logo graphics; and more (available as a SuperCrew with 4x2 or All-Wheel Drive [AWD]; requires 5.4L gas engine and 139-in. WB)

					XL
					STX
					XLT
					FX4
					LARIAT
					PACKAGES (continued)
_			0		FX4 Plus Package — Includes Electronic Automatic Temperature Control; steering wheel-mounted secondary audio and climate controls; power front-passenger seat; heated driver and right-front-passenger seats; memory driver seat; power-adjustable pedals with memory; Deluxe Mirror Package; body-colour H-bar grille and door handles; headlamps with Medium Platinum bezels (SuperCab and SuperCrew only)
_	_	_	_	0	LARIAT Chrome Package — Includes chrome billet-style grille;
					18" chrome-clad aluminum wheels; 5-in. chrome tubular step bars; chrome exhaust tip; chrome mirror caps; and chrome exterior handle straps (n/a on Ford Harley-Davidson™ F-150 Package or KING RANCH Package; n/a with two-tone paint; n/a with 20" wheels)
_	_	0	_	-	XTR Package - Includes chrome H-bar grille and surround; 18"
					chrome-clad aluminum wheels; 5-in. chrome tubular step bars; chrome exhaust tip; colour-coordinated leather-wrapped steering wheel (n/a on Regular Cab or Heavy-Duty Payload Package; late availability)
_	_	0	0	0	Rear-Seat DVD Entertainment System — Includes DVD player,
					8-in. flip-down LCD screen, rear-seat audio controls, handheld remote control, 2 wireless headphones and audio/video jacks for games or other electronic equipment (SuperCrew only; other restrictions apply)
-		0	0	•	Deluxe Mirror Package — Includes power, heated sideview mirrors with exterior mirror-mounted turn-signal indicators, and auto-dimming rearview and driver-side mirrors (n/a with KING RANCH Package)
_	0				STX Wheels & Stripes Package — Includes 18" silver-painted aluminum wheels with chrome centre caps; P265/60R18 all-season OWL tires (4x2); P275/65R18 all-terrain OWL tires (4x4); fog lamps; silver hood stripe; silver lower-body fade stripe; power windows, locks and sideview mirrors (requires SuperCab with Styleside box)
_	_	_	_	0	60 TH Anniversary Edition — Includes two-tone exterior paint;
					chrome H-bar grille with chrome surround; body-colour front bumper with accent-colour upper fascia and valance; accent-colour rear bumper with step pad; accent-colour wheel-lip mouldings; 20" machined-aluminum wheels with unique 60TH Anniversary centre caps; P275/55R20 all-terrain OWL tires; 5-in. chrome tubular step bars; chrome exhaust tip; unique 60TH Anniversary Edition pickup box decals; unique 60TH Anniversary Edition badging; colour-coordinated leather-wrapped steering wheel; sport cloth captain's chairs with driver-side power adjustment and driver and front-passenger manual lumbar; centre floor console with unique lid and 60TH Anniversary Edition appliqué; carpeted floor mats with 60TH Anniversary Edition logo; unique owner's portfolio (SuperCab or SuperCrew with 6.5-ft. or 8-ft. Styleside Box) (late availability)
D	_	_	_		4990-kg (11,000-lb.) Trailer Tow Capability — Includes argent front bumper, unique argent rear bumper and LT245/75R17E all-terrain BSW tires (Regular Cab 4x2 XL only; requires 5.4L V8 engine [non-FFV], Trailer Tow Package and Heavy-Duty Payload Package)
D	-	0	-		MidBox Prep Package — Requires Regular Cab 145-in. WB or SuperCab 163-in. WB with 5.5-ft. box and Oxford White monotone exterior paint (late availability)

PAYLOAD PACKAGES

REGULAR CAB 4x2 STYLESIDE								
WHEELBASE (IN.)	ENGINE 4.2L	MAX. PAYLOAD KG (LBS.) 852 (1880)	GVWR KG (LBS.) 2948 (6500)					
120	4.6L	884 (1950)	3016 (6650)					
	5.4L	811 (1790)	3016 (6650)					
144.5	4.2L	834 (1840)	3016 (6650)					
	4.6L	861 (1900)	3084 (6800)					
	5.4L	907 (2000)	3197 (7050)					
	5.4L	1356 (2990)	3719 (8200) ¹					
SUPERCAB 4x2 STY	LESIDE							
133	4.6L	757 (1670)	3016 (6650)					
	5.4L	807 (1780)	3152 (6950)					
144.5	4.6L	716 (1580)	3039 (6700)					
	5.4L	821 (1810)	3197 (7050)					
163	5.4L	1197 (2640)	3719 (8200)¹					
SUPERCREW FORD	HARLEY-DA	VIDSON™ F-150 4x2	STYLESIDE					
139	5.4L	471 (1040)	3016 (6650)					
SUPERCREW 4x2 S1	YLESIDE							
139	4.6L	762 (1680)	3084 (6800)					
	5.4L	798 (1760)	3197 (7050)					
150.5	4.6L	666 (1470)	3084 (6800)					
	5.4L	725 (1600)	3197 (7050)					
REGULAR CAB 4x4	STYLESIDE							
126	4.6L	816 (1800)	3084 (6800)					
	5.4L	771 (1700)	3107 (6850)					
144.5	4.6L	798 (1760)	3152 (6950)					
	5.4L	725 (1600)	3152 (6950)					
	5.4L	1220 (2690)	3719 (8200) ¹					
SUPERCAB 4x4 STY	LESIDE							
133	4.6L	739 (1630)	3129 (6900)					
	5.4L	757 (1670)	3243 (7150)					
144.5	4.6L	694 (1530)	3152 (6950)					
	5.4L	752 (1660)	3265 (7200)					
163	5.4L	1065 (2350)	3719 (8200) ¹					
SUPERCREW FORD	HARLEY-DA	VIDSON™ F-150 AWI	D STYLESIDE					
139	5.4L	444 (980)	3061 (6750)					
SUPERCREW 4x4 ST	YLESIDE							
139	4.6L	653 (1440)	3129 (6900)					
	5.4L	734 (1620)	3265 (7200)					
150.5	4.6L	576 (1270)	3265 (7200)					
	5.4L	657 (1450)	3265 (7200)					
Requires Heavy-Duty Payload	d Package.							

¹Requires Heavy-Duty Payload Package.

For Flareside:

GVWRs are the same as Styleside; however, payload should be decreased by 9 kg (20 lbs.).

NOTE: Max. Payload/GVWR figures are subject to change.

MAXIMUM PAYLOAD

REGULAR CAB STYLESIDE 4x2 - 1356 kg (2990 lbs.)1 REGULAR CAB FLARESIDE 4x2 - 875 kg (1930 lbs.) SUPERCAB STYLESIDE 4x2 - 1197 kg (2640 lbs.)1 SUPERCAB FLARESIDE 4x2 - 812 kg (1790 lbs.) SUPERCREW STYLESIDE 4x2 - 798 kg (1760 lbs.) SUPERCREW FLARESIDE 4x2 - 789 kg (1740 lbs.)

MAXIMUM TOWING

SUPERCREW 4x2 - 4309 kg (9500 lbs.) SUPERCREW 4x4 - 4173 kg (9200 lbs.) SUPERCAB 4x2 - 4309 kg (9500 lbs.)1 SUPERCAB 4x4 - 4218 kg (9300 lbs.)1 REGULAR CAB 4x2 - 4763 kg (10,500 lbs.)¹ REGULAR CAB 4x4 - 4309 kg (9500 lbs.)1

DIMENSIONS

	REGULAR CAB 4x2/4x4	SUPERCAB 4x2/4x4	SUPERCREW 4x2/4x4
INTERIOR	STYLESIDE	STYLESIDE	STYLESIDE
1st Row	1000 (10.0)	1000 (100)	
Head room mm (in.)	1039 (40.9)	1039 (40.9)	1019 (40.1)
Shoulder room mm (in.)	1689 (66.5)	1689 (66.5)	1671 (65.8)
Hip room mm (in.)	1661 (65.4)	1671 (65.8)	1621 (63.8)
Leg room mm (in.)	1049 (41.3)	1049 (41.3)	1049 (41.3)
2nd Row			
Head room mm (in.)	_	1006 (39.6)	1006 (39.6)
Shoulder room mm (in.)	_	1694 (66.7)	1671 (65.8)
Hip room mm (in.)	_	1689 (66.5)	1603 (63.1)
Leg room mm (in.)	_	831 (32.7)	991 (39.0)
EXTERIOR			
Overall height mm (in.)			
5.5-ft. box	_	1880 (74.0)	1867 (73.5)
		1943 (76.5)	1930 (76.0)
6.5-ft. box	1872 (73.7)	1867 (73.5)	1867 (73.5)
	1920 (75.6)	1920 (75.6)	1930 (76.0)
8-ft. box	1875 (73.8)	1864 (73.4)	_
Overall width	1920 (75.6)	1915 (75.4)	0004 (70.0)
(excl. mirrors) mm (in.)	2004 (78.9)	2004 (78.9)	2004 (78.9)
Overall length mm (in.)			
5.5-ft. box	_	5532 (217.8)	5685 (223.8)
6.5-ft. box	5364 (211.2)	5837 (229.8)	5989 (235.8)
8-ft. box	5837 (229.8)	6309 (248.4)	—
Overhang — Front mm (in.)	937 (36.9)	937 (36.9)	937 (36.9)
Wheelbase mm (in.)	007 (00.0)	007 (00.0)	007 (00.0)
5.5-ft. box	_	3366 (132.5)	3518 (138.5)
6.5-ft. box	3200 (126.0)	3670 (144.5)	3823 (150.5)
8-ft. box	3670 (144.5)	4140 (163.0)	_
Overhang – Rear mm (in.)	1229 (48.4)	1229 (48.4)	1229 (48.4)
Angle of approach (SWB)	19.5°/24.0°	20.5°/27.0°	19.5°/25.0°
Ramp breakover angle (SWB)	20.1°/22.0°	18.9°/21.1°	17.7°/21.2°
Angle of departure (SWB)	23.3°/26.0°	23.1°/25.4°	22.4°/25.2°
Ground clearance mm (in.)	211 (8.3)	211 (8.3)	208 (8.2)
(rear axle)	221 (8.7)	218 (8.6)	206 (8.1)
Loadfloor height mm (in.) (open tailgate to ground, empty)			
5.5-ft. box	_	838 (33.0) 892 (35.1)	823 (32.4) 884 (34.8)
6.5-ft. box	841 (33.1) 904 (35.6)	828 (32.6) 886 (34.9)	823 (32.4) 884 (34.8)
8-ft. box	851 (33.5) 912 (35.9)	851 (33.5) 899 (35.4)	_
Cargo box height with mouldings mm (in.)	566 (22.3)	566 (22.3)	566 (22.3)
Cab length mm (in.)	3172 (124.9)	3645 (143.5)	3792 (149.3)

CARGO AREA	5.5-ft. STYLESIDE BOX	6.5-ft. STYLESIDE BOX	6.5-ft. FLARESIDE BOX	8-ft. STYLESIDE BOX	
Volume litres (cu. ft.)	1572 (55.5)	1855 (65.5)	1674 (59.1)	2302 (81.3)	
Length at floor mm (in.)	1702 (67.0)	2002 (78.8)	2002 (78.8)	2474 (97.4)	
Width at wheelhouse mm (in.)	1270 (50.0)	1270 (50.0)	1270 (50.0)	1270 (50.0)	
Maximum width inside box mm (in.)	1656 (65.2)	1656 (65.2)	1506 (59.3)	1656 (65.2)	

CONVENTIONAL TOWING¹ — Maximum Loaded Trailer Weight Ratings KG (LBS.)

			REGULAR CAB 4x2		REGULAR CAB 4x4		:	SUPERCAE 4x2	3		SUPERCAE 4x4	3	SUPERCREW 4x2 4x4/AWD²			₩D²
ENGINE	AXLE RATIO	MAX. GCWR	126.0-in. WB	144.5-in. WB	126.0-in. WB	144.5-in. WB	132.5-in. WB	144.5-in. WB	163.0-in. WB	132.5-in. WB	144.5-in. WB	163.0-in. WB	138.5-in. WB	150.5-in. WB	138.5-in. WB	150.5-in. WB
4.2L SEFI V6 Manual	3.31	3266 (7200)	1089 (2400)	1043 (2300)	_	_	_	_	_	_	_	_	_	_	_	_
	3.55	3856 (8500)	1678 (3700)	1633 (3600)	_	_	_	_	_	_	_	_	_	_	_	_
4.2L SEFI V6 Automatic	3.55	4536 (10,000)	2359 (5200)	2313 (5100)	_	_	_	_	_	_	_	_	_	_	_	_
	3.73	4763 (10,500)	2585 (5700)	2540 (5600)	_	_	_	_	_	_	_	_	_	_	_	_
4.6L Triton® V8 Automatic	3.55	5216 (11,500)	2994 (6600)		2858 (6300)	_	2903 (6400)	_	_	2767 (6100)	_	_	_	_	_	_
		5307 (11,700)	_	3039 (6700)	_	2903 (6400)	_	2948 (6500)	_	_	2812 (6200)	_	2903 (6400)	2858 (6300)	_	_
	3.73	5443 (12,000)	3221 (7100)		3084 (6800)	_	3130 (6900)	_	_	2994 (6600)	_	_	_	_	_	_
		5534 (12,200)	_	3266 (7200)	_	3130 (6900)	_	3175 (7000)	_	_	3039 (6700)	_	3130 (6900)	3084 (6800)	2994 (6600)	2994 (6600)
5.4L 3-Valve Triton V8	3.55	5897 (13,000)	3629 (8000)		3493 (7700)	_	3493 (7700)	_	_	3357 (7400)	_	_	_	_	_	_
Automatic		6350 (14,000)	_	4037 (8900)	_	3901 (8600)	_	3946 (8700)	_	_	3810 (8400)	_	3901 (8600)	3856 (8500)	3765 (8300)	3719 (8200)
	3.73	6123 (13,500)	3856 (8500)		3719 (8200)	_	3719 (8200)	_	_	3583 (7900)	_	_	_	_	_	_
		4990 (11,000)	_		_	_	_	_	_	_	_	_	2404 (5300)	_	2313 (5100)	_
		6804 (15,000)	_	4445 (9800)	_	4309 (9500)	_	4309 (9500)	_	_	4264 (9400)	_	4309 (9500)	4309 (9500)	4218 (9300)	4173 (9200)
	4.10	6940 (15,300)	_	_	_	4309 ³ (9500)	_	_	4309 ³ (9500)	_	_	4218 ³ (9300)	_	_	_	_
		7167 (15,800)	_	4717 ³ (10,400)	_	_	_	_	_	_	_	_	_	_	_	_
		7439 (16,400)	_	4990 ⁴ (11,000)	_	_	_	_	_	_		_	_	_	_	_

¹Reduce GCWR/maximum trailer weight by 227 kg (500 lbs.) on models with optional 18" or 20" wheels. ²Ford Harley-Davidson[™] F-150 and LIMITED Packages only. ³Requires Heavy-Duty Payload Package. ⁴Requires 4990-kg (11,000-lb.) Trailer Tow Package. **Note**: Maximum loaded trailer weights shown. The combined weight of the towing vehicle (including hitch, passengers and cargo) and the loaded trailer must not exceed the Gross Combination Weight Rating (GCWR). **Note**: See RV and Trailer Towing Guide for requirements, restrictions and 5th-wheel towing.

See your Ford of Canada Dealer for more information.

ENGINES -

				ESTIN		L CONSUN L/100 km	_	ESTIM	ATED FUE	L CONSUN SS mpg	IPTION
		HORSEPOWER	TORQUE	4:	k2	4)	κ4	4	k2	4x4	
ENGINE	TRANSMISSION	(HP @ RPM)	(LBFT. @ RPM)	CITY	HWY.	CITY	HWY.	CITY	HWY.	CITY	HWY.
4.2L EFI V6	5-speed man. O/D	202 @ 4350	260 @ 3750	14.7	10.2	_	_	19.0	28.0	_	_
	4-speed auto. O/D	202 @ 4350	260 @ 3750	14.9	10.5	_	_	19.0	27.0	_	_
4.6L Triton V8	4-speed auto. O/D	248 @ 4750	294 @ 4000	15.5	10.7	16.4	11.8	18.0	26.0	17.0	24.0
5.4L 3-Valve Triton V8	4-speed auto. O/D	300 @ 5000	365 @ 3750	16.7	11.6	16.9	12.1	17.0	25.0	17.0	24.0

⁵Actual mileage may vary with driving habits. Based on Transport Canada approved test methods.

EXTERIOR COLOURS



Oxford White

Pueblo Gold Metallic



Bright Red

Redfire Metallic



Forest Green Metallic



Dark Blue Pearl Metallic



Silver Metallic



Dark Shadow Grey Metallic



Stone Green Metallic



Black



Mahogany Metallic¹

White Chocolate

Tri-Coat Metallic²

Ford uses clearcoat paint for beauty and protection. Colours shown are representative only. Not all colours are available on all models. See your Ford of Canada Dealer for actual paint/trim options. ¹KING RANCH only. ²LARIAT only.

INTERIOR COLOURS



Tan Vinyl



Medium Flint Vinyl



Tan Cloth



Medium Flint Cloth



Tan Premium Cloth



Medium Flint Premium Cloth



Medium Flint/Dark Flint Two-Tone Premium Cloth



Black/Red Sport Cloth



Black/Medium Flint Sport Cloth



Black Sport Cloth



Medium Flint Sport Leather



Tan Leather



Black Sport Leather

Black Leather



Black/Dusted Copper Leather



Castaño Leather

	TAN
	MEDIUM FLINT
	MEDIUM FLINT/DARK FLINT TWO-TONE
	BLACK
	XL
• •	Oxford White
•	Pueblo Gold Metallic
• •	Bright Red Redfire Metallic
• •	Forest Green Metallic
• •	Dark Blue Pearl Metallic
•	Silver Metallic Dark Shadow Grey Metallic
• •	Black
	STX
•	Oxford White
•	Bright Red Dark Blue Pearl Metallic
•	Silver Metallic
•	Dark Shadow Grey Metallic
	Black
	STX WHEELS & STRIPES PACKAGE
•	Bright Red Dark Blue Pearl Metallic
•	Dark Shadow Grey Metallic
•	Black
	XLT
	Oxford White Oxford White/Pueblo Gold Metallic
•	Pueblo Gold Metallic
• • •	Bright Red
•	Bright Red/Pueblo Gold Metallic Bright Red/Silver Metallic
• • •	Redfire Metallic
•	Redfire Metallic/Pueblo Gold Metallic
• • •	Forest Green Metallic Forest Green Metallic/Pueblo Gold Metallic
• •	Forest Green Metallic/Silver Metallic
• • •	Dark Blue Pearl Metallic
• •	Dark Blue Pearl Metallic/Silver Metallic Silver Metallic
• •	Dark Shadow Grey Metallic
• •	Dark Shadow Grey Metallic/Silver Metallic
• • •	Stone Green Metallic ³
	Stone Green Metallic ³ /Pueblo Gold Metallic Black
•	Black/Pueblo Gold Metallic
• •	Black/Silver Metallic
	FX2 SPORT PACKAGE
•	Oxford White
•	Bright Red Redfire Metallic
	Dark Shadow Grey Metallic
•	Black

	TAN
	BLACK
	BLACK/MEDIUM FLINT
	FX4
•	Oxford White
•	Oxford White/Dark Shadow Grey Metallic
)	Bright Red
	Bright Red/Dark Shadow Grey Metallic
)	
	Dark Blue Pearl Metallic/
	Dark Shadow Grey Metallic
)	
)	Silver Metallic/Dark Shadow Grey Metallic
•	Dark Shadow Grey Metallic
•	Black
•	Black/Dark Shadow Grey Metallic
	LARIAT
	Oxford White
	Oxford White/Pueblo Gold Metallic
	Bright Red/Pueblo Gold Metallic
	Redfire Metallic
	Redfire Metallic/Pueblo Gold Metallic
	Forest Green Metallic
	Forest Green Metallic/Pueblo Gold Metallic
	Dark Blue Pearl Metallic/Pueblo Gold Metal
	Stone Green Metallic ³
	Stone Green Metallic ³ /Pueblo Gold Metallic
	Black
	Black/Pueblo Gold Metallic
	White Chocolate Tri-Coat Metallic
	KING RANCH®
	Oxford White/Pueblo Gold Metallic
	Forest Green Metallic/Pueblo Gold Metallic
	Stone Green Metallic/Pueblo Gold Metallic
	Black/Pueblo Gold Metallic
	Mahogany Metallic ³ /Pueblo Gold Metallic
	FORD HARLEY-DAVIDSON™
	Black
	Black/Vintage Copper Metallic Two-Tone ³

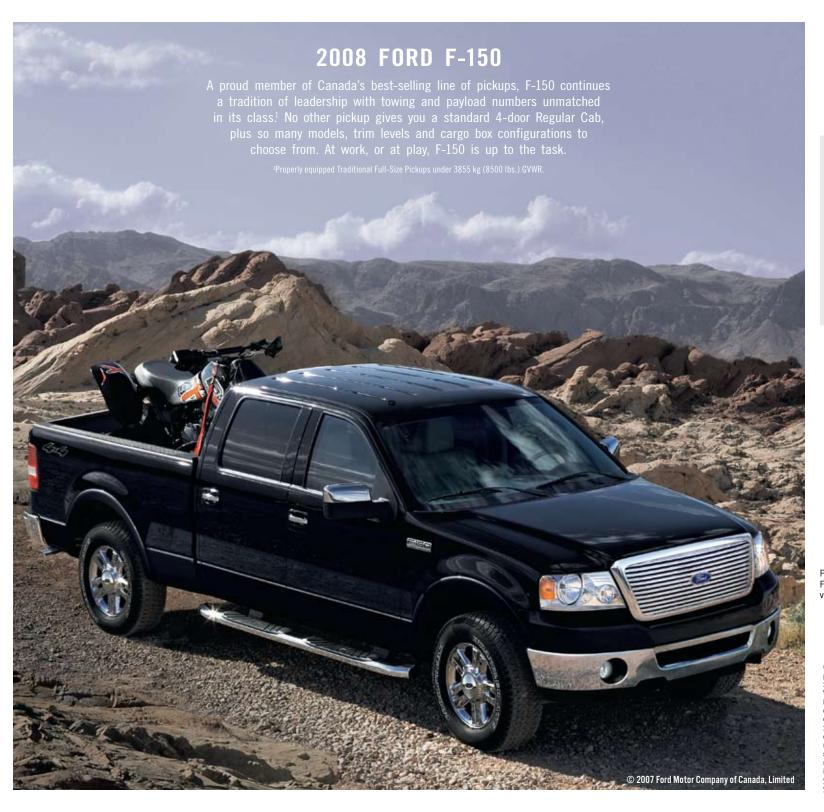
MEDIUM FLINT/BLACK

60 [™] F	NNIVEF	RSARY	EDITION
		_	_

White Chocolate Tri-Coat Metallic

 Dark Shadow Grey Metallic/Black Black/Dark Shadow Grey Metallic

³New for 2008.



For more information on Ford of Canada and Ford products, please visit our website:



Our commitment to you... Peace-of-Mind Protection

- Basic Coverage: 3 years/60,000 km
- Powertrain Warranty: 5 years/100,000 km
- Corrosion Warranty: 5 years/unlimited distance
- Roadside Assistance:
 5 years/100,000 km²

Certain conditions apply. For more information on these warranties and coverages, ask your local Ford of Canada Dealer or visit ford.ca.

2No additional cost.

For prompt, courteous answers to your questions:

Ford Customer Relationship Centre 1-800-565-3673 Ford Credit Customer Service Centre 1-877-636-7346

Please Note: The electronic version of the Ford of Canada vehicle brochure is a condensed version of the original printed version.

Competitive comparisons are based on 2007 and 2008 competitive models, publicly available information and Ford data at the time of release of the 2008 original printed version. Some features discussed may be optional. Vehicles shown may contain optional equipment. Features shown may be offered only in combination with other options or subject to additional ordering requirements or limitations. Dimensions shown may vary due to optional features and/or production variability. Following publication of the 2008 original printed brochure, certain changes in standard equipment, options and the like, or product delays may have occurred which would not be included in these pages. Your Ford of Canada Dealer is your best source for up-to-date information. Ford Motor Company of Canada, Limited, reserves the right to change product specifications at any time without incurring obligations. Colours may not be exactly as illustrated. Please see your sales consultant for specific colour and model availability. Please visit your local dealer or www.ford.ca for complete vehicle details.