THE NEW F-150 Patrick . BUILT Ford

# A Major Leap Forward

Introducing the new 2009 F-150.

Year after year, you and thousands of other Ford drivers tell us how you use your trucks and what you need. The new F-150 is engineered and built to meet those needs — and then some. That's what Built Ford Tough® is all about

From its best-in-class¹ capabilities to outstanding interior comfort, excellent ride and handling to the most advanced safety systems available on a full-size pickup, the new F-150 delivers at every turn. Beyond what you've come to expect from F-150, this new pickup offers an impressive array of technologies and features that work to make life easier. Towing the heaviest load feels more confident and secure. Loading, unloading and managing cargo is faster and more convenient. You can even call home or find your way with simple voice commands.

Read on and discover how F-150 continues to set the standards by which pickups are measured. More than ever, F-150 is the right truck for your work life and family life. The proof is in these pages — and behind the wheel.



# Now up to 9.6L/100 km (29 mpg) hwy.

The SFE (Superior Fuel Economy) Package combines the new 4.6L 3-valve V8, new

6-speed automatic transmission, a 3.15 rear axle, and more to achieve outstanding fuel economy in a full-size pickup: up to 9.6L/100 km² (29 mpg) hwy. and 14.3L/100 km (20 mpg) city. Plus, F-150 SFE boasts a payload of up to 1620 lbs./735 kg and can tow up to 7500 lbs./3402 kg.

<sup>1</sup>Class is Full-Size Pickups under 3855 kg (8500 lbs.) GVWR

<sup>2</sup>Fuel consumption ratings based on Transport Canada approved test methods. See Specifications section for complete fuel consumption information.

3320 hp and 390 lb.-ft. of torque with E85 fuel.

Vehicles throughout this catalogue may be shown with optional and aftermarket equipment.

Items listed may be optional and/or require additional equipment. See Specifications section for feature availability.

#### SAFEST F-150 YET

NEW ADVANCETRAC® WITH RSC® (ROLL STABILITY CONTROL™) AND TRAILER SWAY CONTROL, STANDARD

NEW SAFETY CAGE BUILT FROM HIGH-STRENGTH AND ULTRA-HIGH-STRENGTH STEEL

NEW 6-AIRBAG PROTECTION WITH SAFETY CANOPY\* SYSTEM SIDE-CURTAIN AIRBAGS AND FRONT-SEAT SIDE AIRBAGS, ALL STANDARD

### **HEAVIER PAYLOAD**

BEST-IN-CLASS' CAPABILITY: 3030 LBS./1374 KG
BEST-IN-CLASS CARGO BOX VOLUME

NEW CLASS-EXCLUSIVE BOX SIDE STEPS

NEW CLASS-EXCLUSIVE TAILGATE STEP
NEW STOWABLE BED EXTENDER

ONE-TOUCH FOLDING REAR SEAT IN SUPERCREW


FORD SYNC®

ADVANCED NAVIGATION RADIO

SIRIUS\* SATELLITE RADIO

# Stronger, More Efficient

F-150 is more capable, yet lighter than before.



# New All-V8 Lineup

#### THE 4.6L 2-VALVE V8 ENGINE

with 4-speed automatic kicks off the new engine lineup. It delivers a 22% boost in horsepower over last year's base powertrain, while maintaining nearly the same fuel economy. This 248-hp, 294-lb.-ft.-of-torque workhorse also increases base towing capability up to 2300 lbs. (1043 kg) over the base 2008 F-150.

#### THE NEW 4.6L 3-VALVE V8

with the new 6-speed automatic puts out 292 hp and 320 lb.-ft. of torque, and delivers up to 9.6L/100 km¹ (29 mpg). This new setup increases maximum towing by as much as 3100 lbs. (1406 kg) versus last year's mid-range engine/transmission.

1Requires SFE Package. Highway fuel consumption ratings based on Transport Canada approved test methods. See Specifications section for complete fuel consumption information.

#### A MORE POWERFUL 5.4L V8

with the new 6-speed automatic boasts 310 hp and can twist out 365 lb.-ft. of torque? This increases maximum towing capability up to 1800 lbs. (816 kg) over last year. With Flex Fuel (FFV) capability, it runs on E85 (85% ethanol/15% gasoline), straight gas or any blend in between.

<sup>2</sup>320 hp and 390 lb.-ft. of torque with E85 fuel.

Fully boxed construction and high-strength steel create a solid foundation. Computer-aided engineering and frame-gauge optimization pare down the weight. The results are best-in-class towing and hauling capacities, plus remarkable improvements in ride, interior room, quietness and safety.

Engineered for ultimate practicality, every new F-150 powertrain has the right balance of usable power, capability and fuel efficiency. With these powerful choices, you're sure to find the combination that fits your needs.

## Fuel Economy Improvements

Improved aerodynamics and weight reductions help the new F-150 cut through the air with less drag. This contributes to increased fuel efficiency and reduced wind noise.

New open-valve injection on 3-valve engines produces better fuel swirl for faster and more complete combustion. The result: More power, better fuel economy and lower emissions.

Software upgrades to the Powertrain Control Module reduce fuel burned during deceleration.

Reduced engine idle speeds use less fuel at stop lights.

## New 6-Speed Automatic

is standard on the 4.6L and 5.4L 3-valve V8s. Six speeds improve fuel efficiency and deliver seamless shifting. Heavy-duty clutch packs, a beefy hydraulic pump, and a forged output shaft handle high torque and towing demands with ease. And the new Tow/Haul Mode uses electronic shift control and engine braking to help you manage the heaviest loads.



# Safest F-150 Yet


# Setting a higher safety standard for pickups.

Every new F-150 features more advanced standard crash avoidance technology and passenger protection systems than any pickup in its class. Standard AdvanceTrac® with RSC® (Roll Stability Control™), the Safety Canopy® System with roll-fold sidecurtain airbags, and high-strength materials work together in this remarkably safe truck.

## Personal Safety System®

Enhancing protection for the driver and right-front passenger, this network of smart sensors controls the deployment of the dual-stage front airbags. The system measures the driver-seat position, whether the right-front-passenger seat is occupied, the weight range of the passenger, front safety belt use, and the severity of the crash. These details help the system deploy the front airbags in just the right way, at just the right time.





## New 6-Airbag Protection

The standard Safety Canopy System (above) offers protection in certain side-impact collisions and rollover events. Its advanced side-curtain airbags with roll-fold technology can slide the side curtain between the window glass and an occupant's head if they are leaning toward the glass. Newly designed front-seat side "K" bags (in yellow) help dissipate crash forces to help enhance protection of the chest and hip in certain side-impact events.

<sup>1</sup>Always wear your safety belt and secure children in the rear seat

<sup>2</sup>Remember that even advanced technology cannot overcome the laws of physics. It's always possible to lose control of a vehicle due to inappropriate driver input for the conditions. For more information on Ford vehicle stability systems, visit ford.ca.

## AdvanceTrac with RSC (Roll Stability Control)

Standard on every F-150, the system helps drivers maintain control of their vehicle during extreme steering manoeuvres by helping to keep the vehicle headed in the driver's intended direction, even when the vehicle nears or exceeds the limits of road traction. Unlike competitors' systems, this Ford-exclusive system uses a second gyroscopic roll-rate sensor to accurately measure the vehicle's roll motion. If a significant roll angle is detected, the system applies additional countermeasures to enhance roll resistance.<sup>2</sup> Trailer Sway Control builds on this system's capability when towing.

# Tow More, Tow Better

Confidence is standard on F-150.



Best-in-class towing involves more than brute strength. That's why we offer advanced, towing-specific technologies. F-150 is the first and only truck to combine class-leading towing capability in every cab style, Trailer Sway Control stabilization technology, and an optional integrated Trailer Brake Controller. A Rear View Camera and telescoping trailer tow mirrors are also available. They all add up to towing that feels effortless and more controlled than ever.



#### Rear View Camera

This amazing option includes a camera mounted in the tailgate, and a video display in the auto-dimming rearview mirror or the available advanced Navigation Radio screen (above). Whenever the vehicle is in reverse, the camera provides a wide-angle view behind the truck. The built-in distance guide on the video display makes the system ideal for backing up to almost anything.

### New Tow/Haul Mode

This is a standard feature of the 6-speed automatic transmission. When activated, an electronic control unit reduces gear hunting, keeping the engine in its optimum power range during cruising and hill climbing. On downhill grades, it uses engine braking to slow the truck and its load.

## Telescoping Trailer Tow Mirrors

These available mirrors telescope for towing, giving you a wide rear view, and conveniently fold out of the way when manoeuvring in tight spaces. They feature heated power glass, a manual convex mirror, turn-signal indicators and security approach lamps.



## New Trailer Brake Controller

This new, factory-integrated option uses braking input, vehicle speed, and information from the vehicle's Anti-lock Brake System (ABS) to balance the performance of the truck brakes and electric trailer brakes. Its clean installation fits perfectly in the instrument panel.

# Leading the Way

The most cargo capability in the class.

Whether you've got loads of lumber or pallets of pavers, you want to move them efficiently and easily. Either way, the new F-150 has you covered. Its payload capability is best in class, and its deep box lets you pack in lots of cargo. Of course, hauling gets even easier when loading and unloading is more convenient. So Ford offers the best access available in the class, with new optional steps on all 3 sides of the cargo box.









## Class-Exclusive Box Side Steps

Mounted on either side of the box, these new, optional steps can hold up to 500 lbs. (227 kg) each. Deploy or stow them with your foot — no hands required. Now reaching cargo in the front of the box is easy.



## New Stowable Bed Extender

This optional 53-cm- (21-in.-) tall barrier folds out, clamps together and secures to the tailgate with the bolt-action latch. Made of rugged fiberglass-filled polypropylene, it lets you haul with the tailgate down, or secure smaller loads with the tailgate up. It folds conveniently out of the way when not in use.







Shown at left with Ford Custom Accessories bed mat.

# **Comfortably Connected**

This versatile new interior can go very high-tech.





F-150 interior design, quality and comfort have become benchmarks. For 2009, an all-new interior expands on that tradition. New "Active Comfort" seats are contoured for comfortable support, even on the longest trips. Rear seatbacks are reclined for a more natural seating position. The cabin has been engineered to minimize wind, road and mechanical noise so effectively, we've created the quietest F-150 yet.

The 2nd row in the new F-150 SuperCrew puts more passenger room behind the front seats than any truck in the class — that's room you can use and enjoy.

Plus, available features make work easier and life more convenient. An advanced, voice-activated Navigation Radio integrates driving directions with high-quality audio. It's all displayed on an easy-to-use, 8-in. touch screen with bold, colourful graphics.

The Navigation Radio option (above right) takes your voice instructions and replies with turn-by-turn directions to get you where you want to go. Includes an in-dash screen, single-CD/DVD player with MP3, DVD-audio and DVD-video capabilities, a nearly 10-GB music jukebox and SIRIUS Satellite Radio.

Sirius Satellite Radio is standard on most models. It delivers up to 120 channels of digital programming, including sports, news, personalities and 100% commercial-free music. It even includes 6 months of prepaid service. See your Ford of Canada Dealer or contact SIRIUS at 1-888-539-7474 for more information.



Ford SYNC, powered by Microsoft, lets you control most Bluetooth—enabled mobile phones and portable digital media players with simple voice commands. It's versatile, affordable and optional exclusively on select Ford vehicles.

'Driving while distracted can result in loss of vehicle control. Only use mobile phones and other devices, even with voice commands, when it is safe to do so. Microsoft is a registered trademark of Microsoft Corporation. The Bluetooth word mark is a projectored trademark of more distributions of SIGIO.



## New Flat Loadfloor

F-150 SuperCrew (left) has over 150 mm (6 in.) of additional room behind the front seats. Flip up the one-touch rear seat for a fully flat loadfloor and 1631 litres (57.6 cu. ft.) of cargo space.

# Country, City & More

Welcome to the widest choice of pickups in Canada.

The advancements that make this new F-150 the best are all right here. The standard 4.6L 2-valve V8, strongest frame, and the enhanced braking and suspension systems are ready for serious work. Properly equipped, it can carry up to 3030 lbs. (1374 kg)¹ or tow up to 11,300 lbs. (5126 kg).¹ The all-new interior and a smooth, quiet ride also come standard. They're as much a part of F-150 as its legendary durability.

<sup>1</sup>Requires Heavy-Duty Payload Package and 5.4L 3-valve V8.



## New Easy Fuel<sup>™</sup> Capless Fuel Filler

is standard on F-150. It eliminates the fuel cap, so you don't have to remove it or remember to replace it, and it creates a positive seal for the fuel port. Just open the fuel door, gas up, close the door and go. How easy is that?





STX has F-150 capability plus unique features inside and out. A monochromatic exterior and 17-in. machined-aluminum wheels define its look. Cloth seats provide cruising comfort, and the standard audio system with auxiliary input lets you listen to your own playlists from any compatible audio player. Other options include: fog lamps, step bars, and 18-in. machined-aluminum wheels.

# Whatever Life Brings

It's the right tool for the job.



XLT is everyday versatility and hardworking value. It's available with every powertrain combination, cab style and box size. If hauling and towing are priorities, the available 310-hp 5.4L 3-valve V8, Heavy-Duty Payload Package and Max. Trailer Tow Package can equip XLT to handle best-in-class loads. Standard 17-in. painted machined-aluminum wheels, chrome grille and chrome bumpers ensure you'll arrive in style, no matter the task.

XTR Package. Choose this option to add a handsome group of features to your XLT. It kicks off with 18-in. chrome-clad aluminum wheels, then adds fog lamps, SecuriCode™ keyless-entry keypad, heated sideview mirrors, chrome front tow hooks (4x4 only), 5-in. chrome tubular running boards, and a chrome exhaust tip. A colour-coordinated leather-wrapped steering wheel is the finishing touch. 18-in. LT tires are available¹ to give you extra-strength hauling and off-highway capabilities. For even more visual punch, choose the available 20-in. chrome-clad aluminum wheels.

Late availability on 4x2.

## Room, Comfort, Convenience

There's even more to like on the inside. Standard remote keyless entry, power mirrors, windows and locks, plus premium cloth seating make it very comfortable for work and play alike. Cruise control and driver manual lumbar help on long trips. And there are options like a 6-disc in-dash CD changer and Ford SYNC.\* Yet for all its good looks and comforts, this is one durable interior — ready to handle whatever you (or your crew) can dish out.



# Get Into It

And let this powerful new F-150 get you out there.



**FX4** Get out into mud bogs, rocky terrain, and forest two-tracks with FX4 — the off-road athlete of the F-150 line. It's got the power, equipment and aggressive off-road style to take you way, way out of town.

Standard gear includes a 5.4L 3-valve V8; off-road-tuned shocks; skid plates that protect the front crossmember, transfer case and fuel tank; 18-in. all-terrain tires and more. You can even choose optional 17-in. machined-aluminum wheels wrapped in special all-terrain tires that feature a high profile and rugged tread for improved off-road capability.

Available in SuperCab and SuperCrew, FX4 also features a level of interior refinement that feels like home, wherever you roam.



## New Electronic Locking Rear Differential

Unlike a limited-slip unit, this rugged dog-clutch gearset locks the rear axles together to minimize rear-wheel spin and to ensure maximum power is delivered to the rear wheels!

See F-150 Owner's Guide for complete operating instructions before use

## FX4 Luxury Package (right)

This optional group of features blends added refinement with FX4's off-road credentials. It includes Ford SYNC.\* FX4 sport leather-trimmed front captain's chairs with flow-through console, heated front seats, 10-way power front captain's chairs, memory driver seat, and more.



# Capability, Luxury


And no compromises.

LARIAT Under the skin, Built Ford Tough® equips it to tow and haul as you'd expect. Inside, an impressive list of standard features makes it as comfortable for work as it is after hours. When you're ready for tough and luxury, climb into the truck that supplies plenty of both.



### SONY® Premium Audio

Optional on select models, its 700 watts of power deliver outstanding sound. A 6-disc in-dash CD changer with MP3 capability and the auxiliary audio input jack let you choose your music source. The 10-speaker system delivers pure digital clarity and features a subwoofer for deep, rich bass.



From the comfort of leather-trimmed seats to Ford SYNC,\* the list of standard features goes on and on. Find your perfect driving position in the 10-way power driver seat, then lock it in with the memory function. Set your personal comfort zone with Dual-zone Electronic Automatic Temperature Control. For even more year-round comfort, the standard front captain's chairs, which are heated and cooled, feature a flow-through centre console with floor shifter. Now you're living - LARIAT style.

# The Ultimate F-150s

Sophistication and wide-open spaces.



PLATINUM F-150 capability and exceptional luxury set this F-150 apart. From its intricate satin-finish grille and 20-in. polished forged-aluminum wheels, to its unique leather-trimmed interior with contrasting stitched inserts, a cool, calm and collected style complements the way this F-150 goes about its business. Get the job done and — while you're at it — really enjoy the ride.



# KING RANCH Born

under the Western sky, this F-150 proudly wears the famed "Running **W**" brand. From its Chaparral leather-trimmed seats to its unique two-tone exterior, this F-150 is crafted to remarkable standards. But can a truck this fine be counted on to get the job done? You better believe it.



# Accessories

All-weather floor mats

Ambient lighting

Ashcup/coin holder/Smoker's Pack

Bed divider

Bed extender

Bed rug

Bed side storage

Bedliner

Box side steps

Bug deflector

Cable Lock

Cargo Management System Base Rail

Cargo Management System Cleat

Cargo Management System Cross Bars

Cargo Management System Front Load Bars

Cargo Management System Sliding Bed Divider

Cargo Management System Storage Bins

Chrome step bars

Electrochromic mirrors

Ford SYNC®

Interior cargo organizer

Keyless entry keypad

Locking fuel plug

Manual sliding rear window

Moonroof deflector

Premium carpeted floor mats

Remote start systems

Retractable bed hooks

Running boards

Side window deflectors

Soft folding tonneau cover<sup>1</sup>

Splash guards

Tailgate liner

Trailer hitch balls/draw bars

Trailer tow mirrors

<sup>1</sup>Ford Licensed Accessories.





Ford of Canada warrants that its authorized Dealers will repair or replace any Genuine Ford Accessory that is properly installed by the authorized Dealer that sold the accessory and found to be defective in factory-supplied materials or workmanship. The accessory will be warranted for whichever provides you the greatest benefit: 12 months/20,000 km (whichever occurs first), or the remainder of your 36-month/60,000-km (whichever occurs first) Basic Coverage in the New Vehicle Limited Warranty. Contact your local Ford of Canada Dealer for details.

Ford Licensed Accessories (FLA) are warranted by the accessory manufacturer's limited warranty. The warranty coverage will vary by accessory manufacturer. Contact your local Ford of Canada Dealer for details regarding the accessory manufacturer's limited warranty and/or for a copy of the FLA product limited warranty offered by the accessory manufacturer.

Ford ESP PremiumCare Plan. Depending on the Ford ESP Plan you select, some Dealer-installed Genuine Ford Accessories can be coverred up to 7 years or 150.000 km. See your Ford of Canada Dealer for details.







Soft folding tonneau cover¹



Box side steps



Bug deflector

Trailer tow mirrors



Interior cargo organizer



Keyless entry keypad



Retractable bed hooks



Splash guards



Bed extender

# **Model-Specific Features**

Each series includes the standard equipment of the previous series, except where additions/exceptions are noted.

#### XL

Sterling Silver-painted front and rear step bumpers • Black bar-style grille with Black grille surround • Black moulded-in-colour front bumper upper fascia • Black manual sideview mirrors • 17-in. Silver-painted styled-steel wheels • Solar-tinted glass with fixed rear window • Air conditioning • AM/FM stereo with clock • Visors with driver-side strap and passenger-side mirror • Urethane steering wheel • Manual windows with fixed 2nd-row on SuperCab • Tachometer • Black vinyl floor covering • Cloth 40/20/40 split front seat • Tire Pressure Monitoring System (excludes spare) • Display centre • Rear cloth 60/40 split flip-up seat (SuperCab) • Electronic Shift-on-the-Fly (ESOF)



#### STX

Body-colour front and rear step bumpers, grille surround and front bumper upper fascia • 17-in. machined-aluminum wheels • AM/FM stereo/single-CD player • Auxiliary audio input jack • SIRIUS Satellite Radio with 6-month prepaid subscription • Cloth 40/20/40 split front seat with driver manual lumbar • Front-seat centre armrest with storage bin and cupholders • Rear cloth 60/40 split flip-up seat (SuperCab) • Rear cupholders (SuperCab)



#### XLT

Chrome front and rear step bumpers • Chrome bar-style grille with chrome surround • Remote keyless-entry system • Power sideview mirrors • 17-in. painted machined-aluminum wheels • Autolamp • Power accessory delay • Colour-coordinated carpet and floor mats • Cruise control • Colour-coordinated steering wheel • Visors with covered mirrors • Power windows, including 2nd-row on SuperCab and SuperCrew • Fixed rear window with privacy glass • Power door locks • Outside temperature and compass display • Premium cloth 40/20/40 split front seat • Premium cloth rear 60/40 split flip-up seat (SuperCab or SuperCrew) • Rear cupholders (SuperCab and SuperCrew) • Fade-to-off interior lighting



#### FX4

Colour-coordinated front and rear step bumpers • Black bar-style grille with body-colour surround • Sterling Grey wheel-lip mouldings • Fog lamps • SecuriCode™ keyless-entry keypad • 18-in. machined cast-aluminum wheels • Electronic-locking rear axle • Off-road tuned shocks • Skid plates — 2 steel (front crossmember and transfer case), 1 composite (fuel tank) • Black leather-wrapped steering wheel • Black rubber off-road floor mats • Sport cloth 40/20/40 split front seat with driver and right-front-passenger manual lumbar • 6-way power driver seat • Reverse Sensing System • Trailer Tow Package • Rear-window defroster



#### LARIAT

Chrome front/rear step bumpers and colour-coordinated wheel-lip mouldings (with monotone paint) • Pueblo Gold front/rear step bumpers and wheel-lip mouldings (with two-tone paint) • Chrome 2-bar grille insert with Silver-painted mesh insert • Power, heated sideview mirrors with turn-signal indicators and auto-dimming driver-side feature • 18-in. bright-aluminum wheels • Heavy-duty shock absorbers • Illuminated, covered visor vanity mirrors • Dual-zone Electronic Automatic Temperature Control • AM/FM stereo/6-disc in-dash CD changer with MP3 capability and speed-compensated volume control • Ford SYNC® • Colour-coordinated carpeted floor mats • Message centre • Colour-coordinated, leather-wrapped steering wheel with secondary audio and climate controls • Leather-trimmed, 10-way power, heated and cooled front captain's chairs with driver-side memory • Front flow-through console and floor shifter • Auto-dimming rearview mirror • Universal Garage Door Opener • Power-adjustable pedals with memory



### KING RANCH Package

2-bar grille with chrome surround and colour-coordinated mesh insert • Two-tone paint with Pueblo Gold lower accent colour; Pueblo Gold front/rear bumpers and wheel-lip mouldings • Power-folding, heated, chrome-capped sideview mirrors with memory, integrated turn-signal indicators, security approach lamps and auto-dimming driver-side feature • 18-in. 7-spoke aluminum wheels with KING RANCH® logo wheel ornaments • Colour-coordinated box side-rail and tailgate mouldings, and platform running boards • Chaparral leather-wrapped steering wheel • Woodgrain-style trim • Chaparral leather-trimmed, 10-way power, heated and cooled front captain's chairs • Front flow-through console with Chaparral leather-trimmed lid and floor shifter • Chaparral leather-trimmed 60/40 split fold-up rear bench with folding armrest • Unique KING RANCH® badges and floor mats • Reverse Sensing System • Rear View Camera



### **PLATINUM Package**

Satin-finish grille surround with chrome mesh insert • Body-colour front/rear bumpers and wheel-lip mouldings • Chrome front tow hooks (4x4) • PLATINUM badges • Chrome door handles • Power-deployable running boards • Power-folding, heated, chrome-capped sideview mirrors with memory, integrated turn-signal indicators, security approach lamps and auto-dimming driver-side feature • 20-in. polished forged-aluminum wheels • Bright bodyside accent mouldings • High-gloss Black B-pillar appliqué • Chrome exhaust tip • Satin-finish tailgate appliqué • Unique leather-wrapped steering wheel with power tilt column and memory • Unique brushed-aluminum appliqué on centre panel and console • SONY® AM/FM stereo/6-disc in-dash CD changer with MP3 capability and speed-compensated volume control • Sun visors with covered illuminated mirrors and Universal Garage Door Opener • Unique leather-trimmed, 10-way power, heated and cooled front captain's chairs • Front flow-through console with unique leather-trimmed lid and floor shifter • Unique leather-trimmed 60/40 split one-touch fold-up rear bench with folding armrest • Unique scuff plates and instrument cluster face • Power-sliding rear window • Rain-sensing windshield wipers • Reverse Sensing System • Rear View Camera • Power moonroof



# Standard Equipment

#### Mechanical

1 Toomanious
Daytime running lamps
Electronic Brakeforce Distribution (EBD)
Fail-safe engine cooling system
Gas-pressurized shock absorbers
Hood-open assist mechanisms
Lightweight aluminum hood
Maintenance-free 72-amp-hr battery with battery saver
Power 4-wheel vented-disc brakes with Anti-lock Brake System (ABS)
Power rack-and-pinion steering

Spare tire with underframe winch and lock

Stabilizer bar — Front

Stainless steel exhaust system (major components)

Suspension — Front: long-spindle, double-wishbone coil-over-shock; rear; leaf

Tire Pressure Monitoring System (excludes spare)

Trailer tow — 4-pin connector

Electronic Shift-On-the-Fly (ESOF) transfer case (4x4 only)

## Safety/Security

Personal Safety System® for driver and right-front passenger — Includes dual-stage front airbags, safety belt pretensioners, safety belt energy-management retractors, safety belt usage sensors, driver-seat position sensor, crash severity sensor, restraint control module and Front-Passenger Sensing System<sup>2</sup>

AdvanceTrac® with RSC® (Roll Stability Control™)

Safety Canopy® System with side-curtain airbags¹ for all rows, and rollover sensor Safety belts, front — 3-point, outboard-front-passenger (Regular Cab includes 3-point centre front passenger; SuperCab and SuperCrew include 2-point centre front passenger) Safety belts, rear — 3-point, all rear seat positions

Front-seat side airbags1

Belt-Minder® safety belt reminder — Driver and right-front passenger

Alert chimes — Headlamps-on, key-in-ignition and safety belt

Brake/shift interlock

Fuel pump inertia shutoff switch

LATCH — Lower anchors and tether anchors for child-safety seats

SecuriLock® passive anti-theft engine immobilizer system

Side-intrusion door beams

#### Interior

Air conditioning — Manual

Assist/grab handles — Right-front passenger (rear outboard on SuperCrew)

Cupholders — Front; 2 on instrument panel and 1 in each front-door map pocket

Cupholders — Rear doors (SuperCab and SuperCrew)

Display centre

Front dome or map lights

Gauges — Fuel, voltmeter, oil pressure, engine coolant temperature, speedometer and odometer

Glove compartment

Horn - Dual-note

Power points — Front (all models) and rear (in SuperCab and SuperCrew models)

Tilt steering wheel

#### Exterior

Cargo box lamp — Integrated into centre high-mounted stop lamp

Cargo box tie-downs — 4

Easy Fuel<sup>™</sup> capless fuel-filler system

Headlamps — Aerodynamic clear-lens dual-beam halogen

Stake-bed pockets (n/a with Flareside or 5.5-ft. box)

Tailgate - Removable with key lock and Tailgate Assist™

Tow hooks -2 in front (4x4 only)

Windshield wipers — Intermittent

<sup>1</sup>Always wear your safety belt, and in SuperCab and SuperCrew models, always secure children in the rear seat. <sup>2</sup>Right-front-passenger seat only.

# **Features & Options**

					XL
					STX
					XLT
					FX4
					LARIAT
					Mechanical
0	_	lacktriangle	_	_	4.6L EFI 2-valve V8 with 4-speed automatic O/D
•	•	0	_	_	4.6L EFI 3-valve V8 with 6-speed automatic O/D with Tow/ Haul Mode (not available with 4x2 Regular Cab 126-in. WB)
0	_	0			5.4L EFI SOHC 3-valve FFV V8 with 6-speed electronic automatic O/D with Tow/Haul Mode (not available with 4x2 Regular Cab 126-in. WB)
0	0	0	_	•	Axle — Limited-slip rear
	_	_		_	Axle — 3.73 electronic-locking rear
	_	_	0	_	17-in. machined-aluminum wheels
•	_	0	_	_	17-in. 7-lug Silver-painted steel wheels (requires Heavy-Duty Payload Package; Regular Cab and SuperCab only)
_	0	_	•	_	18-in. machined-aluminum wheels
	_	0	_	•	18-in. chrome-clad aluminum wheels (included with XTR and LARIAT Chrome Packages)
	_	_	_	•	18-in. 7-spoke aluminum wheels with KING RANCH-painted accents
_	_	0	_	•	20-in. chrome-clad aluminum wheels (requires XTR or LARIAT Chrome Package and 5.4L V8)
_	_	_	0	0	20-in. 6-spoke machined-aluminum wheels; include sport-tuned shocks (not available with Regular Cab 126-in. WB or SuperCab 133-in. WB)
_	_	-	_	•	20-in. polished forged-aluminum wheels (included with PLATINUM Package)
_	_	-	_	0	20-in. premium painted-aluminum wheels (requires KING RANCH Package)
•	_	•	_	_	P235/70R17 all-season BSW tires (5) — 4x2 (Regular Cab and SuperCab only)
•	_	•	_	_	P235/75R17 all-terrain BSW tires (5) — 4x4 (Regular Cab and SuperCab only)
0	•	•	_	_	P255/65R17 all-season OWL tires (4) — 4x2
0	•	0	_	-	P255/70R17 all-terrain OWL tires (4) — 4x4 (optional on XL and XLT Regular Cab and SuperCab; standard on SuperCrew)
D	_	•	_	_	LT245/75R17E all-terrain BSW tires (5) — 4x2/4x4 (requires Heavy-Duty Payload Package; Regular Cab and SuperCab only)
0	_	0	_	_	LT245/70R17 all-terrain BSW tires (5) — 4x4 (optional on XL and XLT 4x4 without Heavy-Duty Payload Package: not available on Regular Cab 126-in. WB)
	_	_	0		LT275/70R17C all-terrain OWL tires (4) — 4x4
	0	•	_	•	P265/60R18 all-season OWL tires (5) $-4x2$ (included with XTR Package)
_	0	•	•	•	P275/65R18 all-terrain OWL tires (4) $-$ 4x4 (included with XTR Package)
	-	0	0	0	LT275/65R18 all-terrain OWL tires (4) $-$ 4x4 (XLT requires XTR Package)
-	_	0	_	0	P275/55R20 all-season OWL tires (4) $-$ 4x2 (SuperCab and SuperCrew; XLT requires XTR Package and 5.4L V8)

					XL
					STX
					XLT
					FX4
					LARIAT
					Mechanical continued
_	_	0	0	0	P275/55R20 all-terrain OWL tires (4) — 4x4 (SuperCab and
					SuperCrew; XLT requires XTR Package and 5.4L V8)
•	_	•	•	0	Fuel tank — 98-litre capacity
0	•	•	•	•	Fuel tank — 136-litre capacity
					4x4-Only Features
0	_	0	•	0	Skid plates — Steel plates for front crossmember and transfer case; composite plate for fuel tank
					Seating
0	_	_	_	_	Front vinyl 40/20/40 split (optional with XL Décor Group)
-	0	-	-	_	Front cloth captain's chairs with centre console and manual driver lumbar (SuperCab only)
_	_	0	_	_	Front premium cloth captain's chairs with centre console and manual driver lumbar (SuperCab and SuperCrew only)
_	_	_	0	_	Front sport cloth captain's chairs with full console, including rear air vents, manual driver and front-passenger lumbar, and floor shifter
_	_	_	_	0	Front leather-trimmed 40/20/40 split with driver memory, and 10-way power, heated driver and passenger seats, including power driver and front-passenger lumbar
•	•	•	•	_	Rear cloth 60/40 split flip-up seat (SuperCab; one-touch flip-up on SuperCrew)
0	_	-	_	-	Rear vinyl 60/40 split flip-up seat (SuperCab and SuperCrew only)
_	_	0	•	•	Rear premium vinyl 60/40 split flip-up seat (SuperCab and FX4 SuperCrew only)
_	_	_	_	•	Rear leather-trimmed 60/40 split one-touch flip-up seat with folding armrest (SuperCrew only)
					Interior
0	•	•	•	_	AM/FM stereo/single-CD player with MP3 capability, auxiliary
					audio input jack, speed-compensated volume control, and
	0	0	0	•	information display with compass and clock  AM/FM stereo/6-disc in-dash CD changer with MP3
_		0			capability, auxiliary audio input jack, speed-compensated volume control, and information display with compass
_	_	0	0	0	SONY* AM/FM stereo/6-disc in-dash CD changer with MP3 capability, auxiliary audio input jack, speed-compensated volume control, and information display with compass (requires Power Equipment Group; included with PLATINUM Package)
C+		ard	<b>O</b> So	O	Navigation Radio with 8-in. in-dash screen and SONY single-DVD/CD player with MP3 capability, DVD-audio, DVD-video capability, internal hard disk drive for map and POI storage, and 10-GB music jukebox; includes subwoofer, speed-compensated volume control, steering wheel-mounted audio and Navigation System controls, and auto-dimming rearview mirror with microphone (FX4 requires FX4 Luxury Package)  Availability Optional — Not Available

"SIRIUS," the SIRIUS dog logo, channel names and logos are trademarks of SIRIUS Satellite Radio Inc. SONY is a registered trademark of SONY Corporation.

# **Features & Options**

					XL
					STX
					XLT
					FX4
					LARIAT
					Interior
0	0	0	0	•	Ford SYNC* — Includes steering wheel-mounted audio/SYNC controls and auto-dimming rearview mirror with microphone (requires cruise control and audio system with CD)
•	•	0	_	_	Black vinyl floor covering (Regular Cab and SuperCab)
0	0	•	_	•	Carpet — Colour-coordinated with carpeted front and rear floor mats
-	_	_	•	_	Carpet — Colour-coordinated with black rubber off-road front and rear floor mats
0	0	0	_		Floor mat — Full-coverage rubber (XL and STX require carpet
0	0	•	•	•	Cruise control — Steering wheel-mounted
_	_	•	•		Front map lights (SuperCab and SuperCrew only)
_	_	•	•	•	Rear dome lights (SuperCab and SuperCrew only)
_	_	0	•	•	Overhead console with 2 storage bins and map lights
	0	0	0	•	Power-adjustable pedals (includes memory on LARIAT)
-	_	0	0	0	Power moonroof — Includes one-touch-open/-close and overhead console with single storage bin (SuperCab and SuperCrew only)
_	_	•	•		Power point — Rear (SuperCab and SuperCrew only)
0	0	•	_	-	Rear window — Manual sliding with privacy glass (not available with defroster)
_	_	0	•		Rear window — Fixed with privacy glass and defroster
_	_	0	0	0	Rear window — Power sliding with privacy glass (not available with defroster; requires power driver seat on XLT SuperCab and SuperCrew)
_	•	•	•		Steering wheel-mounted audio controls
					Exterior
0	_	0	_	_	8-ft. box — Styleside (Regular Cab) 145-in. WB
•	_	•	_	-	8-ft. box — Styleside (SuperCab with Heavy-Duty Payload Package) 163-in. WB
0	_	0	_	_	6.5-ft. box — Styleside (Regular Cab) 126-in. WB
0	0	0	0	0	6.5-ft. box — Styleside (SuperCab) 145-in. WB
_	_	0	0	0	6.5-ft. box — Styleside (SuperCrew) 157-in. WB
_	0	0	0	_	6.5-ft. box — Flareside (SuperCab) 145-in. WB
_	_	0	0	_	6.5-ft. box — Flareside (SuperCrew) 157-in. WB
_	0	0	0	0	5.5-ft. box — Styleside (SuperCab) 163-in. WB
_	_	0	0	0	5.5-ft. box — Styleside (SuperCrew) 145-in. WB
0	0	0	0	0	Box Side Steps (6.5-ft. or 8-ft. box)
0	0	0	0	0	Cargo Management System — Includes 2 dual-channel tracks and 4 tie-down cleats (6.5-ft. Styleside)
0	0	•	•	•	Fog lamps (XL requires XL Décor Group; standard with XTR Package)
0	0	0	0	0	Integrated Trailer Brake Controller (requires Trailer Tow or Max. Trailer Tow Package; XLT requires fog lamps; XL requires fog lamps and XL Décor Group)
-	_	0	0	•	Rear View Camera — Includes reverse camera mounted in tailgate (not available with Flareside box; included with KING RANCH and PLATINUM Packages)
_	_	0	•	•	Reverse Sensing System (requires Trailer Tow or Max. Trailer Tow Package)

					XL
					STX
					XLT
					FX4
					LARIAT
					Exterior
_	_	•	_	_	Exterior continued  Running boards — Black platform (XLT SuperCab and SuperCrew only)
_	_	0	_	_	Running boards — 4-in. polished stainless steel tubular (Regular Cab only)
_	0	0	0	0	Running boards — 5-in. chrome tubular step bars (SuperCab and SuperCrew only)
_	_	0	•		SecuriCode™ keyless-entry keypad — Driver door-mounted
0	_	_	_	_	Sideview mirrors — Manual glass/telescoping trailer tow (requires Trailer Tow or Max. Trailer Tow Package; XL Regular Cab and SuperCab only)
_	_	•		_	Sideview mirrors — Manual glass/telescoping trailer tow (requires Trailer Tow or Max. Trailer Tow Package; XL Regular Cab and SuperCab only)
_	_	_	•	•	Sideview mirrors — Body-colour, power, heated with memory, turn-signal indicators and auto-dimming driver-side feature (included with FX4 Luxury Package)
_	_	0	0	_	Sideview mirrors — Power glass/manual telescoping trailer tow with heat, turn-signal indicators and security approach lamps (requires Trailer Tow or Max. Trailer Tow Package)
_	_	_	0	0	Sideview mirrors — Body-colour, power glass/manual telescoping trailer tow with heat, turn-signal indicators, security approach lamps and memory (FX4 requires FX4 Luxury Package; LARIAT requires KING RANCH or PLATINUM Package)
_	_	_	_	0	Sideview mirrors — Chrome, power glass/manual telescoping trailer tow with heat, turn-signal indicators, security approach lamps and memory (requires LARIAT Chrome, KING RANCH or PLATINUM Package)
0	0	0	0	0	Stowable bed extender (not available with Flareside)
0	0	0	0	0	Tailgate Step (not available with Flareside)
_	_	0	0	•	Two-tone paint — Standard on FX4 Flareside (included with KING RANCH Package)
_	_		•	_	Packages  FX4 Luxury Package — Includes Dual-zone Electronic  Automatic Temperature Control; steering wheel with secondary audio and climate controls; FX4 sport leather-trimmed 10-way power front captain's chairs; front flow-through console and floor shifter; heated front seats; memory driver seat; power-adjustable pedals with memory, heated sideview mirrors with memory and body-colour caps; body-colour door handles with keyless-entry keypad; auto-dimming rearview mirror with microphone and SYNC (SuperCab and SuperCrew only)
•	_	0	_	_	Heavy-Duty Payload Package — Increases GVWR to 3719 kg (8200 lbs.) for improved payload and towing; LT245/75R17E all-terrain BSW tires; 17-in. 7-lug steel wheels; heavy-duty shock absorbers and frame; upgraded springs, radiator; auxiliary transmission cooler; rear axle with 9.75-in. gear set and 3.73 gear ratio (Regular Cab and SuperCab with 5.4L V8 only)
_	_	_	_	0	LARIAT Chrome Package — Includes 18-in. chrome-clad aluminum wheels; 5-in. chrome tubular step bars; chrome exhaust tip; chrome front tow hooks (4x4); chrome-capped, power, heated sideview mirrors with turn-signal indicators and auto-dimming driver-side feature

					XL
					STX
					XLT
					FX4
					LARIAT
					EAMAI
					Packages continued
•	_	0	•	0	Max. Trailer Tow Package (required for towing over 2268 kg [5000 lbs.]) — Includes Trailer Brake Controller; Class IV trailer hitch receiver; 7-pin wiring harness; upgraded radiator auxiliary transmission cooler; upgraded rear bumper; upgraded rear springs; heavy-duty front eye bushing; 20:1 steering gear ratio (restrictions apply; see dealer for details)
•	_	•	_	_	MidBox Prep Package — Includes 145-in. WB Regular Cab with 5.5-ft. box or 163-in. WB SuperCab with 5.5-ft. box; via ship-thru process, truck is upfitted with MidBox between cal and pickup box
_	_	•	_	_	SFE Package — Achieves estimated 14.3L/100 km city and 9.6L/100 km hwy. (20 mpg city/29 hwy.) and includes 4.6L 3-valve V8, 6-speed automatic transmission, 3.15 axle (require 145-in. WB SuperCrew 4x2 with 5.5-ft. Styleside box and XTR Package with 18-in. wheels)
•	_	•	_	_	Snow Plow Prep Package — Available with 4x4 only (requires Heavy-Duty Payload Package) and includes upgraded springs (Regular Cab and SuperCab only) (restrictions apply; see dealer for details)
0	0	0	•	•	Trailer Tow Package (required for towing over 2268 kg [5000 lbs.]) — Includes Class IV trailer hitch receiver, 7-pin wiring harness, upgraded radiator, and auxiliary transmission cooler (optional heavy-duty 72-amp-hr battery)
_	-	0	-	_	Tow & Go Package — Includes 5.4L engine, Trailer Tow Package and limited-slip rear axle
0	_	-	_	-	XL Décor Group — Includes chrome front and rear bumpers and cloth 40/20/40 split front seats
	_	0	_	_	XTR Package — Includes chrome front tow hooks; 18-in. chrome-clad aluminum wheels; P265/60R18 all-season OWL tires (4x2); P275/65R18 all-terrain OWL tires (4x4); chrome door handles with Black bezels; 5-in.chrome tubular running boards; chrome exhaust tip; colour-coordinated leather-wrapped steering wheel; and SecuriCode keyless-entry keypad (SuperCab and SuperCrew only)
_	_	-	_	0	KING RANCH Package — See model-specific features for more information
-	-	-	-	0	PLATINUM Package — See model-specific features for more information

# **Dimensions**

	Regular Ca	b Styleside	SuperCab	Styleside	SuperCrew Styleside			
	4x2	4x4	4x2	4x4	4x2	4x4		
Exterior mm (in.)								
Overall Height								
5.5-ft. box	_	_	1890 (74.4)	1938 (76.3)	1887 (74.3)	1935 (76.2)		
6.5-ft. box	1895 (74.6)	1930 (76.0)	1816 (71.5)	1928 (75.9)	1887 (74.3)	1941 (76.4)		
8-ft. box	1935 (76.2)	1925 (75.8)	1928 (75.9)	1948 (76.7)	_	_		
Overall width								
Excluding mirrors	2004 (78.9)	2004 (78.9)	2004 (78.9)	2004 (78.9)	2004 (78.9)	2004 (78.9)		
Including mirrors	2464 (97.0)	2464 (97.0)	2464 (97.0)	2464 (97.0)	2464 (97.0)	2464 (97.0)		
Mirrors folded	2123 (83.6)	2123 (83.6)	2123 (83.6)	2123 (83.6)	2123 (83.6)	2123 (83.6)		
Overall length								
5.5-ft. box	_	_	5585 (219.9)	5585 (219.9)	5885 (231.7)	5885 (231.7)		
6.5-ft. box	5413 (213.1)	5413 (213.1)	5885 (231.7)	5885 (231.7)	6190 (243.7)	6190 (243.7)		
8-ft. box	5885 (231.7)	5885 (231.7)	6358 (250.3)	6358 (250.3)	_	_		
Overhang – front	978 (38.5)	978 (38.5)	978 (38.5)	978 (38.5)	978 (38.5)	978 (38.5)		
Wheelbase								
5.5-ft. box	_	_	3366 (132.5)	3366 (132.5)	3670 (144.5)	3670 (144.5)		
6.5-ft. box	3200 (126.0)	3200 (126.0)	3670 (144.5)	3670 (144.5)	3978 (156.6)	3975 (156.5)		
8-ft. box	3670 (144.5)	3670 (144.5)	4140 (163.0)	4140 (163.0)	_	_		
Overhang – rear	1240 (48.8)	1240 (48.8)	1240 (48.8)	1240 (48.8)	1240 (48.8)	1240 (48.8)		
Angle of approach								
5.5-ft. box	_	_	22.2°	25.0°	21.2°	25.0°		
6.5-ft. box	22.2°	24.3°	21.1°	23.7°	22.4°	25.5°		
8-ft. box	24.2°	23.4°	25.5°	25.2°	_	_		
Ramp breakover angle								
5.5-ft. box	_	_	15.7°	19.8°	15.2°	18.6°		
6.5-ft. box	17.7°	19.9°	15.7°	18.0°	14.5°	18.6°		
8-ft. box	19.3°	18.3°	17.3°	18.7°	_	_		
Angle of departure								
5.5-ft. box	_	_	18.3°	20.4°	17.7°	20.4°		
6.5-ft. box	18.8°	21.0°	18.8°	20.7°	18.1°	20.7°		
8-ft. box	21.9°	21.6°	21.1°	22.1°	_	_		
Ground clearance								
5.5-ft. box	_	_	213 (8.4)	249 (9.8)	198 (7.8)	229 (9.0)		
6.5-ft. box	218 (8.6)	224 (8.8)	208 (8.2)	221 (8.7)	211 (8.3)	251 (9.9)		
8-ft. box	251 (9.9)	224 (8.8)	239 (9.4)	254 (10.0)	_	_		
Loadfloor height								
5.5-ft. box	_	_	828 (32.6)	874 (34.4)	818 (32.2)	869 (34.2)		
6.5-ft. box	838 (33.0)	884 (34.8)	843 (33.2)	879 (34.6)	823 (32.4)	879 (34.6)		
8-ft. box	907 (35.7)	899 (35.4)	886 (34.9)	907 (35.7)	_	_		
Cab length	3211 (126.4)	3211 (126.4)	3683 (145.0)	3683 (145.0)	3980 (156.7)	3980 (156.7)		

# **Payload**

Wheelbase	Engine	Max. Payload kg (lbs.)	GVWR kg (lbs.)		
Regular Cab 4	x2 Styleside				
126-in.	4.6L 2-valve	767 (1690)	2926 (6450)		
145-in.	4.6L 2-valve	857 (1890)	3062 (6750)		
	4.6L 3-valve	875 (1930)	3107 (6850)		
	5.4L 3-valve	930 (2050)	3198 (7050)		
	5.4L 3-valve	1374 (3030)	3719 (8200)		
SuperCab 4x2	2 Styleside				
133-in.	4.6L 2-valve	680 (1500)	2948 (6500)		
	4.6L 3-valve	676 (1490)	2971 (6550)		
	5.4L 3-valve	689 (1520)	3039 (6700)		
145-in.	4.6L 2-valve	730 (1610)	3039 (6700)		
	4.6L 3-valve	748 (1650)	3084 (6800)		
	5.4L 3-valve	803 (1770)	3175 (7000)		
163-in.	5.4L 3-valve	1202 (2650)	3719 (8200)		
SuperCrew 4x	2 Styleside				
145-in.	4.6L 2-valve	735 (1620)	3084 (6800)		
	4.6L 3-valve	735 (1620)	3130 (6900)		
	4.6L 3-valve	767 (1690)	3130 (6900)		
	5.4L 3-valve	798 (1760)	3221 (7100)		
157-in.	4.6L 2-valve	676 (1490)	3084 (6800)		
	4.6L 3-valve	708 (1560)	3130 (6900)		
	5.4L 3-valve	767 (1690)	3221 (7100)		
Regular Cab 4	x4 Styleside				
126-in.	4.6L 2-valve	753 (1660)	3016 (6650)		
	4.6L 3-valve	776 (1710)	3062 (6750)		
	5.4L 3-valve	762 (1680)	3084 (6800)		
145-in.	4.6L 2-valve	835 (1840)	3152 (6950)		
	4.6L 3-valve	857 (1890)	3198 (7050)		
	5.4L 3-valve	885 (1950)	3266 (7200)		
	5.4L 3-valve	1238 (2730)	3719 (8200)		

Wheelbase	Engine	Max. Payload kg (lbs.)	GVWR kg (lbs.)		
SuperCab 4x4	4 Styleside				
133-in.	4.6L 2-valve	649 (1430)	3039 (6700)		
	4.6L 3-valve	671 (1480)	3084 (6800)		
	5.4L 3-valve	671 (1480)	3152 (6950)		
145-in.	4.6L 2-valve	653 (1440)	3107 (6850)		
	4.6L 3-valve	676 (1490)	3152 (6950)		
	5.4L 3-valve	762 (1680)	3266 (7200)		
163-in.	5.4L 3-valve	1061 (2340)	3719 (8200)		
SuperCrew 4x	4 Styleside				
145-in.	4.6L 3-valve	630 (1390)	3152 (6950)		
	5.4L 3-valve	708 (1560)	3266 (7200)		
157-in.	4.6L 3-valve	630 (1390)	3175 (7000)		
	5.4L 3-valve	680 (1500)	3266 (7200)		
Regular Cab 4	1x2 Flareside				
126-in.	4.6L 2-valve	757 (1670)	2903 (6400)		
SuperCab 4x2	2 Flareside				
145-in.	4.6L 2-valve	721 (1590)	3039 (6700)		
	4.6L 3-valve	739 (1630)	3084 (6800)		
	5.4L 3-valve	816 (1800)	3198 (7050)		
SuperCrew 4x	2 Flareside				
145-in.	4.6L 2-valve	667 (1470)	3084 (6800)		
157-in.	4.6L 3-valve	699 (1540)	3130 (6900)		
	5.4L 3-valve	757 (1670)	3221 (7100)		
Regular Cab 4	4x4 Flareside				
126-in.	4.6L 2-valve	744 (1640)	3016 (6650)		
	4.6L 3-valve	767 (1690)	3062 (6750)		
	5.4L 3-valve	753 (1660)	3084 (6800)		
SuperCab 4x4					
145-in.	4.6L 2-valve	644 (1420)	3107 (6850)		
	4.6L 3-valve	667 (1470)	3152 (6950)		
	5.4L 3-valve	753 (1660)	3266 (7200)		
SuperCrew 4x	4 Flareside				
157-in.	4.6L 3-valve	621 (1370)	3175 (7000)		
	5.4L 3-valve	671 (1480)	3266 (7200)		

<sup>1</sup>Requires SFE Package.

# **Dimensions**

	5.5-ft. Styleside	6.5-ft. Styleside	6.5-ft. Flareside	8-ft. Styleside
Cargo Area				
Volume L (cu. ft.)	1572 (55.5)	1855 (65.5)	1686 (59.5)	2299 (81.2)
Inside height mm (in.)	569 (22.4)	569 (22.4)	569 (22.4)	569 (22.4)
Length at floor mm (in.)	1702 (67.0)	2002 (78.8)	2002 (78.8)	2474 (97.4)
Width at wheelhouse mm (in.)	1270 (50.0)	1270 (50.0)	1270 (50.0)	1270 (50.0)
Max. width at floor mm (in.)	1656 (65.2)	1656 (65.2)	1514 (59.6)	1656 (65.2)

	Regular Cab	SuperCab	SuperCrew
Interior mm (in.) 1st row			
Head room	1041 (41.0)	1041 (41.0)	1041 (41.0)
Shoulder room	1692 (66.6)	1692 (66.6)	1674 (65.9)
Hip room	1537 (60.5)	1537 (60.5)	1537 (60.5)
Leg room	1052 (41.4)	1052 (41.4)	1052 (41.4)
2nd row			
Head room	_	1008 (39.7)	1024 (40.3)
Shoulder room	_	1697 (66.8)	1674 (65.6)
Hip room	_	1692 (66.6)	1641 (64.6)
Leg room	_	848 (33.4)	1105 (43.5)

# **Towing**

			Regula 4:	ar Cab x2		ar Cab x4		SuperCab 4x2			SuperCab 4x4			rCrew x2		rCrew x4
Engine	Axle Ratio	GCWR Range kg (lbs.)	126-in. WB	145-in. WB	126-in. WB	145-in. WB	133-in. WB	145-in. WB	163-in. WB	133-in. WB	145-in. WB	163-in. WB	145-in. WB	157-in. WB	145-in. WB	157-in. WB
4.6L 2-Valve V8 with 4-Speed	3.55	4717-4808 (10,400-10,600)	2449 (5400)	2495 (5500)			2359 (5200)	2404 (5300)					2359 (5200)	2313 (5100)		
Automatic Transmission	3.73	4944-5035 (10,900-11,100)	2676 (5900)	2722 (6000)	2585 (5700)	2631 (5800)	2585 (5700)	2631 (5800)		2449 (5400)	2495 (5500)		2585 (5700)	2540 (5600)		
4.6L 3-Valve V8 with 6-Speed	3.15	6169 (13,600)											3402 (7500) <sup>1</sup>			
Automatic Transmission	3.31	5897-6123 (13,000-13,500)		3629 (8000)			3538 (7800)	3719 (8200)					3674 (8100)	3629 (8000)		
	3.55	5851-6759 (12,900-14,900)		3810 (8400)	3493 (7700)	3538 (7800)	3719 (8200)	4309 (9500)		3402 (7500)	3583 (7900)		4309 (9500)	4218 (9300)	3538 (7800)	3493 (7700)
	3.73	6033-6849 (13,300-15,100)			3629 (8000)	3719 (8200)				3629 (8000)	4264 (9400)				4218 (9300)	4218 (9300)
5.4L 3-Valve V8 with 6-Speed	3.15	5987-6350 (13,200-14,000)		3629 (8000)			3538 (7800)	3901 (8600)					3856 (8500)	3810 (8400)		
Automatic Transmission	3.31	5897-6350 (13,000-14,000)			3493 (7700)	3538 (7800)				3447 (7600)	3765 (8300)				3719 (8200)	3674 (8100)
	3.55	6305-7031 (13,900-15,500)		4037 (8900)	3901 (8600)	3946 (8700)	3901 (8600)	4445 (9800)		3810 (8400)	4400 (9700)		4445 (9800)	4400 (9700)	4400 (9700)	4354 (9600)
	3.73	6305-6985 (13,900-15,400)			3901 (8600)	3946 (8700)				3810 (8400)	4400 (9700)				4400 (9700)	4354 (9600)
		7575-7756 (16,700-17,100)		5126 <sup>2</sup> (11,300)		5126 <sup>2</sup> (11,300)		5126 (11,300)	5126 <sup>2</sup> (11,300)		5126 <sup>2</sup> (11,300)	4990 <sup>2</sup> (11,000)	5126 (11,300)	5126 (11,300)	5080 (11,200)	5035 (11,100)

 ${}^{1}\text{Requires}$  SFE Package.  ${}^{2}\text{Requires}$  Heavy-Duty Payload Package.

Note: Maximum loaded trailer weights shown. The combined weight of the towing vehicle (including hitch, passengers and cargo) and the loaded trailer must not exceed the Gross Combination Weight Rating (GCWR).

Note: See RV and Trailer Towing Guide for requirements, restrictions and 5th-wheel towing.

See your Ford of Canada Dealer for more information.

# **Engines**

				Estimated Fuel Consumption Ratings L/100 km³ (mpg)				
				4x2		4x4		
Engine	Transmission	Horsepower	Torque	City	Highway	City	Highway	
4.6L 2-Valve V8	4-speed auto. O/D	248 @ 4750	294 @ 4000	14.8 (19)	10.7 (26)	15.5 (18)	11.3 (25)	
4.6L 3-Valve V8	6-speed auto. O/D	292 @ 5700	320 @ 4000	14.5 (19)	9.8 (29)	15.5 (18)	10.7 (26)	
4.6L 3-Valve V8 <sup>1</sup>	6-speed auto. O/D	292 @ 5700	320 @ 4000	14.3 (20)	9.6 (29)	_	_	
5.4L 3-Valve V8 (gas)	6-speed auto. O/D	310 @ 5000	365 @ 3500	14.8 (19)	10.1 (28)	15.6 (18)	11.2 (25)	
5.4L 3-Valve V8 (E85)	6-speed auto. O/D	320 @ 5200	390 @ 3500	20.5 (14)	13.9 (20)	21.6 (13)	15.4 (18)	

 $^3$ Actual mileage may vary with driving habits. Fuel consumption ratings based on Transport Canada approved test methods.

# Wheels



17-in. Silver-Painted Styled-Steel Standard on XL



17-in. 7-Lug Silver-Painted Steel Included with Heavy-Duty Payload Package and Max. Trailer Tow Package



**17-in. Machined-Aluminum** Standard on STX



17-in. Painted
Machined-Aluminum
Standard on XLT



**18-in. Machined-Aluminum**Standard on FX4;
Optional on STX



**18-in. Bright-Aluminum** Standard on LARIAT



18-in. Chrome-Clad Aluminum
Included with XTR Package and
LARIAT Chrome Package



**17-in. Machined-Aluminum**Optional on FX4



20-in. 6-Spoke
Machined-Aluminum
Optional on FX4 and LARIAT



**20-in. Chrome-Clad Aluminum**Optional with XTR Package and LARIAT Chrome Package



18-in. 7-Spoke Aluminum with KING RANCH-Painted Accents Standard with KING RANCH Package



20-in. Premium
Painted-Aluminum
Optional with
KING RANCH Package



20-in. Polished Forged-Aluminum Included with PLATINUM Package


# **Exterior Colours**



Oxford White



Pueblo Gold Metallic



Bright Red



Razor Red Metallic with Tinted Clearcoat



Amber Gold Metallic



Dark Blue Pearl Metallic



Brilliant Silver Metallic



Sterling Grey Metallic



Stone Green Metallic



Black



Royal Red Metallic



White Sand Tri-Coat Metallic



Blue Flame Metallic

# **Interior Colours**







Medium Stone Cloth

Medium Stone Premium Cloth







Camel Premium Cloth

Black Sport Cloth

Medium Stone Sport Cloth







Black Sport Leather

Medium Stone Sport Leather

Black Premium Leather







Camel Premium Leather

Medium Stone PLATINUM Leather

Sienna Brown PLATINUM Leather



Chaparral Leather

	XL	STX	XLT	FX4	LARIAT	PLATINUM
Oxford White			7.2.			
Pueblo Gold Metallic						
Bright Red						
Royal Red Metallic						10.0
Blue Flame Metallic						
Dark Blue Pearl Metallic						
Brilliant Silver Metallic						
Sterling Grey Metallic						
Stone Green Metallic						
Black						
Amber Gold Metallic						
White Sand Tri-Coat Metallic <sup>1</sup>						
Razor Red Metallic with Tinted Clearcoat <sup>1</sup>					-	
			XLT	FX4	LARIAT	KING RANCH°
Oxford White/Pueblo Gold Metallic						
Oxford White/Brilliant Silver Metal						
Oxford White/Sterling Grey Metalli	С					
Bright Red/Pueblo Gold Metallic						
Bright Red/Brilliant Silver Metallic						
Bright Red/Sterling Grey Metallic						
Royal Red Metallic/Pueblo Gold Me						
Royal Red Metallic/Brilliant Silver N						
Blue Flame Metallic/Pueblo Gold M						
Blue Flame Metallic/Brilliant Silver	Metallic					
Blue Flame Metallic/Sterling Grey I	Metallic					
Dark Blue Pearl Metallic/Pueblo Go						
Dark Blue Pearl Metallic/Brilliant Si	ilver Metallic					
Dark Blue Pearl Metallic/Sterling G	rey Metallic			-		
Brilliant Silver Metallic/Sterling Gre	y Metallic			-		
Sterling Grey Metallic/Brilliant Silve	er Metallic					
Stone Green Metallic/Pueblo Gold						
Black/Pueblo Gold Metallic						
Black/Brilliant Silver Metallic						
Black/Sterling Grey Metallic						
Amber Gold Metallic/Sterling Grey	Metallic					
White Sand Tri-Coat Metallic/Pueblo	Gold Metallic	1				
Razor Red Metallic with Tinted Clear	coat/Pueblo G	Gold Metallic <sup>1</sup>				
Razor Red Metallic with Tinted Clear	coat/Brilliant	Silver Metallic <sup>1</sup>				
Razor Red Metallic with Tinted Clear	coat/Sterling	Grey Metallic				
■ CAMEL/       ■ STONE/         TAN       MEDIUM STONE         ■ BLACK/         MEDIUM STONE		■ BLACK/ BLACK	SIENNA BROWN/ BLACK		CHAPARRAL/	

Ford uses clearcoat paint for beauty and protection. Colours shown are representative only. Not all colours are available on all models See your Ford of Canada Dealer for actual paint/trim options.



For more information on Ford of Canada products and services, please visit our website:



# Our commitment to you... Peace-of-Mind Protection

- Basic Coverage: 3 years/60,000 km
- Powertrain Warranty:
- 5 years/100,000 km
- Corrosion Warranty:
- 5 years/unlimited distance
- Roadside Assistance: 5 years/100,000 km

Certain conditions apply. For more information on these warranties and coverages, ask your local Ford of Canada Dealer or visit ford.ca.

# For prompt, courteous answers to your questions:

Ford Customer Relationship Centre 1-800-565-3673 Ford Credit Customer Service Centre 1-877-636-7346

Please note: The electronic version of the Ford of Canada vehicle brochure is a condensed version of the original printed version.

Competitive comparisons are based on 2008 competitive models, publicly available information and Ford data at the time of printing of the 2009 original printed version. Some features discussed may be optional. Vehicles shown may contain optional equipment. Features shown may be offered only in combination with other options or subject to additional ordering requirements or limitations. Dimensions shown may vary due to optional features and/or production variability. Following publication of the 2009 original printed brochure, certain changes in standard equipment, options and the like, or product delays may have occurred which would not be included in these pages. Your Ford of Canada Dealer is your best source for up-to-date information. Ford Motor Company of Canada, Limited, reserves the right to change product specifications at any time without incurring obligations. Colours may not be exactly as illustrated. Please see your sales consultant for specific colour and model availability. Please visit your local dealer or ford.ca for complete vehicle details.

#### FORD EXTENDED SERVICE PLAN

For a purchase or lease, the Ford Extended Service Plan (ESP) gives you "Peace-of-Mind" protection designed to cover key vehicle components and help protect you from the cost of unexpected repairs. To add to your peace of mind and help protect your investment beyond your New Vehicle Basic Warranty, complement your ESP with a prepaid maintenance plan that covers all required scheduled maintenance items for your vehicle and 8 wear items. Ask your Dealer for a Ford ESP, the only service contract backed exclusively by Ford Motor Company of Canada, Limited, and honoured at all Ford and Ford Lincoln Dealerships across North America. Certain limitations and exclusions apply, see your Dealer for details.

#### FORD CREDIT

Get the ride you want. Whether you plan to lease or finance, you'll find the choices that are right for you at Ford Credit. Ask your local Ford of Canada Dealer for details or check us out at fordcredit.ca.