









THE BEST, BAR NONE.

Among luxury SUVs, Escalade simply has no equal. Its presence is both impressive and irresistible. Its muscle and capability are legendary. It leads the industry in innovation and technology with, among other things, the only available hybrid drive system in any full-size luxury SUV.* Then, of course, there's Escalade's extraordinarily luxurious cabin – spacious, hand-crafted, superbly comfortable and thoughtfully equipped with premium amenities. The conclusion is inescapable. For ordinary drivers, there are ordinary vehicles. For drivers who insist on the best of everything, there's Escalade.

* Based on WardsAuto.com 2012 Large Luxury SUV segment and latest competitive data available at time of printing.

PRESENCE, POWER AND LUXURY ABOVE ALL.

When it comes to iconic style, robust performance and sheer sumptuousness, Escalade and Escalade ESV are both at the head of a very exclusive class indeed. The key differentiator is, how much space do you need? Escalade offers a stylish, well-equipped cabin with generous interior room and comfort for seven fortunate occupants — eight with the available second-row split-bench seat. Escalade ESV delivers all of that plus a longer wheelbase, even more legroom for your second- and third-row passengers and a massive 818 litres more cargo space behind the third-row seat. In fact, Escalade ESV is the largest, most spacious luxury SUV you can buy.*

* Based on WardsAuto.com 2012 Large Luxury SUV segment and latest competitive data available at time of printing.



1 Measuring a commanding 5662 mm from bumper to bumper, Escalade ESV has a presence that is at once elegant and imposing. The Escalade ESV cabin offers the most space for both passengers and cargo of any Cadillac model.



2 Escalade and Escalade ESV's standard power liftgate can be opened or closed by pressing a button on the key fob. Additional liftgate control switches are located on the instrument panel and in the cargo area.









MAKE 'EM GREEN WITH ENVY.

Imagine the beauty, luxury and muscular capability of Escalade, paired with exceptional fuel efficiency. That, in a nutshell, is the story of Escalade Hybrid. Thanks to Cadillac's innovative two-mode hybrid system – the only such technology available in any full-size luxury SUV* – Escalade Hybrid consumes less fuel in city driving than the sub-compact BMW 128i.** Yet this high-tech Hybrid also delivers the impressive capabilities you expect from an Escalade so you can seat up to eight passengers or tow trailers weighing as much as 2540 kg. It's a blend of efficiency, utility and exclusivity that's unmatched by any other vehicle on the road today.

* Based on WardsAuto.com 2012 Large Luxury SUV segment and latest competitive data available at time of printing.

** 2012 Escalade Hybrid and competitive fuel consumption ratings based on Natural Resources Canada's 2012 Fuel Consumption Guide. Your actual fuel consumption may vary.



FIG. 1: AUTO STOP

While at a stop, Escalade Hybrid's engine shuts off to conserve fuel, then seamlessly restarts, if required, when you accelerate.

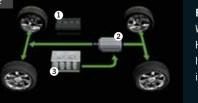


FIG. 2: ELECTRIC POWER

While driving at low speeds or in stop-and-go traffic, Escalade Hybrid may operate in zero-emission full-electric mode. It also runs solely on electric power any time the transmission is in "Reverse"

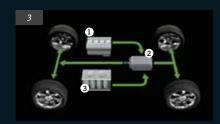


FIG. 3: HYBRID POWER

As power demands increase, the electric motors and engine may operate simultaneously to provide added performance. The additional torque provided by the electric motors also allows earlier engagement of the Active Fuel Management® system which deactivates 4 of the engine's 8 cylinders, giving you even better fuel efficiency.

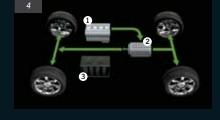


FIG. 4: ENGINE POWER

When hauling heavy loads at higher speeds, engine-only power can actually be more efficient than operating in gasoline-electric hybrid mode. When such a situation arises, Escalade Hybrid's electronic Hybrid Optimizing System can disengage the electric motors and power the vehicle exclusively with the gasoline engine.

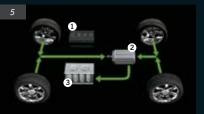


FIG. 5: REGENERATIVE BRAKING

A regenerative braking system supplements Escalade Hybrid's conventional hydraulic braking system. It captures some of the energy normally lost during braking and coasting and returns it to the 300-volt nickel-metal hydride Energy Storage System for future use



2 TWO-MODE HYBRID TRANSMISSION

3 ENERGY STORAGE SYSTEM (ESS)









preferred positions for the power adjustable pedals, steering wheel, driver's seat and exterior mirrors can all be programmed into memory so they can be restored at the touch of a button after someone else has driven your Escalade. It all adds up to an exceptionally rewarding driving experience.

* 8-speaker audio system included on Escalade EXT.

1 For 2012, a rear vision camera is standard on every Escalade model. It adds confidence and control during parking manoeuvres or when hooking up a trailer.

2 Escalade and Escalade ESV's first two seating rows feature reclining bucket seats with supple perforated leather appointments. The second-row seats offer passengers a choice of 3 heat settings, while the front-row buckets are both heated and cooled.





IT ONLY SEEMS LIKE MAGIC.

Escalade's uncanny performance, assurance and refinement all derive from some of the most sophisticated technology the automotive industry has to offer. The 403-horsepower V8, for example, features Variable Valve Timing (VVT) and Active Fuel Management® systems which help to optimize efficiency in a wide variety of operating conditions. Other advanced systems, including full-function traction control, anti-lock brakes, StabiliTrak® electronic stability control and a standard full-time All-Wheel-Drive (AWD) system, help to optimize traction and keep you in control in slippery conditions.



6-speed automatic transmission and standard All-Wheel Drive (AWD).



improve performance and eliminate unnecessary shifts.



1 Escalade, Escalade ESV and Escalade EXT are powered by a 2 When hauling heavy loads or towing a trailer, the 3 Sophisticated suspension geometry and Road-Sensing Suspension technology are standard 6.2L V8 that generates 403 hp and 417 lb.-ft. of torque. It's teamed with a Tow/Haul mode integrated into Escalade's transmission helps equipment. Hybrid and Platinum models feature Cadillac's pioneering Magnetic Ride Control® suspension.



PEACE OF MIND IS THE ULTIMATE LUXURY.

At the wheel of a new Escalade you can feel confident that your Cadillac has been comprehensively designed and equipped to protect you and your passengers Escalade's surprisingly easy, agile handling and full range of crash-avoidance technologies help to keep you out of danger. Should a collision prove to be unavoidable, the rigid steel body structure, front and side airbags and many other occupant protection features all help reduce your risk of injury. Escalade is also the only full-size luxury SUV* with OnStar®, which can automatically dispatch emergency services to your exact location after a collision has taken place.**

^{**} Visit onstar.ca for coverage map, details and system limitations. Services vary by model and conditions. OnStar® acts as a link to existing





1 Any time a vehicle is driving in your "blind spot" in the lane next to you, the available Side Blind Zone Alert system will signal you by displaying an icon in the exterior

ONSTAR®:

DRIVE CONNECTED

Among the many powerful reasons for choosing Escalade over a competitive luxury SUV, OnStar® is one of the very best. OnStar® is standard on every Escalade model with 1 year of the Directions & Connections Plan featuring Turn-by-Turn Navigation** and the OnStar RemoteLink™ mobile app. Described below are just some of the remarkable services that OnStar® can perform to enhance your safety, security and convenience.

STOLEN VEHICLE ASSISTANCE

In the unlikely event that your Escalade should be stolen, OnStar® can help recover it. Using GPS technology, OnStar® can locate your vehicle and track its movements. OnStar® can relay that information to authorities who can use it to recover your Escalade quickly and safely.

REMOTE VEHICLE DIAGNOSTICS

OnStar® can provide you with the information you need to keep your new Escalade in top condition. Every month, the system can run a series of diagnostic and maintenance checks and send you a comprehensive report via email.

TURN-BY-TURN NAVIGATION

When it comes to user-friendliness, OnStar®'s Turn-by-Turn Navigation has no equal. By pressing a single button, you make a voice connection to an OnStar® Advisor and tell him or her where you want to go. Within seconds, clear, audible directions are downloaded to your Escalade. Turn-by-Turn Navigation will even help get you back on track automatically if you take a wrong turn.

HANDS-FREE CALLING

OnStar®'s built-in wireless calling feature helps you make mobile calls legally and conveniently. It also provides a clear and reliable connection, even in areas where cellular reception is limited.

AUTOMATIC CRASH RESPONSE

Any time integrated crash sensors indicate that a collision has taken place, the vehicle immediately sends that information to the OnStar® Centre. An OnStar® Advisor will call immediately to see if you need help. If you're unable to respond, the Advisor can determine your exact location via GPS and dispatch emergency services.**

ONSTAR REMOTELINK™ A new feature for 2012, the OnStar RemoteLink™ mobile app makes it easy to connect to OnStar®, even when you're not in your car. OnStar RemoteLink™ allows you to perform a series of functions remotely from your iPhone® or select Android™ devices. Once you download and register the app at onstar.ca, you can access all the following functions regardless of where you may happen to be:



Lock/unlock your doors

- Start your engine remotely (if so equipped)
- Activate your horn and lights to help you find your vehicle
- View real-time fuel information (range to empty, fuel remaining, current fuel consumption and lifetime fuel consumption)
- Check your tire pressure and remaining oil life
- Access your OnStar® account information
- Contact an OnStar® Advisor. Roadside Assistance or your preferred Cadillac dealer.



CADILLAC SHIELD:

THE NEW STANDARD OF LUXURY OWNERSHIP

At Cadillac, we believe our owners deserve the very best. That's why when we set out to create the ultimate customer experience, designing and engineering great vehicles was just the beginning; we were also looking to create an experience comparable with those provided by the world's greatest luxury brands. Every vehicle we sell is backed by the Cadillac Shield, the most comprehensive suite of owner benefits offered by any luxury automotive brand in the world. From innovations like Remote Vehicle Diagnostics and advanced mobile apps to the extraordinary value of our no-charge Premium Care Maintenance Program, Cadillac Shield sets a new standard of luxury ownership.



CADILLAC WARRANTY

Every Cadillac is covered by a 4-year/80,000 km Limited Warranty* which covers repairs on your entire vehicle, including parts and labour, to correct problems in materials and workmanship. A 5-year/160,000 km Powertrain Component Limited Warranty* is also included that covers select powertrain components as well as an 8-year/160,000 km Hybrid Component Limited Warranty* which covers specific hybrid components on Escalade Hybrid.



PREMIUM CARE MAINTENANCE

Standard on every new Cadillac is the no-charge Cadillac Premium Care Maintenance Program. which covers select required maintenance services during the first 4 years or 80,000 km of ownership.*



ROADSIDE ASSISTANCE

Any time you require assistance during the 5-year/160,000 km Powertrain Component Limited Warranty period,* regardless of where you may be in Canada or the contiguous United States, Roadside Assistance is at your disposal 24 hours a day, 7 days a week, 365 days a year.



COURTESY TRANSPORTATION

Whenever your Cadillac requires scheduled maintenance or warranty repair service during the warranty period, your dealer will provide you with shuttle transportation for daily service or an alternate car (or reimbursement for rental or other transportation expenses) for overnight service.



SECURITY BY ONSTAR

In the unlikely event that your Cadillac is stolen, OnStar® can locate it via GPS. An Advisor can then send a Stolen Vehicle Slowdown® or Remote Ignition Block signal (working in conjunction with police) to help authorities safely recover your vehicle.**



NAVIGATION BY ONSTAR

Just push the OnStar® button and ask the Advisor for directions to your destination. OnStar® will download directions to your Cadillac and a voice will call out every turn.**



DIAGNOSTICS BY ONSTAR

With best-in-class diagnostics from OnStar® you can run regular remote checks on an extensive variety of vehicle systems. You can also receive updates via email or the OnStar RemoteLink™ app for iPhone® or select Android™ phones.**



CONNECTIONS BY ONSTAR

With the OnStar RemoteLink[™] app, you can access and control select vehicle information and features from anywhere you have mobile phone service.**



EMERGENCY BY ONSTAR

In the unfortunate event of a crash, OnStar® can automatically dispatch emergency services to your exact location, even if you're unable to respond to calls or request assistance.**

ACQUISITION OPTIONS

In addition to the many exclusive privileges of Cadillac ownership, General Motors of Canada has created a range of supplementary support programs to enhance your ownership experience. Some of these programs assist you in purchasing the Cadillac of your choice. Others help protect you and your

- Purchase Financing or Leasing on-the-spot financing at your GM dealership[†]
- The GM Card GM cardholders may redeem up to \$3500 GM Card® Earnings (subject to Vehicle Redemption Allowances) toward the Total Purchase Price on eligible new GM vehicles.†† For full program details please visit thegmcard.ca

ADDITIONAL OWNERSHIP PROGRAMS:

 GM Protection Plan (GMPP) — the only extended service plan backed by the resources and commitment of General Motors, GMPP may be purchased at the time of sale or subsequently during the New Vehicle Limited Warranty period. ‡

INFORMATION RESOURCES:

You can obtain more information about Cadillac vehicles and programs from your Cadillac dealer, or at these information centres:

- The Cadillac website at cadillac ca
- The Cadillac Contact Centre at 1-888-446-2000 (1-800-263-3830 for TDD users).

A WORD ABOUT THIS BROCHURE

Some of the equipment shown or described throughout this brochure may be available at extra cost. We have tried to make this brochure comprehensive and factual. We reserve the right, however, to make changes at any time, without notice, in prices, colours, materials, equipment, specifications, models and availability. Specifications, dimensions, measurements, ratings and other numbers in this brochure and other printed materials provided at the dealership or affixed to vehicles are approximates based upon design and engineering drawings and prototypes and laboratory tests. Your vehicle may differ due to variations in manufacture and equipment. Since some information may have been adapted since the time of printing, please check with your Cadillac dealer for complete details. General Motors of Canada Limited reserves the right to lengthen or shorten the model year for any product, for any reason, or to start and end model years at different times.

A WORD ABOUT ASSEMBLY

Cadillac vehicles are equipped with engines and components produced and assembled by different operating units of General Motors, its subsidiaries and suppliers and these engines and components may change or be obtained from different sources from time to time. All such engines and ents are approved for use in Cadillac vehicles. Certain equipment ordered may be unavailable at the time of assembly and we suggest that you verify that your vehicle includes the equipment you ordered, or if there are changes, that they are acceptable to you.

against rust-through corrosion for 6 years. There is no deductible for rust-through repairs.

Application of additional rust-inhibiting materials is not required under the corrosion coverage and none is recommended.

The marks appearing in this Cadillac brochure including, but not limited to: General Motors, GM, Cadillac, the Cadillac badge, Cadillac Shield, Escalade and their respective logos, emblems, slogans and vehicle model names and body designs; and other marks such as Active Fuel Management, Autotrac, IntelliBeam, Magnetic Ride Control, Midgate, StabiliTrak, Twilight Sentinel and Vortec are trademarks of General Motors and/or General Motors of Canada Limited, its subsidiaries, affiliates or licensors.

OnStar and the OnStar emblem are registered trademarks and RemoteLink is a trademark of OnStar, LLC.

Bose and Cabin Surround are trademarks or registered trademarks of the Bose Corporation.

Radio Data System (RDS) is a registered trademark of the U.S. National Association of Broadcasters. The SiriusXM name and related logos are trademarks of SiriusXM Canada, Canadian Satellite Radio. Inc iPhone and iPod are trademarks of Apple Computer, Inc., registered in the U.S. and other countries. The Android mobile technology platform is a trademark of Google, Inc.

Bluetooth is a registered trademark of Bluetooth SIG Inc.

© Copyright 2011 General Motors of Canada Limited. All Rights Reserved. All text, images, graphics, and other materials in this Cadillac brochure are subject to the copyright and other intellectual property rights of General Motors and/or General Motors of Canada Limited. These materials may not be reproduced, distributed or modified without the express written permission of General Motors and/or General Motors of Canada Limited.

Printed in Canada. December 2011.

^{*} Based on WardsAuto.com 2012 Large Luxury SUV segment and latest competitive data available at time of printing.

^{*} Whichever comes first, fully transferable. See dealer for complete details

^{**} Visit onstar.ca for coverage map, details and system limitations. Services vary by model and conditions. OnStar® acts as a link to existing emergency service providers.

2012 ESCALADE FEATURES & OPTIONS

SAFETY AND SECURITY	ESCALADE	ESCALADE HYBRID	ESCALADE ESV	ESCALAI EXT
AIRBAGS				
Driver and front-passenger, dual-stage, frontal with passenger detecting system and automatic				
passenger airbag suppression	S	<u>S</u>	S	S
Driver and front-passenger, seat-mounted side-impact Front-to-rear, head curtain side-impact	<u>S</u>	<u>S</u>	S	S
				3
DOOR LOCKS	S	S	S	S
Rear-door, child security	<u> </u>	<u> </u>	<u> </u>	<u> </u>
ONSTAR® SYSTEM OnStar® In-Vehicle Communications and Assistance Service, includes 1 year of the Directions & Connections Plan* with Turn-by-Turn Navigation and				
OnStar RemoteLink™	S	S	S	S
SAFETY RESTRAINTS				
LATCH (Lower Anchors and top Tethers for Children), all 2nd row- and 3rd-row seating positions	S	S	S	S 1
3-point belts for all seating positions, front safety belt pre-tensioners	S	S	S	S
SECURITY SYSTEM				
Content theft alarm, audible/visible, programmable	S	S	S	S
SIDE BLIND ZONE ALERT				
Alerts driver with visual cues if a vehicle is detected entering into your blind spots	02,3,4	S	02,3,4	04
STABILITRAK®				
StabiliTrak® electronic stability control system with proactive roll avoidance	S	S	S	S
THEFT-DETERRENT SYSTEM				
Electronic immobilizer	S	S	S	S
TRACTION CONTROL				
Electronic, full-function, all-speed with on/off switch	S	S	S	S
MECHANICAL BRAKES				
Power, 4-wheel vented discs	S	S	S	S
4-wheel, 4-channel Anti-lock Braking System (ABS)	S	S	S	S
Regenerative braking system, recharges 300-volt Hybrid battery pack	_	S	_	_
DIFFERENTIAL				
Rear, locking, heavy-duty	S	S	S	S
DRIVE				
All-Wheel Drive, full-time with single-speed open differential transfer case	S		S	S
Autotrac™ 4WD, two-speed with electronic controls	_	S	-	-
ENGINE				
6.2L Vortec [™] V8 VVT with Active Fuel Management [®] , E85 FlexFuel capable 403 horsepower @ 5700 rpm and				
417 lbft. of torque @ 4300 rpm 6.0L Vortec™ LIVC V8 VVT with Active Fuel Management®	S		S	S
Hybrid electric propulsion system with 300-volt Hybrid battery pack and high voltage management module, £85 Flexfuel capable 332 horsepower @ 5100 rpm and 367 lb-ft. of torque @ 4100 rpm	_	S	_	
Block heater	0	0	0	0
EXHAUST SYSTEM				
Single, stainless steel with chrome tip	S	S	S	S
Dual, stainless steel with rectangular chrome outlets				
	03,5		03,5	

MECHANICAL (CONTINUED)	ESCALADE	ESCALADE Hybrid	ESCALADE ESV	ESCALADI EXT
STEERING				
Power, hydraulic, rack-and-pinion	S	_	S	S
Power, electric, rack-and-pinion	_	S	_	-
SUSPENSION				
Road-Sensing Suspension with electronically-controlled				
shock absorbers	<u>S</u>	-	S	S
Magnetic Ride Control® Suspension	02,3,4,6	<u> </u>	02,3,4,6	04,6
Automatic rear-level control system	S	S	S	S
TRAILERING EQUIPMENT				
Heavy-duty, includes weight-distributing hitch platform with 51 mm (2 in.) hitch receiver, 7-pin wiring harness with independent fused trailer circuits, a 7-pin sealed connector, and provision for installation of an aftermarket trailer brake controller	S	S	S	S
TRANSMISSION				
6-speed heavy-duty automatic with tow/haul mode and Driver Shift Control	S	=	S	S
4-speed automatic integrated with Hybrid variable electric propulsion system	_	S	=	-
External, heavy-duty auxiliary, air-to-oil transmission cooler	S	-	S	S
VEHICLE STARTER SYSTEM				
Remote, adaptive	S	S	S	S
INTERIOR				
CLIMATE CONTROL				
Automatic, tri-zone electronic climate control	S	S	S	
Automatic, dual-zone electronic climate control				S
Heater, rear auxilliary, with passenger heating ducts	S	S	S	S
CONSOLES				
Front centre floor with storage and dual cupholders	S	S	S	S
Overhead, includes two reading lights, universal home				
remote transmitter and control for power liftgate	S	S	S	S ⁷
Rear floor console with dual cupholders and rear-seat audio, heated seat and rear-seat climate controls	S	S	S	S8
CRUISE CONTROL				
Steering wheel-mounted	S	S	S	S
INSTRUMENTATION				
Analogue gauge cluster (includes speedometer, tachometer, coolant temperature and fuel gauges) (on Escalade Hybrid, fuel ECO gauge replaces coolant temperature gauge)	S	S	S	S
Driver Information Centre (includes odometer, trip odometer, instantaneous fuel consumption, average fuel consumption, fuel range, average vehicle speed, compass, exterior temperature display, GM Oil Life Monitoring System, programmable features and				-
message centre)	<u>S</u>	<u> </u>	S	<u> </u>
Tire pressure monitoring system	<u> </u>	S	S	S
LIFTGATE				
Power, open/close with remote control	<u> </u>	S	S	
LIGHTING				
Illuminated entry/exit, front and rear courtesy reading and cargo area	S	S	S	S
LOCKS				
Automatic power, programmable with lock-out protection	S	S	S	S
Remote keyless entry system, includes personalization with activation notififcation and panic feature	S	S	S	S
MIRROR				
		S	S	

INTERIOR (CONTINUED)	ESCALADE	ESCALADE HYBRID	ESCALADE ESV	ESCALADI EXT
PEDALS				
Power adjustable brake and accelerator with memory	S	S	S	S
POWER OUTLETS				
12-volt auxilliary outlets, 4, 1 in instrument panel,				
1 inside front centre console, 1 on rear of front centre console and 1 in cargo area	S	S	S	S
Rear power centre, includes 120-volt 3-prong household outlet		S	_	_
STEERING WHEEL				
Leather-wrapped with genuine wood accents	S	S	S	S
Audio system, cruise, and OnStar® and Bluetooth® voice recognition controls	S	S	S	S
Heated	02,4		02,4	04
Power tilt adjustable column with memory	S	S	S	S
SUNSHADES				
Driver and front-passenger extendable with illuminated vanity mirrors	S	S	S	S
UNIVERSAL HOME REMOTE				
3-channel programmable remote transmitter	S	S	S	S
WINDOWS				
Power with express-up and down front windows with pinchguard and rear passenger lock-out	S	S	S	S
MEMORY/PERSONALIZATION PACKAGE				
Automatically recalls settings for 2 drivers; the recall function remembers the position of the driver's seat, steering wheel, exterior rear-view mirror and power adjustable pedal preferences	S	S	S	S
EXTERIOR				
ASSIST STEPS				
Integrated, with chrome accents	S	S	S	S
Power retractable running boards	0	0	0	0
GLASS				
Solar-Ray tinted, deep-tinted all windows behind front doors	S	S	S	S
LIGHTS				
Daytime running lights with automatic light control and Twilight Sentinel®	S	S	S	S
Xenon High-Intensity Discharge (HID) headlights	S		S	S
LED headlights	02,**	S	02,**	 04
IntelliBeam® automatic high/low beam control system Fog lights	S S	S	S	S
Tail lights, LED	S	S	S	-
MIDGATE™				
Foldable between cargo box and cab, includes removable and stowable rear window	_	_	_	S
MIRRORS				
Heated, power remote control, power folding, body-colour with chrome accent, driver-side auto-dimming feature, programmable reverse-tilt, puddle lamps and				
integrated turn signals	S	S	S	S
PARKING ASSIST				
Ultrasonic rear obstacle detection system with audible/ visible warning	S	S	S	S
REAR VISION CAMERA				
Reverse assist for parking or trailer towing hook-up,	S	S	S	S
display in Navigation System screen				
display in Navigation System screen RECOVERY HOOKS				
	S ⁹	S ₉	S ⁹	S
RECOVERY HOOKS	S ₉	S ₉	\$9	S

EXTERIOR (CONTINUED)	ESCALADE	ESCALADE Hybrid	ESCALADE ESV	ESCALAD EXT
SUNROOF				
Power, tilt and sliding glass panel with variable position, wind deflector and express-open/close feature	0	S	0	0
TIRES				
P265/65R18 all-season†	S	-	S	S
P285/45R22 all-season†	02,3,4,10	S	02,3,4,10	04,10
17" full-size steel spare under rear frame, lockable	S	-	S	S
Tire inflator kit	03	S	03	_
WHEELS				
18" x 8" machined aluminum, 7-spoke PW2 (A)	S		S	S
22" x 9" chromed aluminum, 7-spoke P56 (B)	04,10	S	04,10	04,10
22" x 9" chromed aluminum, multi-spoke S85 (C)	02	02	02	
22" x 9" ultra-bright machined-finish aluminum with painted accents, 7-spoke Q7L (D)	03		03	
WIPER/WASHER SYSTEM				
Front, 2-speed with variable delay (intermittent)	S	S	S	S
Rear, window wiper/washer with fixed delay	S	S	S	
SEATING				
Front buckets with perforated nuance leather seating surfaces, power 8-way driver and front-passenger seat adjusters with power 4-way lumbar adjusters and driver's 2-position memory	S	S	S	S
Heated and cooled front bucket seats with independent				
heated seat cushions and seatbacks (3 settings)	S	S	S	S
2nd-row, reclining bucket seats with leather seating surfaces, heated seat cushions (3 settings) and fold-down armrests	S	_	S	_
2nd-row, 3-passenger, 60/40 split-folding bench seat with leather seating surfaces, heated outboard seat				00
cushions (3 settings) and fold-down centre armrest	0	S	0	S8
2nd-row, power release fold-and-tumble seats	U ^{2,4}		02,4	
3rd-row, 3-passenger, flip-and-fold 50/50 split-folding bench seat (removable)	S	S	S	
ENTERTAINMENT				
AM/FM stereo with CD/DVD player, MP3 compatiblity, Radio Data System® (RDS), TheftLock®, DVD-based Navigation System for map coverage in Canada and USA†† with voice recognition (includes Hybrid power flow display on Escalade Hybrid), USB port, auxiliary audio input jack and Bose® 5.1 Cabin Surround®				
10-speaker premium audio system	<u> </u>	S	S	S11
Bluetooth® hands-free phone connectivity	<u> </u>	S	S	S
Bluetooth® wireless audio connectivity	<u>S</u>	S	<u>S</u>	<u>S</u>
SiriusXM Satellite Radio™‡	<u>S</u>	S	<u>S</u>	S
Rear-seat audio controls and earphone jacks	S	S	S	S
Rear Seat Entertainment System, includes 2nd-row 203 mm (8 in.) overhead LCD colour monitor, DVD player, auxiliary audio/video jacks on rear of centre console, MP3 compatibility, 2 wireless headphones and remote control	0	0	_	0
Rear Seat Entertainment System, includes 2nd-row and 3rd-row 203 mm (8 in.) overhead LCD colour monitors, DVD player, auxiliary audio/video jacks on rear of centre console, MP3 compatibility, 4 wireless headphones and remote control			0	
S – Standard. O – Optional individually or in combination with other optional equipment. 1. No third-row seating on Escalade EXT. 2. Included with available Platinum Preferred Fourinment Group.	9. Front recover Group or Pre	mium Collection h available 22" '	n Escalade EXT. when Platinum F I Appearance Pac Wheel and Tire Pa	kage is specifi ickage.

2. Included with available Platinum Preferred Equipment Group. 11. 8-speaker audio system included on Escalade EXT.

3. Included with available Premium Collection Appearance Package. 12. Requires available 22" Wheel and Tire Package.

5. Deletes full-size spare tire. Dual exhaust can be deleted on 14. Not available with Platinum Preferred Equipment Group 1SC. Premium Collection Appearance Package to retain full-size 15. Tire inflator kit replaces full-size spare tire. Dual exhaust can be

13. Requires available Suspension Package.

deleted to retain full-size spare if specified.

included on Escalade EXT.

16. Side Blind Zone Alert and 2nd-row fold-and-tumble seats not

4. Included with available Ultra Luxury Collection.

6. Included with available Suspension Package.

Power liftgate not included on Escalade EXT.

spare if specified.

PACKAGES	ESCALADE		ESCALADE ESV	ESCALADE EXT	CAPABILITIES AND DIM
SUSPENSION PACKAGE					ESCALADE/ESCALADE HYBRII
Includes Magnetic Ride Control Suspension®	012	S	012	012	Cargo volume behind third-row seat:∆
22" WHEEL AND TIRE PACKAGE					Cargo volume behind second-row seats
Includes 22" x 9" 7-spoke chromed aluminum wheels (B)					Cargo volume with second-row seats st
with P285/45R22 all-season† tires	013,14	S	013,14	013	ESCALADE ESV L (cu.ft.)
PREMIUM COLLECTION APPERANCE PACKAGE					Cargo volume behind third-row seat:
Includes body-colour grille with matching side vents,					Cargo volume behind second row with
body-colour body-side moldings and door handles, unique rear fascia with dual exhaust outlets, tinted					Cargo volume with second-row seats st
clear Centre High-Mounted Stop Light (CHMSL)					Δ Cargo and load capacity limited by weight
and tail lights, unique rear two-piece appliqué and badge, 22" x 9" 7-spoke ultra-bright machined-					ESCALADE EXT mm (in.)
finish aluminum wheels with painted accents (D),					Bed height:
P285/45R22 all-season† blackwall tires, tire inflator					Bed length with Midgate TM up:
kit, Magnetic Ride Control [®] suspension, IntelliBeam [®] automatic high/low beam control system, Side Blind					Bed length with Midgate TM down:
Zone Alert and Rear Seat Entertainment System	015	-	015		Bed width:
ULTRA LUXURY COLLECTION					
ncludes Suspension Package, 22" Wheel and Tire					EXTERIOR DIMENSIONS
Package, IntelliBeam® automatic high/low beam control system, power tilt and slide sunroof, heated					ESCALADE/ESCALADE HYBRI
steering wheel, Side Blind Zone Alert and 2nd-row power release fold-and-tumble seats	014	_	0	016	Wheelbase
PLATINUM PREFERRED EQUIPMENT GROUP 1S	r				Length
	U .				Width
Includes Magnetic Ride Control® suspension, unique front and rear fascias, 22" x 9" multi-spoke chromed					Height
aluminum wheels (C), P285/45R22 all-season† tires,					ESCALADE ESV
LED headlights with IntelliBeam® automatic high/low beam control system, power retractable assist steps,					Wheelbase
Side Blind Zone Alert, power tilt and slide sunroof,					Length
unique interior accents and trim, Tehāma aniline					Width
leather seating surfaces in 1st- and 2nd-rows and nuance leather seating surfaces in 3rd-row, heated					Height
steering wheel, heated and cooled cupholders, 2nd-					ESCALADE EXT
row power release fold-and-tumble seats, Rear Seat Entertainment System plus colour monitors mounted					Wheelbase
in rear of driver and front-passenger head restraints	0	-	0	_	Length
PLATINUM PREFERRED EQUIPMENT GROUP 1S	D				Width
Includes unique front and rear fascias, 22" x 9" multi-spoke					Height
chromed aluminum wheels (C), power retractable assist steps, unique interior accents and trim, Tehāma aniline					INTERIOR DIMENSIONS
leather seating surfaces in 1st- and 2nd-rows and nuance leather seating surfaces in 3rd-row, heated and					ESCALADE/ESCALADE HYBRI
cooled cupholders and Rear Seat Entertainment System					Headroom, front/2nd-row/3rd-row
plus colour monitors mounted in rear of driver and		0			Legroom, front/2nd-row/3rd-row

* Visit onstar.ca for coverage map, details and system limitations. Services vary by model and conditions.

** When available Premium Collection Appearance Package is specified, LED headlights are an available option. Interim availability

† All-season tires may not satisfy winter tire requirements in all regions of the country. Tires specifically designed for severe winter conditions and marked with the "winter tire" symbol 🚵 may be required during certain months or in certain regions. Contact your Provincial, Municipal or local road authority for information regarding which tires are required in your particular area.

†† At time of print, detailed map coverage is available for most major urban areas of the United States and for certain metropolitan areas of Canada (Vancouver, Calgary, Edmonton, Winnipeg, Windsor, London, Toronto, Ottawa, Montreal, Quebec City and Halifax). Coverage is significantly limited outside these areas.

‡ Available in 10 Canadian provinces and the 48 contiguous United States. Subscription sold separately after trial period. Visit xmradio.ca for details.

TRAILERING

front-passenger head restraints

INAILENING	
ESCALADE	
Maximum payload/trailer weight:‡‡	715/3674 kg (1577/8100 lb.)
ESCALADE HYBRID	
Maximum payload/trailer weight:‡‡	613/2540 kg (1351/5600 lb.)
ESCALADE ESV	
Maximum payload/trailer weight:‡‡	643/3538 kg (1418/7800 lb.)
ESCALADE EXT	
Maximum navload/trailer weight-‡‡	558/3402 kg (1230/7500 lh.)

‡‡ Maximum trailer-weight ratings are calculated assuming a base vehicle, except for any option(s) necessary to achieve the rating, plus driver. The weight of other optional equipment, passengers and cargo will reduce the maximum trailer weight your vehicle can tow. See your Cadillac dealer for additional details.

CAPABILITIES AND DIMENSIONS	
ESCALADE/ESCALADE HYBRID L (cu.ft.)	
Cargo volume behind third-row seat:∆	479 (16.9)
Cargo volume behind second-row seats with third-row seats removed:△	1708 (60.3)
Cargo volume with second-row seats stowed and third row removed:∆	3084 (108.9)
ESCALADE ESV L (cu.ft.)	
Cargo volume behind third-row seat:△	1297 (45.8)
Cargo volume behind second row with third-row seats removed:△	2549 (90.0)
Cargo volume with second-row seats stowed and third row removed:△	3891 (137.4)
Δ Cargo and load capacity limited by weight and distribution. See your Cadillac dealer for	additional details.
ESCALADE EXT mm (in.)	
Bed height:	635 (25.0)
Bed length with Midgate™ up:	1600 (63.0)
Bed length with Midgate™ down:	2479 (97.6)
Bed width:	1270 (50.0)
EXTERIOR DIMENSIONS mm (in.)	
ESCALADE/ESCALADE HYBRID	
Wheelbase	2946 (116.0)
Length	5144 (202.5)
Width	2007 (79.0)
Height	1928 (75.9)
ESCALADE ESV	
Wheelbase	3302 (130.0)
Length	5662 (222.9)
Width	2009 (79.1)
Height	1918 (75.5)
ESCALADE EXT	
Wheelbase	3302 (130.0)

INTERIOR DIMENSIONS mm (in.)

Legroom, front/2nd-row

Hip room, front/2nd-row

Shoulder room, front/2nd-row

leadroom, tront/2nd-row/3rd-row	1044/996/963 (41.1/39.2/37.9)
.egroom, front/2nd-row/3rd-row	1049/991/650 (41.3/39.0/25.6)
Shoulder room, front/2nd-row/3rd-row	1656/1656/1567 (65.2/65.2/61.7)
lip room, front/2nd-row/3rd-row	1537/1544/1247 (60.5/60.8/49.1)
ESCALADE ESV	
leadroom, front/2nd-row/3rd-row	1044/978/968 (41.1/38.5/38.1)
.egroom, front/2nd-row/3rd-row	1049/1003/886 (41.3/39.5/34.9)
Shoulder room, front/2nd-row/3rd-row	1656/1656/1643 (65.2/65.2/64.7)
lip room, front/2nd-row/3rd-row	1537/1570/1255 (60.5/61.8/49.4)
ESCALADE EXT	
leadroom, front/2nd-row	1044/1016 (41.1/40.0)

CAPACITIES L (imp. gal.) Fuel – Escalade/Hybrid 98 (21.6) Escalade EŚV/EXT CURB WEIGHT, ESTIMATED kg (lb.)

Escalade	2583 (5694)
Escalade Hybrid	2776 (6120)
Escalade ESV	2705 (5963)
Escalade EXT	2698 (5949)

5639 (222.0) 2009 (79.1)

1049/993 (41.3/39.1)

1656/1659 (65.2/65.3)

1537/1582 (60.5/62.3)

INTERIOR FABRIC COLOURS

NUANCE LEATHER



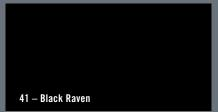
TEHĀMA ANILINE LEATHER







EXTERIOR COLOURS

















Exterior colours may be subject to change during the 2012 model year. Please check with your sales consultant or visit cadillac.ca for latest colour availability on Escalade.

The exterior and interior colours in this brochure are as close to the actual vehicle production colours as the printing process allows. For more accurate colour samples, ask your Cadillac sales consultant to see the dealer showroom vehicle colour display.

EXTERIOR/INTERIOR COLOUR COMPATIBILITY

INTERIOR COLOURS EXTERIOR COLOURS	Ebony with Ebony Accents	Cashmere with Cocoa Accents	Cocoa with Light Linen Accents ¹
41 — Black Raven	•	•	•
51 – Gold Mist Metallic ¹	•	•	•
58 — Black Ice Metallic*,1	•	•	•
89 — Crystal Red Tintcoat*,1,2	•	•	•
98 — White Diamond Tricoat*,3	•	•	•
GAN — Radiant Silver Metallic	•	•	•
GHA — Mocha Steel Metallic ¹	•	•	•
GTS — Xenon Blue Metallic ¹	•	•	•

* Available at extra cost.

WHEELS





B-22" x 9" 7-spoke chromed aluminum wheels (P56)

C-22" x 9" multi-spoke chromed aluminum wheels (S85)

 $D-22" \times 9"$ 7-spoke ultra-bright machined-finish aluminum wheels with painted accents (Q7L)



 $^{1-{\}sf Not}$ available on Escalade EXT.

^{2 —} Tintcoat is a premium two-layer paint application with the addition of a tinted clearcoat, lending the finish an extra depth and brightness.

^{3 -} Tricoat is a meticulous three-layer process that results in a dramatic hue-shifting colour reminiscent of a show-car finish.