

3097_Santa_Fe_2012_Online_Brochure_ENG.indd 1 11-10-12 11:22 AM



A VISUAL IDEA, BROUGHT TO LIFE.

In a design this pleasing to the eye, there are no extraneous lines or incomplete thoughts. The Santa Fe melds stunning curves with modern accents to strike the perfect balance of contemporary styling and state-of-the-art functionality. An available sunroof and rear spoiler give your Santa Fe added sportiness, and standard roof-rack side rails provide further utility. Standard alloy wheels maximize the Santa Fe's clean good looks, giving it a commanding presence on the road. And with power-adjustable heated exterior mirrors and available all wheel drive and fog lights, you can outfit your Santa Fe for even the most unpredictable weather.






3097_Santa_Fe_2012_Online_Brochure_ENG.indd 3 11-10-12 11:23 AM

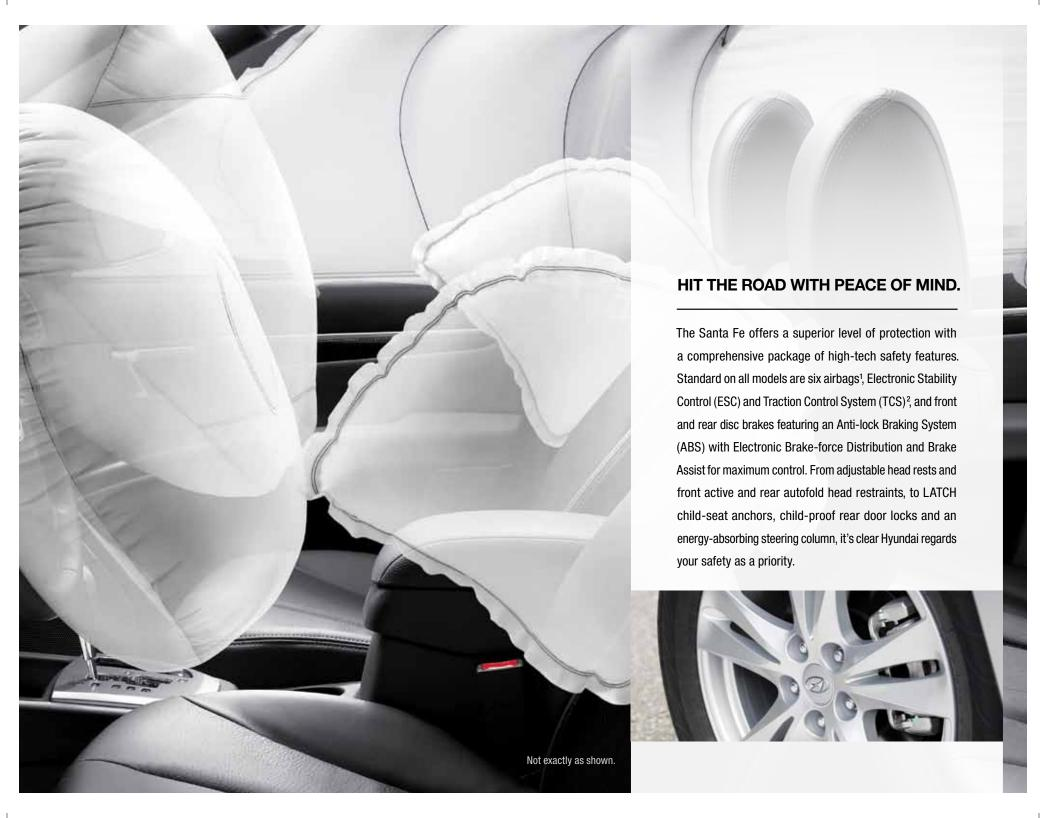


SLEEK, SOPHISTICATED AND SPACIOUS.

The smart design results in generous head, leg and shoulder room. Increased rigidity means a more sedan-like ride and a quieter cabin – perfect for enjoying the 6-speaker, 172W, AM/FM/XM®/CD/MP3 audio system, or the acoustic accuracy of the Limited's available 10 speaker, 605W Infinity® system with 6-CD changer. XM® Satellite radio (with 90 day trial) and an auxiliary input jack for MP3 players are standard on all models. The space-efficient design delivers ample room for people and cargo, and with fold-down second-row seats, you have access to 2,214L of valuable cargo space. The available 8 way power-adjustable driver's seat with power lumbar support proves the Santa Fe's interior is the result of thoughtful design.







2012 SANTA FE



Keep Safe Driving Well in Hand. To maximize convenience and safety, Bluetooth® Hands Free[†] mobile phone interface is now standard on all Santa Fe models. Combined with the standard steering wheel-mounted cruise and audio controls, your hands can stay safely on the wheel for better control and reaction time.



Styled All Around. The distinctive face features a chrome accented grille, and available fog lights sitting beneath combination wrap-around, jewelled projectorbeam headlamps. At back, the rear fascia contains highly visible and stylish combination tail lamps.



Airbags1. Get the added peace of mind provided by the advanced coverage of the Santa Fe's six airbags - dual front airbags, together with driver and passenger seat-mounted side-impact airbags and side-curtain, rollover-sensing, roof-mounted airbags.



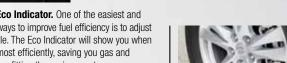
Under the Sun or the Night Sky. Things are looking up, thanks to an available power glass sunroof. Improved air circulation, enhanced cabin illumination and a cool view of the sky are yours with the simple touch of a button.



Fuel-Saving Eco Indicator. One of the easiest and most effective ways to improve fuel efficiency is to adjust your driving style. The Eco Indicator will show you when you're driving most efficiently, saving you gas and money while benefitting the environment.

Backup Camera for Safety. To help you spot children,

bikes, and other vehicles, the Limited's available



Alloys for Everyone. The 2.4L GL Premium, 3.5L GL Sport and Limited models make memorable first impressions with 18" 10-spoke alloy wheels, while the 2.4L GL and 3.5L GL come standard with 17" 5-split-spoke alloys.



Pure. Proficient and Powerful. When it comes to power, your options have never been better. The efficient and powerful 2.4L Theta II I4 or the available 3.5L Lambda II V6. Both are aluminum-constructed and come with Dual Continuously Variable Valve Timing (D-CVVT), making them fuel-efficient and clean-burning. They also deliver an impressive 175 and 276 horses respectively, for plenty of power when you need it.



covered with Hyundai.

100,000 KM COMPREHENSIVE LIMITED WARRANTY

THERE'S NO SUBSTITUTE FOR

The quality of our vehicles is equally matched by the quality of our warranty. Rest assured we stand proudly and confidently behind our vehicles to give you the ultimate

peace of mind with a 5 year/100,000KM comprehensive

limited warranty, one of the best backed warranties in

Canada. And now we also provide a Road Trip Planner

service, helping you prepare worry free trips. You're


PEACE OF MIND.

5-year/100,000 km Comprehensive Limited Warranty 5-year/100,000 km Powertrain Warranty 3 year Unlimited km Roadside Assistance^{††}



3097 Santa Fe 2012 Online Brochure ENG.indd 7 11-10-12 11:23 AM

EXTERIOR



INTERIOR



Choice of interior colour depends upon exterior selection. Due to print production process, the colours shown throughout the brochure may vary slightly from the actual hue. See your dealer for model applications and to view the Hyundai Colour Selector. Visit hyundaicanada.com or see you dealer for details. *Available on 3.5L Sport Model only.

ACCESSORIES



CARGO TRAY. Add years to the interior of your Hyundai by protecting it from spills and messy loads with a durable, custom-fit cargo tray.



RUBBER FLOOR MATS. Protect the interior of your Hyundai from everyday dirt and debris with custom-made floor mats. Remove carpet mats prior to installation.



CROSS RAILS. This durable, quick-locking cross rail system lets you transport cargo easily, without sacrificing interior room. Remove when not in use.



FRONT BUMPER GUARD. Add style to your vehicle and protect the front bumper with a polished stainless steel bumper guard.



MUD GUARD KIT. Custom-fit mud guards keep the dirt and debris of everyday driving where it belongs.



PLASTIC HOOD PROTECTOR. Prevent dents and scratches caused by road and vehicle debris with an attractive plastic hood protector.



RUNNING BOARDS. Getting in and out of your vehicle is easy with a set of durable running boards.



SIDE STEPS. Stylish and functional, polished stainless steel side steps will add a rugged look to your vehicle.



SIDE VISORS. A New style side visor installs easily in the window channel with no unsightly exterior tape. Helps keep the elements out of the vehicles interior, including snow and rain.



TRAILER HITCH KIT. Designed to meet all your towing needs, a Hyundai hitch can accommodate a wide variety of hitch-mounted accessories. Kit includes: trailer hitch, ball mount and end cap. Chrome ball shown not included.

2.4L GL STANDARD EQUIPMENT:	3.5L GL INCLUDES 2.4L GL	
2.4L, 175 hp, 16-valve, DOHC, 4-cylinder Theta II Engine	STANDARD EQUIPMENT PL	
with Dual Continuously Variable Valve Timing (D-CVVT) 17" Alloy Wheels	3.5L, 276 hp, 24-valve, DOHC, 6-cylinder Lambda II Engin with Dual Continuously Variable Valve Timing (D-CVVT)	е
4-wheel Disc Brakes	6-speed Automatic Transmission with SHIFTRONIC®	
6-speed Manual Transmission	Fog Lights	
Airbags1: Dual Front Airbags, 2 Seat-mounted Side-impact,	Illuminated Sunvisor	
2 Roof-mounted Side Curtains with Rollover Sensor	Heated Front Seats	
Air Conditioning with Manual Temperature Controls and	Trip Computer	
2nd-row Ventilation Ducts	Towing Prep Package – Hitch and Accessories Not Include	de
AM/FM/XM®/CD/MP3 6-Speaker Audio System with 3-month XM® Trial Subscription	3.5L GL SPORT INCLUDES 3.5L GL EQUIPMENT PLUS:	
Anti-lock Braking System (ABS) with Electronic Brake-force	18" Alloy Wheels	
Distribution (EBD) and Brake Assist (BA)	Leather-wrapped Steering Wheel and Gear Shift Knob	
Bluetooth® Hands Free [†] Phone System	Power Glass Sunroof with One-touch Open	
Centre Console Armrest with Storage and Dual Cupholders	Rear Spoiler	
Cruise Control	Cloth Seats with Leather Bolster	
Driver's and Front Passenger's Vanity Mirrors with Extensions	Driver's 8-way Power-adjustable Seat with Power-adjusta Lumbar Support	ab
ECO Indicator (A/T)	Electro-chromic Auto-dimming Rearview Mirror	
Electronic Stability Control (ESC) with Traction Control	with Compass	
System (TCS) ²	Optional: On Demand All-wheel Drive System	
Four 12-volt Outlets	3.5L LIMITED INCLUDES 3.5L GL	
iPod®/USB and Aux. Audio Input Plug	EQUIPMENT PLUS:	
Map Lights	Air Conditioning with Dual-zone Automatic Temperature Controls and CleanAir Ionizer	
Power Windows with Driver's Auto Up/Down	All-wheel Drive	
Remote Keyless Entry with Alarm	Automatic Light Control	
Roof-rack Side Rails	Body Colour Door and Rear Liftgate Handles with	
Front, Multi-adjustable Bucket Seats with Active Head Restraints and Driver's Manual Lumbar Support	Chrome Inserts	
2nd-row, 60/40 Split Fold-flat with Height-adjustable Head	Cargo Area 115-Volt Outlet	
Restraints	Deluxe Door Sill Scuff Plate – Metal Grain with	
Steering Wheel-mounted Audio Controls	Santa Fe Imprint	
Tilt-and-telescoping Steering Wheel	HomeLink® Transceiver	
Windshield Wiper De-icer	Infinity® Logic 7® AM/FM/XM®/6-CD Changer/MP3 10-speaker Audio System	
Woodgrain Interior Accents	4-way Power-adjustable Passenger Seat	
Optional: 6-speed Automatic Transmission with SHIFTRONIC®	Leather Seats	
2.4L GL PREMIUM INCLUDES 2.4L GL	3.5L LIMITED WITH NAV INCLUDES 3.5L LIMITIED	
STANDARD EQUIPMENT PLUS: 6-speed Automatic Transmission with SHIFTRONIC®	EQUIPMENT PLUS:	
n-suppu Autonalic transmission with Shirt Bullin."		

Premium AM/FM/XM®/CD/MP3 Audio System with

High-resolution Touch Screen Navigation System⁽⁾

Subwoofer and Amplifier

Rearview Camera

6-speed Automatic Transmission with SHIFTRONIC®

Power Glass Sunroof with One-touch Open

Optional: On Demand All-wheel Drive System

18" Alloy Wheels

Heated Front Seats

Fog Lights

Trip Computer

		2.4	2.4	3.5	3.5	3.5	
MECHANICAL							
Engine Type	16-valve, DOHC, I4 with Dual Continuously Variable Valve Timing (D-CVVT)	S	S	-	-	-	
	24-valve, DOHC, V6 with Dual Continuously Variable Valve Timing (D-CVVT)		_	S	S	S	5
Displacement	2.4L (2,359cc)	S	S	-	-	-	
Displacement	3.5L (3,470cc)	-	-	S	S	S	9
Bore & Stroke (mm)	88 mm x 97 mm	S	S	-	-	-	
Dore & Stroke (IIIII)	92 mm x 87 mm	-	-	S	S	S	9
Compression Ratio	10.5:1	S	S	-	-	٠	
Compression natio	10.6:1	-	-	S	S	S	
Horsepower @ RPM	175 @ 6,000 RPM	S	S	٠		J	•
norsepower @ nr w		-	-	S	S	S	,
T (II- 4) @ DDM	276 @ 6,300 RPM		S	٠ -	٠ -	٥ -	•
Torque (lb-ft) @ RPM	169 lb-ft @ 3,750 RPM	S		S	S	S	
F.I	248 lb-ft @ 5,000 RPM	-	-				5
Exhaust	Two Side by Side	S	S	S	S	S	9
Variable Intake System (VIS)	N. T. N. D. I	S	S	S	S	S	,
Maximum Towing Capacity (kg)	with Trailer Brake: 907	S	S	-	-	-	
	1,587	-	-	S	S	-	5
	without Trailer Brake: 749	S	S	S	S	S	,
TRANSMISSION AND DRIVE SYST	EM						
6-speed Manual		S	-	-	-	-	
6-speed Automatic w/ OD Lock-up To	orque Converter	0	S	S	S	S	9
SHIFTRONIC® (A/T only)		0	S	S	S	S	9
Drive Configuration	FWD	S	S	S	S	-	
•	AWD	-	0	0	0	S	9
Brakes	Front: Ventilated Disc, Single Piston	S	S	S	S	S	9
	Rear: Solid Disc, Single Piston	S	S	S	S	S	9
	ABS with Electronic Brake-force Distribution (EBD)	-	Ī	Ī	Ĭ	Ĭ	
	and Brake Assist (BA)	S	S	S	S	S	9
Battery	54 AH	S	S	S	S	S	9
Alternator	13.5V/110A	S	S	-	-	-	
	13.5V/150A	-	-	S	S	S	9
Ignition	Electronic/Distributorless	S	S	S	S	S	5
Frame Construction	Unitized Body	S	S	S	S	S	9
Suspension	Front: Twin-tube Gas-filled MacPherson Struts with						
	Stabilizer Bar	S	S	S	S	S	9
	Rear: Multi-link with Stabilizer Bar and Gas Shock Absorbers	S	S	S	S	S	9
Tires	P235/65R17	S	-	S	_	-	
	P235/60R18	-	S	-	S	S	9
Wheels (Aluminum Alloy)	17" x 7"	S	_	S	_		
,	18" x 7"		S	-	S	S	9
EXTERIOR					i		
	Micro Poof mounted	C	C	C	c	C	,
Antenna Pady Sida Maulding	Micro, Roof-mounted	S S	S S	S S	S S	S S	5
Body Side Moulding	Dark Grey	S	S	S	S	S	3
Bumpers (Front/Rear)	Body Colour	_	_	-		-	_
Defroster	Rear Window, Electronic with Timer	S	S	S	S	S	
Fog Lights	Front	-	S	-	S	S	3
Glass	Tinted	S	S	S	S	S	9
	Rear Windows, Privacy	S	S	S	S	S	3
Handles	Door and Liftgate, Body Colour	S	S	S	S	-	
	Door and Liftgate, Body Colour with Chrome Inserts	-	-	-	-	S	3

3097_Santa_Fe_2012_Online_Brochure_ENG.indd 10 11-10-12 11:24 AM

		2.4L GL	2.4L GL PREMIUM	3.51. G1	3.5L GL SPORT	3.5L LIMITED	3.5L LIMITED WITH NAV
EXTERIOR (CONTINUED)							
Headlights	Projector-beam	S	S	S	S	S	S
	Auto Light Control	-	-	-	-	S	S
Mirrors	Body Colour, Power-adjustable, Heated with Timer	S	S	S	S	S	S
Rear Spoiler		-	-	-	S	S	S
Roof-rack Side Rails		S	S	S	S	S	S
Sunroof	Power Tilt-and-slide One-touch Open	-	S	-	S	S	S
Wiper De-icer	Front Windshield	S	S	S	S	S	S
INTERIOR							
Air Conditioning	Manual Temperature Control	S	S	S	S	-	-
	Dual-zone Automatic Temperature Controls with						
	CleanAir Ionizer	-	-	-	-	S	S
	2nd-row HVAC Vents (B Pillar-mounted)	S	S	S	S	S	S
Audio Systems	AM/FM/XM®/CD/MP3 with 6 Speakers	S	S	S	S	-	-
	Infinity® Logic 7® AM/FM/XM®/6-CD Changer/MP3 10-speaker Audio System with 11-channel, 605-watt Infinity® External Amplifier	_	_	_		S	_
	Premium AM/FM/XM®/CD/MP3 with Subwoofer and 360-watt External Amplifier	_		_		_	S
Navigation System® with 6.5" High-resol	•	-	-	-	-	-	S
iPod®/USB and Aux. Input Plug		S	S	S	S	S	S
Bluetooth® Hands Free® Phone System		S		S			S
Console	Centre Armrest with Storage and Illuminated Cupholders	S			S	S	S
Cruise Control	Steering Wheel-mounted	S	S	S	S	S	S
Cupholders	Front Centre Console (2), Rear Centre Armrest (2), Doors (4)	S	S		S		S
DC Power Outlet	(12V) Centre Stack-mounted (2), Rear of Centre Console (1), Rear Cargo Area (1)	S	s	S	S	S	S
Door Trim	Cloth with Map Pocket	S	S	S	S	-	-
	Simulated Leather with Map Pocket	-	-	-	-	S	S
Gauges	Speedometer, Temperature, Fuel, Tachometer, Odometer, Trip Odometer	S	S	S	S	S	S
Illumination	Map Lights, Central Dome with Delay, Glove Box, Hazard, Ignition Key Cylinder Surround	S	S	S	S	S	S
Mirrors	Rearview, Manual Day/Night	S	S	S	-	-	-
	Electro-chromic Auto-dimming Mirror with Compass	-	-	-	S	S	S
	Integrated HomeLink® Transceiver	-	-	-	-	S	S
Power Door Locks	Auto-locking Feature Enabled by Dealer	S	S	S	S	S	S
Power Windows	With Driver's Auto Up/Down	S	S	S	S	S	S
Scuff Plates	Door Sill, Deluxe (Metal Grain*)	S	S		S	S*	S*
Seats (Front)	Multi-adjustable Bucket Seats	S	S	S	S	S	S
	Driver's Seat Manual-adjustable with Lumbar Support	S	S	S	-	-	-
	Driver's Seat 8-way Power-adjustable with Lumbar Support	-	-	-	S	S	S
	Front Passenger 4-way Power-adjustable	-	-	-	-	S	S
	Heated Front Seats	-	S	S	S	S	S
Seats (2nd Row)	60/40 Split Bench	S		S		S	S
Seat Trim	Cloth	S	S	S	-	-	-
	Cloth with Leather Bolster	-	-	-	S	-	-
	Leather	-	-		-	S	S
Steering Wheel	Tilting	S	S	S	S	S	S
	Telescoping	S			S		

				2.4L GL	2.4L GL PREMIUM	3.5L GL	3.5L GL SPORT	3.5L LIMITED	3.5L LIMITED
INTERIOR (CONTINUED)				Ž.	7	e,	e,	ਲ	Fi :
Steering Wheel	Leather-wrapped				-	-	S	S	S
	Steering Wheel-n	nounted Audio Contro	ols	S	S	S	S	S	S
Trip Computer				-	S	S	S	S	S
SAFETY									
Airbags¹	Dual Front			S	S	S	S	S	S
	Front Seat-mount	ed Side-impact		S	S	S	S	S	S
	Roof-mounted Sid	le-curtain Airbags w	th Roll-over Sensor	S	S	S	S	S	S
Active Front Head Restraints				S	S	S	S	S	S
Alarm System	Anti-theft System	Integrated with Rem	ote Keyless Entry	S	S	S	S	S	S
Brakes		System (ABS) with E							
		ibution (EBD) and Br	ake Assist (BA)	S	S	S	S	S	S
Child Safety	Child-proof Rear I			S	S	S	S	S	S
	Child-seat LATCH	System		S	S		S	S	S
Crumple Zones	Front and Rear			S	S	S	S	S	S
Door Locks	Remote Keyless E	•		S	S	S	S	S	S
Electronic Stability Control (ESC) wit	th Traction Control Syst	em (TCS) ²		S	S	S	S	S	S
Ignition Immobilization System**				S	S	S	S	S	S
Power Window Lock-out Button				S	S	S	S	S	S
Rearview Camera				-	-	-	-	-	S
Restraint Systems	•	Shoulder Belt Height		S	S	S	S	S	S
		oners, Force Limiters		S	S	S	S	S	S
	2nd Row: 3-point	Seatbelts (all position	is)	S	S	S	S	S	S
DIMENSIONS									
	Exterior (mm)	Interior (mm)	1st Row		2nd		N		
Wheelbase	2,700	Head Room	1,021			005			
Length	4,676	Leg Room	1,082			34			
Height	1,725	Hip Room	1,417			397			
Width	1,890	Shoulder Room	1,511		1,4	188			
Tread Width (Front/Rear)	1,615/1,620								
Turning Diameter (m)	10.79								
Turns, Lock-to-lock	3.02								
Fuel Tank (L)	68								
FUEL CONSUMPTION ESTIMATES	(L/100KM)^	FWD	AWD						
2.4L 6-speed Manual Transmission (CITY/HWY)	11.0/7.7	-						
2.4L 6-speed Automatic Transmissio	n (CITY/HWY)	10.4/7.2	10.6/8.0						
3.5L 6-speed Automatic Transmissio	n (CITY/HWY)	10.2/7.6	10.6/7.7						
STANDARD WARRANTY									
Coverage	One of Canada's b	est warranties							
		Comprehensive Lim	ted Warranty [†]	S	S	S	S	S	S
			•						S
	•		•	S			S		S
	•	Powertrain Warrant km Roadside Assista	•	S S		S S			
		S = Stan	dard 0 = Optiona	al	_	= N	lot A	lvail	ahl

3097_Santa_Fe_2012_Online_Brochure_ENG.indd 11 11-10-12 11:24 AM



3097_Santa_Fe_2012_Online_Brochure_ENG.indd 12 11-10-12 11:24 AM