







## THE LEGEND GROWS. THE CITROËN BERLINGO: IT'S THE LATEST CHAPTER IN A LEGEND AND THE NEWEST VERSION OF A FAMOUSLY HARD WORKING, PRACTICAL AND COMFORTABLE VAN.

NOW THE LEGEND GROWS FURTHER, BECAUSE THE CITROËN BERLINGO IS BIGGER WHERE IT REALLY COUNTS, MORE ACCOMMODATING AND MORE SECURE. IT'S ALSO MORE STYLISH, WITH A SMOOTH PROFILE, FLOWING LINES AND TOUGH WRAP AROUND BUMPERS – NOT TO MENTION THAT BOLD, INSTANTLY RECOGNISABLE DOUBLE CHEVRON GRILLE – A LEGEND DESERVES NOTHING LESS.

> CONTENTS: 2 THE LEGEND GROWS 4 LOADSPACE 6 EVERYDAY FEATURES 8 CABIN FEATURES 10 ENVIRONMENTAL 11 SAFETY 12 RANGE OVERVIEW 14 OPTIONS 16 ACCESSORIES 17 COLOUR, TRIM & WHEEL OPTIONS 18 EQUIPMENT SPECIFICATION 19 TECHNICAL SPECIFICATION 20 ENVIRONMENTAL COMMITMENT 21 CARE, FINANCE & INSURANCE 22 GLOSSARY 23 DIMENSIONS





# **SPACE STORY.** YOU'RE IN UNEXPLORED TERRITORY WITH THE CITROËN BERLINGO'S LOAD VOLUME AND SUPER-FLEXIBLE CAPACITY. UP TO 851KG PAYLOAD AND A SERIOUSLY USEFUL 4.1 CUBIC METRES OF INNER SPACE ON PANEL VANS.

VITALLY, THIS MEANS THAT TWO EUROPALLETS CAN BE LOADED STRAIGHT IN. WE DON'T HAVE TO TELL YOU HOW MUCH EASIER LIFE HAS JUST BECOME...







## ACCESSING THIS INNER WORLD IS MADE EASY BY REAR DOORS THAT SWING OUT TO LEAVE A YAWNING 180 DEGREE OPENING – PERFECT FOR BACKING RIGHT UP TO LOADING BAYS.

## > EVERYTHING IN ITS PLACE

The Citroën Berlingo features numerous load retention configurations, so whatever you need to transport, you can do so safely with minimal hassle. SPARK OF INNOVATION


n the Citroën Berlingo LX and XTR+ models you also get a removable and rechargeable torch that's always there when you need it – such as vhen you're looking for tools in the pitch dark. It's pure original thinking.





### > THE BULKHEAD

A range of bulkheads are available, including an easy to configure half-height steel bulkhead with removable panel. This helps you divide up the loadspace how you need to – this is modularity at its very best.





## > SECURE AND PROTECTED

The Citroën Berlingo's load space features six chrome-plated anchorage points and LX and XTR+ models have a tough synthetic floor cover to shrug off scuffs.



## > MAKE SHORT WORK OF LONG LOADS

Place the removable bulkhead panel behind the driver's seat, fold forward the passenger seat and you've freed up enough space to take really long, awkward loads.

## **IT'S YOUR STORY.** THE CITROËN BERLINGO IS INGENIOUSLY FLEXIBLE SO THAT ANYTHING YOU NEED TO LOAD AND CARRY CAN BE SWALLOWED WITHOUT A HEADACHE.

A BIG, UNINTERRUPTED LOAD FLOOR AND A CABIN PACKED WITH NEAT MODULAR FUNCTIONS MEAN THAT THIS IS A HARD WORKING VAN THAT ADAPTS TO YOUR NEEDS. FOR ULTIMATE EASY LOADING, OPTIONAL OFFSIDE OR NEARSIDE SLIDING SIDE LOADING DOORS ARE AVAILABLE.

### > BLUE SKY THINKING

The optional opening roof flap on L1 versions allows you to carry awkward long loads whilst keeping all doors securely locked.

### > REINVENTING THE SEAT

The Citroën Berlingo LX and XTR+'s modular EXTENSO® cabin is truly in the Citroën innovative tradition.

### > MOBILE OFFICE

The middle seat backrest can be folded forward to provide you with a desk on the move, whilst the passenger seat base folds up cinema-style to accommodate a fragile load in the footwell. You can fold the passenger seat completely flat to take on a load up to 3m on L1 versions and 3.25m on L2 versions.

### > CREW VAN

If you need to transport extra personnel, the Citroën Berlingo Crew Van offers maximum flexibility. Its ingenious design features a rear bench seat and headrests for three crew members with an integrated protective mesh upper bulkhead, separating them from the load area behind. If unoccupied, the bench can be folded fully and tipped on end as the bulkhead slides forward. This creates a bulkhead behind the front seats, protecting the front passengers and opening up the load area to 3.35m<sup>3</sup>.





## WORK IN YOUR COMFORT ZONE. GET BEHIND THE WHEEL OF YOUR NEW CITROËN BERLINGO AND YOU'LL QUICKLY APPRECIATE THE TACTILE QUALITY AND FINISH OF YOUR SURROUNDINGS.

BIG ON COMFORT, THIS IS A SERIOUS WORK SPACE, WITH ERGONOMIC EFFICIENCY BRINGING YOU A PERFECTLY PLACED GEAR LEVER, HEIGHT AND REACH ADJUSTABLE STEERING WHEEL AND A HEIGHT-ADJUSTABLE DRIVER'S SEAT STANDARD ON ALL MODELS. NATURALLY THIS COMFORT ZONE IS ALSO HIGHLY PRACTICAL. FROM THE GLOVE BOX TO AN UNDER-SEAT DRAWER, YOU'LL FIND THERE'S A PLACE FOR EVERYTHING.

### > INSTANT ACCESS

A storage compartment under the driver's seat is ideal for those items that you need to access fast.



## > YOU'RE IN CONTROL

The multi-function on-board trip computer is linked to the audio system and brings you information such as distance travelled or average fuel consumption. An optional integral hands-free Bluetooth® system with USB Box lets you make and receive calls without your eyes leaving the road.





### > FOR YOUR EYES ONLY

### > I.V.E. AT WORK

The RDS stereo radio/CD player is MP3 compatible and can be linked to a 5-CD autochanger that's available as an accessory. Speakers are mounted in the front doors. Make In Van Entertainment part of your working day.

## > BETWEEN THE SEATS

Standard on X models is a quickly removable 13 litre storage compartment that sits between the front seats.



## > EVERYTHING IN ITS PLACE

The Citroën Berlingo features a 4.1 litre glove box behind the steering wheel – practical and perfectly placed.



## > OVER AND ABOVE The full width overhead parcel shelf is tailor-made for folders and paperwork and easy to access.



## > AT YOUR FINGERTIPS

Around the height and reach adjustable steering wheel are grouped quickly accessible controls and plenty of useful stowage spaces.

## > YOUR ENVIRONMENT

Choose air conditioning for the right temperature throughout the seasons.



## THE BALANCE OF POWER. EACH CITROËN BERLINGO BRINGS YOU A BALANCE OF PERFORMANCE, RELIABILITY AND ECONOMY.


BUT OUR CHOICE OF 1.6i 16V 90HP PETROL OR 75HP AND 90HP HDi DIESEL ENGINES DON'T ONLY WORK FOR YOU: THEY WORK HARD TO MINIMISE ENVIRONMENTAL IMPACT TOO, AS YOU WOULD EXPECT FROM A MANUFACTURER WHOSE ENVIRONMENTAL CREDENTIALS ARE AMONGST THE VERY BEST.

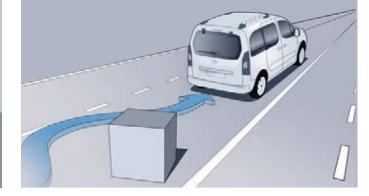


## **THE SAFETY EXPERT.** CITROËN BERLINGO SPECIALISES IN YOUR SAFETY. IT'S PACKED WITH TECHNOLOGY – BOTH STANDARD AND OPTIONAL – THAT'S WORKING HARD ON YOUR BEHALF.

THERE'S CRUISE CONTROL WITH DRIVER ADJUSTABLE SPEED LIMITER, ANTI-LOCK BRAKING SYSTEM (ABS), ELECTRONIC BRAKEFORCE DISTRIBUTION (EBD) AND ELECTRONIC STABILITY PROGRAMME (ESP). SAFE, ADVANCED, PIONEERING, A PROTECTIVE WORK MATE: IN OTHER WORDS A CITROËN VAN.







## > GOOD START

The Hill Start Assist function makes smooth, safe hill starts a certainty. Linked to the optional Electronic Stability Programme (ESP), it holds your vehicle long enough for you to shift from brake to accelerator and get going.

### > AIRBAGS

A driver's airbag is standard on all models and up to three additional airbags can be specified, giving both front and lateral protection. In EXTENSO<sup>®</sup> versions, an optional double airbag looks after your passengers in the event of an impact.

## > ANTI-LOCK BRAKING SYSTEM (ABS)

With car-like roadholding and Anti-lock Braking System (ABS) as standard, the Citroën Berlingo is designed to keep you out of danger in all conditions.



## WHICH CITROËN BERLINGO? THAT'S YOUR BUSINESS. THERE ARE NO COMPROMISES IN THE FANTASTIC CITROËN BERLINGO RANGE, SIMPLY CHOICES. YOU'LL KNOW WHICH SPEC IS RIGHT FOR YOUR NEEDS.



THERE ARE THREE MODELS TO CHOOSE FROM – X, LX AND XTR+. WHICHEVER YOU GO FOR YOU'LL GET ABS, VARIABLE POWER ASSISTED STEERING, HEIGHT AND REACH ADJUSTABLE STEERING WHEEL AND PLENTY MORE BUSINESS FOCUSED EQUIPMENT. TO MAKE A CITROËN BERLINGO YOUR CITROËN BERLINGO, WE ALSO OFFER NUMEROUS OPTIONS, ALL DESIGNED TO MAKE WORK ON THE MOVE EASIER, MORE ENJOYABLE AND EXTRA EFFICIENT.

## > CITROËN BERLINGO X SPECIFICATION INCLUDES:

- ABS
- Driver's airbag
- Variable power assisted steering
- RDS stereo radio/MP3 compatible CD player
- Two asymmetrical unglazed rear doors (Panel Van only)
- Multi-function on-board trip computer
- Two individual front seats
- Open backed cab (Platform Cab only)
- Standard Equipment Pack central locking and front electric windows
- Fully folding, three-passenger rear bench seat with integrated, sliding mesh upper bulkhead (Crew Van only)
- Twin unglazed sliding side loading doors (Crew Van only)

## > CITROËN BERLINGO LX SPECIFICATION IN ADDITION TO X INCLUDES:

- Super Plus Pack high-frequency multi-function plip remote control central locking with deadlocks, front electric windows with 'one-touch' operation and anti-pinch and electrically adjustable and heated door mirrors
- EXTENSO® modular foldable passenger bench seat
- Nearside sliding side loading door
- Offside sliding side loading door (L2 versions only)
- 15" steel wheels with 'Moyo' wheel covers (set of four)



|                                  | × | Ľ | XTR+ |
|----------------------------------|---|---|------|
| PETROL ENGINE AVAILABILITY       |   |   |      |
| 625 L1 1.6i 16V 90hp Panel Van   | • | • |      |
| DIESEL ENGINE AVAILABILITY       |   |   |      |
| 625 L1 1.6HDi 16V 75hp Panel Van | • | • |      |
| 625 L1 1.6HDi 16V 90hp Panel Van | • | • | •    |
| 850 L1 1.6HDi 16V 90hp Panel Van | • | • |      |
| 750 L2 1.6HDi 16V 90hp Panel Van | • | • |      |
| 725 L2 1.6HDi 16V 90hp Crew Van  | • |   |      |
| 1.6HDi 16V 90hp Platform Cab     | • |   |      |

> CITROËN BERLINGO XTR+ SPECIFICATION IN

• Reinforced Mobility Pack - limited-slip differential, raised suspension,

underbody protection and Michelin Synchrone 4x4 tyres (set of four plus

ADDITION TO LX INCLUDES:

one spare)



## MAKING YOUR CITROËN BERLINGO A PRECISION INSTRUMENT. CREATE A LOADSPACE THAT MEETS YOUR NEEDS TO THE MILLIMETRE. BE SAFER OR MORE SECURE. ADD COMFORT... CITROËN BERLINGO BRINGS YOU MANY WELL THOUGHT OUT OPTIONS. YOU CAN DECIDE PRECISELY WHAT GOES INTO YOURS.

## > BULKHEADS


A hard working van must carry loads safely, securely and effortlessly. The Citroën Berlingo offers a range of bulkheads, including the standard ladder frame (A), a half-height full width steel bulkhead and a modular bulkhead (B+C) which separates the load compartment from the cabin. The upper mesh grille provides substantial protection for the driver and passengers, even when carrying a variety of small items. The removable panel is easily stored (C) to accommodate loads up to 2.5 metres long.



## > TWIN SLIDING SIDE LOADING DOORS

Choose the twin sliding side loading door option and you create a Citroën Berlingo with total accessibility. Its generous load space will be that much easier to use – from just about any angle.





## > REAR PARKING SENSORS

Parking your van shouldn't add to the burden of a busy day. Optional rear parking sensors let you manoeuvre safely and quickly into the tightest spots, fully aware of hidden obstacles. Job done.



> VISIBILITY PACK

Safe progress is enhanced by

optional automatic rain-sensitive

windscreen wipers and automatic

illumination of headlamps. As

weather conditions change, the

Citroën Berlingo looks after you.

|   |  |  | Z  |                       |                                      |  |
|---|--|--|--|-----------------------|--------------------------------------|--|
|   | [1                                       | L2                                       | L2 CREW VAN                              | PLATFORM CAB          | 2                                    |  |
| OPTION SUMMARY  |  |  |  |                       |                                      |  |
| Converter Pack - reinforced battery, reinforced alternator and reinforced body systems  | o  | o  | o  | •                     | ο                                    |  |
| interface (multiplex wiring core)   |  |  |  | . (0. (0              |                                      |  |
| Bluetooth® system<br>Bluetooth® system with USB Box   | o <sup>1/2/3</sup><br>o <sup>2/3/4</sup> | o <sup>1/2/3</sup><br>o <sup>2/3/4</sup> | o <sup>1/2/3</sup><br>o <sup>2/3/4</sup> | o <sup>1/2/3</sup>    | o <sup>1/2</sup><br>o <sup>2/4</sup> |  |
| Hard plastic floor protection in load compartment   | 02/3/4                                   | 02/ 3/4                                  | 0 <sup>2/ 3/4</sup>                      | 0 <sup>2/ 3/4</sup>   | 0 <sup>2/4</sup>                     |  |
| Visibility Pack - automatic rain-sensitive windscreen wipers, automatic illumination of<br>headlamps, heat-reflecting windscreen and front fog lights   | <b>o</b> <sup>3</sup>                    | <b>o</b> <sup>3</sup>                    | <b>o</b> <sup>3</sup>                    | <b>0</b> <sup>3</sup> | 0                                    |  |
| Front passenger's airbag  | 0  | ο  | 0  | 0                     | 0                                    |  |
| Front lateral and front passenger's airbags   | 0  | ο  | 0  | 0                     | 0                                    |  |
| Roof flap   | o <sup>5/6</sup>                         |  |  |                       | <b>0</b> <sup>6</sup>                |  |
| Two asymmetrical glazed rear doors with rear wiper  | 0  | 0  |  |                       | 0                                    |  |
| Nearside sliding side loading door  | 0  |  |  |                       | •                                    |  |
| Offside sliding side loading door   |  |  |  |                       | <b>0</b> <sup>6</sup>                |  |
| Twin sliding side loading doors   | <b>0</b> <sup>6</sup>                    | •  | •  |                       |                                      |  |
| Removable half-height steel bulkhead  | 0  | 0<br>0                                   |  |                       | 0                                    |  |
| Removable half-height steel bulkhead with upper mesh grille<br>Removable half-height steel bulkhead with removable panel  | 0<br>0                                   | 0  |  |                       | 0                                    |  |
| Removable half-height steel bulkhead with upper mesh grille and removable panel   | 0  | 0  |  |                       | 0                                    |  |
| Air conditioning with heat-reflecting windscreen  | 0 <sup>3</sup>                           | 0 <sup>3</sup>                           | 0 <sup>3</sup>                           | <b>o</b> <sup>3</sup> | 0                                    |  |
| Cruise control with driver adjustable speed limiter   | 0  | 0  | 0  | 0                     | 0                                    |  |
| Rear parking sensors  | 0  | ο  | 0  |                       | 0                                    |  |
| Electronic Stability Programme (ESP) with traction control and Hill Start Assist function and passenger's airbag  | <b>o</b> <sup>3</sup>                    | <b>o</b> <sup>3</sup>                    | <b>o</b> <sup>3</sup>                    |                       | 0                                    |  |
| Grip Control Electronic Stability Programme (ESP) with 5-mode traction control,<br>Hill Start Assist function and passenger's airbag  |  |  |  |                       | 0                                    |  |
| Plus Pack - high-frequency multi-function plip remote control central locking,<br>front electric windows with 'one-touch' operation and anti-pinch and<br>electrically adjustable and heated door mirrors                             | o  | o  | o  | o                     |                                      |  |
| Super Plus Pack - high-frequency multi-function plip remote control central locking with<br>deadlocks, front electric windows with 'one-touch' operation and anti-pinch and electrically<br>adjustable and heated door mirrors        | o  | o  | o  | ο                     | •                                    |  |
| Alarm Pack - anti-theft alarm, high-frequency multi-function plip remote control central locking with deadlocks, front electric windows with 'one-touch' operation and anti-pinch and electrically adjustable and heated door mirrors | o  | o  | o  |                       |                                      |  |
| Anti-theft alarm  |  |  |  |                       | 0                                    |  |
| Electrically foldable door mirrors  |  |  |  |                       | 0                                    |  |
| Metallic/Pearlescent paint  | 0  | 0  | 0  | 0                     | 0                                    |  |
| Special order paint   | 0  | 0  | 0  | 0                     | 0                                    |  |
|   |  |  |  |                       |                                      |  |

• Standard equipment

o Optional factory fitted equipment

1 Available until end of June 2009.

2 Mobile phone compatibility can vary by phone manufacturer. Please consult your Dealer for further phone compatibility information. 3 Includes Plus Pack.

4 Available in the second half of 2009.

5 Includes nearside sliding side loading door. 6 Roof flap and twin sliding side doors or offside sliding side door are

not compatible.

XTR+

Ξ

0

o<sup>1/2</sup>

o<sup>2/4</sup>

٠

0

0

0 **0**<sup>6</sup>

0 • **0**<sup>6</sup>

0

0

0 0

0

0

0

0

٠

0

0

0

0

Ы

0

**o**<sup>1/2</sup>

**o**<sup>2/4</sup>

٠

0

0

0

0

٠

0 0

0

0

0

0

0

0

0

٠

0

0

0

0



## ADD LUXURY, ADD PRACTICALITY, ADD INDIVIDUALITY. CITROËN BERLINGO ACCESSORIES MAKE YOUR BUSINESS TRANSPORT PERSONAL.

FROM MUDFLAPS TO EXTRA STORAGE, YOU'LL FIND THE ENHANCEMENTS YOU NEED IN A DIVERSE RANGE.

Visit www.accessories.citroen.co.uk to view the full range of Citroën Berlingo accessories.







> ROOF RACKS & ROOF RACK LOAD ROLLER

Expand your Citroën Berlingo's carrying capacity and take the strain out of awkward, heavy loading with these inspired labour saving accessories.



## > WINDOW PROTECTION GRILLES

Durable secure rear window protection grilles protect your precious cargo.

## > FIXED SWAN NECK TOWBALL

Designed to deliver the highest standards of safety and strength, this towing system expands your Citroën Berlingo's legendary versatility.



> FRONT & REAR MUDFLAPS

Made to measure mudflaps protect bodywork and enhance safety in poor weather.







> RUBBER MATS (FRONT PAIR)

A pair of heavy duty rubber mats protects your Citroën Berlingo's floor from muddy boots or wear and tear.



## WHAT COLOUR SHOULD A LEGEND BE? YOU'LL KNOW WHEN YOU SEE IT. IT'S TIME TO MAKE THE CITROËN BERLINGO YOUR OWN.




Polar White

Black

Passion Red

Iron Grey (pearlescent)

Arctic Steel (metallic)



Please note: Colours and pictures shown are for illustration purposes only. Please consult your Dealer for definitive colour and trim/upholstery details.

| CITROËN  |   |                            | >                          | ×                     |                                 |   | - LX                  | XTR+        |   |                                       | ;                        | ×           |   | >   | 5                                    | XTR+   |
|--|---|----------------------------|----------------------------|-----------------------|---------------------------------|---|-----------------------|-------------|---|---------------------------------------|--------------------------|-------------|---|---|--------------------------------------|--|
| BERLINGO<br>EQUIPMENT &<br>TECHNICAL   |   | 1                          | 12                         | L2 CREW VAN           | PLATFORM CAB                    | 1 | 12                    | Ц           |   | Ð                                     | 12                       | L2 CREW VAN | PLATFORM CAB                            | 1   | 12                                   | 5  |
| SPECIFICATION  | SAFETY & SECURITY   |                            |                            |                       |                                 |   |                       |             | DRIVER INFORMATION  |                                       |                          |             |   |   |                                      |  |
|  | ABS<br>Driver's airbag<br>Front bumper reinforcement bar<br>Heightradjustable seat belts<br>High level third brake light<br>Rear fog light with twin reversing lights<br>Transponder immobiliser<br>Front seat belt pre-tensioners with force-limiters<br>Ladder frame bulkhead<br>Standard Equipment Pack - central locking and front electric windows<br>Super Plus Pack - high-frequency multi-function plip remote control central<br>locking with deallocks, front electric windows with 'one-touch' operation and<br>anti-pinch and electrically adjustable and heated door mirrors |                            |                            |                       |                                 |   | •<br>•<br>•<br>•<br>• | •           | Mulit-function on-board trip computer<br>Rev counter<br>Digital clock<br>Audible lights-on warning<br>Maintenance indicator<br>Coolant indicator<br>Fuel gauge<br>Handbrake warning light<br>Hazard warning light<br>Side headlamps and main beam warning light<br>Side headlamps and main beam warning lights<br>Steel spare wheel<br>Cigar lighter  | •                                     |                          |             | • | •<br>•<br>•<br>•<br>•<br>•<br>•<br>•<br>• | •<br>•<br>•<br>•<br>•<br>•<br>•<br>• | •<br>•<br>•<br>•<br>•<br>•<br>•<br>•<br>•<br>•<br>•<br>• |
| <b>Up to 4.1m<sup>3</sup></b><br>loadspace with EXTENSO <sup>®</sup><br>seat folded                                      | LIGHTING & VISIBILITY<br>Halogen headlamps<br>Height-adjustable headlamps<br>Load compartment light<br>'Guide-me-home' headlamp function<br>Two-speed and intermittent speed-sensitive windscreen wipers with flat blades<br>Manual door mirrors<br>Electrically adjustable and heated door mirrors   | •<br>•<br>•<br>•<br>•<br>• | •<br>•<br>•<br>•<br>•<br>• | •<br>•<br>•<br>•<br>• | •<br>•<br>•<br>•<br>•<br>•<br>• |   | •<br>•<br>•           | •<br>•<br>• | Audible brake pads and brake fluid warning<br>Door opening warning light<br>Lockable fuel cap<br>Oil level indicator<br>Converter Pack - reinforced battery, reinforced alternator and reinforced<br>body systems interface (multiplex wiring core)<br>Reinforced Mobility Pack - limited-slip differential, raised suspension,<br>underbody protection, 15" steel wheels with Michelin Synchrone 4x4 tyres | •                                     | •                        | •           | •                                       | •   | •                                    | •<br>•<br>•<br>•   |
| KG   | Automatic illumination of cabin lighting set via a ceiling mounted button<br>Rechargeable and removable torch in load compartment<br>STYLE<br>EXTERIOR<br>Side rubbing strips   | •                          | •                          | •                     | •                               | • | •                     | •           | COMFORT & CONVENIENCE<br>Variable power assisted steering<br>Height and reach adjustable steering wheel<br>Driver's and passenger's sunvisor<br>Laminated windscreen  | •                                     | •                        | •           | •                                       | •   | •                                    | •  |
| <b>Up to 851kg</b><br>payload on Panel Vans  | Tinted windows<br>15" steel wheels (195/65 R15)<br>15" steel wheels with 'Moyo' wheel covers (set of four)<br>Two asymmetrical unglazed rear doors<br>Nearside sliding side loading door<br>Twin sliding side loading doors<br>Open backed cab  | •<br>•<br>•<br>•           | •                          | •                     | •                               | • | •                     | • • • •     | Front electric windows with 'one-touch' operation and anti-pinch<br>Front electric windows with 'one-touch' operation and anti-pinch<br>12 volt socket in load compartment<br>Comfort Pack - height-adjustable driver's seat with armrest, storage drawer<br>under driver's seat and storage compartment between seats<br>Comfort Pack - height-adjustable driver's seat with storage drawer under seat     | •<br>• <sup>1</sup><br>• <sup>2</sup> | •<br>• <sup>1</sup><br>• | • 1<br>• 2  | • <sup>1</sup><br>•                     | •<br>• <sup>3</sup><br>•                  |                                      | •3   |
| Standard equipment   | Open backed cab<br>INTERIOR   |                            |                            |                       | •                               |   |                       |             | SEATING   |                                       |                          |             |   |   |                                      |  |
| O Optional factory fitted equipment  | Carpet on cabin floor<br>Hard plastic floor protection in load compartment  | •                          | •                          | •                     | •                               | • | •                     | •           | Single front passenger seat<br>EXTENSO® modular foldable passenger bench seat<br>Fully folding, three-passenger rear bench seat with integrated,  | •                                     | •                        | •           | •                                       | •   | •                                    | •  |
| 1 Available as part of Standard Equipment Pack.  |   |                            |                            |                       |                                 |   |                       |             | sliding mesh upper bulkhead   |                                       |                          | •           |   |   |                                      |  |
| Available only as part of optional Plus Pack<br>and Super Plus Pack.   | RDS stereo radio/MP3 compatible CD player<br>Smartnav navigation and Stolen Vehicle Tracking  | •<br>•4                    | •                          | •                     | •                               | • | •                     | •           | STORAGE   |                                       |                          |             |   |   |                                      |  |
| <ul> <li><sup>3</sup> Available as part of Super Plus Pack.</li> <li><sup>4</sup> Excludes 625 L1 1.6i 16V X.</li> </ul> | Sindianav navigation and Stoten vehicle Hacking   |                            |                            |                       | I                               |   |                       |             | Overhead storage shelf<br>Glove box<br>Door pockets with bottle holders<br>Six floor-mounted anchorage points in load compartment<br>Three anchorage points on each side of the roof (75kg max load)  | •<br>•<br>•                           | •<br>•<br>•              | •<br>•<br>• | •                                       | •<br>•<br>•                               | •<br>•<br>•                          | • • • •  |

|   | PETROL                           | MODELS                           |                                  |                                  |                                  |                                  | C  | DIESEL MODEL                     | s                                |                                  |                                  |                                  |                                  |
|---|----------------------------------|----------------------------------|----------------------------------|----------------------------------|----------------------------------|----------------------------------|--|----------------------------------|----------------------------------|----------------------------------|----------------------------------|----------------------------------|----------------------------------|
|   | х                                | LX                               |                                  |                                  | )                                | <                                |  |                                  |                                  | L                                | х                                |                                  | XTR+                             |
|   | 625 L1                           | 625 L1                           | 625 L1                           | 625 L1                           | 850 L1                           | 750 L2                           | 725 L2<br>CREW VAN                         | PLATFORM<br>CAB                  | 625 L1                           | 625 L1                           | 850 L1                           | 750 L2                           | 625 L1                           |
|   | 1.6i 16V<br>90hp                 | 1.6i 16V<br>90hp                 | 1.6HDi 16V<br>75hp               | 1.6HDi 16V<br>90hp               | 1.6HDi 16V<br>90hp               | 1.6HDi 16V<br>90hp               | 1.6HDi 16V<br>90hp                         | 1.6HDi 16V<br>90hp               | 1.6HDi 16V<br>75hp               | 1.6HDi 16V<br>90hp               | 1.6HDi 16V<br>90hp               | 1.6HDi 16V<br>90hp               | 1.6HDi 16V<br>90hp               |
| ENGINE  |                                  |                                  |                                  |                                  |                                  |                                  |  |                                  |                                  |                                  |                                  |                                  |                                  |
| Capacity (cc)   | 1587<br>4 in line<br>78.5 x 82.0 | 1587<br>4 in line<br>78.5 x 82.0 | 1560<br>4 in line<br>75.0 x 88.3           | 1560<br>4 in line<br>75.0 x 88.3 | 1560<br>4 in line<br>75.0 x 88.3 | 1560<br>4 in line<br>75.0 x 88.3 | 1560<br>4 in line<br>75.0 x 88.3 | 1560<br>4 in line<br>75.0 x 88.3 | 1560<br>4 in line<br>75.0 x 88.3 |
| Max power CEE (kW/rpm)  | 66.2/5800                        | 66.2/5800                        | 55.2/4000                        | 66.2/4000                        | 66.2/4000                        | 66.2/4000                        | 66.2/4000                                  | 66.2/4000                        | 55.2/4000                        | 66.2/4000                        | 66.2/4000                        | 66.2/4000                        | 66.2/4000                        |
| Max torque CEE (Nm/rpm)   | 132/2500                         | 132/2500                         | 185/1750                         | 215/1750                         | 215/1750                         | 215/1750                         | 215/1750                                   | 215/1750                         | 185/1750                         | 215/1750                         | 215/1750                         | 215/1750                         | 215/1750                         |
| Fuel system   | Multi-point electr               | onic fuel injection              |                                  |                                  |                                  |                                  | High pr                                    | essure direct diesel             | injection                        |                                  |                                  |                                  |                                  |
| TRANSMISSION  |                                  |                                  |                                  |                                  |                                  |                                  |  |                                  |                                  |                                  |                                  |                                  |                                  |
| Five speed manual   | •                                | •                                | •                                | •                                | •                                | •                                | •  | •                                | •                                | •                                | •                                | •                                | •                                |
| PERFORMANCE   | All figures driver               | alone                            |                                  |                                  |                                  |                                  |  |                                  |                                  |                                  |                                  |                                  |                                  |
| Max speed (mph)   | 99                               | 99                               | 92                               | 99                               | 99                               | 99                               | 99   | 99                               | 92                               | 99                               | 99                               | 99                               | 99                               |
| 0-62mph (secs)  | 21.1                             | 21.1                             | 16.6                             | 13.9                             | 13.9                             | 14.3                             | 15.0                                       | -                                | 16.6                             | 13.9                             | 13.9                             | 14.3                             | 13.9                             |
| Standing 1000m (secs)   | 36.3                             | 36.3                             | 37.7                             | 35.6                             | 35.6                             | 35.8                             | 36.4                                       | -                                | 37.7                             | 35.6                             | 35.6                             | 35.8                             | 35.6                             |
| WEIGHTS (kg)  | Please note: the                 | e maximum plated w               | eights must not be e             | exceeded                         |                                  |                                  |  |                                  |                                  |                                  |                                  |                                  |                                  |
| Payload (inc driver)  | 622                              | 625                              | 624                              | 624                              | 849                              | 746                              | 716  | 1000                             | 626                              | 626                              | 851                              | 749                              | 596                              |
| Kerb weight   | 1338                             | 1355                             | 1336                             | 1336                             | 1336                             | 1384                             | 1479                                       | 1227                             | 1354                             | 1354                             | 1354                             | 1401                             | 1384                             |
| Gross Vehicle Weight  | 1960                             | 1980                             | 1960                             | 1960                             | 2185                             | 2130                             | 2195                                       | 2227                             | 1980                             | 1980                             | 2205                             | 2150                             | 1980                             |
| Max towing weight braked  | 975                              | 975                              | 975                              | 1175                             | 950                              | 1000                             | 935  | 900                              | 975                              | 1125                             | 900                              | 950                              | 1125                             |
| Max roof rack load  | 75                               | 75                               | 75                               | 75                               | 75                               | 75                               | 75   | -                                | 75                               | 75                               | 75                               | 75                               | 75                               |
| BRAKES  |                                  |                                  |                                  |                                  |                                  | ABS                              | standard on all mo                         | odels                            |                                  |                                  |                                  |                                  |                                  |
| Front brakes/Rear brakes  |                                  |                                  |                                  |                                  |                                  |                                  | itilated discs/Solid o                     |                                  |                                  |                                  |                                  |                                  |                                  |
| STEERING  | 1                                |                                  |                                  |                                  |                                  |                                  |  |                                  |                                  |                                  |                                  |                                  |                                  |
| STEERING<br>Turning circle between kerbs (m)                            |                                  |                                  |                                  |                                  |                                  |                                  | 11.0                                       |                                  |                                  |                                  |                                  |                                  |                                  |
| 5   | 1                                |                                  |                                  |                                  |                                  |                                  | 11.0                                       |                                  |                                  |                                  |                                  |                                  |                                  |
| SUSPENSION  |                                  |                                  |                                  |                                  |                                  |                                  |  |                                  |                                  |                                  |                                  |                                  |                                  |
| Front suspension  |                                  |                                  |                                  | , ,                              | 0                                |                                  | ne suspension arms;<br>member; coil spring |                                  | . ,                              |                                  |                                  |                                  |                                  |
| Rear suspension   |                                  |                                  | Indep                            | endent trailing arm              | suspension with ser              | ni-delormable cross              | member; coil spring                        | js; inclined shock at            | sorbers on nydrauli              | - mounts and anti-ro             | oll dai                          |                                  |                                  |
| FUEL TANK CAPACITY Litres (gallons)                                     |                                  |                                  |                                  |                                  |                                  |                                  | 60 (13.2)                                  |                                  |                                  |                                  |                                  |                                  |                                  |
| LOAD VOLUMES & DIMENSIONS   |                                  |                                  |                                  |                                  |                                  |                                  |  |                                  |                                  |                                  |                                  |                                  |                                  |
| INTERIOR DIMENSIONS   |                                  |                                  |                                  |                                  |                                  |                                  |  |                                  |                                  |                                  |                                  |                                  |                                  |
| Loadspace volume to back of front seats/with passenger seat folded (m³) | 3.3/3.7                          | 3.3/3.7                          | 3.3/3.7                          | 3.3/3.7                          | 3.3/3.7                          | 3.7/4.1                          | 2.4/3.35*                                  | -                                | 3.3/3.7                          | 3.3/3.7                          | 3.3/3.7                          | 3.7/4.1                          | 3.3/3.7                          |
| Interior height (mm)  | 1250                             | 1250                             | 1250                             | 1250                             | 1250                             | 1250                             | 1250                                       | -                                | 1250                             | 1250                             | 1250                             | 1250                             | 1250                             |
| Total load length/with passenger seat folded (mm)                       | 1800/3000                        | 1800/3000                        | 1800/3000                        | 1800/3000                        | 1800/3000                        | 2050/3250                        | 1320/1805*                                 | 1780**                           | 1800/3000                        | 1800/3000                        | 1800/3000                        | 2050/3250                        | 1800/3000                        |
| Width between wheel arches (mm)   | 1230                             | 1230                             | 1230                             | 1230                             | 1230                             | 1230                             | 1230                                       | 1230                             | 1230                             | 1230                             | 1230                             | 1230                             | 1230                             |
| Number of seats   | 2                                | 3                                | 2                                | 2                                | 2                                | 2                                | 5  | 2                                | 3                                | 3                                | 3                                | 3                                | 3                                |
| EXTERIOR DIMENSIONS (mm)  | 1000 (0700                       | 1200 (2700                       | 1000 (0700                       | (200 /2700                       | (200 /2700                       | 4400 (0700                       | 4400 (0700                                 | 1007 (0700                       | 1000 (0700                       | 4000 (0700                       | 4000 (0700                       | 4400 (0700                       | 1000 /0700                       |
| Length/Wheelbase  | 4380/2728                        | 4380/2728                        | 4380/2728                        | 4380/2728                        | 4380/2728                        | 4628/2728                        | 4628/2728                                  | 4237/2728                        | 4380/2728                        | 4380/2728                        | 4380/2728                        | 4628/2728                        | 4380/2728                        |
| Width/Height  | 1810/1801                        | 1810/1801                        | 1810/1801                        | 1810/1801                        | 1810/1828                        | 1810/1828                        | 1810/1828                                  | 1810/1828                        | 1810/1801                        | 1810/1801                        | 1810/1828                        | 1810/1828                        | 1810/1831                        |



## **GREEN EFFICIENCY.** CITROËN HAS BEEN PIONEERING CLEANER, MORE FUEL-EFFICIENT MOTORING, SUCH AS THE COMMON RAIL HDI ENGINES NOW FITTED IN ALL NEW CITROËN DIESELS, LONG BEFORE ALL THE HYPE...

CITROËN HAS ALWAYS BEEN AT THE FOREFRONT OF GREENER TECHNOLOGY AND THE CITROËN BERLINGO MAINTAINS THAT TRADITION. IT'S WHY WE HAVE WON THE LCV MANUFACTURER OF THE YEAR 2008 AWARD. TODAY, WE HAVE ONE OF THE UK'S WIDEST RANGES OF LOW EMISSION VEHICLES. WE ALSO PRODUCE ONE OF THE UK'S MOST ECONOMICAL LIGHT COMMERCIAL VEHICLE, THE CITROËN NEMO VAN.



## > INTRODUCING A MORE ECOLOGICAL CAR

The Citroën C-Cactus concept, a car designed on ecological principles. It includes a significant proportion of recycled or recyclable materials and, like the plant it is named after, it is low on liquid consumption. At the same time, Citroën C-Cactus is designed to be no more expensive than a mid-range family car. This can be attributed to the use of new materials and to a rational design process using a smaller number of parts. Citroën C-Cactus is an essential vehicle reflecting a new vision of the car, many of its thoughts and themes will appear in modern Citroën vehicles to come.

## > AIRDREAM - A BENCHMARK

When it comes to the environment we wanted to show our genuine commitment as well as our profound expertise, so we have devised a benchmarking scheme with the signature 'Airdream' reserved exclusively for the cleanest vehicles in our range. To qualify for the Airdream signature, vehicles must meet three standards: 1. a) CO<sub>2</sub> emissions of 120g/km or less b) fitted with DPFS with CO<sub>2</sub> below 158g/km. 2. Manufacturing quality of ISO14001. 3. 95% of recoverable materials.



## >ESSENTIAL CARE.

CITROËNS ARE RENOWNED FOR THEIR RELIABILITY – AND THE CITROËN BERLINGO IS NO EXCEPTION. WITH THE ADDED REASSURANCE OF A WARRANTY, ROUTINE SERVICING AND MAINTENANCE, AS WELL AS 24-HOUR ROADSIDE ASSISTANCE, YOU ARE PROTECTED AT EVERY TURN.

## CITROËN ADVANTAGE

Enjoy your Citroën for years to come with Citroën Advantage. This extended warranty gives you long-term cover if you're planning to keep your new Citroën for more than three years, or anticipate your mileage to be more than 60,000 miles over this time.

To find out more, contact your Citroën Dealer or call the Customer Contact Centre on 0844 463 3500.

## CITROËN MAINTENANCE

From roadside assistance to replacing wear and tear parts or regular servicing, with Citroën Maintenance you have total peace of mind. For a one-off fee or low monthly payment, our experienced engineers will take care of your Citroën, whatever happens.

To find out more, contact your Citroën Dealer or Citroën Authorised Repairer.

## CITROËN ASSISTANCE

For all models except Citroën C6: In response to a free telephone call, Citroën Assistance brings rapid expert roadside assistance to you in an emergency. It comes free of charge for a full year and operates 24 hours a day in all parts of the UK and Europe. Services include nationwide recovery for both van and passengers, a home call service, replacement vehicle, hotel accommodation and vehicle storage if required. Please note. Citroën Assistance only applies to incidents covered by the new vehicle warranty, and excludes non-vehicle faults, such as running out of fuel. mis-fuelling, loss of keys, lock-ins, road traffic accidents and punctures/wheel changes. Citroën C6: Citroën Assistance covers all incidents and for a period of 3 years.

Full details are available on request from Citroën UK via cuk\_contactcentre@citroen.com

## CITROËN WARRANTY

Every new Citroën van has the benefit of a 3 year\* warranty package, plus a 12 year anti-perforation\*\* warranty and a 3 year paint warranty.

## DRIVE YOUR WAY.

GET BEHIND THE WHEEL OF YOUR NEW CITROËN BERLINGO, WITH CITROËN'S RANGE OF FINANCE AND CAR INSURANCE PRODUCTS. HERE YOU CAN FIND EVERYTHING YOU NEED FOR AN ENJOYABLE MOTORING EXPERIENCE. LET YOUR JOURNEY BEGIN...

## CITROËN **FINANCIAL SERVICES** PURCHASE PLAN

Own your vehicle with this flexible package designed to fit your budget.

## CITROËN **FINANCIAL SERVICES** PERSONAL LEASE

Enjoy the convenience of a new van without the stress and hassle of ownership.

## ...AND FOR BUSINESS USERS

CITROËN **CONTRACT MOTORING** HIRE PURCHASE

A tried and tested finance package that allows you to own your vehicle.

## CITROËN **CONTRACT MOTORING** LEASE PURCHASE

Own a vehicle with a finance solution that offers ultimate flexibility to complement your business cash flow

> FOR MORE INFORMATION ON CITROËN FLEET AND BUSINESS SALES, PLEASE CALL CITROËN FLEET CONNECT ON 08457 940 940 OR LOOK US UP AT WWW.CITROEN.CO.UK/FLEET

## CITROËN **FINANCIAL SERVICES** FL FCT 3

A new Citroën van every two or three years with monthly payments structured to suit your budget.

> TO FIND OUT MORE ABOUT CITROËN PRODUCTS AND SERVICES, GO TO WWW.CITROEN.CO.UK OR CONTACT YOUR CITROËN DEALER.

CITROËN CONTRACT MOTORING

An alternative to vehicle ownership that allows

you to control your business cash flow and gain

CITROËN CONTRACT MOTORING

**BUSINESS | FASE** 

CONTRACT HIRF

tax efficiencies.

## citroën **insurance** INSTANT COVFR

CITROËN INSURANCE\*\*\*

THE ONLY MOTOR INSURANCE DESIGNED

SPECIFICALLY FOR CITROËN DRIVERS, WITH COVER

DESIGNED AROUND YOUR PARTICULAR NEEDS.

## citroën **insurance** MOTOR INSURANCE

To help you drive away your new van without delay, we offer Instant Cover insurance, providing you with 7 days comprehensive van insurance, for freel

Simply put, Citroën Insurance offers real benefits, quality support and the usual high standards you can expect from a big name brand.

### CALL US TODAY ON 0870 024 2725 AND DISCOVER MOTOR INSURANCE DESIGNED EXCLUSIVELY FOR CITROËN DRIVERS.

Lines open 8am - 8pm weekdays, 9am - 5pm Saturdays. Max call charge from a BT landline is 8p per minute. Calls from other networks may vary. Citroën Insurance is underwritten by UK Insurance Ltd. Conditions apply.

## ...AND EVEN MORE!

Whether you want protection against unforeseen circumstances that may affect your ability to make your monthly payment, or financial protection against a 'total loss' insurance claim, we will have a product to suit your needs. And you have the confidence of knowing it's all backed up by the brand you know and love, Citroën!

\* 2 years' unlimited warranty. No fee customer option of 1 year's Dealer provided extended warranty, only on cars sourced from Citroën UK Limited. Note: dealer provided warranty is limited to 60,000 miles for vans. \*\* Against all internal to external perforation to bodywork or underbody.

\*\*\* Citroēn Insurance is arranged by Banque PSA Finance and underwritten by UK Insurance Limited. Conditions apply. Full details available on request. Credit subject to status and to over 18s only. A guarantee may be required. Written quotations available on request from Citroēn Financial Services, Quadrant House, Princess Way, Redhill, Surrey RH1 1QA. Citroēn Financial Services is a trading name of Banque PSA Finance. Telephone calls may be recorded or monitored for training or quality purposes.

## CITROËN **BERLINGO** GLOSSARY

## > HIGH-PRESSURE DIRECT

Our HDi diesel engines operate with the fuel under extremely high pressure, enabling microscopically precise injection control. With this level of management it's possible to inject at different times during the same engine stroke allowing total control over the combustion process. This has allowed our engineers to reduce arbon monoxide emissions by 40%, unburned hydrocarbons by 50% and engine particulates by 60%. Fuel consumption is 20% lower than a prechamber diesel engine, resulting in an equivalent reduction in CO<sub>2</sub> emissions and thanks to the torque available at low engine speed it could be argued that driveability is now better than in petrol engined vehicles.

## > ANTI-LOCK BRAKING SYSTEM (ABS)

Computer-controlled braking assistance designed to prevent the wheels from locking under extreme braking. This enables the vehicle to continue being steered and therefore controlled during this braking incident.

### > GUIDE-ME-HOME HEADLAMPS

Parking in the evening or in a poorly lit car park is made easier with Citroën's 'guide-me-home' system. On locking the vehicle the headlights stay on for a few seconds to allow you time to get to your front door or garage exit with sufficient illumination to navigate your way safely.

## > SMARTNAV

Smartnav is a unique journey management system, a touchscreen satellite navigation unit which uses real-time traffic and road incident data to provide the best available route, which is then updated in response to evolving traffic conditions. Destinations can be entered on-screen by address or postcode. Mapping updates and new speed camera locations are downloaded instantly to the vehicle, ensuring routes are planned using the latest information. The Trackstar feature enables a stolen vehicle to be tracked and located 24/7, every day of the year.

Smartnav comes with the following features as standard:

- 3 years' unlimited Smartnav Touchscreen routes
  3 years' Trackstar Stolen Vehicle Tracking
- 3 years' automatically downloaded live traffic information
- 15 Personal Assistant Smartnav routes
- 1 month Safe Speed safety camera alerts

## > ON-BOARD TRIP COMPUTER

Berlingo's multi-function on-board trip computer provides you with information at your fingertips. At the touch of a button you can view a range of data like fuel consumption, average speed and mileage possible at your current fuel level.

## > EXTENSO®

The EXTENSO® modular foldable passenger bench seat can be configured in three positions, for maximum flexibility:

## > EXTENSO<sup>®</sup> MOBILE OFFICE POSITION

The middle seat folds forward so the area on the back of the middle seat can be used as a writing table with integral retaining strap. There is also a 7.5 litre storage compartment under the middle seat cushion, which can be padlocked for added security (not supplied).

## > EXTENSO® RETRACTED POSITION

The outer passenger seat can also be folded forward, and the whole of this seat can then be lowered into the floor. This EXTENSO® feature increases the load length of the Citroën Berlingo by 1200mm and its load volume by 0.4m3, allowing you to load longer items. The back of the seat has a protective metal shell which can support loads of up to 50kg.

### > EXTENSO® FOLDAWAY POSITION

Alternatively, the base of the outer passenger seat can be lifted up to meet the seat back, in a similar way to a cinema seat, to create an extra space in the cabin area.

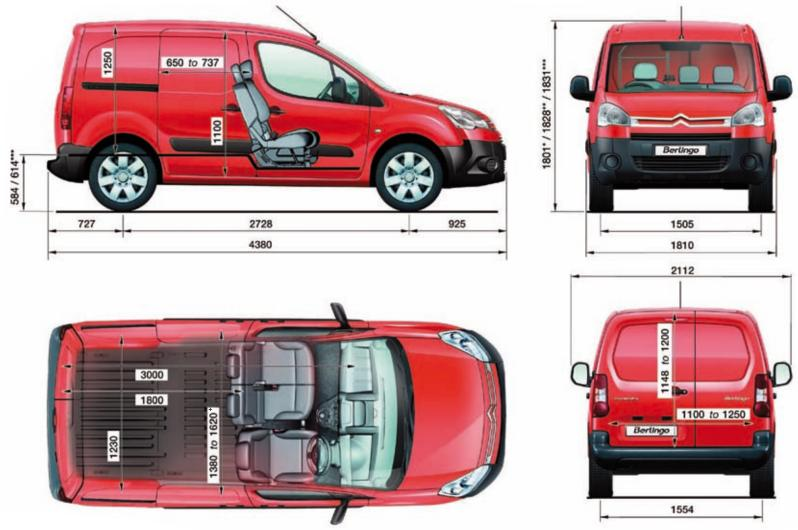
## > BLUETOOTH® SYSTEM WITH USB BOX

Integrated Bluetooth® hands-free phone function with dashboard-integrated USB socket and jack to plug in a portable MP3 player. Menu navigation and music selection via steering-mounted and dashboard radio controls, with song titles displayed on the radio screen.

## > GRIP CONTROL ESP SYSTEM

Electronic Stability Programme (ESP) with traction control whose functionality can be adapted to driving conditions via a dashboard-mounted dial with 5 different modes: Standard ESP, Snow, All Road, Sand and ESP Off. The Grip Control ESP includes Hill Start Assist function, front passenger airbag, an increased payload of approximately 225kg, All Road Pack (underbody engine protection and half-cover wheel trims) and Michelin Latitude Tour HP 'Mud and Snow' tyres (205/65 R15), whose suitability for all-terrain use optimises traction on a multitude d surfaces.





\* 625kg model. \*\*850kg model. \*\*\*XTR+ model. +1620mm without sliding side loading doors, 1500mm with one sliding side loading door and 1380mm with twin sliding side loading doors. All measurements are in millimetres.



 This brochure is made from
 Please don't throw me

 paper from a well-managed forest.
 away, give me to a friend

 Citroën support responsible use
 or recycle me.

 of forest resources.
 or

NOTE: Every endeavour has been made to ensure that the information and details contained in this brochure were accurate at the time of going to press June 2009. However the company reserves the right, whilst preserving the essential characteristics of the models described, to introduce at any time modifications, changes of details, equipment or accessories. Every effort will be made to bring this brochure up to date, but in order to avoid any misunderstandings please consult your Dealer. For full details of Citroën Care for Van and Driver, please see the full manufacturer's price list. The Citroën Website contains full information on all Citroën products and offers available in the UK, together with details of our environmental and recycling policies. The site address is: www.citroen.co.uk or you can contact Citroën directly via cuk\_contactentre@citroen.com

CITROËN prefers TOTAL

**CITROËN UK Ltd.** 221 Bath Road, Slough SL1 4BA. www.citroen.co.uk



## **CRÉATIVE TECHNOLOGIE**