
ŠkodaSuperb













Design has been created with regards to elegance and overall harmony, as well as perfect functionality. For example the **Bi-Xenon headlamps with AFS** (Adaptive Frontlight System) are not only visually attractive, they are also technically exceptional. The robust **front grille** with a chrome frame is a characteristic feature of Škoda vehicles.

The **rear combined lights** extend to the sides, increasing lateral visibility. The traditional letter C, which becomes pronounced when the lights are turned on, lends the Superb model a distinct Škoda look.





The overall elegant look of the vehicle is further underlined by a **roof antenna** in the shape of a fin.







The **double exhaust tailpipe** is proof that
elegance can also look
sporty. The end of the
exhaust is also more
resistant thanks to the use
of stainless steel.



Chrome elements such as strips around the side windows (see photo) or protective door strips highlight the exclusivity of the vehicle.







The many unique features

brought to you by the Superb Combi mean increased benefits, comfort and pleasure. The **electrically controlled 5th door** is opened and closed automatically. It can be controlled from four different locations: button on key with remote control, button on centre console, internal button on 5th door panelling and external Softtouch button. You may adjust the upper door position individually according to your needs.



The **b door**facilit
comfo

The **button** in **the door panelling** facilitates comfortable closing of the 5th door.







Modern **technologies** not only make travelling more pleasant but increase the ease of handling the vehicle. For example, the **multifunctional 3-spoke leather steering**wheel in its top version offers you control of the radio, phone and the automatic DSG (Direct Shift Gearbox). A **multifunctional**4-spoke leather steering wheel enabling control of the radio and phone is also available.

Recommended gear shift function is displayed in the top right corner of Maxi DOT or on the on-board computer display.





Automatic 7-speed DSG (Direct Shift Gearbox), exclusively available for the 1.8 TSI/118kW engine, guarantees smooth and rapid gear shifts resulting in maximum utilisation of the potential of the engine's torque.



The **Sound System** with a 10-channel amplifier plus a digital equaliser and ten speakers provides excellent sound reproduction in the vehicle.





The MDI (Mobile Device Interface) gives you the ability to control a connected external device through the radio, navigation system or multifunctional steering wheel.



In vehicles equipped with **KESSY** (Keyless Entry, Start and exit SYstem) there is a **Start/Stop button** on the steering column for keyless starting and switching off the engine.




The **Bolero radio** is an original audio system with a multitude of functions, such as a reader for SD or MMC data cards, ability to play music CDs as well as files in MP3 and WMA formats, memory for radio traffic reports (TIM), 6-CD changer and more.



The **Columbus navigation system** with a 6.5" colour touch-screen and voice command function enables watching TV broadcasts and browsing teletext pages in combination with the TV tuner.

The **GSM II phone preparation** is designed for Bluetooth enabled devices, the **GSM III set** further supports phones with rSAP (remote SIM Access Profile).



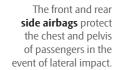
In all Superb models, you can rely on outstanding **safety** equipment with state-of-the-art technology. Bi-Xenon headlamps with AFS (Adaptive Frontlight System), which are able to adjust the lighting in front of the car to the current driving conditions, add to your safety behind the wheel. The AFS works in several different modes: extra-urban, urban and motorway. Further, AFS offers the "rain" functionality intended for driving in conditions of reduced visibility. In addition, the Bi-Xenon headlamps are equipped with rotary modules, which illuminate turns as you drive through them. Further enhanced safety is contributed to by front fog lamps with the Corner function, which is particularly useful during turns in badly lit areas, and integrated daytime running lights.



Head airbags create a protective wall upon their activation, which protects the occupants in the front and rear against head injury.



The **rain sensor** automatically activates the **front Aero-wipers** based on the rain intensity, applying even pressure on the glass and, therefore, wiping evenly along their whole length. The Combi version is further equipped with a **rear** Aero-wiper.







reflective surfaces, "cat's eyes", improve visibility of the Superb Combi model from the rear.















Parking Assistant, which utilises front as well as rear parking sensors and additional two sensors for its operation, not only simplifies vehicle handling, it literally parks for you. While the Parking Assistant operates the steering wheel, a driver only uses the accelerator and the brake.



Safety lights on the panelling of the front and rear doors alert passing drivers to the open doors on the stopped vehicle.



The **dashboard** evokes a feeling of **comfort** at first sight, as well as at first touch. The placement of individual control components was designed so that you can become oriented quickly and easily behind the steering wheel. The controls are at an arm's length and in places where you would expect them intuitively. The steering wheels for Superb and Superb Combi are available in several designs, which differ in their shape, material, and available functions, but any of them make driving easy and precise.



The **ASR** (Anti-Slip Regulation) can be deactivated if necessary while the **ESP** (Electronic Stability Programme) remains active.



The **TPM** (Tyre Pressure Monitoring) is a system that utilises data from the **ABS** (Anti-lock Braking System) sensors. Any decrease in the under-inflated tyre revolution speed is indicated on the instrument panel to alert the driver.



Turning off the parking sensors, or rather the acoustic signal, can be useful, for example, in heavy city traffic.



The **Parking Assistant**, designed to facilitate parallel parking in a row of vehicles, is activated by a button to the right of the gear stick. The parking procedure, including searching for a suitable parking place, is shown on the Maxi DOT display.



Heating of the rear seats is regulated by a separate control on the rear side of the Jumbo Box. This convenient feature, which contributes to the comfort of your ride in cold weather, is supplied exclusively in combination with **heating of the front**



The **electrically-adjustable driver seat** is equipped with memory, which can store three different positions of the seat and the external mirrors.



The **heated front windscreen** will quickly clear frost or steam and you are thus guaranteed a clear view in any weather.




Luggage compartment lighting in the Superb Combi model is very purposefully designed. There are two small lights located on the inner side of the 5th door, intensively illuminating not only the spacious luggage compartment, but also the space behind the vehicle.



You will find a practical removable **LED flashlight** on the left side of the luggage compartment of the Superb Combi, which recharges automatically when put back in its place (when engine is running). The flashlight is equipped with a magnet, so it can be mounted, for example, on the body of the vehicle when needed, such as when changing a punctured tyre.



CatVision, softly diffused lighting of the interior with two white LED diodes, lights up together with lighting of the door handles when the low beam headlamps are turned on.








Lighting of the foot area in the rear is activated when the rear door is opened.



Illuminated internal door handles make exiting the car in the dark easier.

The **Boarding Spots**, designed to illuminate the entry area, are located on the external mirrors and on the underside of the front and rear doors and help you to avoid puddles in the dark.









The sunglasses compartment located above the rear-view mirror with automatic dimming is within the driver's and front passenger's reach.

The **Unibag** removable sack is suitable for ski or snowboard transportation.





The air-conditioned storage compartment in the dashboard is located opposite the front passenger seat.


The **drinks holder with a laminated cover** can be found in the centre console between the driver and front passenger seats.





The **storage net** on the passenger side of the centre console is ideal for storing various small objects.

The **drinks holder** in the armrest will certainly be appreciated by passengers in the rear seats.



The **electric sunroof with solar cells** is a unique example of modern technology that enhances comfort in the Superb vehicle. Solar cells inside the window, whether open or closed, supply electric energy that drives a ventilator, which takes care of air circulation inside the vehicle. Therefore, the Superb provides you with a fresh and pleasant climate in the interior even after extended parking in the sun.





External mirrors, which retract Integrated telescopic headlamp automatically once you lock the car, will be especially useful when parking on city streets.



washers easily take care of dust and mud.

SunSet, windows with a higher density of tint in the rear part of the vehicle, provide simple yet effective protection from direct sunlight. Passengers in the rear seats will also appreciate a greater sense of privacy.







Roll blinds for the rear side windows and a roll blind for the rear window (Superb only) with manual control significantly increase passenger comfort in the rear seats during sunny weather.





Air inlets on the B-columns increase the thermal comfort of the passengers in the rear.





Lounge Step removable woven carpets with a footrest make a long trip even more comfortable.

The information display

located on the rear side

of the Jumbo Box shows the time and outdoor

temperature. There can also

be a 12V outlet and control

for the **heating of the rear**

seats.



The **noble steel foot pedal covers** are offered as part of the sports package, which further contains a sports chassis, rear spoiler in body colour (Superb only), 3-spoke leather steering wheel and small leather package.



To position and secure luggage, the Superb Combi model is equipped with a system of **integrated aluminium strips with fixing elements.** With the retractable partition, which is incorporated in the system, you may for example separate the luggage space into two parts while the fixing strap may be used to prevent luggage from sliding around.









compartment floor levels the floor with the loading edge, which creates a hidden storage area. By extending the mid-level floor you may cover the loading edge, which will make it easier for you to handle luggage of a greater size or weight.





You will find **closed storage compartments** behind the rear wheel arches. Practical foldable hooks located above make transporting your shopping easier.

The **4x4 version** of both Superb and Superb Combi models holds quite a unique position among our offerings. In terms of driving properties, it adds a much more enjoyable and sporty angle to the already luxurious driving experience in the Superb. When driving the 4-wheel drive Superb you will feel much safer even on loose surface roads. The rear axle of the 4x4 versions is controlled by the Haldex clutch control unit, which immediately reacts to driving conditions and prevents the front wheels slipping.

There are four engines available for the 4-wheel drive version – two petrol engines and two diesel engines. The **1.8 TSI/118kW** petrol and **2.0 TDI CR DPF/125kW** diesel engines are available with a proven manual 6-speed transmission. The **2.0 TDI CR DPF/103kW** diesel as well as our top **3.6 FSI V6/191kW** 6-cylinder petrol engines are exclusively delivered with the automatic 6-speed DSG.

You may select the vehicle **interior and wheels** for the 4x4 from our three equipment versions as well as numerous items from our generous range of extra equipment.



The 4x4 drive and **automatic 6-speed DSG** represent two state-of-the-art technologies, the combination of which guarantees an extraordinary driving experience.







The **Škoda GreenLine vehicles** reflect our continuous effort to reduce CO₂ emission levels. The highly advanced technical solutions enable a combination of exceptional concern for the environment with high driving comfort. The **Superb GreenLine and Superb Combi GreenLine** feature, amongst other modifications, a lower chassis and are powered by the **1.6 TDI CR DPF/77kW** diesel engine, resulting in a combined consumption of **4.4 l/100 km** at a CO₂ emission level of a mere **114 g/km**. The GreenLine model is offered in the same three equipment levels as the standard model (see equipment versions).



The reduced drag resistance coefficient of the Superb GreenLine model is largely achieved by the **spoiler on the 5th door.** The GreenLine badge can also be found on the rear of the car.



The GreenLine version may be equipped with the 7.0J x 16" **Moon alloy wheels** with 205/55 R16 tyres with low rolling resistance. The Comfort equipment version comes with the 7.0J x 16" steel wheels with **Tempel hub covers** and the Ambition and Elegance versions come with the 7.0J x 16" **Spectrum alloy wheels**.



The **Start-Stop system** automatically switches off the engine, for example while waiting at the traffic lights or when moving slowly in a queue of cars. By pressing the clutch pedal the engine automatically restarts. The driver can deactivate the Start-Stop system with a button located on the central console. Engine load reduction and more economical running are further assisted by the energy recovery functionality, which enables an effective use of the car's kinetic energy for battery recharging.





The **Elegance** version will satisfy the highest expectations. It comes with the Felicity interior in black or Ivory as standard. The Ivory option is available with light or dark floor panelling including removable woven carpets. The dashboard, in black-black or black-Ivory colour combinations, and doors, in black or Ivory, are lined with the Noblesse décor (imitation wood). The interior features a range of decorative high-polish black décor elements as well as many chrome components. By special request, the Elegance version may be ordered with the Emory (Alcantara) or Glamour (leather) interior trim and Mirage décor (imitation metal). The front seats are specially shaped to provide maximum comfort.





The **Ambition** version is typical for its dynamic style. In the basic version it is equipped with the Rubicon interior in black or grey, a 4-spoke leather steering wheel and a small leather package (gear stick knob and handbrake handle). The dashboard, in black-black or black-grey colour combinations, and the doors, in black or grey, are lined with the Mirage décor (imitation metal). Also, this interior includes decorative high-polish black décor elements as well as chrome components. By special request, the Ambition version may be ordered with the Emory (Alcantara) or Glamour (leather) interior trim and Noblesse décor (imitation wood).





The **Comfort** version is offered with a stylish Ray interior in black. The dashboard and doors are lined with the Stromboli décor. As with the other versions, this interior also features an entire range of decorative high-polish black décor elements such as the cover of the rotating lights switch, air conditioning, radio etc., as well as many chrome components including air inlet frames, rotating lights switch, air conditioning, radio, gear stick lever etc.






7.5J x 18" **Themisto** alloy wheels with a polished surface for 225/40 R18 tyres.



7.5J x 18" **Luna** alloy wheels for 225/40 R18 tyres.





7.0J x 17" **Venus** alloy wheels for 225/45 R17 tyres.




7.0J x 16" **Spectrum** alloy wheels for 205/55 R16 tyres.



7.5J x 17" **Trifid** alloy wheels for 225/45 R17 tyres.





7.0J x 16" **Moon** alloy wheels for 205/55 R16 tyres.



7.0J x 16" steel wheels for 205/55 R16 tyres with **Tempel** hub covers.



Candy White uni



Pacific Blue uni



Brilliant Silver metallic



Amethyst Purple metallic



Rosso Brunello metallic



Cappuccino Beige metallic



Mocca Brown metallic



Aqua Blue metallic



Storm Blue metallic



Amazonian Green metallic



Platin Grey metallic



Black Magic pearl effect



Glamour interior* - Ambition, Elegance Feinnappa leather/black artificial leather



Emory interior* – Elegance Alcantara/Vachette leather/Ivory artificial leather



Rubicon interior - Ambition grey/black fabric



Ray interior - Comfort black fabric

Glamour interior* – Elegance

Felicity interior – Elegance

black fabric

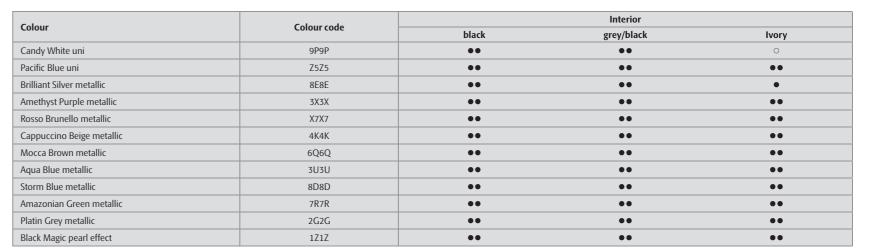
Feinnappa leather/Ivory artificial leather



Emory interior* - Ambition, Elegance Alcantara/Vachette leather/black artificial leather



Felicity interior – Elegance Ivory fabric



Combinations of body paint and interiors:

very good

combination not recommended

* Extra equipment.

Technical specifications – Superb

Engine	1.4 TSI/92 kW	1.8 TSI/118 kW	2.0 TSI/147 kW	3.6 FSI V6/191 kW	1.6 TDI CR DPF/77 kW	2.0 TDI CR DPF/103 kW	2.0 TDI CR DPF/125 kW				
	Turbocharged petrol engine	Turbocharged petrol engine	Turbocharged petrol engine	V6 petrol engine	Turbocharged diesel engine, turbocharger with self-aligning blades, high-pressure direct injection common rail system	Turbocharged diesel engine, turbocharger with self-aligning blades, high-pressure direct injection common rail system	Turbocharged diesel engine, turbocharger with self-aligning blades, high-pressure direct injection common rail system				
Cylinders	4	4	4	6	4	4	4				
Cubic capacity (cc)	1,390	1,798	1,984	3,597	1,598	1,968	1,968				
Max. performance/revs (kW/min ⁻¹)	92/5,000	118/4,500-6,200	147/5,100-6,000	191/6,000	77/4,400	103/4,200	125/4,200				
Max. torque/revs (Nm/min ⁻¹)	200/1,500-4,000	250/1,500-4,500	280/1,700-5,000	350/2,500-5,000	250/1,500-2,500	320/1,750-2,500	350/1,750-2,500				
Air pollution regulation	EU5	EU5	EU5	EU5	EU5	EU5	EU5				
Fuel	Unleaded petrol, RON min. 95	Unleaded petrol, RON 95/91*	Unleaded petrol, RON min. 95	Unleaded petrol, RON min. 95	Diesel	Diesel	Diesel				
Performance											
Maximum speed (km/h)	201	220 (220) [217]	236	250	189 {192}	208 (206) [204]	222 (220) [219]				
Acceleration 0–100 km/h (s)	10.5	8.6 (8.5) [8.7]	7.8	6.5	12.5 {12.5}	10.1 (10.2) [10.7]	8.8 (8.8) [9.0]				
Fuel consumption 99/100 (I/100 km)											
- urban	9.0	9.4 (9.4) [10.6]	10.6	14.7	6.2/6.0** {5.4}	6.9 (7.5) [7.8]	7.5 (7.6) [8.0]				
- extra-urban	5.4	5.9 (5.7) [6.6]	6.3	7.4	4.4/4.1** {3.8}	4.6 (5.0) [5.2]	4.7 (5.1) [5.2]				
- combined	6.8	7.2 (7.1) [8.1]	7.9	10.1	5.0/4.8** {4.4}	5.4 (5.9) [6.2]	5.7 (6.0) [6.2]				
CO ₂ emissions (g/km)	157	169 (168) [189]	178	235	130/124** {114}	143 (154) [162]	149 (157) [163]				
Turning circle diameter (m)	11.5	11.5	11.5	11.5	11.5	11.5	11.5				
Power transmission											
Туре	Front-wheel drive	Front-wheel drive [4x4]	Front-wheel drive	4x4	Front-wheel drive	Front-wheel drive [4x4]	Front-wheel drive [4x4]				
Clutch	Hydraulic single-disc clutch	Hydraulic single-disc clutch (Twin coaxial clutch, electro-hydraulically operated) [Haldex-clutch]	Twin coaxial clutch, electro-hydraulically operated	Haldex-clutch	Hydraulic single-disc clutch	Hydraulic single-disc clutch (Twin coaxial clutch, electro-hydraulically operated) [Haldex-clutch]	Hydraulic single-disc clutch (Twin coaxial clutch, electro-hydraulically operated) [Haldex-clutch]				
Transmission	Manual 6-speed	Manual 6-speed (Automatic 7-speed DSG) [Manual 6-speed]	Automatic 6-speed DSG	Automatic 6-speed DSG	Manual 5-speed	Manual 6-speed (Automatic 6-speed DSG) [Automatic 6-speed DSG]	Manual 6-speed (Automatic 6-speed DSG) [Manual 6-speed]				
Weight											
Kerb weight – in standard version with a 75kg driver (kg)	1,477	1,511 (1,523) [1,602]	1,555	1,714	1,517 {1,524}	1,547 (1,569) [1,645]	1,555 (1,572) [1,632]				
Payload – incl. a driver and extra equipment (kg)	638	638	638	636	638	638	638				
Total weight (kg)	2,040	2,074 (2,086) [2,165]	2,118	2,275	2,080 {2,087}	2,110 (2,132) [2,208]	2,118 (2,135) [2,195]				
Trailer load without brakes (max. kg)	650	700 (700) [750]	750	750	650	700 (700) [750]	750 (750) [750]				
Trailer load with brakes – 12% (max. kg)	1,400	1,500 (1,500) [1,600]	1,600	2,000	1,500	1,800 (1,800) [2,000]	1,800 (1,800) [2,000]				
Body	5-seater, 5-door, 2-compartment										
Drag coefficient C _w	0.29	0.31	0.31	0.32	0.30 {0.29}	0.30	0.30				
Chassis											
Front axle	McPherson suspension with lower triangular links and torsion stabiliser										
Rear axle	Multi-element axle, with longitudinal and transverse links, with torsion stabiliser										
Braking system	Hydraulic dual-diagonal circuit braking system vacuum assisted with Dual Rate										
		Disc brakes with inner cooling and with single-piston floating calliper									
- front brakes											
- front brakes - rear brakes				inner cooling and with single-pisto							
- rear brakes			Disc brakes with i	inner cooling and with single-pisto Disc brakes	n floating calliper						
- rear brakes Steering			Disc brakes with i	inner cooling and with single-pisto Disc brakes nion steering with electro-mechan	n floating calliper						
- rear brakes Steering Wheels			Disc brakes with i	inner cooling and with single-pisto Disc brakes nion steering with electro-mechan 7.0J x 16"; 7.0J x 17"	n floating calliper						
- rear brakes Steering Wheels Tyres			Disc brakes with i	inner cooling and with single-pisto Disc brakes nion steering with electro-mechan	n floating calliper						
- rear brakes Steering Wheels			Disc brakes with i	inner cooling and with single-pisto Disc brakes nion steering with electro-mechan 7.0J x 16"; 7.0J x 17"	n floating calliper						

^{*} Using low-octane fuel may affect engine performance.



Superb with a front-wheel drive

(available for all engine versions except for 3.6 FSI V6/191kW engine)



Superb with a 4-wheel drive and a 4th generation Haldex clutch (1.8 TSI/118kW; 3.6 FSI V6/191kW and 2.0 TDI CR DPF/103 and 125kW engines)







^{**} At kerb weight with extra equipment up to 1,540 kg. [] Applies to 4x4 version.

⁽⁾ Applies to automatic transmission.

^{} Applies to GreenLine version.

Technical specifications – Superb Combi

Engine	1.4 TSI/92 kW	1.8 TSI/118 kW	2.0 TSI/147 kW	3.6 FSI V6/191 kW	1.6 TDI CR DPF/77 kW	2.0 TDI CR DPF/103 kW	2.0 TDI CR DPF/125 kW				
	Turbocharged petrol engine	Turbocharged petrol engine	Turbocharged petrol engine	V6 petrol engine	Turbocharged diesel engine, turbocharger with self-aligning blades, high-pressure direct injection common rail system	Turbocharged diesel engine, turbocharger with self-aligning blades, high-pressure direct injection common rail system	Turbocharged diesel engine, turbocharger with self-aligning blades, high-pressure direct injection common rail system				
Cylinders	4	4	4	6	4	4	4				
Cubic capacity (cc)	1,390	1,798	1,984	3,597	1,598	1,968	1,968				
Max. performance/revs (kW/min ⁻¹)	92/5,000	118/4,500-6,200	147/5,100-6,000	191/6,000	77/4,400	103/4,200	125/4,200				
Max. torque/revs (Nm/min ⁻¹)	200/1,500-4,000	250/1,500-4,500	280/1,700-5,000	350/2,500-5,000	250/1,500-2,500	320/1,750-2,500	350/1,750-2,500				
Air pollution regulation	EU5	EU5	EU5	EU5	EU5	EU5	EU5				
Fuel	Unleaded petrol, RON min. 95	Unleaded petrol, RON 95/91*	Unleaded petrol, RON min. 95	Unleaded petrol, RON min. 95	Diesel	Diesel	Diesel				
Performance											
Maximum speed (km/h)	199	218 (218) [215]	234	247	187 {190}	205 (203) [201]	220 (218) [217]				
Acceleration 0–100 km/h (s)	10.6	8.7 (8.6) [8.8]	7.9	6.6	12.6 {12.6}	10.2 (10.3) [10.8]	8.9 (8.9) [9.1]				
Fuel consumption 99/100 (I/100 km)					, ,						
– urban	9.0	9.5 (9.5) [10.7]	10.7	14.4	6.3/6.1** [5.4]	6.9 (7.7) [7.8]	7.5 (7.5) [8.0]				
- extra-urban	5.6	6.0 (5.9) [6.7]	6.4	7.8	4.6/4.2** {3.8}	4.7 (5.1) [5.5]	4.8 (5.2) [5.3]				
- combined	6.9	7.3 (7.3) [8.2]	8.0	10.2	5.2/4.9** {4.4}	5.5 (6.0) [6.3]	5.8 (6.1) [6.3]				
CO ₂ emissions (g/km)	159	171 (170) [191]	180	237	133/126** {114}	145 (158) [166]	151 (159) [165]				
Turning circle diameter (m)	11.5	11.5	11.5	11.5	11.5	11.5	11.5				
Power transmission											
Туре	Front-wheel drive	Front-wheel drive [4x4]	Front-wheel drive	4x4	Front-wheel drive	Front-wheel drive [4x4]	Front-wheel drive [4x4]				
Clutch	Hydraulic single-disc clutch	Hydraulic single-disc clutch (Twin coaxial clutch, electro-hydraulically operated) [Haldex-clutch]	Twin coaxial clutch, electro-hydraulically operated	Haldex-clutch	Hydraulic single-disc clutch	Hydraulic single-disc clutch (Twin coaxial clutch, electro-hydraulically operated) [Haldex-clutch]	Hydraulic single-disc clutch (Twin coaxial clutch, electro-hydraulically operated) [Haldex-clutch]				
Transmission	Manual 6-speed	Manual 6-speed (Automatic 7-speed DSG) [Manual 6-speed]	Automatic 6-speed DSG	Automatic 6-speed DSG	Manual 5-speed	Manual 6-speed (Automatic 6-speed DSG) [Automatic 6-speed DSG]	Manual 6-speed (Automatic 6-speed DSG) [Manual 6-speed]				
Weight											
Kerb weight – in standard version with a 75kg driver (kg)	1,499	1,533 (1,545) [1,624]	1,577	1,736	1,539 {1,546}	1,569 (1,591) [1,667]	1,577 (1,594) [1,654]				
Payload – incl. a driver and extra equipment (kg)	638	638	638	636	638	638	638				
Total weight (kg)	2,062	2,096 (2,108) [2,187]	2,140	2,297	2,102 {2,109}	2,132 (2,154) [2,230]	2,140 (2,157) [2,217]				
Trailer load without brakes (max. kg)	650	700 (700) [750]	750	750	650	700 (700) [750]	750 (750) [750]				
Trailer load with brakes – 12% (max. kg)	1,400	1,500 (1,500) [1,600]	1,600	2,000	1,500	1,800 (1,800) [2,000]	1,800 (1,800) [2,000]				
Body	5-seater, 5-door, 2-compartment										
Drag coefficient C _w	0.29	0.31	0.31	0.32	0.31 {0.29}	0.31	0.31				
Chassis											
Front axle	McPherson suspension with lower triangular links and torsion stabiliser										
Rear axle	Multi-element axle, with longitudinal and transverse links, with torsion stabiliser										
Braking system	Hydraulic dual-diagonal circuit braking system vacuum assisted with Dual Rate										
- front brakes	Disc brakes with inner cooling and with single-piston floating calliper										
- rear brakes	Disc brakes with filler cooling and with single-piston noating camper Disc brakes										
Steering			Direct rack-and-ni		ical power steering						
Wheels	Direct rack-and-pinion steering with electro-mechanical power steering 7.0.J x 16"; 7.0.J x 17"										
Tyres	205/55 R16; 225/45 R17										
Liquids											
Tank capacity (I)				60							
(v)				50							

^{*} Using low-octane fuel may affect engine performance.



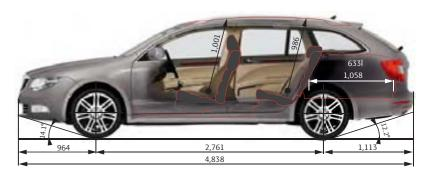
Superb Combi with a front-wheel drive (available for all engine versions except for 3.6 FSI V6/191kW engine)



Superb Combi with a 4-wheel drive and a 4th generation Haldex clutch (1.8 TSI/118kW; 3.6 FSI V6/191kW and 2.0 TDI CR DPF/103 and 125kW engines)










^{**} At kerb weight with extra equipment up to 1,540 kg.

⁽⁾ Applies to automatic transmission. [] Applies to 4x4 version.

^{} Applies to GreenLine version.



Snow chains will guarantee a safe drive even on snow-covered roads. For those who want to have a really elegant vehicle even with winter tyres, we have developed special 17" Flash alloy wheels, designed specially for use with snow chains.




The **Škoda Genuine Accessories** bring you a wide range of various products from the areas of sport and design, music and communication, comfort and utility, transport and last but not least safety. A comprehensive review of our assortment is available in our separate catalogue of accessories, which is available at every Škoda authorised partner.



Clothes hanger is an extremely practical accessory, especially for those who drive to work wearing a suit.



A **towing device**, which is removable, will enable your Superb to tow a trailer of up to 2,000 kg, based on the engine version.



A **Styling kit** is offered to our customers who desire a vehicle with a more sporty appearance. It includes a front bumper spoiler, a rear diffuser, a decorative exhaust pipe end piece and a spoiler for the 5th door for Superb or a roof spoiler for Superb Combi.

Merchandise



Shoe polishing kit



Elegant metal ballpen



Zippo lighter - type 200



Men's sweater in Rosso Brunello colour



Ladies' sweater in grey colour

General information

ŠKODA SERVICE

Put your car in good hands. We give you good reasons to choose an authorised Škoda service partner.

We offer you first-class quality

Your car requires advanced technology. For this reason, all the Skoda authorised service partners have special tools and quality diagnostic systems at their disposal which in combination with the technological procedures prescribed by the manufacturer ensure the perfect functionality and reliability of your car.

Professionally trained staff by the manufacturer

The ever-rising standard of the technology used in the car requires corresponding professional qualifications on the part of the staff. To meet this requirement, the manufacturer organises regular training for the staff of the authorised service partners in order to provide them with up-to-date information important for their activities.

Our motto: be fair and open with our customers

Careful, professional and friendly counselling for the customers upon acceptance of orders is of great importance to us in the same manner as diligence and completeness with respect to repairs and maintenance work. All this is continuously monitored by internal quality control of the provided services.

Comprehensive range of services:

Service inspections

For your car to remain in top condition and functional for a long time and, optionally, not to forfeit warranty, it is essential for your Škoda authorised service partner to perform regular service inspections. The service schedule informs you when the service inspection must be done.

· Body and paintwork service

Damage to the body and painted areas following an accident will be fixed by your authorised Škoda service partner in an expert manner, in accordance with information from the manufacturer, using Škoda genuine parts. This is important not only for your safety, but also for functionality and maintaining your car's value.

Courtesy car

The authorised Škoda service partner can provide you with a courtesy car for the period of repair or service inspection.

• Pick-up and delivery service

If you are unable to take your vehicle to a Škoda service, an authorised Škoda service partner will arrange a date with you to pick up the car. The car will be delivered back after the service work has been completed.

The listed services represent only a part of the wide range of Škoda service offers, which may vary from country to country. Please contact your authorised Škoda service partner for further details and information on the range and specific conditions of services they offer.

ŠKODA GENUINE ACCESSORIES

Škoda Genuine Accessories offer you child safety seats, roof rails, alloy wheels, sunblinds and more. For more detailed information on the complete Škoda Genuine Accessories range see the individual Škoda model catalogues.

ŠKODA GENUINE PARTS

afetv

Škoda genuine parts are identical to those used during the assembly of Škoda vehicles. The use of first-class materials and technologies guarantees safe and worry-free driving.

Availability

Škoda Auto offers a comprehensive range of parts and equipment items that are used in the vehicle's batch production and does not merely focus on high-turnover parts. Škoda ensures the provision of genuine parts even after the relevant model is discontinued.

Long service life

The use of first-rate materials and production technologies in the manufacture of Škoda genuine parts ensure their maximum reliability and long life.

Environment protection

The Škoda Genuine Parts range includes exchange parts whose production has a low environmental impact in terms of waste, excess heat and water pollution.

INFORMATION ON THE INTERNET

Information is available at www.skoda-auto.com to assist you in deciding which vehicle suits your needs, thanks to the detailed descriptions and photographs of all our models.

ŠKODA FINANCE

ŠkoFIN offers solutions for both individuals and businesses. You can learn about the current offer through any authorised Škoda partner. The credit or lease contract can also be concluded online directly with the car dealer.

GLOBAL FLEET

The Śkoda Auto Global Fleet Services offer B2B fleet solutions to customers with all kinds of requirements. A fleet made up of Śkoda cars offers unmatched roominess, long-lasting quality, safety, low total costs of ownership and, as a result, excellent value for money. You can find more information about our products and services at www.skoda-auto.com/fleet.

One of the most important goals of Škoda Auto is the development and production of products that are as environmentally friendly as possible throughout their life cycle phases, placing principal emphasis on the selection of recyclable materials. Our Škoda cars are manufactured using progressive types of technology in modern production facilities that meet the strictest criteria. Anticorrosive protection of the cars' painted parts is based exclusively on lead-free cataphoresis (KTL) and water-soluable paints.

Our company strategy includes limiting fuel consumption and emissions. As a result, the engines of Škoda Auto meet the current emission regulations. We also offer diesel engines with Diesel Particulate Filters (DPF). All products made by Škoda Auto adhere to the laws and regulations concerning the protection of soil and water. As a result of these activities, Škoda cars meet technical, safety, quality and environmental requirements. Škoda Auto contributes to the preservation of a clean environment and provides mobility and comfort to its customers.

The environmental logo expresses Škoda Auto's awareness of, responsibility for and attempts at the sustainable development of the company and a friendly approach to life and nature.



