## **OPEL COMBO CARGO**



Wir leben Autos.





# THE PROFESSIONAL MODEL FOR MODEL PROFESSIONALS.

Employee of the month, every month. Set the Opel Combo a task and it delivers. With a string of commercial firsts to its name, its qualifications are outstanding. It's available in a variety of different versions, with a long or standard wheelbase and two different heights, all of which can be customized with a wide range of accessories. It's reliable, versatile and efficient to run, plus it can effortlessly haul loads that weigh up to a ton. If that's the sort of résumé you like to read, we think you'll like what you see in this brochure.

#### CONTENTS

#### please adjust index

#### **OPEL COMBO CARGO**

4 The Combo Cargo	04
4 Cargo	14
6 Capacity	16
8 Practicality and Comfort	18
O Safety and Infotainment	20
2 Accessories	22
4 Variants	24
6 Specifications	26
8 Engines and Transmissions	28
9 Rims and Wheels	29
2 Trims and Surfaces	32
3 Paints and Colours	33
4 Opel Service	34

The contents of this catalogue were accurate at the time of going to print (0.02014). We reserve the right to alter specifications and equipment at any time. Please consult your Opel dealer for the very latest information.





The Combo Cargo is at the top of its class. It has the highest rear axle weight, the longest load space, one of the largest load volumes in its available size classes, very low load sills and fuel consumption figures, for example on the 1.3 turbo diesel with Start/ Stop. When it comes to key business tools, you always invest in the best. In the long and short term, the Combo Cargo is an excellent investment.







CUT DOWN. TOOL UP.

Reduce your overheads and increase your potential for growth. With its high capacity and low running costs, the Combo is a tool that gives your business the edge. There are a host of options for customizing your van so you can transport all sorts of loads efficiently and safely, from parcels and pipes to ladders and lawnmowers. Even with heavy equipment the handling stays sharp and the ride is comfortable, so for the last call of the day you'll feel as fit as you were for the first.

# BUILT BY EXPERTS WITH EXPERTS IN MIND.

Whatever your trade, there's a Combo that gets the job done. The Combo Cargo range lets you tailor your van to your business needs – with a standard or long wheelbase, standard or high roof, one or two sliding side doors (or none<sup>1</sup>), a single tailgate or asymmetrical rear doors. Factor in all the other customization options, low consumption, low emissions and low servicing costs, and every Combo looks like a win-win investment.







When it comes to carrying more, one Combo stands out. The long-wheelbase, high-roof version of the Panel Van has a load compartment up to 1.714 mm wide and 2.170 mm long, or fully 3.400 mm if you fold the front passenger seat flat. It's 1.550 mm high, so tall objects should fit in easily. The same goes for bulky loads, with a total volume of 5 m³, or 5,4 m³ with the passenger seat flat. The 1.000 kg payload makes sure you won't be going back and forth with anything that weighs less than a tonne.









# NO WORRIES COME STANDARD.

The Combo Cargo has all the features to make it the ideal working environment for anyone who spends their days behind the steering wheel, which in the Cargo is fully reach- and rake-adjustable. Other standard features include electric windows and central locking. A broad range of options and accessories lets you fine-tune your van to your needs.







- 1. Practical ideas at your fingertips. The Cargo dash is clearly laid out and the controls are easy to reach and operate. The high driver's seat gives you an excellent all-round view of the road.
- 2. Overhead storage. The Cargo is packed with practical ideas that make light of your day. Like a shelf that runs across the top of the windscreen for storing folders, worksheets and other items that it's good to have close at hand.<sup>1</sup>
- 3. Adjusting the driver's seat. Fitted with a four-way adjustable driver's seat, the Cargo gives you the choice to adjust the seating to your most comfortable position.

<sup>&</sup>lt;sup>1</sup>Standard for high-roof models. Optional on standard-roof variants. Pictures may show optional equipment.

## > CAPACITY.

Open the rear doors of the standard-wheelbase Combo Cargo and you're looking at a record holder. The biggest load space in the category (L1H1 and L1H2) will comfortably take everything from euro-pallets to plants and heavy machinery. For even bigger loads, you can choose the high roof and combine it with the long wheelbase.



A wide range of Opel accessories and options will enhance safety and help you organize – or even extend – the Combo's huge load space. For example, Opel's FlexCargo® hinged wire bulkhead that protects the driver against slippage in the load space. Or bi-link rear suspension that gives you the best possible ride quality and handling even when you're hauling big loads. If you need even more space, we also offer a variety of roof carrier systems and Opel towing equipment.

- **1. Pack a load.** At a massive  $3.4 \,\mathrm{m}^3$  for the standard-wheelbase version, you can't miss the Combo Cargo's enormous load area. The high-roof with long-wheelbase version (L2H2) packs up to  $5.4 \,\mathrm{m}^3$  (with passenger seat folded).
- **2.** Roof flap. Another clever option for fitting in long objects. Simply push a button and the rear part of the roof automatically opens up to an angle of 46°, giving you a gap that's 916 mm wide.
- **3.** The ladder carrier. Fit these optional bars in your vehicle and you can fix a foldable ladder out of sight under the roof where it won't get in the way of your other gear.





# > PRACTICALITY AND COMFORT.

From front power windows to a sliding side door<sup>1</sup>, the Cargo range is packed with practical features that make it a good place to work. Options like an on-board generator, dashboard-mounted document holder or Electronic Climate Control improve productivity and comfort.

- **1. Electronic Climate Control.** An optional advanced air-conditioning system lets you set the temperature of the van and maintains it.
- 2. Asymmetrical rear doors. The Cargo comes with asymmetrical rear doors as standard or an optional tailgate. If your destination has a low ceiling, the doors are the more practical choice. Either way, an extra low rear load sill (545 mm) makes it easy to load.











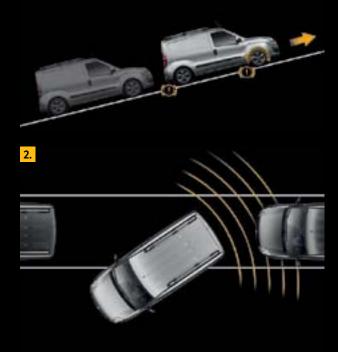
- **3.** Removable light. At the top right end of the load area there's a removable torch for when you're working in dark surroundings.
- **4. Opel's Easytronic® semi-automatic transmission** lets you choose which way you want to change gears. Select automatic for an easy ride in stop-and-go traffic, or switch to manual for a more hands-on drive.
- **5.** Heated front seat. By simply pushing a button, you can enjoy heated seating when you have to work on cold mornings.
- **6.** Lumbar-adjustable seat. The optional six-way adjustable driver's seat comes with lumbar support and a separate armrest, so you can adjust the part that affects the health of your back.

<sup>&</sup>lt;sup>1</sup> Standard on long-wheelbase versions.

# SAFETY AND INFOTAINMENT.

Safety in the workplace is important to any business. The Combo comes with a sturdy passenger cell made of high-grade steel, ABS with Electronic Brake-force Distribution and a driver airbag, a passenger airbag is optional. Active safety equipment includes driver aids like ESP® with Anti-Slip Regulation and Hill Start Assist. There's an optional radio/CD/MP3 stereo and navigation system to keep you informed and entertained, plus a wireless communication system to keep you in touch with your network.





1. Hill Start Assist. Move off with ease on the steepest inclines. This feature holds the foot brakes for two seconds after you release the handbrake.

**2.** Park Assist. A feature that does exactly what the name says. Ready to alert you whenever you're getting close to nearby objects, the rear sensor signal lets you park without stress.









- 3. Radio CD 50 with multimedia reader. This optional system is compatible with MP3 formats and includes a hands-free text message reader and radio/media player that you can operate via steering wheel-mounted controls. All other media formats are supported via Bluetooth® and the aux-in/USB port.
- 4. TomTom GO 1000 LIVE sat nav. Combined with a docking station, this portable navigation system offers all the benefits of a factory-installed sat nav plus the perks of a mobile unit.
- **5. Steering wheel-mounted multimedia controls** help you multitask and still concentrate on the road. You can adjust speaker volume and the text message read-out, accept incoming calls or set voice recognition and stereo options.
- 6. Alternative aux-in/USB ports for the Bluetooth® text message reader. Access compatible mobile devices via Bluetooth® or aux-in/USB to safely read text messages and multimedia files like MP3, MP4 and WMA. You can keep your hands on the wheel while incoming messages are read over the speakers.

All features and equipment described in this section are available as an option.

## > ACCESSORIES.

A host of affordable options let you customize your Combo to the specific needs of your business, from interior panelling and ladder holders to an integrated system of Thule roof accessories.








- 1. Roof rack tray. Including a load roller for handling long and heavy items on the roof, this tray ensures anything up top is kept safe and secure.
- **2.** Roof base carrier. Designed for attaching all your equipment and accessories with ease. The three T-tracks that run across the top are secured by lockable caps and can be taken off in next to no time.
- 3. Roof base carrier with Thule ladder tilt. A special extension reaches down over the side of the van, so you can quickly load and unload your ladder without stretching. A ratchet mechanism with a strong rubber strap makes it easy to secure the ladder in place.



Whatever you need. From awnings to reflective clothing, Opel offers the full range of accessories. Visit our online catalogue at www.opel-accessories.com







**5.** Rear windows grilles protect your van and its valuable load from break-in. The grilles reduce the damage caused by erratic movements in the load area.

**6. Seat covers.** Protect the original good looks of the seat fabric, arm and headrests. Combo lettering is embroidered in silver.

**7. Trailer hitch.** We offer a great choice of different hitches, from removable and fixed to heavy-duty hooks and flange balls.

The Thule roller extension (pictured online) helps make loading and unloading easier whilst also protecting the surface of the roof. An integrated roller moves back and forth to make sure the extension is level with the rear edge of the roof.

The Thule front load stop system allows you to create your own safe carrier solution for bulkier loads. Simply secure objects by adjusting the stops and side profiles to the length you need (details online).

Shelving and storage for professionals. Every job has its organizational demands, some easier to meet than others. Our stowage and storage products include modularly compatible and purpose-designed racks, bins and boxes to suit virtually any application. Built by our network of certified suppliers, they add robust working precision to load flexibility, maximizing crew efficiency.

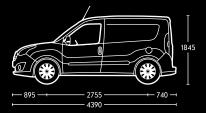




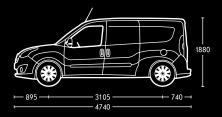
### **VARIANTS.**

The family of Combo specialist commercial vehicles is so varied that we can't show every version here, but we can show you an outline of the most popular versions. Your dealer will be happy to go through the full range.

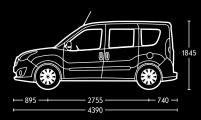
Whatever your profession, the Combo range has a model to match. You can choose a standard or long wheelbase, standard or high roof, tailgate or two asymmetrical rear doors, with windows or without. There's even a 5-seater passenger variant with a standard or long wheelbase.



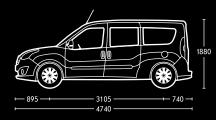
Cargo with standard wheelbase and standard roof.



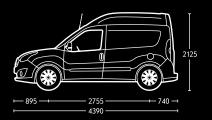
Cargo with long wheelbase and standard roof.



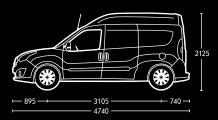
Cargo glazed with standard wheelbase and standard roof.



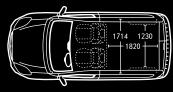
Cargo glazed with long wheelbase and standard roof.



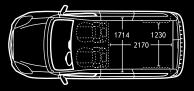
Cargo with standard wheelbase and high roof.



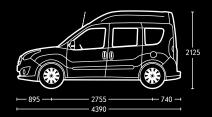
Cargo with long wheelbase and high roof.



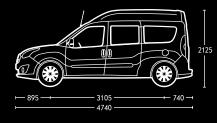
Cargo with standard wheelbase and standard or high roof.



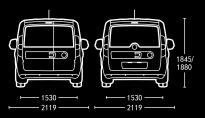
Cargo with long wheelbase and standard or high roof.



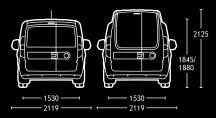
Cargo glazed with standard wheelbase and high roof.



Cargo glazed with long wheelbase and high roof.



Cargo with asymmetrical rear doors or tailgate.



 ${\it Cargo with standard or high roof.}$ 

## > SPECIFICATIONS.

Business performance is ultimately about numbers. The figures in these tables show how the Combo can help your business perform.

DIMENSIONS	L1H1	L1H2	L2H1	L2H2
Exterior dimensions in mm				
Max. length	4.390	4.390	4.740	4.740
Max. height (at kerb weight)	1.845	2.125	1.880	2.125
Max. width (incl. mirrors)	2.119	2.119	2.119	2.119
Wheelbase	2.755	2.755	3.105	3.105
Overhang, front	895	895	895	895
Overhang, rear	740	740	740	740
Turning circle in m	11,2	11,2	12,5	12,5
Interior dimensions in mm				
Load length	1.820	1.820	2.170	2.170
Load length, front passenger seat/rear bench folded	3.050	3.050	3.400	3.400
Load height	1.305	1.550	1.305	1.550
Load width	1.714	1.714	1.714	1.714
Width between wheel arches	1.230	1.230	1.230	1.230
Aperture dimensions in mm				
Rear split door height	1.250	1.455	1.250	1.455
Rear split door width	1.231	1.231	1.231	1.231
Rear step-in height	545	545	545	545
Side door height	1.175	1.175	1.175	1.175
Side door width	700	700	700	700

WEIGHTS AND VOLUMES	L1H1	L1H2	L2H1	L2H2
Weights and axle loads¹ in kg				
Kerb weight <sup>1</sup>	1.240–1.450	1.260–1.470	1.300–1.490	1.460–1.500
Payload <sup>2</sup>	750–1.000	750–1.000	900–1.000	1.000
Permissible gross vehicle weight <sup>3</sup>	1.990-2.430	2.010–2.420	2.200-2.470	2.460–2.500
Permissible front axle weight	1.090–1.120	1.090–1.120	1.200	1.200
Permissible rear axle weight	1.140–1.450	1.140–1.450	1.450	1.450
Max. roof load	100	-	100	-
Towing capacity, unbraked	500	500	500	500
Towing capacity, braked	1.000–1.500	1.000–1.500	1.000–1.500	1.300–1.500
Volumes in m <sup>3</sup>				
Load volume	3,4	4,0	4,2	5,0
Load volume, front passenger seat/rear bench folded	3,8	4,4	4,6	5,4

L = length, 1 = standard, 2 = long H = height, 1 = standard, 2 = high

<sup>&</sup>lt;sup>1</sup> For standard vehicles including all fluids, 90 % fuel tank and spare wheel (where fitted). Weights and axle loads will vary according to the vehicle specification (including options and accessories), which will impact the payloads. <sup>2</sup> Includes the weight of the driver. <sup>3</sup> Gross plated weights (including axle weights) quoted on the vehicle plate must never be exceeded.

### **POWERTRAIN.**

How well a vehicle holds a load is one thing. How well it shifts is another.

Every Combo gives you a lot of van for your money and Combo engines give you a great drive for their size. You can look forward to long service intervals (up to 35.000 km or two years) and excellent fuel consumption, for example on the especially efficient 1.3 CDTI diesel engine. Most engines are available with optional Start/Stop technology, reducing urban cycle fuel bills, the standard shift indicator helps to further minimize

consumption. There are seven engines in total to choose from, depending on the type of Combo you buy: two 1.4 litre petrol units – naturally aspirated and turbocharged, one natural gas engine and four turbocharged diesels.

ENGINES AND TRANSMISSIONS											
Engines	1.3 CDTI with Start/ Stop System <sup>2</sup> (66 kW/90 hp)	<b>1.3 CDTI</b> <sup>2</sup> (66 kW/90 hp)		<b>1.6 CDTI</b> with Start/ Stop System (77 kW/ 105 hp)	<b>1.6 CDTI</b> (77 kW/ 105 hp)	<b>2.0 CDTI</b> (99 kW/ 135 hp)	<b>1.4i</b> with Start/ Stop System (70 kW/95 hp)	<b>1.4i</b> (70 kW/95 hp)	<b>1.4 Turbo</b> <sup>3</sup> (88 kW/ 120 hp)	<b>1.4 CNG</b> (88 kW/120 hp)	
Transmission	MT-5	MT-5	MTA-5	MT-6	MT-6	MT-6	MT-5	MT-5	MT-6	W.	Г-6
Emission standard	Euro 5	Euro 5	Euro 5	Euro 5	Euro 5	Euro 5	Euro 6	Euro 6	Euro 6	Euro 6	
Table shows scale of consumption and emission data depending on variants and tyres. Please contact your Opel dealer or refer to price list for specific information.											
Fuel	Diesel	Diesel	Diesel	Diesel	Diesel	Diesel	Petrol	Petrol	Petrol	Petrol	CNG⁴
Fuel consumption in I/100 km <sup>1</sup>											
Urban	6,0-5,9	6,6–6,5	5,6–5,5	6,4–6,1	7,1–6,7	7,4–7,2	9,7–9,2	10,4–9,9	to follow	9,7	9,9 (6,5)
Extra-urban	4,3–4,2	4,3–4,2	5,2–4,6	5,3–4,6	5,4–4,7	5,5–5,1	5,9–5,7	5,9–5,8	to follow	6,1	6,1 (4,0)
Combined	4,9–4,8	5,1–5,0	5,3–4,9	5,7–5,2	6,0–5,4	6,2–5,9	7,3–7,0	7,5–7,3	to follow	7,4	7,5 (4,9)
CO <sub>2</sub> emission combined in g/km <sup>1</sup>	129–126	136–133	140–130	150–136	158–143	163–154	168–163	174–169	to follow	173	134

MT-5/MT-6 = 5-/6-speed manual transmission MTA-5 = 5-speed Easytronic® transmission

All information was accurate and up to date at the time of going to print. The company reserves the right to alter engine specifications at any time, which may influence the content of the shown data. Please consult your Opel dealer for the latest information. Fuel consumption data and  $CO_2$  emission data are determined according to regulation R (EC) No. 715/2007 (in the version respectively applicable). The figures for fuel consumption and  $CO_2$  emissions do not relate to a specific vehicle and are not part of an offer. They are provided only for the purpose of comparison between different vehicle variants. Additional equipment may increase the kerb weight of the vehicle and impact the payload. This may lead to a reduction in top speed and increased acceleration time. Driving performance figures assume a 75 kg driver plus a 125 kg load.

<sup>&</sup>lt;sup>1</sup> In acc. with regulation R (EC) No. 715/2007 (in the version respectively applicable). <sup>2</sup>Only available with standard roof. <sup>3</sup>Only available with standard roof. <sup>4</sup>H gas in m³/100 km (converted to kg/100 km) in acc. with regulation R (EC) No. 715/2007 (in the version respectively applicable).

## Wheels for the Combo Cargo strike the ideal balance between form and function.

## RIMS AND WHEELS.







16" steel wheel.2



15" alloy wheel.3



16" alloy wheel.

TYRE LABELLING			
Dimension	185/65 R15	195/65 R15	195/60 R16
Tyre Fuel Efficiency Rating	E-C	E-C	E-C
Tyre Wet Grip Rating	C–A	E-C	C–B
Tyre Noise Rating (dB)	69–68	70–68	72–70
Sound Class	<b>((+1))</b> – <b>((+1))</b>	<b>((.1)</b> – <b>((.1)</b>	<b>((-1)) – ((-1))</b>

# > A WHOLE LOT CLEANER THAN HUGGING TREES.

Opel is committed to reducing the impact of cars on the environment and the Combo proves that's no empty promise. Even if your van is on the road all day, you can do your bit for sustainability – and cut your operating costs – by choosing an engine and transmission fitted with ecoFLEX automatic Start/Stop technology. Alternatively, fit your Combo with the efficient 1.4 litre ecoFLEX natural gas (CNG) engine with 88 kW (120 hp).

Saving by stopping. Start/Stop can add up to significant fuel, cost and emission reductions on urban cycle. It automatically cuts the engine whenever you stop the car and apply the brakes, for example at traffic lights. When you release the brake, the system quickly starts up the engine again on its own so you're ready to move off. All the Combo engines are available with the Start/Stop system, except the 2.0 litre CDTI and CNG units.





# TRIMS AND SURFACES.

Choose from a number of hard-wearing yet great looking interior surface options.

Black.

DASHBOARD

СОМВО	CARGO		
Trims			
Seat fabric name	Cubus	Vinyl	
Seat colour	Black and Grey/Black	Grey/Grey	
Dashboard	Black	Black	
Solid body colours			
Polar White	•	•	
Tomato Red	•	•	
Deep Blue	•	•	
Two-coat metallic body colours			
Ruby Red	•	•	
Twilight Blue	•	•	
Marine Blue	•	•	
Silver Fish	•	•	
Midnight	•	•	
Pepper Dust	•	•	

• = available <sup>1</sup> Standard. <sup>2</sup> Optional.

#### **SEAT INSERTS/SEAT BOLSTERS**

Cubus in Black and Vinyl in Grey/Grey.<sup>2</sup> Grey/Black.<sup>1</sup>





# PAINTS < AND COLOURS.

The Combo range is available in a selection of smart and dynamic colours.

**SOLID** 



#### > OPEL FOR LIFE.

Every Opel is designed and built to perform day in and day out. But like any piece of precision engineering, it performs best when it's cared for by people who really know what they're doing.

Throughout Europe, more than 6.000 Opel repair shops are ready to deliver professional and punctual service. As you'd expect, they'll repair your vehicle to the highest standards. As you might not expect, they'll tell you exactly what's been done and why, and they'll give you a clear and concise overview of any costs. To find your nearest authorized repairer, go to <a href="https://www.opel.com">www.opel.com</a> or call the Opel service hotline:

XXX-XXX-XXX, Monday to XXday, X a.m. to XX p.m

Please fill in your local specifications

Opel Roadside Assistance. This mobility service is free of charge for all new Opel vehicles for one year after they were first registered or delivered to the customer by the distributor, depending on which date comes first. No matter where you are, Opel Roadside Assistance is there to help. In more than 40 European countries, round the clock. Offering services such as breakdown assistance, towing, a hire car, hotel accommodation or the organization of onward transportation, e.g. via rail or air (please see programme conditions). Your distributor or authorized repairer will be happy to offer an extension at your annual service.





#### www.opel.com

Some illustrations in this brochure contain special equipment not included in standard delivery. The information contained in this brochure was accurate at the time of going to print. We reserve the right to make changes in design and equipment. The colours printed in the brochure only approximate actual colours. Illustrated optional equipment is available at extra charge. Availability, technical features and equipment provided on our vehicles can vary outside of the Federal Republic of Germany. Information about Design for Recycling, take-back locations for End of Life Vehicles (ELVs) and the recycling of ELVs can be found on the Internet page www.opel.com. For precise information on the equipment provided on our vehicles, please contact your local Opel partner.

PEFC"
PEFCOL31-1160

#### PEFC certified

This brochure is from sustainably managed forest and controlled sources.

www.pefc.org

ADAM OPEL AG, Rüsselsheim Edition 03/14

#### **OPEL SERVICE.**

Every Opel is designed and built to perform day in and day out. But like any piece of precision engineering, it performs best when it's cared for by people who really know what they're doing.

Europe-wide Customer Service. More than 6.000 Opel repair workshops including over 2.000 commercial vehicle specialized service centres throughout Europe are prepared to provide individual, professional, and punctual service. Good service also includes explaining to you in detail what has been repaired and why, and where this is shown on the invoice.

#### OPEL RoadPlus.

Maximum uptime: Your vehicle will be immediately diagnosed without appointment should you need to visit one of our Opel commercial vehicle repair workshops. Smaller repairs are done while you wait and standard wear-and-tear parts will be replaced within a day. Should the repair take more than 3 hours, an alternative transport solution shall be made available to you free of charge within the first

3 years of ownership of your new vehicle. **Customer Information Centre:** Your Opel partner is at your service for all questions and special requests. For any additional information on your van, you may also contact our Opel Customer Information Centre, tel. (add: local no.).

Opel Roadside Assistance: This mobility service is valid and free of charge for all new Opel vehicles during the first year after the date on which they were first registered or delivered to the customer by the distributor, depending on which date comes first. No matter where you are, the Opel Roadside Assistance is there to help. In more than 40 European countries — round the clock. Offering services such as breakdown assistance, towing services, rental car, hotel accommodation, or the organization of onward transportation, e.g. via rail or air (please see programme

Please fill in your local specifications.

conditions). Your distributor or authorized repairer will be happy to offer an extension at your annual service.

Financing Offers. Opel Finance offers you interesting tailor-made financing models. You alone decide how you would like to pay for your vehicle, in accordance with your particular needs.

Leasing Offers. You can also lease your Opel, e.g. through Opel Leasing. Leasing terms can be adapted to fit your business requirements and capabilities. Also, Master Lease offers you a complete fleet management service from one source.

Insurance Service. Our Opel Insurance Services rounds off the Opel service package. We offer Opel customers all types of automotive insurance.

Opel Rent Service. Opel Rent will keep you on the road if your vehicle is out of service.

New Vehicle Warranty. This warranty applies to all new Opel commercial vehicles for a period of 24 months without any mileage restrictions, as from the day on which it was either registered for the first time or delivered to the customer by the Opel partner, depending on which date comes first.

**Extended Vehicle Warranty.** This repair cost insurance enables you to extend the warranty on your new vehicle to a maximum of xx years.

#### Up to 8 year Anti-Perforation Warranty.

Opel provides you with a reliable longterm warranty against perforation according to the warranty conditions as described in the service booklet.

Parts and Accessories. All items necessary to maintain your vehicle in perfect condition and to individualize it for your private and business needs are available at your Opel partner.

Recycling. Information about Design for Recycling, Take-Back points for End of Life Vehicles (ELVs), and the recycling of ELVs can be found on the Internet at www.opel.com

In case of any questions, please ask your Opel partner. More information can be found under www.opel.com

