

















DS 9 E-TENSE 225 RIVOLI +, Pearl Crystal, 19" VERSAILLES alloy wheels













Rubis Red OPERA interior











The flanks are smooth with a crisp line that stretches from the headlamps at the front to the lights at the rear. This is emphasised by the flush fitting door handles and a black roof which enhance DS 9's elegant shape.

At the rear, the same fluidity moves between the wings, the badge and the boot lid.

The sculpted lights contrast with this by creating the impression of scales to give a three-dimensional effect. They are highlighted by strips 'sabres' at the side, a tribute to design features from the great French coachbuilders of the 1930s.





FIND A DEALER







DS 9 E-TENSE 225 RIVOLI +, Pearl Crystal, 19" VERSAILLES alloy wheels













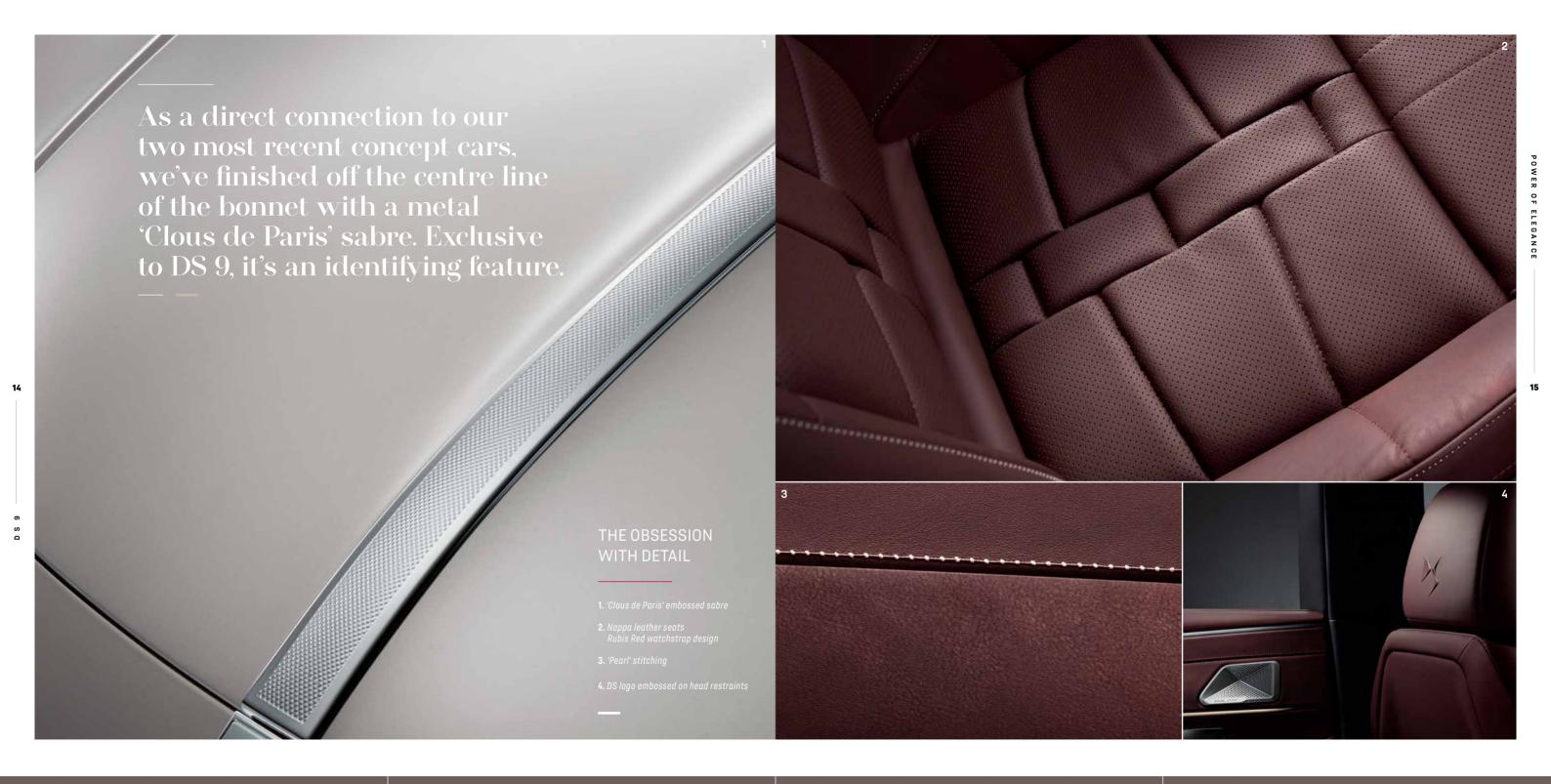












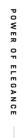


























SOUND AT ITS PUREST

For DS 9, our experts came up with a concept for acoustic comfort. Laminated windows with an acoustic film combine with a bond-welded body that eliminates vibrations, to create a genuine atmosphere of peace and quiet. This work of craftsmanship enhances the purity of sound delivered by the 14 speakers of the FOCAL Electra® audio system.

EVERYONE HAS THEIR OWN SPACE

DS 9 has been designed so each occupant enjoys the same level of comfort. In the front, as in the back, the seats are heated, cooled and massaging. With its long 2.90 metre wheelbase, DS 9 offers rear passengers a vast amount of room. The Lounge armrest contributes to the overall comfort. It offers storage fitted with USB ports and features controls for the seats' massage function.









































A COCKPIT GENUINELY **FULL OF TECHNOLOGY**

DS 9's 12 inch digital instrument panel with stylish graphics can be fully personalised. It lets you see all the driving information you need by using a scrolling menu controlled via the steering wheel.

Six modes can be accessed including DS DRIVE ASSIST and even DS NIGHT VISION.



NAVIGATION



DS NIGHT VISION

ONBOARD YOU'RE IN CONTROL

The 12 inch HD central touchscreen lets you operate all the vehicle's functions with a series of 'virtual' pushes as well as with a chrome and crystal controller.

This set of controls gives you immediate access to the features of the E-TENSE hybrid system: energy flow, consumption figures, deferred charging, eSave function.

Other features are just a click away: comfort, media and connectivity, safety (SOS & assistance), maintenance (via telemaintenance), connected navigation and entertainment (Mirror Screen*: Android Auto™, Apple CarPlay™...).





APPLE CARPLAY ™ (Also available in Android Auto™)















^{*} Available with compatible smartphones

























DS ACTIVE LED VISION

DS ACTIVE LED VISION brings together design and technology. Three swivelling LED units work with a main LED unit. Depending on the angle of the steering wheel, the speed of the car and weather conditions, these move from side to side and up and down. The range of lighting is either reduced or increased. Depending on what's required, the beam of light is widened or positioned better to illuminate the sides of the road more or less.

SIX MODES ARE OFFERED:

- PARKING
- TOWN BEAM The width of the beam is increased to enable you to identify hazards at the side of the road.
- COUNTRY BEAM Activated from 31 mph, this mode focuses on looking straight ahead (most suitable for country roads), but wide enough to take in the sides of the road to illuminate hazards.
- MOTORWAY BEAM Above 68 mph the brightness of the lighting units is more intense.

The headlight and LED units rise slightly to increase the beam's range.

- ADVERSE WEATHER When the windscreen wipers are on, the beam adapts to enable you to pick out white lines more easily while the main headlight reduces its intensity to prevent any chance of dazzling.
- HIGH BEAM This mode is activated whenever you want by the automatic main beam function. The power and range of the light are set to maximum to illuminate the length and breadth of the carriageway.

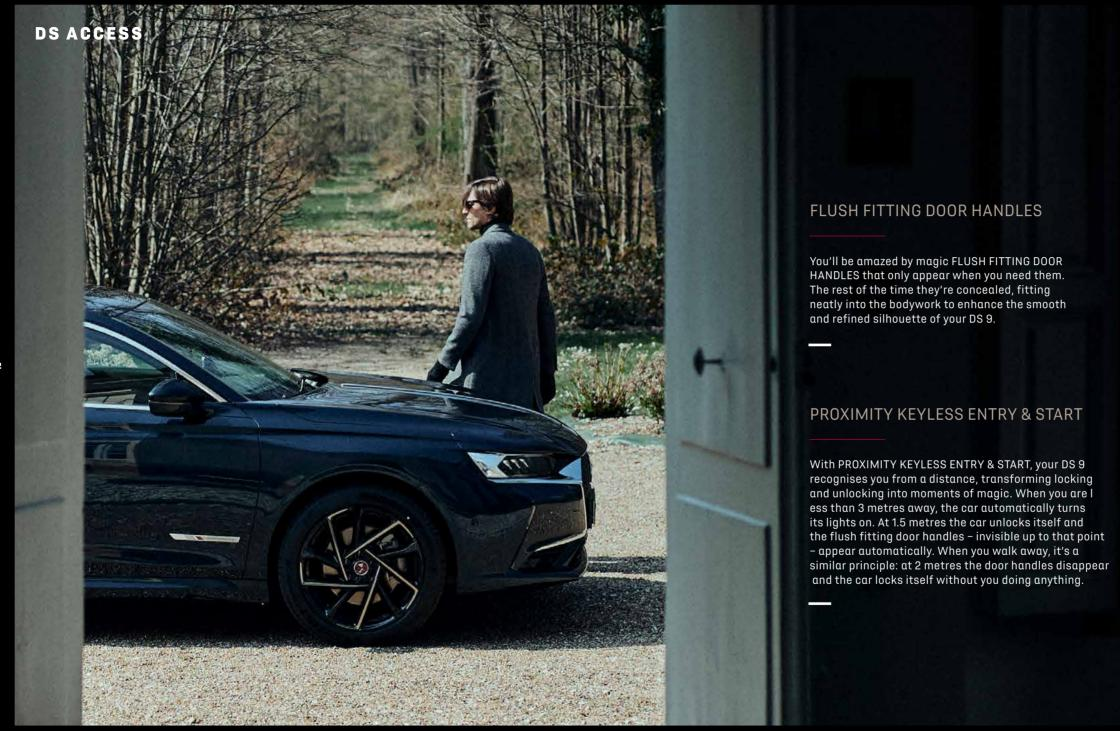















DS 9 PureTech 225 Automatic, PERFORMANCE Line +, Midnight Blue, 19" MONACO alloy wheels




















































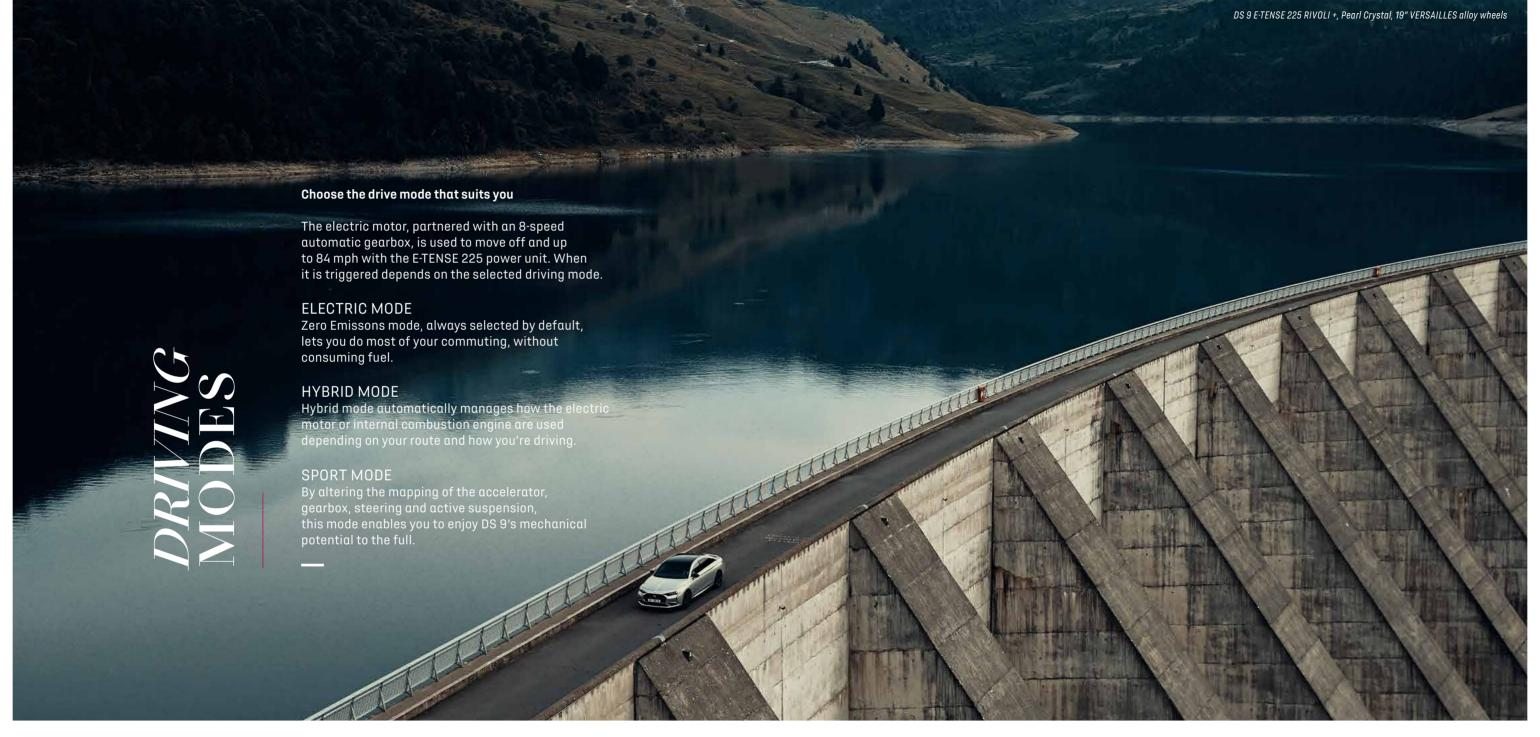






DS 9 E-TENSE 4x4 360 PERFORMANCE Line + , Midnight Blue, 20" MUNICH alloy wheels



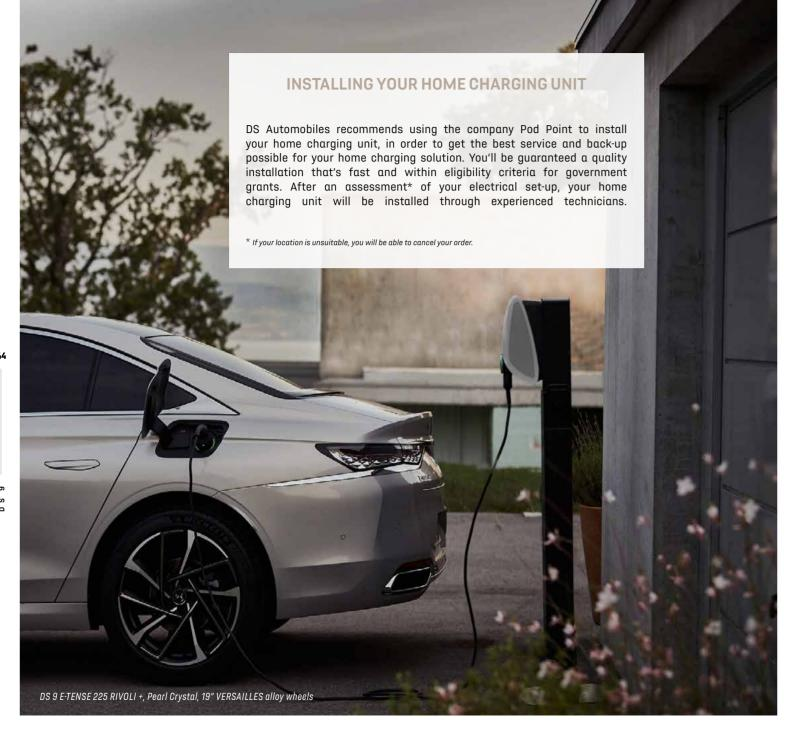












With the cables that come with the car, you can use any public or home charging point.

DS Automobiles uses a recommended partner to install a home charging unit.

An Accelerated Charging Cable (for use with home charging unit) and a Domestic Charging Cable (for occasional use with a standard UK 3-pin socket) are supplied with the car.



STANDARD 3-PIN SOCKET

- Domestic charging

- CHARGING TIME: 100% between 7 and 8hrs



HOME CHARGING UNIT

- Accelerated charging

- CHARGING TIME: 100% in 1hr 45














ORDER ONLINE

E-TENSE REMOTE CONTROL

E-TENSE REMOTE RANGE INFORMATION

With the MyDS smartphone app, see your car's current state of charge or the estimated remaining range. At a glance view the state of charge and pre-set your car's temperature.

REMOTE CHARGING

While your car is charging, see the speed of charge and estimated charging time. You can also programme the start time for deferred charging, for example during the hours of cheap-rate electricity.

TEMPERATURE PRE-SET

Configuring the cockpit temperature pre-set enables you to programme your car's heating* or air conditioning*. Designed for your comfort, this feature is available whether your car is plugged in or not.

* Ambient temperature 21°C.

SEAMLESS MOBILITY

PUBLIC CHARGING

With Charge My Car, available with the FREE2MOVE SERVICES app, you can access the largest network of public charging points across Europe. It's easy to take advantage of this network! Create an account on FREE2MOVE SERVICES, subscribe to the offer, start the app in your car, and get your charging card.

JOURNEY PLANNER


Included in the Charge My Car scheme, a planning feature enables you to prepare for long journeys depending on the actual range of your car. Work out the true length of your trip (including charging time), select the perfect itinerary and send it to your car's navigation system.





To use Charge My Car, download the MyDS app









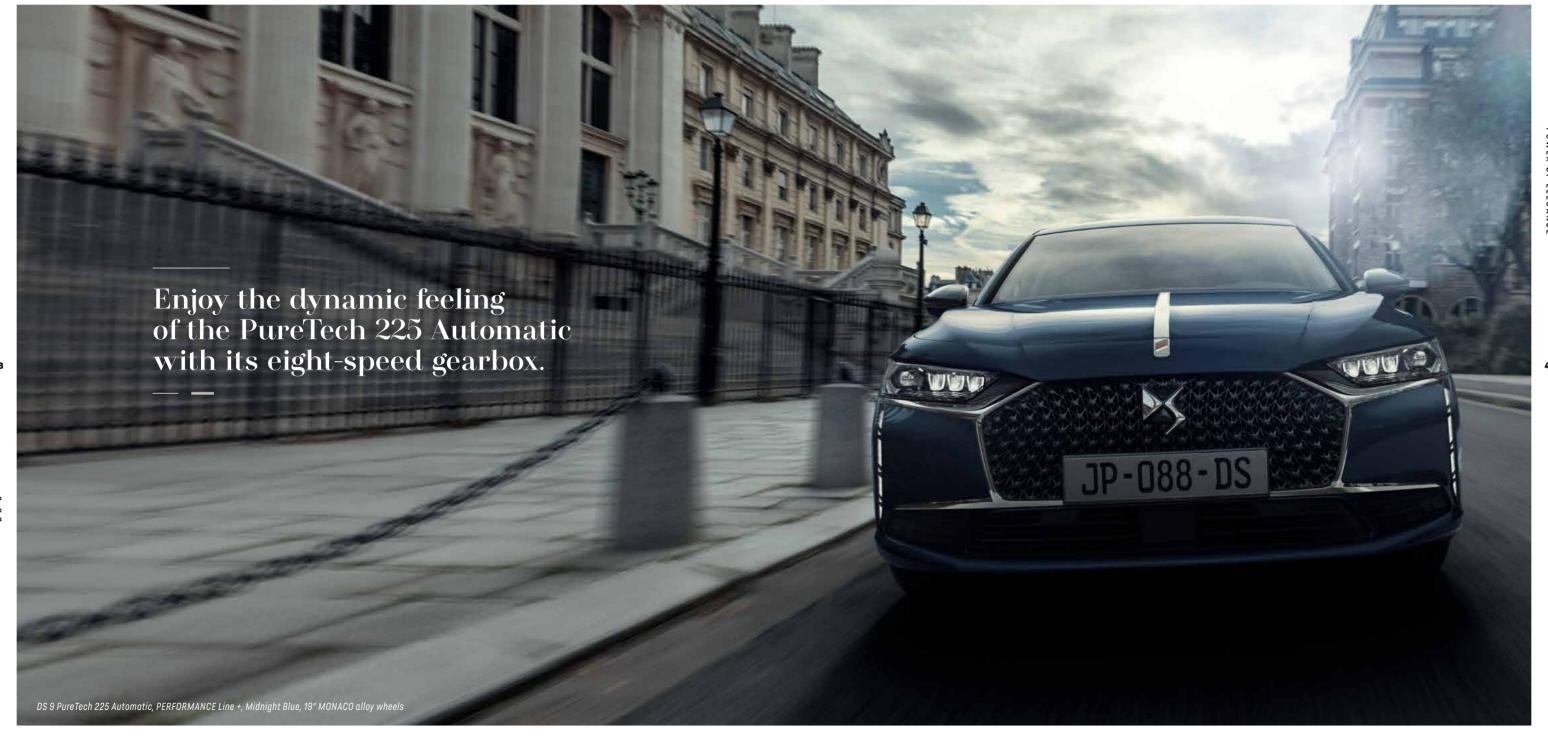




























DS9








A celebration of Paris, DS 9's interior



























































Dashboard in Alcantara®

Seats in combined Black Alcantara®/leatherette with Carmin and Gold stitching (Black Alcantara® interior)




Seats in Basalt Black grain leather (Interior Basalt Black leather)



Seats in Art Basalt Black Nappa leather watchstrap design (Art Basalt Black OPÉRA interior)















PEARL WHITE (P)



PLATINIUM GREY (M)



PEARL CRYSTAL (P)



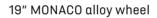
PERLA NERA BLACK (P)



MIDNIGHT BLUE (P)



(M) = Metallic, (P) = Pearlescent





19" VERSAILLES alloy wheel



20" MUNICH alloy wheel*/**



* Only with E-TENSE 4x4 360 power unit ** Carmin centre caps with E-TENSE 4x4 360 PERFORMANCE LINE +















ONLY YOU SERVICES (1)

MyDS App - THE KEY TO YOUR DS WORLD

Your essential everyday assistant, MyDS App lets you access the wide range of exclusive Only You services and keeps you permanently connected with your DS. Compatible with every DS (2), MyDS App is at your side before, during and after your trip (3).

DS ASSISTANCE - DRIVING WITH PEACE OF MIND

FREE FOR LIFE (4), AVAILABLE 24/7 IN CASE OF BREAKDOWN OR ACCIDENT

So you can drive with complete peace of mind, DS has made every effort to make your life easier and keep you constantly on the move (5). Accident, breakdown, lost keys or misfuelling are all covered by DS ASSISTANCE with free 24/7 support in mainland France or abroad. available by pushing the 'DS' button in your car, via the MyDS App, or by calling 00 800 24 24 07 07 (6).

DS VALET - A VALET MAKES LIFE EASIER

As time is our most precious asset, DS has created the DS VALET experience for you on. When you purchase your DS, you can have your car delivered to the address of your choice. When scheduling an appointment at our workshops, you can ask the DS VALET to collect and return vour car.

RENT A DS - SHORT TERM DS HIRE

To continue enjoying driving a DS and use your travels to try a new car from the DS range, book one from your smartphone using MyDS App

DS CLUB PRIVILÈGE (8) - SPECIAL ACCESS TO UNIQUE EXPERIENCES

By driving a DS you've chosen to experience the best in French expertise and sophistication. To give you an unforgettable experience, we've created DS CLUB PRIVILEGE. To become a member for five years you simply apply via MyDS App. Available straight from your smartphone, this world of privilege has been designed to put what you want at the heart of everything.

DISCOVER THE WORLD OF DS THROUGH UNIQUE EVENTS AND ENJOY EXCLUSIVE BENEFITS: private events, exhibition previews, cookery courses with a celebrity chef, or even meeting experts in French savoir-faire... Private sales of gourmet foods, getaways, shopping and other special activities.

Calls free from a landline. With a mobile, tariffs may vary according to network provider (most customers have unlimited calls).

- (1) Depending on availability in the authorised DS network
- (2) Models equipped with Bluetooth that's compatible with journey feedback enables you to enjoy all the driving functionality (journeys, consumption, distance, range) (3) From your smartphone with a working internet connection and navigation

- (4) For all brands of car up to 20 years old. The offer is valid for incidents occurring within 12 months of regular maintenance, a technical procedure or bodywork attention within the authorised DS network, carried out
- after 1st January 2019.
- (5) For conditions go to DSautomobiles.co.uk
- (6) Free calls from a landline in Europe
- (7) The physical boundaries for the DS VALET service are specified by each DS retailer and this is a chargeable service
- (8) In the six months after the purchase of your vehicle











CONNECTED SERVICES

DS Connect Box

With DS CONNECT BOX and its SOS & Assistance pack, travel with peace of mind. If you have an accident, the emergency call system pinpoints your location automatically (if it feels a heavy impact) or you can operate it manually (by pressing the SOS button for three seconds), and the appropriate rescue service will be contacted immediately.

Télémaintenance

The Telemaintenance service can recognise the due date for a service or the need for work to be carried out on your DS. As soon as one of these is identified, DS will contact you, tell you the condition of your car and suggest an appointment that suits you at the retailer of your choice where the necessary work will be prepared for and carried out thanks to the information that's already been received. This service is free and without a contract***.

DS Connect Nav

DS Connect Nav is a 3D connected navigation system with voice recognition in partnership with TomTom. It guides you to your destination with a pack that includes real-time traffic reports by TomTom services (with features such as real-time traffic updates, the location of fuel stations, car parks, weather and Points Of Interest) as well as Danger Zones by TomTom Services that sends you audible and visual warnings where extra vigilance is required and alerts for all types of speed control* (fixed and mobile). To give more peace of mind, the electric charging station service instantly tells you the availability of charging stations in the vicinity**** that are compatible with your car.

Mirror Screen**

Once your smartphone is connected, Mirror Screen reproduces compatible apps. To give you a wider range of compatible smartphones, Mirror Screen works with Android Auto™ and Apple CarPlay™ (Apple).

Scan MyDS

Access your user manual digitally. Scan MyDS is a free app, designed to be used when the car is stationary.

- * This service is available depending on the traffic laws of the country
- ** Depending on the model
- *** Contract valid for 10 years
- **** Only available on hybrid models, displays information of partner charging stations















(VALID JANUARY 2020)

CONSUMPTION	POWER (HP)	CONSUMPTION* COMBINED MPG (L/100KM) MINIMUM TO MAXIMUM	CO ₂ EMISSIONS*	BENEFIT IN KIND (BIK) %
		HYBRID		
E-TENSE 225	225	157.2 (1.8) - 176.6 (1.6)	33 - 35	11
E-TENSE 4x4 360	360	TBC**	TBC**	TBC**
		PETROL		
PureTech 225 Automatic	225	40.4 (7.0) - 40.9 (6.9)	155 - 159	35


*Type approved according to Worldwide Harmonised Light-Duty Vehicles Test Procedure (WLTP). Two values are shown for consumption and CO2. Actual CO2 may vary according to options fitted but other than in exceptional circumstances will be between the two figures shown. Fuel consumption and CO, in real world conditions will depend on a number of factors, including accessories fitted (post registration), variations in weather, driving style and vehicle load.

DIMENSIONS





PLEASE VISIT DSAUTOMOBILES.CO.UK







SERVICE PLANS & WARRANTY

SERVICE PLANS

To keep you DS performing at its best, it's important to service your vehicle in line with our recommendations. By paying a fixed monthly amount, all of your scheduled services will be carried out by an official DS workshop. Alternatively pay the full amount upfront if that suits you better. The price of your DS service plan depends on how many miles you cover, as well as the length of your contract. Contact your DS retailer for a personal quote.

WARRANTY

Every DS has the benefit of a 3 year* warranty, plus a 12 year anti-perforation** warranty and a 3-year paint warranty. To extend your vehicle warranty to 4 or 5 years, ask your retailer about an extended warranty.















^{**} To Be Confirmed

^{* 2} years unlimited warranty. No-fee customer option of 1 year dealer provided warranty, only on cars supplied by the DS dealer network. Note: Dealer provided warranty is limited to 60,000 miles.

^{**} Against all internal to external perforation to bodywork or underbody.

TO DISCOVER THE WHOLE DS RANGE

VISIT DSAUTOMOBILES.CO.UK

Note: Images and specification descriptions are dependent on trim level and options specified. Images used are for illustrative purposes only. Please refer to the price and specification guide for the most up to date detail on specifications. Every endeavour has been made to ensure that the detail and information was accurate at the time of publishing. However, the company reserves the right, whilst preserving the essential characteristics of the models described, to introduce at any time modifications, changes of details, equipment or accessories. Every effort will be made to maintain the accuracy of this brochure but to avoid any misunderstanding, please refer to your DS retailer. The DS website includes full details of DS models and offers at DSautomobiles.co.uk. You can also contact DS via the website.

Design and Production: Emmanuel Rouyer / Laurent Nivalle (Style DS)
Photos: William Crozes, Gear Productions, Laurent Nivalle, Arnaud François, Astuce Productions













D S a u t o m o b i l e s . c o . u k











DS 9 PRICE & SPECIFICATION GUIDE

SEPTEMBER 2022











Available with:

E-TENSE 250 E-TENSE 4x4 360



- 1. Black Alcantara® Interior –
 Black Alcantara® seats with leather effect
- vinyl, Black Alcantara® decor

 2. 19 inch 'MONACO' alloy wheels (20 inch
 MUNICH alloy wheels on E-TENSE 4x4 360 version)
- 3. FLUSH FITTING DOOR HANDLES
- 4. DS ACTIVE LED VISION 5. 12.3 inch Digital Instrument Cluster
- 6. 12 inch HD Touchscreen
- 7. Keyless Entry & Start

- 8. Perforated Leather Steering Wheel with Performance Line stitching
 9. Electrically adjustable front seats
 10. Heated Front Seats

- 11. Front and Rear Parking Sensors12. Reversing Camera 180° Vision



























RIVOLI +

Available with:

E-TENSE 250 E-TENSE 4x4 360



- 1. Basalt Black Leather Interior Basalt Black
- grained leather seats with Basalt Black
 Diamond-shaped Nappa leather decor

 2. 19 inch 'VERSAILLES' alloy wheels (20 inch
 MUNICH alloy wheels on E-TENSE 4x4 360 version)
- 3. DS DRIVE ASSIST Semi-autonomous driving, Adaptive Cruise Control with Stop & Go, Lane Positioning Assist 4. Ventilated Front Seats

- Massaging Front Seats
 Reversing Camera 360° Vision
 Polyambient Interior Lighting
 Air Quality System





























PRICES



DS DELIVERY VALET

YOUR TIME IS OUR PRIORITY

DS DELIVERY VALET allows you to benefit from the delivery of your new or used DS to the address of your choice and collection of your old vehicle. PRICE: £195 inc. VAT



From January 2019 all models are Type Approved according to Worldwide Harmonised Light-Duty Vehicles Test Procedure (WLTP). WLTP is the new official test regime and replaces the New European Driving Cycle (NEDC). The CO2 data has been converted from WLTP back to NEDC-equivalent values in accordance with current vehicle tax and Company Car Tax (CCT) legislation. Two values for CO2 are shown per version, these are the 'Vehicle High'(1) value and the 'Vehicle Low'(2) value. For transparency and clarity, the 'Vehicle High' value has been used to calculate the first year taxation in the prices shown above. The actual CO2 value of a version may vary according to optional equipment fitted but, other than in exceptional circumstances, will be between 'Vehicle High' and 'Vehicle Low'.

For full information, including WLTP fuel consumption data, please see technical specification pages, or refer to your nearest DS retailer.

- (1) Vehicle High = High specifications vehicle fitted with maximum available options.
- (2) Vehicle Low = Standard specifications vehicle fitted with minimal options.

Please note: an additional annual tax rate applies in years 2 to 6 for vehicles with a list price (which includes basic price, VAT, delivery cost and additional options) in excess of £40,000.















DS ACTIVE LED VISION

IN BRIEF

The headlights on DS 9 feature full LED technology. Each one comprises three rotating modules with an animated "Magic 3D" function and a main LED projector. They also include the Adaptive Front System (AFS), a function designed to adapt the lighting to the road. This modern technology contributes to both comfort and safety through its variable power, clear visibility and immediate activation with clear, automatic signals.

At night, the Adaptive Front System function manages different lighting modes for each driving situation. For each one, the angle and intensity of the main headlights and modules vary in order to increase or reduce the range of the beam. The modules swivel and dip to widen or direct the beam to light up the roadside to a greater or lesser extent. This function is active only if the lighting is in automatic mode and can be deactivated via the central touchscreen.



TOWN BEAM

The projector beams are of medium intensity with the modules turned outwards. This makes the beam wider, enabling the driver to see potential hazards (such as pedestrians, junctions, etc.) on the roadside more easily The beam range is 280m. This lighting mode is activated after three seconds at a speed below 30mph.

COUNTRY BEAM

The beam is straighter with intensity increased for the projectors and reduced for the modules. In this way, the field of vision is directed towards the front (better suited to country roads), while being sufficiently wide to see any potential sources of danger on the roadside. The beam range is 330m. This lighting mode is activated after two seconds at a vehicle speed of over 30mph.

MOTORWAY BEAM

The projectors and modules create a cone of light with a raised beam, suitable for fast roads. Although similar to Country Beam, the modules create a more intense beam. The projectors and modules are raised slightly in order to increase range. The beam range is 370m. This lighting mode is activated after five seconds at a vehicle speed of 70mph.

LIGHTING

HIGH BEAM

This lighting mode can be activated at any time by the Automatic High Beam function, independently of the Adaptive Front System functions. It adapts automatically to the vehicle speed and angle of the steering wheel.

The power and range of the beam are set to maximum in order to effectively light up the length and breadth of the road. The modules are raised and positioned centrally, in line with the vehicle. At the same time, their range is increased. The beam range is 520m.

ADVERSE WEATHER

This lighting mode is activated automatically at any time, when the wipers are activated. The beam is wider. The power of the modules is increased to enable the driver to see the white lines on the road more easily.

The intensity of the main beam is reduced in order to improve the driver's vision, taking into account possible reflections from the wet road. The beam range is 330m.

WELCOME LIGHTING

LOCKING/UNLOCKING

When the driver unlocks the vehicle using the plip or keyless access function, the vehicle initiates a "Welcome" sequence.

The headlights and modules give off a purple light, as if the car were waking up.

FOLLOW ME HOME

The automatic 'Follow me Home' lighting function leaves the headlights illuminated for a short time after the vehicle is locked, in order to light a path for passengers at night.

LOCATION

This lighting function allows you to activate the headlights and indicators to help you find your car, for instance in a crowded car park.

MARKER LIGHTS

When stopping at the road side, this lighting function makes sure other road users can see you clearly. The LED Daytime Running Lights and 3D rear lights are activated on the road side.

SCROLLING INDICATORS

These distinctive, high-tech features underline the expressive looks of DS 9's light signature. They comprise a line of LEDs scrolling in segments towards the outside, in the direction of travel. They also include a one-touch activation function.











- Front wheel drive
- 250 hp combined
- Front electric motor
- 200 hp petrol engine
- **BIK: from 8%**

E-TENSE 4x4 360





- 4 wheel drive
- 360 hp combined
- Front and rear electric motors
- 200 hp petrol engine
- BIK: from 12%

* The electric range you achieve in real life conditions will depend upon a number of factors including the starting charge of the battery, accessories fitted (post-registration), variations in weather, driving styles and vehicle load. Only compare fuel consumption and CO₂ figures with other cars tested to the same technical standard.

REGENERATIVE BRAKING



For Braking Mode can be selected on the gear selector, meaning your vehicle will use a higher level of regenerative braking and slow-up faster when your foot is off the accelerator. Regenerative braking slows the vehicle while harnessing the kinetic energy back into the battery, thus helping to maximise range. Around town, the range can be increased up to 20% with regenerative braking.



WHAT AFFECTS THE RANGE?

Driving style, driving speed, use of heating & air conditioning, acceleration or load are several factors that will affect the range of your car. Limiting the impact of the above factors will maximise range.

The predicted range gauge on our vehicles utilises recent driving history, as well as remaining battery charge and current driving conditions to estimate the range available.














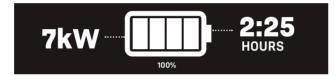
ACCELERATED CHARGING

Install a home charging unit to access Accelerated charging at home. Accelerated charging cable: £250.

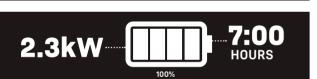
E-TENSE 250



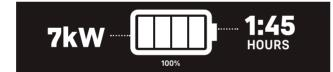
E-TENSE 250



E-TENSE 4X4 360

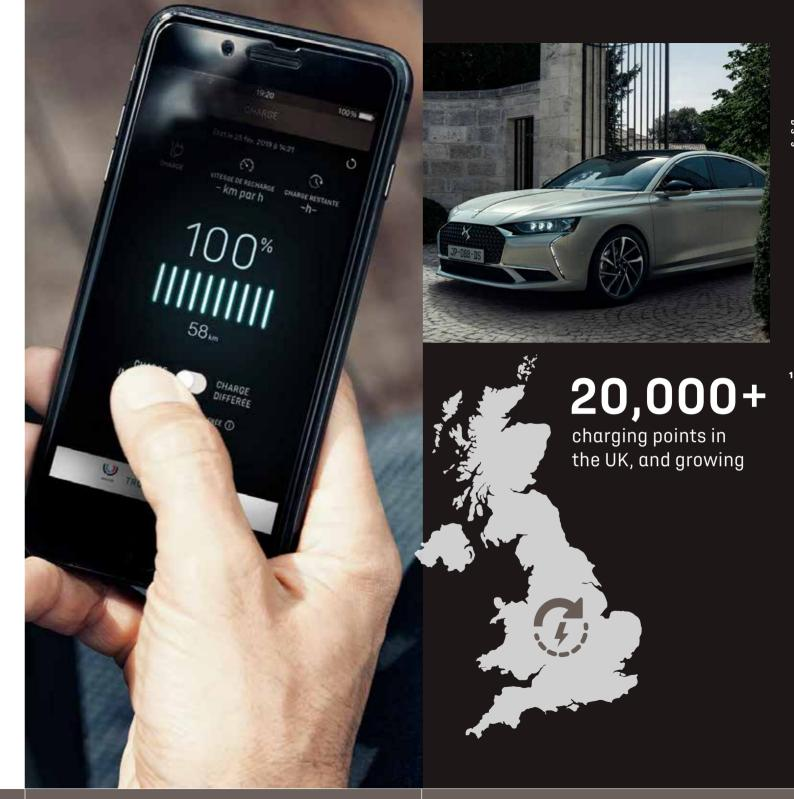


E-TENSE 4X4 360



point

To take advantage of Accelerated charging, order the optional Accelerated charging cable, and install a home charging unit at your home. Our approved charging partner Pod Point can assist with installation. They are fully approved under the government's Homecharge scheme, so if you have off-street parking, you could be eligible for a grant towards the cost of your charger. Speak to your DS Retailer about installing a home charging unit.









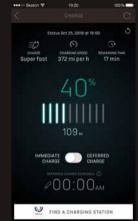
RANGE INFORMATION

With the MyDS smartphone app, you can see your car's current state of charge and approximate remaining range. When your car is plugged in, the speed and expected remaining charging time are also shown.



REMOTE CHARGING

With control of remote charging you can use the MyDS app to commence charging or initiate a programmed charge. A programmed charge enables you to use the most beneficial energy rates to replenish your battery.



REMOTE AIR CONDITIONING

This feature allows you to programme the heating or air conditioning of your car while it's still charging. Your car will be set to your preferred temperature when you get in, without diminishing the range available.











PROXIMITY KEYLESS ENTRY AND START

IN BRIEF

PROXIMITY KEYLESS ENTRY AND START accurately recognises your arrival at the car and conveniently deploys the FLUSH FITTING DOOR HANDLES to welcome you as you approach.

DETAILS

By keeping the vehicle key with you, you can enter the car and start/stop the engine with a simple push of the start/stop button on the dashboard.

When leaving the car, a simple touch on one of the front/rear door handles or on the rear tailgate's push button is enough to lock the vehicle.

Should you forget and leave the key inside, the car will prevent itself from being locked. Also, if you leave the vehicle while the engine is still running, a warning signal will ring to alert you.

The PROXIMITY KEYLESS ENTRY AND START gives you handsfree access through automated deployment of the FLUSH FITTING DOOR HANDLES and unlocking of the doors as you approach the car (in addition to the keyless entry and start function). Conversely, when you walk away from the car FLUSH FITTING DOOR HANDLES will retract and lock automatically.

HOW IT WORKS

At a distance of 3m, your DS 9 detects the key, unfolds the door mirrors and illuminates the headlights in anticipation of vour arrival.

When you are within 1.5m of the car, the FLUSH FITTING DOOR HANDLES deploy to reveal themselves and unlock your DS 9 automatically.

When leaving the car the door handles will retract at a distance of 2m away from the car, accompanied by an audible and visual confirmation that your DS 9 is locked.



DS DRIVE ASSIST

IN BRIEF

Travel long distances with peace of mind thanks to DS DRIVE ASSIST, the advanced driving aid that brings you a step closer to autonomous driving. This system combines the new Active Cruise Control Stop and Go and Lane Keeping Assist to manage driving in semi-autonomous mode, in specific conditions. DS DRIVE ASSIST helps manage steering and speed and is active at speeds between 40mph and 110mph.

DETAILS

A reference speed is entered into the Active Cruise Control Stop and Go (from 20 mph). At the same time Lane Keeping Assist is activated using a button on the right of the dashboard (from 40 mph).

The system then registers your DS 9's position on the road (in the centre, on the left or on the right, in line with your driving habits). From this point on, your DS 9 will help control speed and steering.

This system is particularly well suited to major roads and motorways, provided that the white lines are clearly visible. The system will help to drive the car but does not replace the driver who must remain focused, vigilant and in control of the car at all times.



This feature does not reduce the need for absolute driver vigilance.

FIND A DEALER

NOTES

To remain active, DS DRIVE ASSIST requires you to keep your hands on the steering wheel at all times even if you are not actively steering the car.

You can take back control at any time by:

- Applying torque to the steering wheel (to cancel Lane Keeping Assist).
- Braking (to cancel Active Cruise Control Stop and Go).
- Pressing the button to deactivate the function.















EQUIPMENT SPECIFICATION

Option availability varies according to version/engine/trim level. Some options are only available as part of a pack. Please refer to the options section for further information.

• Standard equipment O Optional equipment

	PERFORMANCE Line +	RIVOLI +
	E-TENSE	E-TENSE
DSINTERIORS		
Black Alcantara® Interior – Black Alcantara® seats with leather effect vinyl, Black Alcantara® decor	•	
Basalt Black Leather Interior – Basalt Black grained leather seats with Basalt Black Diamond-shaped Nappa leather decor		•
OPERA Interior - Basalt Black – Basalt Black nappa watchstrap leather seats, Basalt Black nappa leather decor, pearl stitching and Black Alcantara® headliner		0
OPERA Interior – Rubis red nappa watchstrap leather seats, Rubis red nappa leather decor, pearl stitching and Black Alcantara® headliner		0
For more details about DS Interiors (colours, material), please refer to the 'DS Interiors' page $(A_{\rm col})$	е	
WHEELS		
19 inch 'VERSAILLES' alloy wheels		•
19 inch 'MONACO' alloy wheels	•	
20 inch 'MUNICH' alloy wheels - standard on E-TENSE 4x4 360 versions	•	•
For more details about alloy wheels (design, colours), please refer to the 'Wheels' page.		
EXTERIOR STYLE		
FLUSH FITTING DOOR HANDLES	•	•
Chrome DS WINGS	•	•
Dark Tinted Rear Windows	•	•
Chrome window surrounds	•	•
Chrome sabre on bonnet with 'Clous de Paris' embossing	•	•
DS badge on bonnet	•	•
DS Monogram on rear tailgate	•	•
E-TENSE Badge on bonnet	•	•
E-TENSE Monogram on rear tailgate	•	•
Gloss Black exterior door mirrors	•	•
INTERIOR STYLE		
Leather Steering Wheel		•
Perforated Leather Steering Wheel with Performance Line stitching	•	
B.R.M R180 Timepiece	•	•
Aluminium sports pedals	•	•
Backlit Front Door Sill	•	•
Front Central Armrest	•	•
1/3 2/3 split rear bench seat	•	•
Ski Hatch Replaced by optional RIVOLI Lounge Pack.	•	•
Full LED Ambient Interior Lighting	•	
Polyambient Interior Lighting Customisable lighting on door panels, under Central Touchscreen and passenger side dashboard.		•

	PERFORMANCE Line +	RIVOLI +
	E-TENSE	E-TENSE
IN-CAR ENTERTAINMENT		
12.3 inch Digital Instrument Cluster	•	•
12 inch HD Touchscreen	•	•
DS Connect Nav 3D Connected Navigation	•	•
8 Speakers	•	•
Mirror Screen with Apple CarPlay™, Android Auto® and MirrorLink	•	•
Wireless Charging for Smartphone	0	•
Bluetooth® handsfree and media streaming with USB socket	•	•
DAB digital radio	•	•
Voice recognition	•	•
COMFORT AND CONVENIENCE		
DS ACTIVE SCAN SUSPENSION	0	•
Keyless Entry & Start	•	•
Extended bi-zone automatic air-conditioning	0	0
Stop & Start function	•	•
Electrically folding and heated door mirrors with LED spotlight	•	•
Door mirrors with reverse gear angle memorisation	•	•
Auto-dimming electrochrome door mirrors		•
Odour Filter	•	•
Air Quality System Capable of filtering out fine particles as small as 2.5 microns in diameter for cleaner air inside the cabin.		•
Automatic Windscreen Wipers	•	•
Frameless electrochrome, auto-dimming interior rear view mirror	•	•
Laminated front and rear side windows	•	•
Front and Rear Floor Mats	•	•
Height & depth adjustable steering wheel	•	•
Grab handles	•	•
Sunvisors with LED courtesy mirror and ticket holder	•	•
Electric parking brake	•	•
SEATING		
Heated Front Seats	•	•
Electrically adjustable front seats	•	•
Electrically adjustable lumbar support	•	•
















EQUIPMENT SPECIFICATION

Option availability varies according to version/engine/trim level. Some options are only available as part of a pack. Please refer to the options section for further information.

• Standard equipment O Optional equipment

	PERFORMANCE Line +	RIVOLI +
	E-TENSE	E-TENSE
SEATING		
Memory function for driver's seat	•	•
Massaging Front Seats		•
Ventilated Front Seats		•
Front seats with rear pocket	•	•
LIGHTING & VISIBILITY		
DS ACTIVE LED VISION	•	•
DS 3D LED rear lights	•	•
LED Daytime Running Lights	•	•
Automatic Headlights	•	•
High Beam Assist	•	•
Dynamic Bending Light function DS ACTIVE LED VISION headlights follow the direction of the steering wheel through corners.	•	•
Scrolling Indicators	•	•
Automatic 'Welcome' lighting at car unlocking	•	•
'Follow me Home' lighting	•	•
DS Cornets	•	•
SAFETY AND SECURITY		
Front and Rear Parking Sensors	•	•
Reversing Camera - 180° Vision	•	
Reversing Camera - 360° Vision		•
Extended Emergency Braking System	•	•
Blind Spot Detection	•	•
Extended Traffic Sign Recognition	•	•
Speed Limit Advisor	•	•
Intelligent Speed Adaptation	•	•
Driver Attention Alert	•	
Driver Attention Monitoring	0	0
Cruise control with speed limiter	•	•
DS DRIVE ASSIST – Semi-autonomous driving, Adaptive Cruise Control with Stop & Go, Lane Positioning Assist	0	•
Lane Keeping Assist	•	•
Lane Positioning Assist		•
DS Connect Box - emergency & assistance system	•	•

	PERFORMANCE Line +	RIVOLI +
	E-TENSE	E-TENSE
SAFETY AND SECURITY (continued)		
Driver, front passenger, front lateral, and front curtain airbags	•	•
Rear curtain airbags	•	•
Remote control central locking with deadlocks	•	•
Front and Rear Isofix mounting points	•	•
Puncture Repair Kit	•	•
Automatic door locking while driving	•	•
ESP	•	•
Hill Start Assist	•	•
STORAGE		
Front closed storage	•	•
Front central armrest with storage	•	•
Front and rear door storage	•	•
CONNECTED SERVICES		
TomTom SpeedCam / Danger Zones - 3 years' subscription. Activation through the DS Connected Services. Store required. *Available with DS Connect Nav Fixed Speed Cameras, Average Speed Cameras, Traffic Light Cameras, Traffic Light Speed Cameras, Mobile Speed Cameras (requires other TomTom user interaction), Accident Blackspots, Danger Zones Visit: services-store.dsautomobiles.co.uk	•	•

E-TENSE

	PERFORMANCE Line +	RIVOLI +
ON BOARD SOCKETS		
Domestic Charging Cable (compatible with UK 3-pin socket) for occasional use only	•	•
Accelerated Charging Cable (Type 2) Home Charging Unit not included. Speak to your DS Retailer for more information about charging solutions	o	0
7kW On-Board Charger	•	•














OPTIONS

Please note: the price of packs may vary depending on trim level, as some equipment may become standard on higher trim levels.

OPTIONS	Order Code	PERFORMANCE Line +	RIVOLI +
		E-TENSE	E-TENSE
UPHOLSTERY			
OPERA Interior – Basalt Black nappa watchstrap leather seats, Basalt Black nappa leather decor, pearl stitching and Black Alcantara® headliner Also includes – Sunroof, Rear Lounge armrest, Heated rear seats, Ventilated rear seats, Massaging rear seats	4HF0		£3,000
OPERA Interior – Rubis red nappa watchstrap leather seats, Rubis red nappa leather decor, pearl stitching and Black Alcantara® headliner Also includes – Sunroof, Rear Lounge armrest, Heated rear seats, Ventilated rear seats, Massaging rear seats	4HFJ		£3,000
SEATING			
Rivoli Lounge Pack – Includes Rear Lounge armrest, Heated rear seats, Ventilated rear seats, Massaging rear seats	AL02		£2,000
IN-CAR ENTERTAINMENT			
FOCAL Electra® HiFi system – 515-watt amplifier, 14 speakers, 8 inch subwoofer	UN02	£990	£990
Wireless Charging for Smartphone	E301	£250	
SAFETY & SECURITY			
ADVANCED SAFETY PACK - Includes DS DRIVE ASSIST, semi-autonomous driving, Driver Attention Monitoring	ZVBU	£700	£250
DS PARK PILOT – autonomous parking system, includes 360° vision	WY36 RS02	£700	£400
Spare Wheel	K5U2		
LIGHTING & VISIBILITY		****	
DS NIGHT VISION Includes 360° vision Sunroof	N101	£1,400	£1,100
Electrically opening spoiler sunroof	TC07	£1,300	£1,300
EXTERIOR STYLE			
Textured Black DS WINGS	GV07	£295	
COMFORT & CONVENIENCE			
DS ACTIVE SCAN SUSPENSION	VU02	£1,000	
Extended bi-zone automatic air-conditioning	HJ03	£250	£250
Electric Tailgate With Loaded-arm access	M005	£400	£400
Ashtray and Cigarette Lighter	AD01	£50	£50
Accelerated Charging Cable (Type 2) Home Charging Unit not included. Speak to your DS Retailer for more information about charging solutions	7802	£250	£250







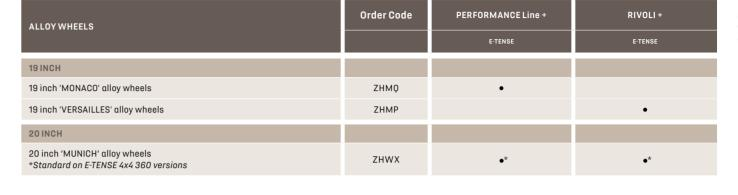








BODY COLOUR	BODY CODE	PERFORMANCE Line +	RIVOLI +
STANDARD METALLIC PAINT			
Midnight Blue (M)	MOAP	•	•
METALLIC PAINT			
Perla Nera Black (M)	M09V	£625	£625
Platinum Grey (M)	M0VL	£625	£625
Pearl Crystal (M)	MOPY	£625	£625
PEARLESCENT PAINT			
Pearl White (P)	M6N9	£825	£825







PERLA NERA BLACK (M)



PLATINUM GREY (M)





PEARL WHITE (P)



MONACO

ALLOY WHEELS



VERSAILLES ALLOY WHEELS

MUNICH ALLOY WHEELS

• Standard equipment (M) Metallic (P) Pearlescent











DS BASALT BLACK LEATHER INTERIOR RIVOLI +



DS OPERA RUBIS RED INTERIOR RIVOLI +



DS OPERA BASALT BLACK INTERIOR RIVOLI +



















MAKE THE CHOICE OF DS EXCELLENCE

Inspired by you and created for you, Only You is an exclusive programme offering services tailored to your personal needs. Enjoy a tailor-made programme for a unique DS experience.



Your Only You services are directly accessible via MyDS App, or by using the dedicated telephone number*.



MyDS

0800 877 8455

Available Monday to Saturday 8am to 6pm. A DS representative will answer your questions and deal with your requests.

*Calls are free from a landline. For mobiles please refer to your service provider for charges.

TEL 0800 877 8455 MyDS APP













* Driver only

**Official Government test fuel consumption figures


***Please note: the maximum plated weights must not be exceeded

DIMENSIONS

	PLUG-IN HYBRID VERSION							
	E-TENS	E 250	E-TENSE	4x4 360				
ENGINE								
Capacity (cc)	159		1598					
Cylinders	4		4					
Maximum power CEE (hp/kW/rpm)	200/147		200/147/6000					
Maximum torque CEE (Nm/rpm)	300/3		300/3000					
Fuel system	Direct injection		Direct injection					
Euro status	6		6					
ELECTRIC MOTOR AND BATTERY								
Maximum power ECE (hp/kW)	110/		110/80 +	•				
Maximum torque ECE (Nm)	32	0	320/	166				
Charging Time 0 to 100% (7kW Accelerated charging via Wallbox)	2 hours	25 mins	1 hour 4	5 mins				
Battery	15.6 kWh L	thium-lon	11.9 kWh Li	thium-lon				
Battery - number of cells	TB		11.9 KWII LI					
Electric Energy Consumption Weighted Combined (Wh/km)	TB		15					
Electric Ellergy Consumption Weighted Combined (Wil/Kill)	T B	C	15	3				
HYBRID POWERTRAIN PERFORMANCE								
Combined maximum power CEE (hp/kW/rpm)	250/186		360/268					
Maximum torque CEE (Nm)	36		52					
0-62 mph* (seconds)	8.		5.6					
0-1000m* (seconds)	27	7	25.4					
Maximum speed* (mph)	14	9	155					
TRANSMISSION								
EAT8 (Efficient Automatic Transmission 8 speed)	•		•					
FUEL CONSUMPTION (WLTP)**	Vehicle Low	Vehicle High	Vehicle Low Vehicle High					
Combined (L/100km)	0.9	1.3	1.8	1.8				
Combined (mpg)	305.4	218.6	156.5	156.5				
Electric mode range combined (miles)	46	41	31	29				
<u> </u>				-				
CO ₂ EMISSIONS (WLTP)	Vehicle Low	Vehicle High	Vehicle Low	Vehicle High				
CO ₂ EMISSIONS (g/km)	26	27	41	43				
WEIGHTS (kg)***								
Kerb Weight (exc. Driver)	183	39	1909					
Payload	48	6	48	6				
Maximum laden weight (Gross vehicle weight)	233	25	239	95				
TOWING (kg)								
Max towing weight braked	130	00	123	30				
Gross train weight	36	25	362	25				
BRAKES	Front: 330x30 mm ventilated	discs. Rear: 290x12 mm discs	Front: 380x32 mm ventilated of	discs. Rear: 290x12 mm discs				
	Front: MacPherson ayle w	th wishhone lower arms coi	l springs, piloted telescopic h	vdraulic shock absorbers				
SUSPENSION		and anti		•				
STEERING		Variable power a	ssisted steering					
Turning circle between kerbs (m)		variable power a 1						
Number of turns lock to lock		3	•					
FUEL TANK CAPACITY LITRES (gallons)		42 (9.2)					
	19 Inch Wheels							
Electric Energy Consumption Weighted Combined (Wh/km)		TE	3C					
5,								









EXTERIOR DIMENSIONS (mm)	
Length	4,934
Width	1855
Width (inc. mirrors folded/unfolded)	1932 (2079)
Height (unladen)	1,460
BOOT VOLUMES	
Seats folded down - up to roof (L)	TBC
Seat up - below parcel shelf (VDA/L)	211/510


^{*473} litres for versions with electric boot, Focal Hi-Fi or fitted with ventilated rear seats.











DS CARE FOR CAR AND DRIVER

*The delivery charge includes all miscellaneous charges, including the supply and fitment of registration plates etc.

COMPREHENSIVE WARRANTY

Every new DS car offers the benefit of a three year warranty package, plus a 12 year anti-perforation² warranty and a three year paint warranty. The E-Tense versions come with 8 years' or

¹ Two years' unlimited mileage manufacturer's warranty. No-fee customer option of one year's Retailer provided warranty, only on cars sourced from DS AUTOMOBILES. Note: Retailer provided warranty is limited to 60,000 miles for cars and 100,000 miles for light commercial vehicles (excluding motorhomes and other converted vehicles).

DS ASSISTANCE

In response to a free telephone call in the UK, DS Assistance brings rapid expert roadside assistance to you in an emergency. It comes free of charge for three years, from date of vehicle registration, 100,000 miles battery warranty, whichever comes first, if the and operates 24 hours a day in all parts of the UK and Europe. Services include nationwide recovery for both car and passengers, a home call service, replacement vehicle, hotel accommodation and vehicle storage if required. You can also purchase additional DS Assistance via your local DS dealer at any time. DS Assistance applies to incidents covered by the new vehicle warranty, and non-vehicle faults, such as running out fuel or mis-fuelling, instances where keys have been locked inside the vehicle or lost/ stolen, road traffic accidents and punctures / wheel changes.

The On the Road MRRP featured includes the following:

charging capacity of the batteries fall below 70%.

Tax Band	CO ₂	First Year		Annual Tax		First Reg		VAT @ 20%	Total OTR Costs	Total OTR Costs	Total OTR Costs	
	(g/km)	Petrol Cars	Diesel³ Cars (³RDE2 Compliant)	Alternative Fuel Cars (Hybrid)	Petrol/ Diesel	Hybrid	Fee	Charge*	on Delivery	Petrol	Diesel	Hybrid
А	0	£0.00	£0.00	£0.00	£0.00	£0.00	£55.00	£583.33	£116.67	£755.00	£755.00	£755.00
В	1 to 50	£10.00	£10.00	£0.00	£165.00	£155.00	£55.00	£583.33	£116.67	£765.00	£765.00	£755.00
С	51 to 75	£25.00	£25.00	£15.00	£165.00	£155.00	£55.00	£583.33	£116.67	£780.00	£780.00	£770.00
D	76 to 90	£120.00	£120.00	£110.00	£165.00	£155.00	£55.00	£583.33	£116.67	£875.00	£875.00	£865.00
Е	91 to 100	£150.00	£150.00	£140.00	£165.00	£155.00	£55.00	£583.33	£116.67	£905.00	£905.00	£895.00
F	101 to 110	£170.00	£170.00	£160.00	£165.00	£155.00	£55.00	£583.33	£116.67	£925.00	£925.00	£915.00
G	111 to 130	£190.00	£190.00	£180.00	£165.00	£155.00	£55.00	£583.33	£116.67	£945.00	£945.00	£935.00
Н	131 to 150	£230.00	£230.00	£220.00	£165.00	£155.00	£55.00	£583.33	£116.67	£985.00	£985.00	£975.00
- 1	151 to 170	£585.00	£585.00	£575.00	£165.00	£155.00	£55.00	£583.33	£116.67	£1,340.00	£1,340.00	£1,330.00
J	171 to 190	£945.00	£945.00	£935.00	£165.00	£155.00	£55.00	£583.33	£116.67	£1,700.00	£1,700.00	£1,690.00
К	191 to 225	£1,420.00	£1,420.00	£1,410.00	£165.00	£155.00	£55.00	£583.33	£116.67	£2,175.00	£2,175.00	£2,165.00
L	226 to 255	£2,015.00	£2,015.00	£2,005.00	£165.00	£155.00	£55.00	£583.33	£116.67	£2,770.00	£2,770.00	£2,760.00
М	Over 255	£2,365.00	£2,365.00	£2,355.00	£165.00	£155.00	£55.00	£583.33	£116.67	£3,120.00	£3,120.00	£3,110.00

TERMS AND CONDITIONS

Every endeavour has been made to ensure that the information, details and descriptions set out in this literature are correct, at the time of going to print. We reserve the right to modify our vehicles price, specification (including colour), equipment, accessories and characteristics or to discontinue any model, without notice, at any time. To avoid any misunderstandings you are advised to check with your Dealer the specification (including colour), equipment accessories and equipment relating to any vehicle and the exact cost and availability prior to ordering.

SEPTEMBER 2022 DESIGNED AND PRODUCED BY WEAREACUITY.COM















² Against all internal to external perforation to bodywork or underbody on condition the car undergoes an inspection by a DS franchised Retailer every two years from its fourth anniversary.