

This is the part where you design your new Micra. With five different grades, three or five doors, four different engines, manual or automatic transmissions, ten different exterior colours and three different trim patterns,



SE

3 or 5 door

TECHNOLOGY

Intelligent Key

storage area

Electric door mirrors

· Automatic rear wiper

Air conditioning

5-speed manual or

Additional to S grade

1.2 litre or 1.4 litre or 1.5 dCi 65

• Drive computer in lieu of centre console

COMFORT AND CONVENIENCE

computer and audio controls

Passenger's side vanity mirror

Automatic rain sensing wipers

SEATING, TRIM & STORAGE

• Driver's seat lumbar support

Leather steering wheel with drive

HEATING, VENTILATION & VISIBILITY

DOMAIN seat trim with part leather finish

4-speed auto (petrol only)

Е

3 or 5 door 1.0 litre only 5-speed manual only

TECHNOLOGY

 Friendly Lighting System Battery Save

COMFORT AND CONVENIENCE

- Electric Speed Sensitive Power Steering
- Front power windows
- Tilt steering wheel adjustment
- Logic cabin lighting
- Front map reading lights
- 12v power socket
- Front ashtrav
- Interior fuel flap control
- Door ajar warning lamp
- Low fuel warning lamp
- Driver's side vanity mirror
- Passenger side front grab handle
- Take away convenience hook HEATING, VENTILATION & VISIBILITY
- Pollen filter
- Two-speed wiper with variable intermittent Internal central locking switch
- Rear tailgate wiper

INSTRUMENTATION

- Digital clock
- Tachometer
- Digital trip meter
- Headlamp leveller SEATING. TRIM & STORAGE

- URBAN seat trim Driver's and passenger's seat recline
- Passenger seat rear map pocket
- Front and rear door pockets
- Front cupholders with secret tray
- Rear cupholders 13L multi functional glove box
- · Centre console storage area

SAFETY

• ABS with Brake Assist (BA) Electronic Brakeforce Distribution (EBD)

Driver and passenger airbags

- 3-point ELR seatbelts front and rear
- 3-point ELR rear centre seatbelt
- Front seatbelts with load limiter,
- pretensioner and height adjustment
- Audible Driver's seatbelt reminder
- Front headrests with height adjust
- Halogen clear lens headlamps
- Panoramic driver's door mirror
- ISOFIX childseat anchorage points
- Child safety locks on the rear doors

(5dr) SECURITY

- Engine immobiliser
- Keyless entry with superlocking

Central locking with anti hijack feature

Security indicator lamp STYLING

- 14" steel wheels with wheel covers
- Fully body coloured front and rear bumpers
- Black door handles and mirrors

Front spoiler IN-CAR ENTERTAINMENT

• Single play CD / Radio with 4 speakers

OPTIONS AT EXTRA COST

· Metallic, pearlescent and black paint

S

3 or 5 door 1.2 litre or 1.5 dCi 65 5-speed manual or 4-speed auto (petrol only)

Additional to E grade

COMFORT AND CONVENIENCE

- Rear sliding seat with 60:40 split
- · Luggage area lamp
- Rear grab handle with convenience hook (5dr only)

SEATING, TRIM & STORAGE

Driver's seat height adjustment

SAFETY

- Front seat mounted side airbags Three adjustable rear headrests

OPTIONS AT EXTRA COST

- Metallic, pearlescent and black paint
- Air conditioning*
- Electric sunroof*
- Clever Pack (Intelligent Key / Automatic rain sensing wipers)

* Air conditioning and Electric sunroof options are not available together on S grade

13L multi functional glovebox with A4 slide out trav

• Under seat secret storage area (passengers side)

STYLING

- 15" steel wheels with wheel covers
- Body coloured door mirrors and handles
- IN-CAR ENTERTAINMENT
- 6 speakers in lieu of 4

OPTIONS AT EXTRA COST

- · Metallic, pearlescent and black paint Electric sunroof CD Radio/Navigation Combi Unit

SX

3 or 5 door 1.2 litre or 1.4 litre 5-speed manual only SVE

3 or 5 door

1.4 litre only

TECHNOLOGY

15" allov wheels

Electric sunroof

STYLING

5-speed manual or 4-speed auto

HEATING, VENTILATION & VISIBILITY

Metallic, pearlescent and black paint

CD Radio/Navigation Combi Unit

Additional to SE grade

Ultrasonic rear park system

Climate control air conditioning

OPTIONS AT EXTRA COST

Additional to SE grade

HEATING, VENTILATION & VISIBILITY

- Climate control air conditioning SEATING. TRIM & STORAGE
- METROPOLIS seat trim with part leather finish
- SAFETY

• Front fog lamps (petrol only) STYLING

Electric sunroof

- 15" allov wheels

OPTIONS AT EXTRA COST

· Metallic, pearlescent and black paint

CD Radio/Navigation Combi Unit

 Tinted front headlamp covers · Black rear roof spoiler





Flame Red



Silica P



Kiwi M



Techno Grey



Shamrock M



Blade M



Pearl Black



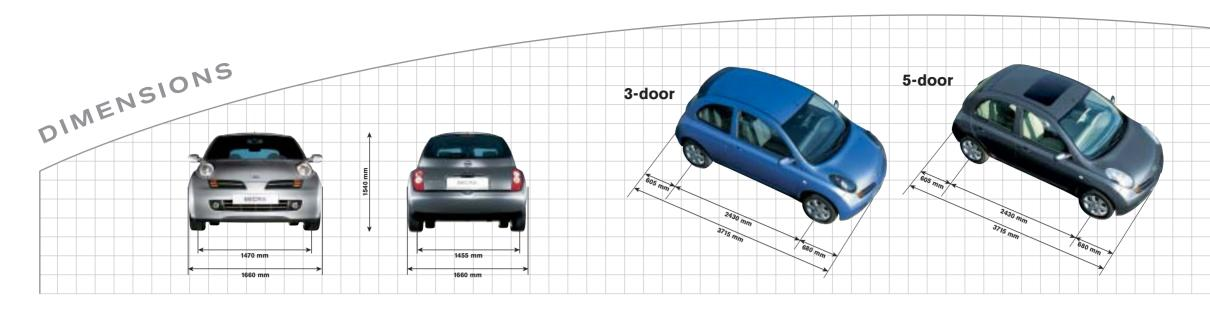
Aruba Blue

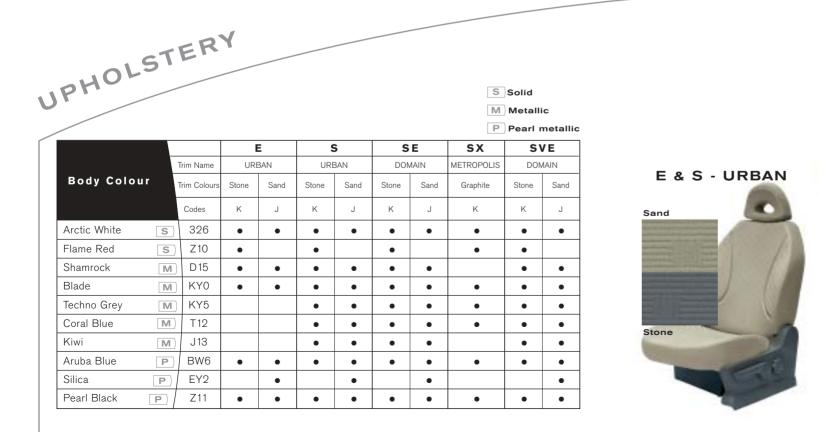






P Pearl metallic





SX - METROPOLIS

Graphite

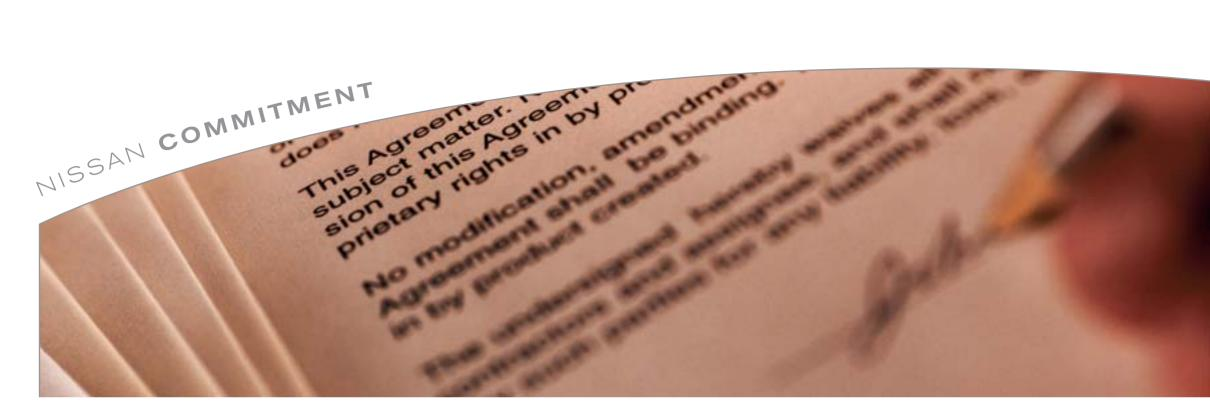


SE & SVE - DOMAIN

TECHNICAL SPECIFICATIONS

Model			1.0 litre petrol engine	1.2 litre petrol engine	1.4 litre petrol engine	1.5 litre turbo-diesel engine
Body type			3 door hatchback 5 door hatchback	3 door hatchback 5 door hatchback	3 door hatchback 5 door hatchback	3 door hatchback 5 door hatchback
Available grades			E (M/T only)	S, SE, SX (M/T only)	SE, SX (M/T only), SVE	S (M/T only), SE (M/T only)
Seating capacity		persons	5	5	5	5
ENGINE			4 1 1	4	1	1
No. of cylinders, configuration			4, in line	4, in line	4, in line	4, in line
Valves per cylinder/engine		3	<u>4/16</u> 998	4/16	4/16 1386	4/8 1461
Engine capacity cm ³ Bore x stroke mm		mm	998 71.0 × 63.0	71.0 × 78.3	73.0 x 82.8	76.0 x 80.5
		kW(PS)/rpm	48(65)/5600	59(80)/5200	65(88)/5200	48(65)/4000
Max. torque ¹		Nm(lb.ft)/rpm	90(66)/3600	110(81)/3600	128(94)/3200	160(118)/2000
Fuel type			Unleaded Petrol RON 95	Unleaded Petrol RON 95	Unleaded Petrol RON 95	Diesel
Fuel supply			Multi point injector	Multi point injector	Multi point injector	Common Rail Direct Injection
Emission control system			3-way catalyst	3-way catalyst	3-way catalyst	Oxidation catalyst
Emission level			EU3	EU4	EU4	EU3
DRIVE TRAIN						
Transmission		Front wheel driven	5-speed manual	5-speed manual (4-speed electronic automatic)	5-speed manual (4-speed electronic automatic)	5-speed manual
	1st (AT)		3.727	3.727 (2.861)	3.727 (2.861)	3.364
	2nd (AT)		2.048	2.048 (1.562)	2.048 (1.562)	1.864
Gear ratio	3rd (AT)		1.393	1.393 (1.000)	1.393 (1.000)	1.321
	4th (AT)		1.029	1.029 (0.697)	1.029 (0.697)	0.967
	5th (AT)		0.821	0.821	0.821	0.738
Final data anti-	Reverse (AT)		3.546	3.546 (2.310)	3.546 (2.310)	3.546
Final drive ratio Driven wheels			4.5 Front	4.067 (4.072) Front	4.214 (4.072) Front	3.867 Front
CHASSIS			Front	Front	Front	Front
Suspension front				Independent Mac Phers	ion strut coil springs	
Suspension rear				Torsion beam axle		
Steering			Electric Power assisted rack & pinion			
Braking system				Disc front, drum rear, diagonal circuit, power		
Wheel size			14" Steel	14" Steel (S), 15" Steel (SE), 15" Alloy (SX, SVE)	15" Steel (SE), 15" Alloy (SX, SVE)	15" Steel
Tyre size			165/70R14	165/70R14 (S), 175/60R15 (SE, SX, SVE)	175/60R15	175/65R15
WEIGHTS & DIMENSIONS						
Kerb weight	min. (AT) 2)	kg	940 940	975 (965) 980 (995)	979 (970) 990 (1010)	979 1030
°	max. (AT) 2)	kg	1005 1010	1035 (1050) 1040 (1055)	1026 (1040) 1040 (1060)	1080 1095
Gross Vehicle Weight (AT)		kg	1430 1430	1475 (1475) 1475 (1475)	1475 (1475) 1475 (1475)	1510 1510
Max. axle weight Max. trailer weight	front	kg	840 780	840 780	840 780	860
	rear braked (AT) 4)	kg	655	800 (350)	800 (730)	780
	unbraked (AT) 4)	kg kg	490	510 (350)	510 (510)	510
Max. roof load		kg	50	50	50	50
Overall length		mm	3715	3715	3715	3715
Overall width		mm	1660	1660	1660	1660
Overall height		mm	1540	1540	1540	1540
Wheelbase		mm	2430	2430	2430	2430
Luggage space	max. length	mm	580	760	760	760
	max. width	mm	1011	1011	1011	1011
Luggage capacity (VDA)		litres	251	251 - 371	251 - 371	251 - 371
		litres	584	584	584	584
Fuel tank capacity		litres	46	46	46	46
PERFORMANCE		1(100 hm (71 (00 0)	74 (00 0)	70 (05 0)	F.C. (F.O. 4)
Fuel consumption ³⁾	Urban cycle	l/100 km (mpg) auto	7.1 (39.8)	7.4 (38.2) 8.2 (34.4)	7.9 (35.8) 8.6 (32.8)	5.6 (50.4)
		I/100 km (mpg)	5.1 (55.4)	5.1 (55.4)	5.4 (52.3)	4.0 (70.6)
	Extra-urban	auto	0.1 (00.4)	5.7 (49.6)	5.8 (48.7)	4.0 (70.0)
		I/100 km (mpg)	5.8 (48.7)	5.9 (47.9)	6.3 (44.8)	4.6 (61.4)
	Combined	auto	0.0 (10.1)	6.6 (42.8)	6.8 (41.5)	
COs mass amission g/kn		g/km	141	143	154	122
		auto		161	163	
	Max. speed km/h (mph) auto		154 (96)	167 (104)	172 (107)	155 (96)
				145 (90)	158 (98)	
Max. speed		auto				
•		sec	15.7	13.9	11.9	17.0
Max. speed Acceleration 0-62 mph Min. turning circle (kerb to kerb)			15.7			17.0 9.8

In accordance with 1999/99/EC.
 Figures in accordance with EC directive. Kerb weight condition is without Driver and including coolant, oils, fuel, spare wheel & tools. Pay load will be reduced depending on the options and / or accessories installed.
 In accordance with 1999/100/EC. (Optional equipment, maintenance, driving technique, road and weather conditions may affect the official results).
 Figures shown are with driver + 4 passengers and luggages and max kerb weight.



Ownership

The Nissan philosophy of continuous improvement means we have a different approach to building cars. To make sure that every Nissan meets the real-life needs of its owner, we ask current Nissan drivers what they think of their cars before we start designing. Then there's our tough testing programme. To maintain our excellent reputation for reliability, dependability and safety, we test every single component to destruction. Finally, as the car is assembled, every worker checks his own job as well as that of the person before, ensuring our renowned standards of build quality and attention to detail.

KEEPING THINGS LOCAL

Nissan is committed to keeping its European operations on a local basis. There are design centres in Germany and the UK. Technology Centres in the UK, Spain and Belgium. Manufacturing plants in the UK and Spain. Parts and vehicle distribution in the Netherlands. And our European headquarters in France. Because only through this structure can we continue to produce vehicles to suit the requirements of the people who'll actually drive them. And guarantee that somewhere, within our wide range of models available in Europe, there is one perfect for you.

AFTER-SALES SUPPORT

Our rigorous testing programme gives us the confidence to offer a comprehensive range of after-sales guarantees. All Nissan cars are covered by a 3-year or 60,000 miles warranty (whichever comes first), 3-year paint warranty and 12-year anti-corrosion warranty. For extra peace of mind, we also offer a 12-month RAC roadside assistance package.