



Here is where you can start to create your ideal Almera. Select one of the three body styles. Decide on one of the four engines. Choose the grade with the equipment you want.

Then imagine which of the ten colours would look best on your Almera. As always with the Almera, you have control.

S

3, 4, 5 DOOR

SAFETY

- Driver's and passenger airbags
- Panoramic driver's door mirror
- · 3-point ELR seatbelts front and rear
- Front seatbelts with load limiter and pretensioner
- Three adjustable rear headrests
- 3 point rear centre seatbelt

COMFORT AND CONVENIENCE

- 4 spoke steering wheel
- Power steering (engine speed dependent)
- Tilt steering wheel adjustment
- Front power windows with one touch (driver's only)
- Logic cabin lighting
- Interior lamp
- Front cigar lighter
- Low fuel warning lamp
- Headlamp on warning buzzer
- Door ajar warning lamp
- Front cupholder
- Convenience hook
- Luggage area net

HEATING, VENTILATION AND VISIBILITY

- Air conditioning
- Pollen filter
- Two speed wiper with variable intermittent
- Rear wiper with intermittent (3 & 5 door only)

SEATING, TRIM AND STORAGE

- Vulcan seat fabric
- Driver and passenger front seat back pocket
- · Driver's seat recline and lift adjustment
- 60/40 rear seat split
- Door pockets

SECURITY

- · Central Locking with anti-hijack feature
- Keyless entry with superlocking
- Software lock immobiliser
- · Audio linked to immobiliser

STYLING


- Body coloured bumpers
- Black side guard moulding
- Black door mirrors, door handles and bumper inserts
- 15" steel wheels with wheel covers (185/65/R15 tyres)

IN-CAR ENTERTAINMENT

• CD radio with 6 speakers

OPTIONS AT EXTRA COST

• Safety pack: ABS with EBD and brake assist, front side airbags and front active headrests





Here is where you can start to create your ideal Almera. Select one of the three body styles. Decide on one of the four engines. Choose the grade with the equipment you want. Then imagine which of the ten colours would look best on your Almera. As always with the Almera, vou have control.

SE

3. 4. 5 DOOR (as S PLUS)

SAFETY

- Front seat mounted side airbags
- · Active front headrests
- ABS with Brake Assist
- Electronic Brake force Distribution (EBD)

TECHNOLOGY

- 5.8" monochrome centre display monitor
- Drive computer
- Ultrasonic Rear Park System

COMFORT AND CONVENIENCE

- Rear power windows (4 & 5 door only)
- Electrically adjustable door mirrors
- Front map reading lamp
- Outside temperature gauge

HEATING, VENTILATION AND VISIBILITY

Climate control air conditioning

SEATING, TRIM AND STORAGE

- Tungsten seat fabric
- Satin chromed interior door handles
- · Sunglasses holder
- Rear seat arm rest

STYLING

- Body coloured door mirrors, door handles and bumper inserts IN-CAR ENTERTAINMENT
- Steering wheel mounted audio controls

OPTIONS AT EXTRA COST

• Electric tilt and slide sunroof (3 & 5 door only)

SVE

3. 5 DOOR (as SE PLUS)

SAFETY

Front fog lamps

TECHNOLOGY

• 7" colour centre display monitor with DVD satellite navigation

COMFORT AND CONVENIENCE

- 4 spoke leather steering wheel
- · Electric tilt and slide sunroof

STYLING

• 16" alloy wheels (195/55/R16 tyres)

SXE

3. 5 DOOR (as SE PLUS)

SAFETY

Front fog lamps

TECHNOLOGY

- 7" colour centre display monitor with DVD satellite navigation
- Electronic Stability Program (ESP)
- Minus Ultrasonic Rear Park System (NA for SXE)

4 spoke leather steering wheel

COMFORT AND CONVENIENCE

SEATING, TRIM AND STORAGE

Graphite seat fabric

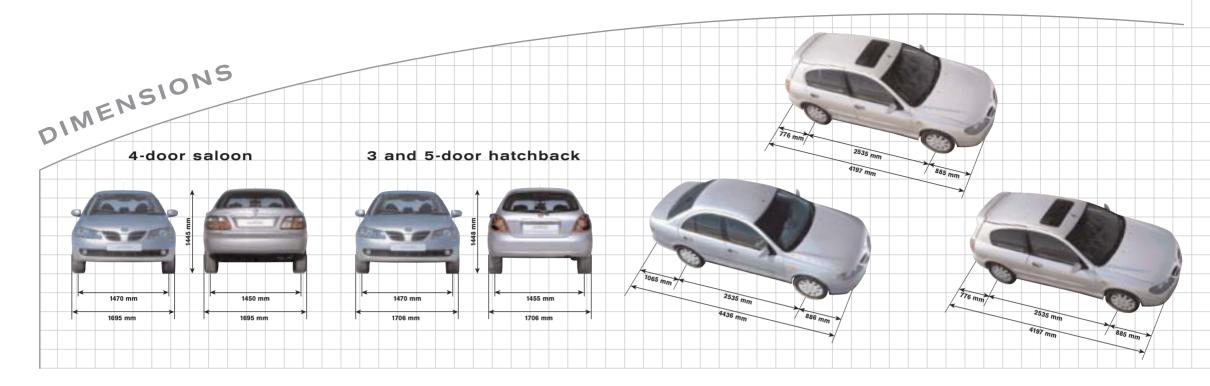
STYLING

- 16" alloy wheels (195/55/R16 tyres)
- · Body-coloured side guard moulding and side sill spoiler
- Rear roof spoiler
- · Chrome exhaust finisher

OPTIONS AT EXTRA COST

· Electric tilt and slide sunroof





UPHOLSTERY

Solid

M metallic

P pearl metallic

Body Colour			s	SE	SVE*	SXE**
326	Arctic White	S	•	•	•	•
Z10	Flame Red	S	•	•	•	•
Z11	Pearl Black	M	•	•	•	•
KY0	Blade	M	•	•	•	•
AX5	Merlot	Р	•	•	•	•
BY4	Quartz Blue	M	•	•	•	•
EY2	Silica	Р	•	•	•	•
KY5	Techno Grey	M	•	•	•	•
D14	Catalpa Green	M	•	•	•	•
BW6	Aruba Blue	M	•	•	•	•







^{*3} or 5 door only
** SXE available March 2003 (3 or 5 door only).

TECHNICAL SPECIFICATIONS

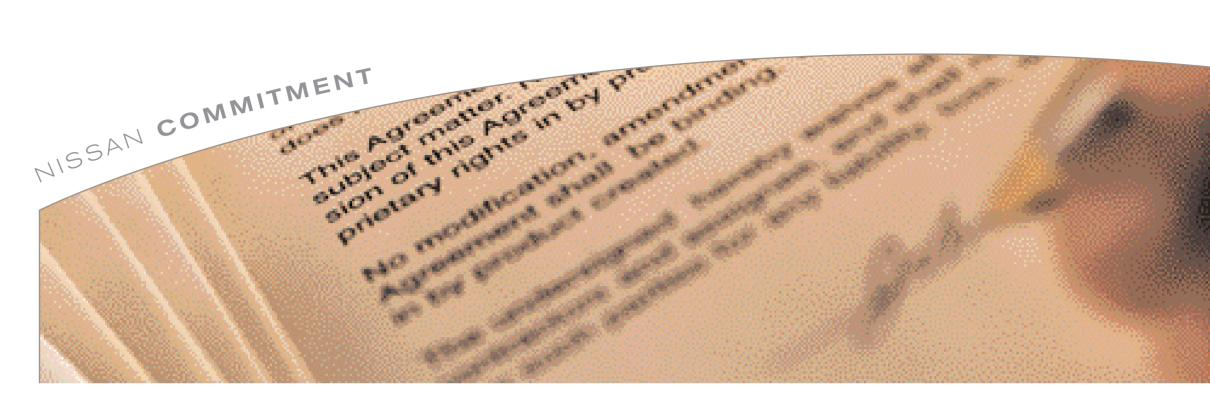
Model				1.5 litre petrol engine		1.8 litre petrol engine				
Model			3 door hatchback	4 door saloon	5 door hatchback	3 door hatchback	4 door saloon	5 door hatchback		
Available grades 5-speed manual 4-speed automatic		5-speed manual	S, SE, SVE	S, SE	S, SE, SVE	SE, SVE, SXE	SE	SE, SVE, SXE		
		4-speed automatic	0, 02, 012	3, 32	0, 02, 012	S,SE, SVE	S, SE	S,SE, SVE		
eating capacity		persons		5 passengers		-7-7-	5 passengers	-7- 7-		
NGINE		porosiio .		e passengere			o passangara			
o. cylinders, configu	ıration					line				
alves per cylinder /	engine				4 /	16				
ngine capacity		cm ³		1497		1769				
Bore x stroke		mm		73.6 x 88.0		80.0 x 88.0				
fax. engine power 1)		kW(PS)/rpm	72 (97.9) x 6000			85 (116) / 5600				
Max. torque 10		Nm/rpm	136 / 4000 163 / 4000 Unleaded petrol RON 95							
uel type gnition system / Inta	Iko systom (Diosol)									
uel supply	ike system (Diesei)		Electronic, direct injection							
mission control syst	om		Multipoint injection 3-stage catalyst							
mission level	.ciii					'3				
RIVE TRAIN										
Clutch type (auto)				Dry plate, Mechanical		Dry	plate, Mechanical (Hydraulic torque conv	ector)		
Fransmission (auto)		Front wheel driven		5-speed manual		5-speed manual (4-speed automatic)				
(22.0)	1st (auto)		3.3333			3.3333 (2.8611)				
	2nd (auto)			1.7826		1.9545 (1.5622)				
Gear ratio	3rd (auto)			1.2069		1.2857 (1.0000)				
teal fallo	4th (auto)			0.9024		0.9268 (0.6979)				
	5th (auto)			0.7556		0.7333 (NA)				
	6th			-		-				
	Reverse			3.4167		3.2143 (2.3103)				
Final drive ratio				4.1667			4.4375 (4.0721)			
CHASSIS										
Suspension front					Independent, Mac Phe	rson Strut, Coil Springs				
Suspension rear					Multi Link Bea					
Steering	ADC)			T		, Power Assisted	Di Lil II \ D A i I			
Braking system (with	ABS)	F .		1 wo circuits, diagonal distributor 257mm / 22mm disc	n, power assisted (Electronic 4 channel / 4	sensor ABS incl. EBD (Electronic Brake for				
Wheel size min. / max. 2)		Front Rear (with ABS)		Drum (258mm x 10mm disc)		280mm x 22mm ventilated disc 258mm x 10mm disc				
		Rear (With ABS)		Drum (258mm x 10mm disc)	15 v 6 11	J / 16 X 6 JJ				
Tyre size min. / max.			_			/ 195/55R16				
WEIGHTS AND DI					100,00,100	7 1007 001(10				
Kerb weight min. (au		kg	1170	1178	1179	1178 (1190)	1187 (1198)	1187 (1199)		
Cerb weight max. (au		kq	1245	1233	1254	1253 (1263)	1241 (1252)	1262 (1273)		
iross Vehicle Weight		kq	1710	1690	1710		1735	(1210)		
Max. axle weight fron	nt / rear	kg	925 / 970	890 / 950	925 / 970	955 / 970	920 / 970	955 / 970		
Max. trailer weight br	aked / unbraked	kg	1000 / 600	1000 / 550	1000 / 600		1200 / 650			
Max. roof load		kg			7	5				
uggage space	max. length	mm	812	980	812	812	980	812		
	max. width	mm	1062	800	1062	1062	800	1062		
uggage capacity (VI	DA)	I	355	460	355	355	460	355		
uel tank capacity		I			6	0				
PERFORMANCE		14001	1	0.5 (00.5)		10.0 (055)	10.1 (070)	100(2==)		
		I/100 km (mpg)	8.7 (32.5)			10.2 (27.7)	10.4 (27.2)	10.2 (27.7)		
		(auto)	- 5.5 (51.4)			5.9 (47.9)	10.6 (26.6)	5.9 (47.9)		
uel consumption 4)	Extra-urban	I/100 km (mpg) (auto)	5.5 (51.4) - 6.7 (42.2)			5.9 (47.9)	6.0 (47.1) 6.2 (45.6)	5.9 (47.9)		
·		1/100 km (mpg)				7.5 (37.7)	7.6 (37.2)	7.5 (37.7)		
	Combined	(auto)	6.7 (42.2) -			1.0 (31.1)	7.6 (37.2)	1.0 (31.1)		
		g/km		- 160		180	183	180		
CO ² mass emission		(auto)		-		187				
Max. speed		km/h (mph)		- 177 (110)			186 (115)			
		(auto)		-		176 (110)				
		sec		13.1		10.8				
Acceleration 0-100 km/h (0-62 mph)		(auto)	-			12.5				
Acceleration 0-100 K										

In accordance with 1999/99/EC.
 Its spare steel wheel on all manual models. Automatic models come with a space saver spare wheel.
 Figures in accordance with EC directive. Kerb weight condition is without Driver and including coolant, oils, fuel, spare wheel & tools. Pay load will be reduced depending on the options and / or accessories installed.
 In accordance with 1999/100/EC. (Optional equipment, maintenance, driving technique, road and weather conditions may affect the official results). Shavailable from April 2003
 Available from March 2003

TECHNICAL SPECIFICATIONS

Model			2.2 li	tre dCi 112 engine⁵		2.2 litre dCi 136 engine ⁶⁾				
			3 door hatchback	4 door saloon	5 door hatchback	3 door hatchback	4 door saloon	5 door hatchback		
Available grades		5-speed manual	SE, SVE	SE	SE, SVE	SXE	-	SXE		
		4-speed automatic		-			-			
eating capacity		persons		5 passengers			5 passengers			
lo. cylinders, configu	ıration				Δ ir	n line				
/alves per cylinder /						/ 16				
Engine capacit	01191110	cm ³	4 / 16 2184							
Bore x stroke		mm	86.0 × 94.0							
Max. engine power 1)		kW(PS)/rpm		82 (112) x 4000		100 (136) / 4000				
Max. torque 1)		Nm/rpm	248 / 2000 304 / 2000							
Fuel type			Diesel							
Ignition system / Inta	ıke system (Diesel)					ression				
Fuel supply			Direct injection, common rail							
Emission control syst	em					catalyst				
Emission level					E	E3				
DRIVE TRAIN				B 11 M 1 : :			B 11 M 1 : :			
Clutch type (auto)		Front wheel driven		Dry plate, Mechanical		Dry plate, Mechanical				
Transmission (auto)	1st (auto)	Front wheel driven		5-speed manual 3.4000		6-speed manual				
	2nd (auto)			1.9550		3.4160 1.9440				
	3rd (auto)			1,2060		1.9440				
Gear ratio	4th (auto)			0.8290		0.9020				
	5th (auto)			0.6410			0.6730			
	6th			-		0.5400				
	Reverse			3.4270		3.2520				
Final drive ratio		3.8230			3.8120					
CHASSIS										
Suspension front					Independent, Mac Phe	rson Strut, Coil Springs				
Suspension rear						ım, Coil Springs				
Steering			Rack and pinion, Power Assisted							
Braking system (with ABS)			Two circuits, diagonal distributon, power assisted (Electronic 4 channel / 4 sensor ABS incl. EBD (Electronic Brake force Distribution), Brake Assist)							
		Front	280mm x 22mm ventilated disc							
	0)	Rear (with ABS)	258mm x 10mm disc 15 x 6 JJ / 16 x 6 JJ							
Wheel size min. / ma:										
Tyre size min. / max. WEIGHTS AND DIF					185/65/R15	/ 195/55R16				
Kerb weight min. (aut		kg	1273	1302	1298	1288	1306	1304		
Kerb weight max. (au		kg	1337	1302	1364	1356	1355	1373		
Gross Vehicle Weight		kg kg	1810	1800	1810	1810	1800	1810		
Max. axle weight fron		kg	1010	1010 / 945	1010	1010 / 970	1010/845	1010 / 970		
Max. trailer weight br	aked / unbraked	kg		10.07 040	1200	/ 650	10.070-10	10107 510		
Max. roof load		kg				75				
	max. length	mm	812	980	812	812	980	812		
Luggage space	max. width	mm	1062	800	1062	1062	800	1062		
Luggage capacity (VI	DA)		355	460	355	355	460	355		
Fuel tank capacity					(60				
PERFORMANCE		1 14001		0.0 (27.0)			E0 (2= 2)			
Fuel consumption ³⁾	Urban cycle	I/100 km (mpg)	8.0 (35.3)			7.9 (35.8)				
		(auto) I/100 km (mpg)	- 4.7 (CO.1)			4.8 (58.8)				
	Extra-urban	(auto)	4.7 (60.1)			4.8 (08.8)				
		1/100 km (mpg)	- 5.9 (47.9)			5.9 (47.9)				
	Combined	(auto)				5.9 (47.9)				
002		g/km	161			161				
CO ² mass emission		(auto)		-		-				
Max. speed		km/h (mph)		187 (116)		200 (124)				
		(auto)		-		-				
		sec	11.4			9.2				
Acceleration 0-100 km/h (0-62 mph)		(auto)								
		m				0.4				

In accordance with 1999/99/EC.
 Its spare steel wheel on all manual models. Automatic models come with a space saver spare wheel.
 Figures in accordance with EC directive. Kerb weight condition is without Driver and including coolant, oils, fuel, spare wheel & tools. Pay load will be reduced depending on the options and / or accessories installed.
 In accordance with 1999/100/EC. (Optional equipment, maintenance, driving technique, road and weather conditions may affect the official results). Shavailable from April 2003.
 Available from March 2003.



Ownership

The Nissan philosophy of continuous improvement means we have a different approach to building cars. To make sure that every Nissan meets the real-life needs of its owner, we ask current Nissan drivers what they think of their cars before we start designing. Then there's our tough testing programme.

To maintain our excellent reputation for reliability, dependability and safety, we test every single component to destruction. Finally, as the car is assembled, every worker checks his own job as well as that of the person before, ensuring our renowned standards of build quality and attention to detail.

KEEPING THINGS LOCAL

Nissan is committed to keeping its European operations on a local basis. There's a design centre in Germany. Technology Centres in Britain, Spain and Belgium. Manufacturing plants in Britain and Spain. Parts and vehicle distribution in the Netherlands. And our European headquarters in France. Because only through this structure can we continue to produce vehicles to suit the requirements of the people who'll actually drive them. And guarantee that somewhere, within our wide range of models available in Europe, there is one perfect for you.

AFTER-SALES SUPPORT

Our rigorous testing programme gives us the confidence to offer a comprehensive range of after-sales guarantees. All Nissan cars are covered by a 3-year or 60,000 miles warranty (whichever comes first), 3-year paint warranty and 12-year anti-corrosion warranty. For extra peace of mind, we also offer a 12-month RAC roadside assistance package.