

NEW DISCOVERY SPORT



OVERVIEW

F









ABOVE & BEYOND

Ever since the first Land Rover was conceived in 1947, we have built vehicles that challenge what is possible. These in turn have challenged their owners to explore new territories and conquer difficult terrains. Our vehicles epitomise the values of the designers and engineers who have created them. Each one instilled with iconic British design cues, delivering capability with composure. Which is how we continue to break new ground, defy conventions and encourage each other to go further. Land Rover truly enables you to make more of your world, to go above and beyond.



DRIVING TECHNOLOGY

FINISHING TOUCHES

OVERVIEW


ENGINES

BODY AND CHASSIS

SAFETY

> BUILD YOUR OWN





NEW DISCOVERY SPORT COMBINES DESIGN EXCELLENCE, ENGINEERING INTEGRITY AND EXCEPTIONAL VERSATILITY TO CREATE A PREMIUM COMPACT SUV.

Gerry McGovern.

Land Rover Design Director and Chief Creative Officer.

DRIVING TECHNOLOGY

FINISHING TOUCHES

OVERVIEW

ENGINES

BODY AND CHASSIS

SAFETY

> BUILD YOUR OWN





ABOVE & BEYOND



DESIGN



DESIGN

DRIVING TECHNOLOGY

FINISHING TOUCHES

OVERVIEW

This is a modern, relevant and compelling vehicle, with its well-proportioned compact body and purposeful stance. Its distinctive silhouette and beautifully sculpted surfaces all combine to create a vehicle that truly connects on an emotional level.

New Discovery Sport is ready for anything. Characteristic design cues complement perfectly balanced proportions. Strong dynamic lines and robust detailing signal New Discovery Sport's incredible breadth of capability.

Signature features include a clamshell bonnet and distinctive two-bar grille with hexagonal mesh.

The fast bonnet line with a pronounced step into the rising belt line conveys a dramatic stance, whilst the roof tapers subtly downwards, adding extra dynamism.


ENVIRONMENTAL

BODY AND CHASSIS

> BUILD YOUR OWN



ABOVE & BEYOND



DRIVING TECHNOLOGY

FINISHING TOUCHES

OVERVIEW

ENGINES

BODY AND CHASSIS

SAFETY

> BUILD YOUR OWN







INTERIOR

The desirability of the exterior design continues into the cabin with bold horizontal and vertical lines. Complemented by clean surfaces, superb finishes and optional premium leathers to promote what is a highly versatile package. Inside and outside seamlessly blend into a vehicle that clearly communicates its Discovery DNA, whilst firmly looking forward.

DESIGN

DRIVING TECHNOLOGY

FINISHING TOUCHES

OVERVIEW

This spirit of adventure is reflected in New Discovery Sport's interior, which has been designed with you at its core.

It features high-quality materials and a strong vertical centre console graphic to reflect the premium design of the exterior. The cabin is integrated with up to four 12V power points and six USB charging sockets. These can be specified for all three rows of seating, allowing multiple electronic devices to be charged simultaneously.

BODY AND CHASSIS

> BUILD YOUR OWN

SPECIFICATION






DRIVING TECHNOLOGY

FINISHING TOUCHES

OVERVIEW

BODY AND CHASSIS







5+2 SEATING

New Discovery Sport offers exemplary levels of comfort and outstanding versatility. The second row is extremely spacious and flexible with the seats able to slide back and forth by 160mm for greater loadspace or comfort.

The third row, with its simple, single-handed 50:50 deployment, has been cleverly incorporated to avoid any compromises to the vehicle's exterior design, whilst maintaining passenger comfort.

By folding down the third row, a flat loadspace is available for whenever you need it.

Each row of seats sits slightly higher than those in front in a stadium-style layout which means all passengers have a better view of the road ahead. So wherever you're seated, or whatever you want to carry, you can relax.

839mm

MORE

999mm


1,887mm

 \langle

DRIVING TECHNOLOGY

FINISHING TOUCHES

OVERVIEW



ENGINES

BODY AND CHASSIS

SAFETY

> BUILD YOUR OWN

SPECIFICATION







DESIGN

DRIVING TECHNOLOGY

FINISHING TOUCHES

OVERVIEW

ENGINES


BODY AND CHASSIS

SAFETY



SPECIFICATION





LOADSPACE CAPACITY

DESIGN

DRIVING TECHNOLOGY

FINISHING TOUCHES

OVERVIEW

Family and friends keen to get out there and make the most of a new day? New Discovery Sport has been designed and engineered to meet any challenge.

The vehicle has flexible seating which, when stored flat, gives a load floor that is as long as Range Rover and provides maximum loadspace of 1,698 litres. Even whilst carrying five people, the loadspace is still an impressive 981 litres. New Discovery Sport can handle bulkier loads with consummate ease when the second and third row are folded flat. Such flexibility helps make carrying family, friends and all their gear that much easier.

ENGINES

BODY AND CHASSIS

> BUILD YOUR OWN

SPECIFICATION



LOADSPACE CAPACITY



5+2 SEATS

5 SEATS 981 LITRES LOADSPACE

4 SEATS 1,124 LITRES LOADSPACE

<

DRIVING TECHNOLOGY

FINISHING TOUCHES

OVERVIEW

4 SEATS 1,268 LITRES LOADSPACE

3 SEATS 1,411 LITRES LOADSPACE

BODY AND CHASSIS

SAFETY

> BUILD YOUR OWN

SPECIFICATION



 \rangle







HSE DYNAMIC LUX

DESIGN

DRIVING TECHNOLOGY

FINISHING TOUCHES

OVERVIEW

The New Discovery Sport HSE Dynamic Lux delivers a more assertive stance whilst retaining the instantly recognisable design cues of the Discovery Sport. Yet, when it comes to capability and versatility, nothing has been lost.

However, in terms of dynamism and appeal, much has been gained. The vehicle's bold new front and rear styling with new contoured side mouldings form a dramatic presence.


This has been augmented with Gloss Black wheels and new black mesh design for the front grille and side vent. Distinctive chrome exhaust finisher together with a red Sport badge and Privacy Glass to further enhance the appearance.

BODY AND CHASSIS

> BUILD YOUR OWN

SPECIFICATION





DRIVING TECHNOLOGY

FINISHING TOUCHES

OVERVIEW

ENGINES


BODY AND CHASSIS

SAFETY









HSE DYNAMIC LUX

DESIGN

DRIVING TECHNOLOGY

FINISHING TOUCHES

Carefully selected sporting touches enhance the interior of New Discovery HSE Dynamic Lux. Together with Windsor leather in a choice of three striking colourways, they help create a vehicle with exemplary levels of finish.

The mood is augmented by the unique sew-style, contrast stitching and micropiping featured on the seats and headrest. The interior is further enhanced with aluminium sport pedals and gearshift paddles.


Interior images shown left and above feature optional red brushed aluminium centre stack rails. Accessories shown to compliment the design cue are red brushed aluminium rotary shift, leather drive select top cover and red gearshift paddles. Please contact your nearest Land Rover Retailer for more information.

ENGINES

BODY AND CHASSIS

SAFETY





DRIVING TECHNOLOGY

FINISHING TOUCHES

OVERVIEW

ENGINES

BODY AND CHASSIS

SAFETY









DRIVING TECHNOLOGY TERRAIN RESPONSE

*Optional as part of the Intelligent Dynamics Pack.

DESIGN

DRIVING TECHNOLOGY

FINISHING TOUCHES

OVERVIEW

Land Rover has always been synonymous with capability and the New Discovery Sport lives up to even the most demanding expectations. Confident and responsive, the drive is further enhanced by a generous wheel articulation and innovative off-road technologies such as Terrain Response.

This feature adapts to the responses of the vehicle's engine, gearbox, differentials and chassis systems to maximise driveability, comfort and traction. There are four standard Terrain Response settings: General Driving, Grass/Gravel/ Snow, Mud & Ruts and Sand. So, the vehicle feels sure-footed no matter what the terrain or weather conditions. A fifth setting, Dynamic Mode can be selected on the Terrain Response system when **Adaptive Dynamics*** is specified. This mode tunes the suspension to deliver even tighter body control with flatter handling and sharper responses.



ENGINES

BODY AND CHASSIS

ENVIRONMENTAL





ALL-TERRAIN PROGRESS CONTROL*

All-Terrain Progress Control is a state-ofthe-art new system that enables drivers to set and maintain a steady speed in challenging conditions.

Operating like a cruise control system, it functions between 1mph and 18mph, enabling the driver to maintain full concentration on steering and finding a path through obstacles, while the vehicle controls the engine and brakes to hold a comfortable, steady speed.

*Optional as part of the Intelligent Dynamics Pack.

DRIVING TECHNOLOGY

FINISHING TOUCHES

OVERVIEW

In addition, the system also features a dedicated launch feature, which enables the vehicle to pull away smoothly and easily, even on tricky low-friction surfaces like ice, snow or wet grass.

Developed by Land Rover's industryleading all-terrain specialists, it works seamlessly alongside the standard Terrain Response and four-wheel drive, traction and braking systems. Once All-Terrain Progress Control is activated, the standard steering wheel +/- cruise control buttons are used to set the speed; brake and accelerator pedals can still override the chosen settings, with gentle braking achieving a reduction in target speed.

BODY AND CHASSIS

> BUILD YOUR OWN

SPECIFICATION



ABOVE & BEYOND



DRIVING TECHNOLOGY

FINISHING TOUCHES

OVERVIEW

HILL DESCENT CONTROL

New Discovery Sport bristles with technologies that enhance the vehicle's performance and capabilities. One such feature is Land Rover's patented Hill Descent Control (HDC) which assists with controlled descents of difficult slopes by maintaining a constant speed and applying braking separately to each wheel.

Hill Start Assist ensures you don't roll backwards as you pull away on an incline. The vehicle also utilises Gradient Release **Control** which is designed to prevent the vehicle 'running away' on a steep incline when the driver inadvertently releases the brake.

ENGINES

BODY AND CHASSIS









WADE SENSING*

*Optional as part of the Driver Assist -Tech Pack.

DESIGN

DRIVING TECHNOLOGY

FINISHING TOUCHES

> BUILD YOUR OWN

With a wading depth of up to 600mm, whether crossing streams, fords or flooded areas, an optional Wade Sensing* feature located in the door mirrors can prove invaluable.

Unique to Land Rover, it gives the driver pictorial real-time information about the water's depth in relation to the vehicle, as well as maximum wading capability via the Touch-screen.

BODY AND CHASSIS

SAFETY





DESIGN

DRIVING TECHNOLOGY

FINISHING TOUCHES

OVERVIEW

ACTIVE DRIVELINE*

In many on-road driving conditions, Active Driveline is able to disconnect drive to the rear of the vehicle, providing maximum two-wheel drive fuel economy. Sophisticated software continuously monitors key vehicle and environmental parameters. If the requirements for fourwheel drive are met, the system seamlessly and imperceptibly reconnects the fourwheel drive system within 300 milliseconds.

A dedicated 4x4i screen on the eightinch Touch-screen display relays detailed information, so you always feel in control.

When cornering, the vehicle's agility and stability are enhanced by a **Torque** Vectoring by Braking system. Monitoring the vehicle, the system constantly balances the distribution of torque between all the wheels to improve grip and steering whether on or off-road.

ADAPTIVE DYNAMICS*

Adaptive Dynamics with advanced MagneRide[™] monitors vehicle movements at least 1,000 times per second, reacting to driver or road inputs instantaneously to give greater control and minimise body roll, providing a balanced, flat ride.

The system will even sense off-road conditions and optimise the advanced MagneRide[™] damper settings accordingly, delivering the perfect balance of agile handling and a supple, controlled ride.

*Optional as part of the Intelligent Dynamics Pack.

ENGINES

BODY AND CHASSIS

> BUILD YOUR OWN

SPECIFICATION





DRIVING TECHNOLOGY

FINISHING TOUCHES

OVERVIEW

ENGINES


BODY AND CHASSIS

SAFETY



SPECIFICATION





TOWING AND DRIVING AIDS

*Optional as part of Heavy Duty 2,500kg Electrically Deployable Tow Bar Pack.

DESIGN

DRIVING TECHNOLOGY

FINISHING TOUCHES

With a towing capacity of up to 2,500kg* and by incorporating tailored technologies, New Discovery Sport can handle the most demanding of tasks.

ELECTRICALLY DEPLOYABLE TOW BAR

The optional Electrically Deployable Tow Bar is stowed discreetly behind the bumper, providing a clean and attractive finish. Approved for up to 2,500kg* trailer load.

DETACHABLE TOW BAR

Convenient and easy to use the Detachable Tow Bar maintains the vehicle's exterior design.

TRAILER STABILITY ASSIST

Trailer Stability Assist (TSA) monitors the vehicle to detect movements in the trailer and then uses selective braking to help correct potentially hazardous situations.

BODY AND CHASSIS

> BUILD YOUR OWN





FINISHING TOUCHES

OVERVIEW

TOW HITCH ASSIST*

Tow Hitch Assist makes coupling a trailer to the vehicle that much easier by helping you visualise the hitching process; it displays the predicted path of the vehicle towards the trailer tow bar on the Touch-screen.

On the road, the **Tow Hitch Assist** feature helps with reversing by predicting the trailer's direction. You can even choose your trailer's width for precise guidelines displayed on the Touch-screen.

SURROUND CAMERA SYSTEM* The HDR megapixel 1.2 Surround Camera System is an optional feature using four digital cameras, discreetly placed around the vehicle, to provide an almost complete 360 degree view on the Touch-screen including a birds-eye overhead view. It aids parking and is perfect for more complex driving assignments such as towing a boat or a horsebox.


Along with the capacity to display several different views at the same time, this technology can also zoom and pan, ensuring objects and angles, normally below the line of sight, will be seen.

*Optional as part of Heavy Duty 2,500kg Electrically Deployable Tow Bar Pack.

> BUILD YOUR OWN







DRIVING TECHNOLOGY

FINISHING TOUCHES

OVERVIEW

BODY AND CHASSIS

SAFETY









DESIGN

DRIVING TECHNOLOGY

FINISHING TOUCHES

OVERVIEW

Audio s	ettings		10:20
Surround sound	3D surround	Off	On
Tone	Conversation assist		
Balance/ fade	MERIDIAN	PRO LOGIC IIZ	e dts

FINISHING TOUCHES

MERIDIAN™ SOUND SYSTEM

Land Rover has partnered with Meridian, a world leader in audio technologies and digital sound processing, to develop advanced audio systems for New Discovery Sport.

The optional Meridian Surround Sound System* delivers superb sound and is noted for its excellent reproduction quality from all sources – radio, CD, iPod® or USB. Which features 17 speakers including a subwoofer for full surround sound.


The result is the very best in world-class audio reproduction with sound that you feel and hear, just as the artist intended.

*Optional as part of Entertainment Pack.

Meridian is a registered trademark of Meridian Audio Ltd. CD and MP3 disc and file compatibility for your iPod® or other MP3 devices is standard. iPod® is a registered trademark of Apple Inc., registered in the US and other countries.

ENGINES

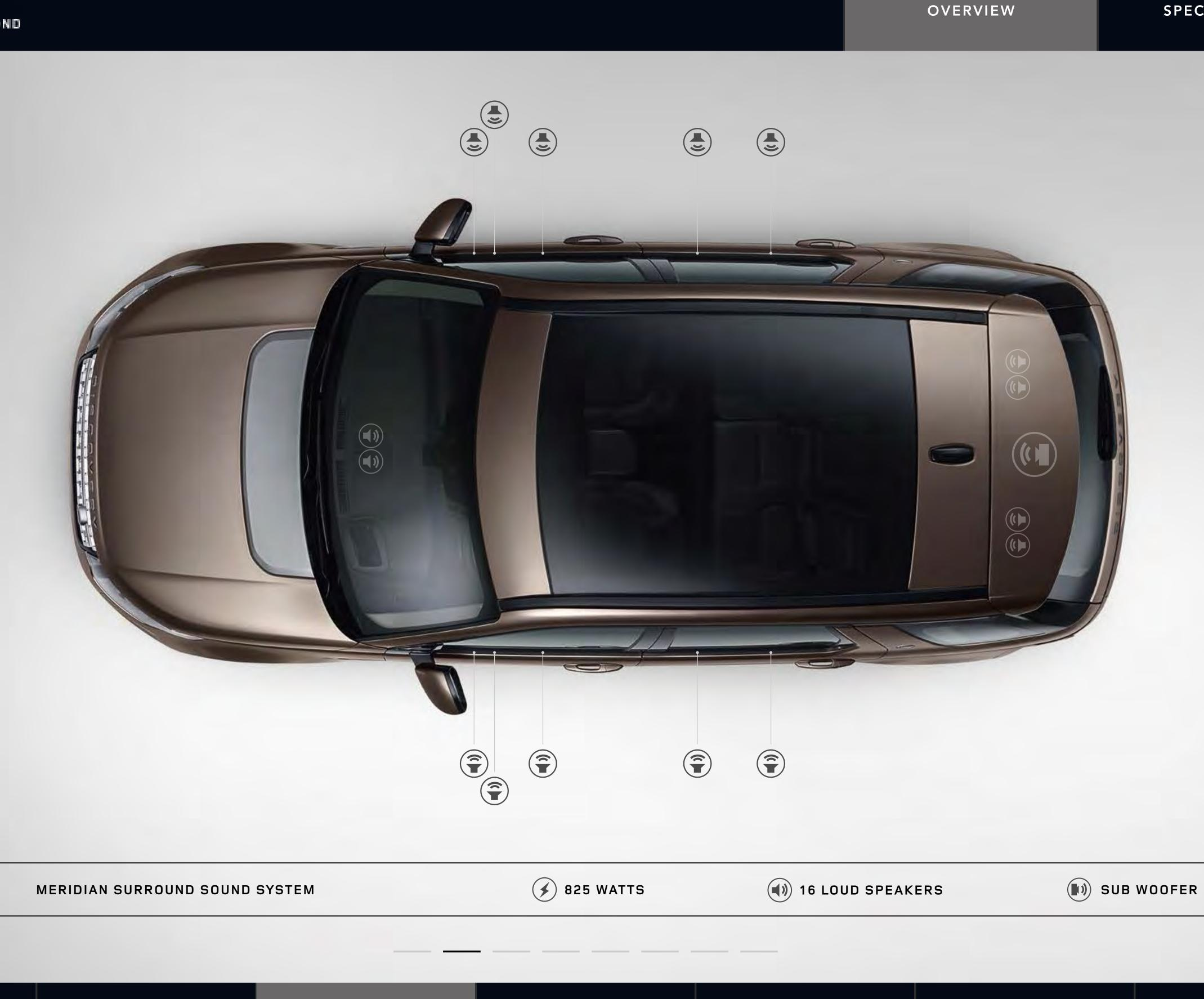
BODY AND CHASSIS



> BUILD YOUR OWN







ENGINES

BODY AND CHASSIS

DESIGN

DRIVING TECHNOLOGY

FINISHING TOUCHES



ENVIRONMENTAL


SAFETY

>

SPECIFICATION

> BUILD YOUR OWN





DRIVING AIDS

DESIGN

DRIVING TECHNOLOGY

FINISHING TOUCHES

OVERVIEW

COMMAND DRIVING POSITION

Land Rover's Command Driving Position provides the driver with an elevated view of the road ahead and its surroundings, ensuring you're always more aware of conditions. So you can drive accordingly.

ENGINES

BODY AND CHASSIS

SAFETY

> BUILD YOUR OWN

SPECIFICATION





HEAD UP DISPLAY*

Head Up Display is a technological option that presents key vehicle data such as road speed, gear position and navigation directions on the windscreen, without distraction or the need for you to take your eye off the road. In a world first, the Land Rover system features laser holographic techniques, resulting in superior colour saturation, brightness and contrast.

The innovative laser system is more robust against issues such as 'washout' – the effect that the glare from sunlight has on inferior LED-based systems.

*Optional as part of the Head Up Display Pack.

[†]Optional as part of the Entertainment Packs

WhiteFire[®] is a registered trademark of Unwired Technology LLC and any use of such marks by Land Rover under licence.

DRIVING TECHNOLOGY

FINISHING TOUCHES

OVERVIEW





DUAL VIEW TOUCH-SCREEN⁺

The centrepiece of the facia is the eightinch high-resolution Touch-screen that's available with the Dual View system. This allows the driver and passenger to view completely independent display content; for example, the driver can use the Satellite Navigation System, while the front seat passenger is able to watch a DVD or TV. One set of WhiteFire® digital wireless headphones is included.

ENGINES

BODY AND CHASSIS

SAFETY

> BUILD YOUR OWN

SPECIFICATION

>





COMFORT FOR ALL

CLIMATE FRONT SEATS

For the ultimate comfort whatever the temperature, climate front seats are available. This option provides both heated and cooled ventilation through perforations in the leather seats. The driver and passenger preferences can be independently controlled via the Touch-screen.

HEATED REAR SEATS

For added comfort vehicles can be specified with optional heated second row seats.

CONFIGURABLE MOOD LIGHTING

New levels of ambient refinement and personalisation have been reached with the option of Configurable Mood Lighting. Using a combination of coloured LEDs, this feature allows you to vary the shade, changing the ambience of the cabin to suit your mood. There are five colours in total, ranging from white through to moonlight and red.

TELEVISION

Optional analogue/digital television* channels can be watched on the rear screens and front seat passenger display.

PANORAMIC ROOF

The optional full glass fixed panoramic roof enhances the sense of space in the vehicle's interior and floods it with natural light as well as providing uninterrupted views of the surrounding environment.

To maintain a comfortable interior temperature and to provide a sense of privacy, the toughened glass has a dark tint to offer a high degree of solar protection. When additional shade or privacy is required, an electric fabric sunblind can be extended across the full surface of the glass roof.

POWERED TAILGATE

This optional feature allows the tailgate to be opened using the key fob, a switch on the facia or operated independently using a button on the tailgate itself. A button located inside the tailgate allows the tailgate to be closed automatically.

USB CHARGING POINTS

Want to charge a games console, tablet or smartphone whilst you're on the move? New Discovery Sport has the option of six charging USB ports throughout all rows, to make charging your device effortlessly simple.

*Whilst Land Rover continues to work closely with its partners to develop TV standards worldwide, we cannot guarantee the TV feature in all countries at all times.

DRIVING TECHNOLOGY

OVERVIEW






BODY AND CHASSIS

> BUILD YOUR OWN







DRIVING TECHNOLOGY

FINISHING TOUCHES

OVERVIEW

ENGINES

BODY AND CHASSIS

SAFETY







LAND ROVER INCONTROL



INCONTROL TOUCH

InControl Touch is the command centre for a wealth of features designed to make your driving experience more entertaining and safer. It features a contemporary and fresh graphical design displayed on an eight-inch Touch-screen.

It is the central hub from where you can connect and control your chosen entertainment and media. You can therefore enjoy an unimaginable amount of music and imagery all within one simple to use system. The ability to connect your smartphone via Bluetooth[®] is also available.

DRIVING TECHNOLOGY FINISHING TOUCHES

OVERVIEW

It is the interface where you can control the ambient lighting to suit your mood and preference, by varying the colour and brightness level. The system also controls the air flow distribution within the car and allows you to operate the climate seats. In addition, the system also offers a timed climate feature which acts as a digital thermostat, allowing you to set specific times and dates as to when your climate control is activated.

InControl Touch provides all of the capabilities that you need such as navigation system, Bluetooth[®] connection on your phone, ECO Data functionality and the Land Rover 4x4i function.

BODY AND CHASSIS

> BUILD YOUR OWN

SPECIFICATION



INCONTROL PROTECT

InControl Protect is standard on all Discovery Sport derivatives enabling you to monitor your vehicle wherever you are. The InControl Remote Essentials App, downloaded through the App Store or Google Play, ensures you are fully prepared for your journey by displaying the fuel level and location of your vehicle. Remote Essentials also gives you vital information on fluid levels and whether your vehicle is locked or any doors or windows are open. You are also able to download your journeys to assist in reviewing mileage.

InControl Protect gives you peace of mind through SOS Emergency call and Optimised Land Rover Assistance. In the event of an emergency, the SOS Emergency call notifies the emergency services of the location of your vehicle.

INCONTROL $CONNECT^*$

InControl Connect gives you outstanding connectivity within your vehicle, ensuring you and your passengers enjoy the journey whilst remaining connected.

INCONTROL APPS

Connects your smartphone with the Touchscreen in your vehicle, meaning you can stay safely connected to your smartphone. InControl Apps enables you to control compatible apps on the InControl Touchscreen, ensuring the safe and convenient use of apps that have been optimised specifically for use within your vehicle.

- **Functionality is market dependent. Please ask your Land Rover Retailer for more information.
- [†]Requires a data SIM with a suitable data package. ⁺⁺In some markets, this may link to the emergency services or an independent secure monitoring centre. Please refer to your Land Rover Retailer for further information.

iPhone[®] is a registered trademark of Apple Inc., registered in the US and other countries.

Features and their availability may differ by vehicle specification and market. Please contact your Land Rover Retailer for further information. The Bluetooth[®] word mark and logo are owned by the Bluetooth SIG, Inc. and any use of such marks by Land Rover is under licence.

DESIGN

DRIVING TECHNOLOGY

FINISHING TOUCHES

OVERVIEW

INCONTROL REMOTE PREMIUM

InControl Remote Premium is an app available on Android and iPhone[®], which allows you to interact with your vehicle remotely. InControl Remote Premium not only provides basic information with the use of Remote Essentials, it also enables you to communicate with your vehicle. You are able to lock/unlock your vehicle, cool/heat your vehicle to the desired temperature prior to your journey and set a 'beep and flash' in order to locate your vehicle in a crowded car park.**

INCONTROL WI-FI HOTSPOT[†]

Connects your vehicle to the internet, allowing you and your passengers to stay connected on the move. You can connect up to eight devices to 3G cellular networks to browse and stream the web, meaning you never have to be out of touch.

INCONTROL SECURE*

If someone breaks into your Land Rover or moves it illegally, InControl Secure automatically tracks the vehicle and alerts you and the InControl Secure monitoring centre^{††}, helping pinpoint and recover your vehicle as quickly as possible.

Even if your car is stolen with the keys, you can activate the alert by calling the tracking call centre using the InControl Essentials.

ENGINES

BODY AND CHASSIS

SAFETY

> BUILD YOUR OWN



^{*}This is available as an optional feature.





ENGINES

NINE-SPEED AUTOMATIC

The 2.0L TD4 Diesel 180hp engine in New Discovery Sport is paired with an optional state-of-the-art nine-speed automatic gearbox with an innovative adaptive shifting system which matches the driver's mood within seconds. One of the most efficient and technically advanced transmissions used in a production vehicle, its controls include rotary gearshift and steering wheel-mounted paddle-shift as standard.

DRIVING TECHNOLOGY

FINISHING TOUCHES

Nine gears deliver improvement in fuel economy and a corresponding reduction in CO₂ emissions whilst smaller ratio steps give improved response during acceleration, improved shift quality, drive and refinement.

ENGINES

BODY AND CHASSIS

SAFETY







INGENIUM DIESEL ENGINE

The all-new Ingenium diesel engine has been designed and engineered to deliver outstanding levels of performance, economy and refinement. Using a lightweight aluminium construction and state-of-the-art technologies to reduce engine friction and noise levels, it delivers exceptional smoothness, efficiency, and responsiveness in all driving conditions.

Ingenium engines meet the latest EU6 emissions standard and feature Intelligent Stop/Start technology; this can improve fuel efficiency and reduce CO_2 emissions in low speed environments.

With 430Nm torque, the TD4 180hp engine offers effortless performance together with CO_2 emissions of just 139g/km in both six speed manual and nine speed automatic format. Added to which, Ingenium engines are more convenient and affordable to own than ever, with routine maintenance intervals of 2 years or 21,000 miles* and available with a 5 year service plan option.

*Whichever is sooner

FINISHING TOUCHES

OVERVIEW

E-CAPABILITY

The 2.0 litre TD4 150hp engine has even lower CO₂ emissions of just 129g/km, but still retains all of Land Rover's legendary all-terrain 4WD capability. TD4 150hp E-Capability models feature five seats and a manual six-speed gearbox as standard. E-Capability engines are denoted by a blue SPORT badge on the rear of the car.



BODY AND CHASSIS

SAFETY

> BUILD YOUR OWN







BODY AND CHASSIS

STRENGTH AND STABILITY

BODY

New Discovery Sport features an extremely strong, lightweight body structure which has been developed using advanced, weight saving materials to deliver outstanding stiffness and refinement together with excellent crash performance.

The structure is based on a steel monocoque foundation which is derived from Land Rover's compact SUV platform.

Lightweight technologies are used extensively in the body design including an optimised steel body construction, aluminium bonnet, roof and tailgate panels, lightweight aluminium suspension components, magnesium cross car beam and front end carrier.

CHASSIS AND VEHICLE DYNAMICS

New Discovery Sport has an advanced new fully independent suspension system that has been specially developed by Land Rover engineers to deliver agile and refined on-road dynamics along with the brand's legendary all-terrain capability. Lightweight aluminium chassis components are used extensively on New Discovery Sport to improve suspension performance by increasing stiffness and reducing unsprung weight, while also reducing total vehicle weight.

DRIVING TECHNOLOGY

FINISHING TOUCHES

OVERVIEW



ENGINES

BODY AND CHASSIS

SAFETY

> BUILD YOUR OWN

SPECIFICATION

>





BODY AND CHASSIS

STRENGTH AND STABILITY

FRONT SUSPENSION

Aluminium components are used within the front suspension, including the front lower control arm and suspension knuckle. The front suspension struts have advanced hydraulic rebound stops, which help to manage the noise and loads caused by severe impacts such as speed humps to maintain composure in urban and off-road environments.

COMPACT REAR SUSPENSION DESIGN

New Discovery Sport has a fully independent suspension system that combines front coil-sprung struts with an advanced new multi-link rear suspension design. This delivers enhanced dynamics and refinement together with a compact layout to provide increased interior space.

The system has been specifically developed to enhance New Discovery Sport's unrivalled breadth of capability, offering responsive and agile handling together with supreme ride quality and refinement. Excellent wheel travel and articulation helps the vehicle achieve class-leading off-road performance.

The compact aluminium multi-link layout also creates a much more spacious rear compartment, with enhanced shoulder and elbow room, the 5+2 seating* and increased luggage space.

Mounted on an optimised steel subframe, the system is light and stiff for optimum steering response, chassis performance and refinement.


*Only available on TD4 180bhp engines.

DESIGN

DRIVING TECHNOLOGY

FINISHING TOUCHES

OVERVIEW



ENGINES

BODY AND CHASSIS

SAFETY

> BUILD YOUR OWN

SPECIFICATION



SAFETY

5* EURO NCAP RATING

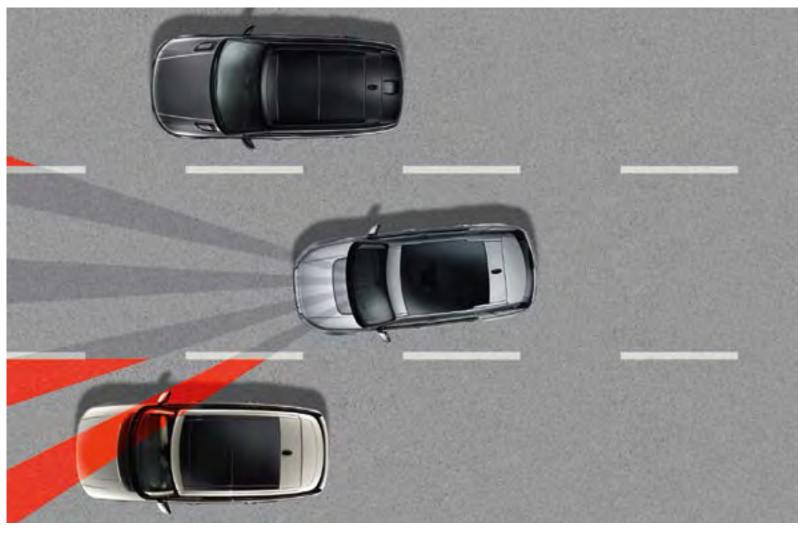
As with every Land Rover, safety was a key priority in the development of New Discovery In all variants, including 5+2 seat models, all seating positions are assessed to ensure a high standard of occupant protection. With a roof that will support more than 4.5 times Sport, resulting in a first-in-class pedestrian airbag, autonomous emergency braking, and a state-of-the-art bodyshell featuring both ultra-high-strength steel and lightweight the vehicle weight, New Discovery Sport also has a comprehensive occupant safety aluminium. New Discovery Sport has been awarded the maximum five star safety rating package including driver and passenger airbags, driver knee airbag, and side curtain from Euro NCAP. and thorax airbags.

DRIVER SAFETY AIDS



PEDESTRIAN PROTECTION SYSTEM

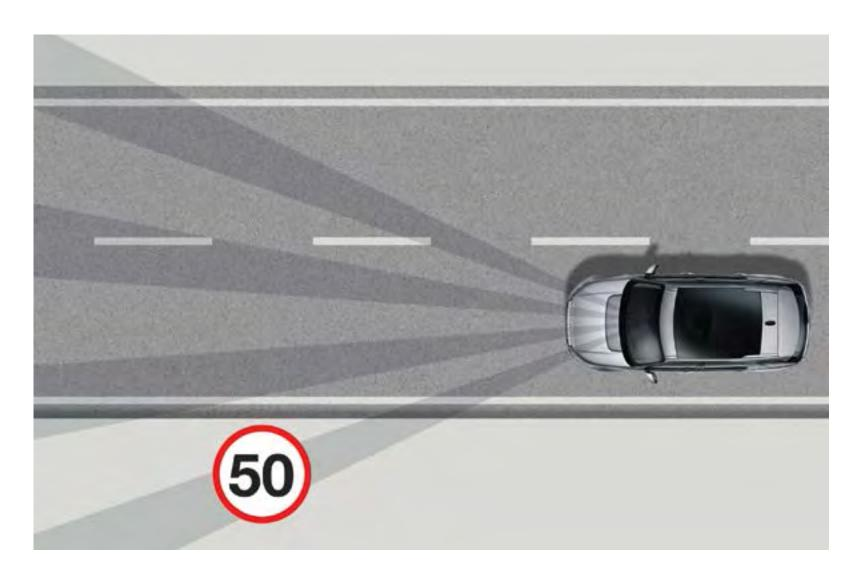
New Discovery Sport features a state-of-the-art pedestrian airbag system. Designed and tested to the most rigorous standards including advanced virtual and real-world situations, it protects pedestrians from impact with the base of the windscreen by using an airbag mounted within a cover found at the trailing edge of the bonnet panel.



A forward-facing camera mounted ahead of the rear view mirror monitors the lane markings on both sides of the vehicle and gives the driver a warning should the driver drift out of the lane without the indicators being triggered. The alert comes in the form of a discrete vibration through the steering wheel, allowing the driver to take the appropriate action.

DRIVING TECHNOLOGY FINISHING TOUCHES **OVERVIEW**





TRAFFIC SIGN RECOGNITION

Working in conjunction with the navigation system, this system scans the road ahead for certain traffic signs and displays them in the Message Centre in the instrument pack. The following signs are detected: speed limit signs, no-overtaking signs, variable overhead speed signs and traffic signs.

BODY AND CHASSIS

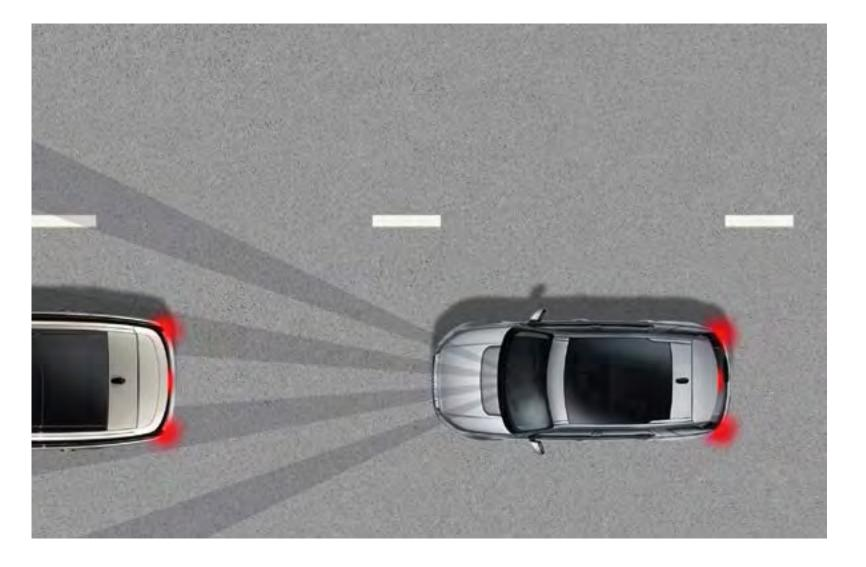
ENVIRONMENTAL

SPECIFICATION

> BUILD YOUR OWN

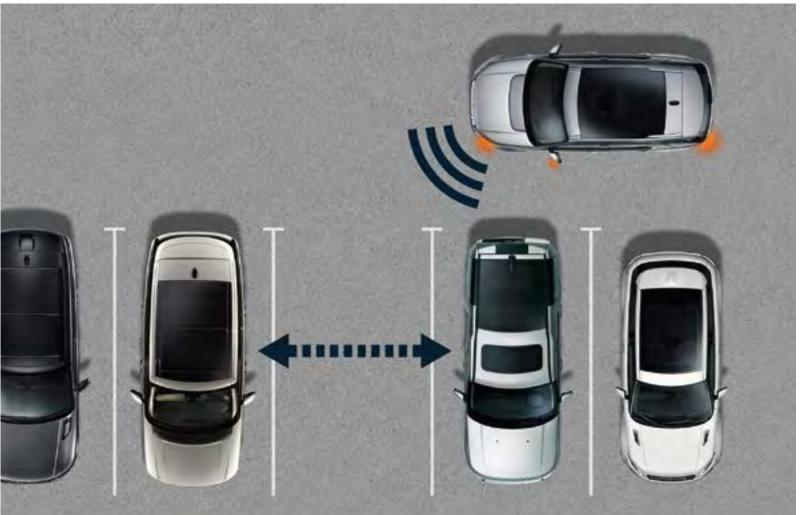


DRIVER SAFETY AIDS



AUTONOMOUS EMERGENCY BRAKING

This system helps further enhance the active safety aspects of New Discovery Sport. Using a forward-facing digital camera, it detects vehicles and automatically reduces impact speed if it calculates that a collision is likely. The driver is alerted of the risk by a visual and audible warning signal.



PARALLEL PARK, PARKING EXIT AND PERPENDICULAR PARKING

Optional Parallel Park identifies suitable parking spaces and automatically steers into the space whilst you operate the pedals.

Parking Exit provides the same assistance to manoeuvre out of the space. Perpendicular Park is an optional addition to the system. Truly useful in car parks and tight spaces, it automatically assesses whether the chosen space is wide enough before steering the vehicle centrally into place.

DRIVING TECHNOLOGY

FINISHING TOUCHES

OVERVIEW



ADAPTIVE XENON HEADLAMPS

With their signature design, these optional distinctive LED lights combine distinctive looks with real capability. Adaptive Xenon lights swivel to follow the road while static bending lamps follow the kerb to give the driver greater confidence at night.

BODY AND CHASSIS

> BUILD YOUR OWN

SPECIFICATION

ENVIRONMENTAL



ENVIRONMENTAL

SUSTAINABILITY

Sustainability is at the heart of everything we do and consequently all powertrains on New Discovery Sport have been optimised to enhance sustainability by minimising fuel consumption and CO_2 emissions.

The diesel engine features the latest high-pressure direct injection technology and state-of-the-art low-friction designs which have been carefully developed to minimise frictional losses. Whilst both sixspeed manual and nine-speed automatic transmissions are specified with the latest low viscosity transmissions fluid to maximise efficiency.

An advanced intelligent Stop/Start system is standard on both manual and automatic models which automatically shuts down the engine in just 300 milliseconds when the car comes to rest. This improves fuel economy and CO₂ emissions by between five and seven percent.

A smart regenerative charging electrical system has also been introduced which has an intelligent power management system to prioritise charging when the car is decelerating, capturing the wasted kinetic energy and reducing the fuel demand of the electrical system.

The ECO Data feature provides drivers with information and feedback via the eight-inch Touch-screen to help them adopt more economical driving habits.

ECO MODE

This standard feature when activated prioritises the most efficient vehicle settings including auto transmission.

DRIVING TECHNOLOGY

FINISHING TOUCHES

OVERVIEW





ENGINES

BODY AND CHASSIS

SAFETY

> BUILD YOUR OWN

SPECIFICATION

ENVIRONMENTAL







DESIGN

DRIVING TECHNOLOGY

FINISHING TOUCHES

OVERVIEW

OPTIMISED AERODYNAMICS

With its more streamlined profile, New Discovery Sport is the most aerodynamic Land Rover yet, with an eight percent reduction and a drag coefficient (Cd) of 0.36. New Discovery Sport also offers a unique 18 inch alloy wheel for optimised aerodynamics.

LIGHTWEIGHT MATERIALS

To optimise vehicle performance and efficiency, New Discovery Sport has been developed using lightweight materials and technologies. The vehicle has been designed with key weight-saving technologies including an optimised steel body construction, aluminium bonnet, roof and tailgate panels, lightweight aluminium suspension components, magnesium cross car beam and front end carrier.

The four-wheel driveline components have also been optimised for weight. The interior has also been designed with efficiency in mind, with optimised seat structures which use laser-welded high tensile steel.

E-CAPABILITY

Land Rover has begun producing specific derivatives that deliver the lowest possible CO₂ emissions. These are called 'E-Capability' and are denoted by a blue SPORT badge on the rear of the vehicle.

With our E-Capability solution, CO_2 can be as low 129g/km on a four-wheel drive manual TD4 150hp diesel engine, ensuring your vehicle is as efficient as possible.

BODY AND CHASSIS

> BUILD YOUR OWN

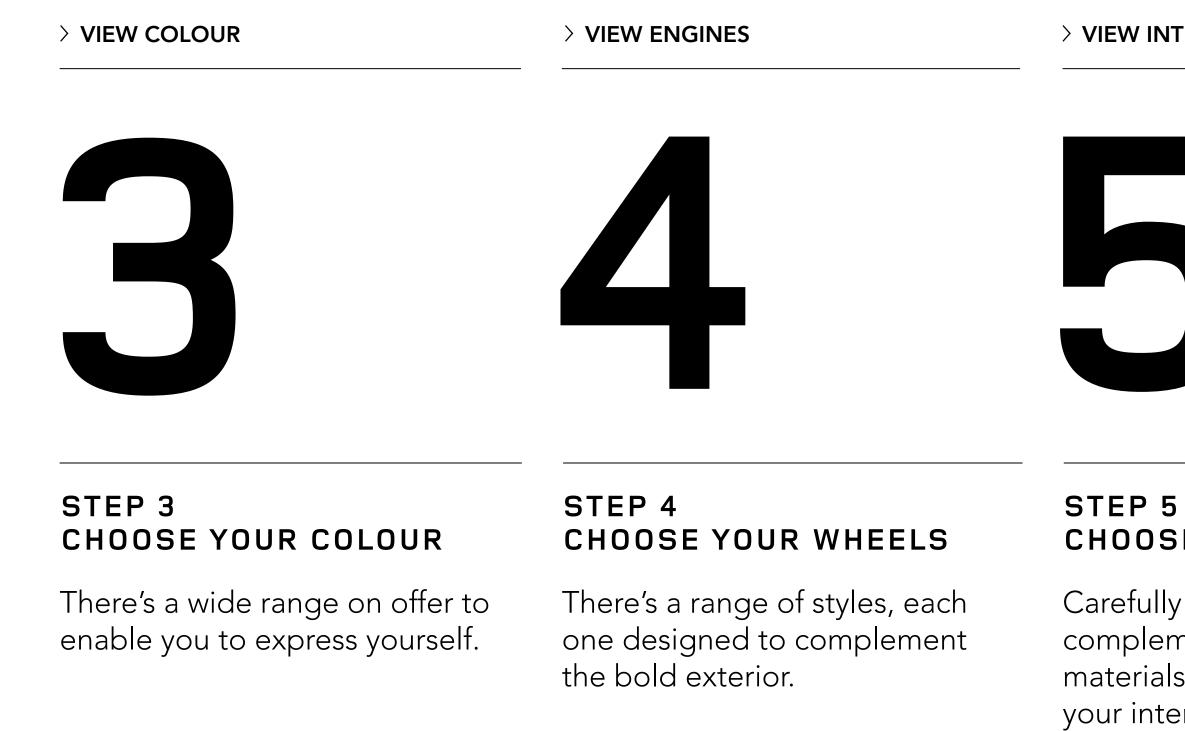




NEW DISCOVERY SPORT OFFERS YOU GREAT OPTIONS AND FLEXIBILITY TO PERSONALISE YOUR VEHICLE.

The following pages take you through a logical series of steps to make it suit your lifestyle. There are several choices: from selecting your engine and model to exterior and interior colours, wheels, finishes and those detailed touches to enable you to personalise your vehicle.

If you'd like to bring your options to life, go to our online configurator at landrover.co.uk




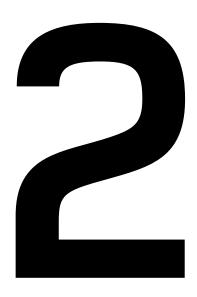
MODEL

OVERVIEW

> VIEW ENGINE







STEP 1 CHOOSE YOUR ENGINE

You can select from 150hp or 180hp diesel engines.

> VIEW INTERIOR

> VIEW ACCESSORIES

STEP 2 **CHOOSE YOUR MODEL**

Compare the standard and optional features on each model.

> VIEW TECHNICAL DETAILS



TECHNICAL DETAILS

Technical information and data for dimensions, performance and specifications.

CHOOSE YOUR INTERIOR

Carefully selected colours complemented by the finest materials. You can personalise your interior space.


STEP 6 **CHOOSE YOUR ACCESSORIES**

This range of stylish and practical accessories can be tailored to suit any lifestyle.

WHEELS

INTERIOR


ACCESSORIES



SPECIFICATION







MODEL

COLOUR

OVERVIEW

INTERIOR

ACCESSORIES







DRIVELINE, ENGINE PERFORMANCE AND FUEL ECONOMY

The superbly engineered diesel engine is paired with a state-of-the-art nine-speed automatic transmission or a six-speed manual transmission. With our E-Capability solution*, CO₂ can be as low as 129 g/km on a four-wheel drive manual diesel engine, ensuring your vehicle is as efficient as possible.

			DIESEL	
			2.0L TD4	
		MANUAL	MANUAL	AUTOMATIC
POWER (HP)		150HP E-CAPABILITY	180HP	180HP
Driveline		Four Wheel Drive (4WD)	Four Wheel Drive (4WD)	Four Wheel Drive (4W
Power (hp / kW)		150 / 110	180 / 132	180 / 132
Torque (Nm)		380	430	430
Maximum torque (rpm)		1,750	1,750	1,750
Capacity (cc)		1,999	1,999	1,999
No. of cylinders		4	4	4
Cylinder layout		In-Line	In-Line	In-Line
FUEL ECONOMY				
Seating		5	5+2	5+2
Urban	mpg	50.4	44.1	44.8
Extra Urban	mpg	62.8	61.4	60.1
Combined	mpg	57.7	53.3	53.3
CO_2 Urban emissions	g/km	146	167	165
CO ₂ Extra Urban emissions	g/km	118	121	125
CO_2 Combined emissions	g/km	129	139	139

*Only available on TD4 150hp engines.

Official EU test figures. For comparison purposes only. Real world figures may differ. Low fuel warning at 9 litres approximately.

MODEL



OVERVIEW

WHEELS

INTERIOR

ACCESSORIES


> BUILD YOUR OWN

SPECIFICATION

(4WD)







ENGINE

MODEL

COLOUR

OVERVIEW

WHEELS

INTERIOR

ACCESSORIES







MODELS BY ENGINE

	LIST PRICE	VAT 20%	ON-THE-ROAD-PRICE
2.0L 150HP TD4 DIESEL 5 SEAT (MANUAL)			
SE	£25,533.33	£5,106.67	£30,695.00
SE TECH	£26,783.33	£5,356.67	£32,195.00
HSE	£29,450.00	£5,890.00	£35,395.00
2.0L 180HP TD4 DIESEL 5+2 SEAT (MANUAL)			
SE	£26,841.67	£5,368.33	£32,395.00
SE TECH	£28,091.67	£5,618.33	£33,895.00
HSE	£31,175.00	£6,235.00	£37,595.00
HSE LUXURY	£34,175.00	£6,835.00	£41,195.00
2.0L 180HP TD4 DIESEL 5+2 SEAT (AUTOMATIC)			
SE	£28,345.83	£5,669.17	£34,200.00
SE TECH	£29,595.83	£5,919.17	£35,700.00
HSE	£32,679.17	£6,535.83	£39,400.00
HSE BLACK	£34,220.83	£6,853.33	£41,250.00
HSE LUXURY	£35,679.17	£7,135.83	£43,000.00
HSE DYNAMIC LUX	£38,179.00	£7,636.00	£46,000.00

 \langle

MODEL

COLOUR

OVERVIEW

Visit **landrover.co.uk** for more information.

WHEELS

INTERIOR

ACCESSORIES

> BUILD YOUR OWN

CE	
	>



Each model has a choice of engines and distinctive features. This guide will help you to select your ideal New Discovery Sport. On the following pages you'll see the standard features for each model.

DISCOVERY SE



TD4 SE

£30,695.00 TD4 SE Manual 150hp £32,395.00 TD4 SE Manual 180hp £34,200.00 TD4 SE Automatic 180hp

Features

- Climate control
- Heated front seats
- Heated windscreen
- 18 inch nine-spoke 'Style 109' alloy wheels*
- 18 inch five split-spoke 'Style 518' alloy wheels**
- Power adjustable, heated powerfold exterior mirrors
- Cruise control
- Land Rover InControl Remote

Images shown with optional Xenon headlamps with LED signature and fog lamps. *Model images shown are not applicable to TD4 150hp engine. These models will feature a 18 inch five split-spoke 'Style 518' only. **This is the only wheel available with the TD4 150hp engine. [†]Only available with TD4 180hp engines.

ENGINE


MODEL

COLOUR

OVERVIEW



- Land Rover Audio with ten speakers
- Digital Audio Broadcast radio (DAB)
- Bluetooth[®] audio streaming
- 5+2 Seating with second row
- 60:40 slide and recline and
- 40:20:40 folding section.**



Finishers

- Grille in Dark Atlas with Narvik Black surround
- Fender vents in Dark Atlas
- Body coloured door handles
- Body coloured mirror caps
- Tow eye covers in Dark Techno Silver
- Discovery script on bonnet and tailgate in Brunel
- Tailgate finisher in Narvik Black.

Visit landrover.co.uk for more information.

INTERIOR

ACCESSORIES

TECHNICAL DETAILS







> BUILD YOUR OWN





DISCOVERY SE TECH



TD4 SE TECH

£32,195.00 TD4 SE Tech Manual 150hp £33,895.00 TD4 SE Tech Manual 180hp £35,700.00 TD4 SE Tech Automatic 180hp

SE specification plus:

Features

- Touch-screen navigation system
- Rain sensing windscreen wipers
- Automatic headlamps
- Front parking sensors
- Powered tailgate
- Front fog lamps.

Image shown with optional Xenon headlamps with LED signature.

ENGINE

MODEL

COLOUR

OVERVIEW

Visit **landrover.co.uk** for more information.

WHEELS

INTERIOR

ACCESSORIES









SPECIFICATION

> BUILD YOUR OWN



DISCOVERY SPORT HSE



TD4 HSE

£35,395.00 TD4 HSE Manual 150hp £37,595.00 TD4 HSE Manual 180hp £39,400.00 TD4 HSE Automatic 180hp

SE TECH specification plus:

Features

- Seats in Grained leather with eight-way electric adjustment
- Panoramic sunroof
- Air quality sensing and high level climate control vents in second row
- Xenon headlamps with LED signature and Automatic High Beam Assist (AHBA)

MODEL

COLOUR

OVERVIEW



- Reversing camera
- Land Rover Audio with 11 speakers including subwoofer
- Keyless entry
- Auto-dimming interior mirror
- 19 inch five split-spoke 'Style 521' alloy wheels*
- Front and rear carpet mats.





Finishers

- Grille in Atlas with Narvik Black surround
- Fender vents in Atlas
- Tow eye covers in White Silver.

Visit **landrover.co.uk** for more information.

WHEELS

INTERIOR

ACCESSORIES

> BUILD YOUR OWN

SPECIFICATION





DISCOVERY SPORT HSE BLACK



TD4 HSE BLACK

£41,250.00 TD4 HSE Black Automatic 180hp

HSE specification plus:

Features

- 20 inch five split-spoke 'Style 511' with Gloss Black finish
- Privacy glass
- Grille and surround in Narvik Black
- Fender vents in Narvik Black
- Mirror caps in Narvik Black
- Discovery script on bonnet and tailgate in Narvik Black.

MODEL

COLOUR

OVERVIEW







Visit **landrover.co.uk** for more information.

WHEELS

INTERIOR

ACCESSORIES

> BUILD YOUR OWN



DISCOVERY SPORT HSE LUXURY



TD4 HSE LUXURY

£41,195.00 TD4 HSE Luxury Manual 180hp £43,000.00 TD4 HSE Luxury Automatic 180hp

HSE specification plus:

Features

- Seats in Windsor leather with ten-way memory adjustment
- Climate heated and cooled front seats and heated rear seats
- Heated leather steering wheel
- Power adjustable heated powerfold exterior mirrors with memory function
- Land Rover InControl Apps

MODEL

OVERVIEW







- Parallel / Park Exit / Perpendicular Park Assist
- Illuminated aluminium treadplates
- Configurable mood lighting
- Front and rear premium carpet mats
- 20 inch five split-spoke 'Style 511' with finish alloy wheels
- Loadspace stowage rails
- USB ports (two in row two and one in row three)
- Row three Climate Control.



- Noble plated upper and lower door handles
- Tailgate finisher in Atlas
- Fog lamp surrounds in Atlas.

Visit landrover.co.uk for more information.

WHEELS

INTERIOR

ACCESSORIES

> BUILD YOUR OWN

SPECIFICATION





DISCOVERY SPORT HSE DYNAMIC LUX



TD4 HSE DYNAMIC LUX

£46,000.00 TD4 HSE Dynamic Lux Automatic 180hp

HSE Luxury specification plus:

Features

- Re-styled body coloured front and rear bumpers and side mouldings
- Santorini Black Contrast Roof
- Privacy glass
- 20 inch five split-spoke 'Style 511' with Gloss Black finish
- Mesh grille and surround in Narvik Black
- Mesh fender vents in Narvik Black

MODEL

COLOUR

OVERVIEW





- Mirror caps in Narvik Black
- Discovery script on bonnet and tailgate in Narvik Black
- Chrome exhaust finisher
- Red 'SPORT' badge
- Dark Grey aluminium centre side stack rails
- Contrast stitch and piping interior detail
- Silver aluminium paddle shift and sports pedals.

Visit **landrover.co.uk** for more information.

WHEELS

INTERIOR

ACCESSORIES

> BUILD YOUR OWN



Engine Transmission, Suspension and Driving Dynamics

	OPTION CODE	SE	SE TECH	HSE	HSE BLACK	HSE LUXURY	HSE DYNAMIC LUX	LIST PRICE	VAT
Six-speed manual transmission (available with TD4 150hp and 180hp engines)					_				
Nine-speed automatic transmission Paddle Shift (TD4 180hp engine only)								£1,504.17	£300.83
Intelligent Stop/Start technology									
Terrain Response									
Hill Descent Control (HDC)									
Four wheel drive with efficient driveline									
Anti-lock Braking System (ABS)									
Electronic Power Assisted Steering (EPAS)									
Electronic Traction Control (ETC)									
Hill Start Assist									
Dynamic Stability Control (DSC)				•			•		
Roll Stability Control (RSC)									
Electric Parking Brake (EPB)				•		•	•		
Emergency Brake Assist (EBA)				•		•	•		
Electronic Brake-force Distribution (EBD)									
All-Terrain-Progress Control (ATPC)		_	_					(O)	(O)
Active Driveline		_	_					(O)	(O)
Adaptive Dynamics		_	_					(O)	(O)

■ Standard – Not Available (O) Only available as part of a pack.

ENGINE

MODEL

COLOUR

> FIND A RETAILER


OVERVIEW

Visit **landrover.co.uk** for more information.


WHEELS

INTERIOR

ACCESSORIES



SPECIFICATION



>



Exterior Features and Finishers

	OPTION CODE	SE	SE TECH	HSE	HSE BLACK	HSE LUXURY	HSE DYNAMIC LUX	LIST PRICE	VAT	RETAIL PRICE
ROOF AND EXTERIOR STYLING										
Dark Atlas grille with Narvik Black grille surround				_	_	_	_			
Dark Atlas fender vents				_	_	_	_			
Atlas grille with Narvik Black grille surround		_	_							
Atlas fender vents		_	_		_					
Body coloured door handles										
Noble plated upper and lower door handles		_	_	_	_					
Body coloured mirror caps					_					
Tailgate finisher in Narvik Black						_	_			
Tailgate finisher in Atlas		_	_	_	_					
Discovery script on bonnet and tailgate in Brunel					_	_	_			
Discovery script on bonnet and tailgate in Atlas		_	_	_	_					
Tow eye covers in Dark Techno Silver				_	_	_	_			
Tow eye covers in White Silver		_	_							
Fixed panoramic roof including power blinds	041CX							£791.67	£158.33	£950.00
Contrast roof – Santorini Black (1)	080AN							£416.67	£83.33	£500.00
Contrast roof – Corris Grey (1)	080EE				_			£416.67	£83.33	£500.00
GLASS AND EXTERIOR MIRRORS										
Privacy glass	047AB							£291.67	£58.33	£350.00
Heated windscreen										
Automatic headlamps and rain sensing windscreen wipers		_								
Solar Attenuating Windscreen		_	_					(O)	(O)	(O)
Heated rear window										
Power adjustable, heated powerfold exterior mirrors						_	_			
HEADLAMPS AND LIGHTING										
Halogen headlamps				_	_	_	_			
Xenon headlamps with LED signature, includes headlamp powerwash (only available as part of the Xenon Pack for SE and SE Tech)	064CW							(O)	(O)	(O)
Adaptive Xenon headlamps with LED signature, includes headlamp powerwash				_	_	_	_	(O)	(O)	(O)
(only available as part of the Adaptive Xenon Pack for SE and SE Tech)	064DI —	_	_					£312.50	£62.50	£375.00
Automatic High Beam Assist (AHBA)	030NT							(O)	(O)	(O)
Front fog lamps	064AP							£166.67	£33.33	£200.00

Standard \Box Optional – Not Available Δ No Cost Option (O) Only available as part of a pack.

(1) Contrast roof comes with Black mirror caps.

MODEL

COLOUR

OVERVIEW

Visit **landrover.co.uk** for more information.

ACCESSORIES

INTERIOR

WHEELS

TECHNICAL DETAILS

SPECIFICATION

> BUILD YOUR OWN



Exterior Features and Finishers (continued)

	OPTION CODE	SE	SE TECH	HSE	HSE BLACK	HSE LUXURY	HSE DYNAMIC LUX	LIST PRICE	VAT	RETAIL PRICE
PAINT										
Solid paint – Fuji White										
Metallic paint	024AZ							£500.00	£100.00	£600.00
Premium metallic paint	024BR							£1,000.00	£200.00	£1,200.00
Phoenix Orange premium metallic paint with contrast Santorini Black roof		_	-					£1,416.67	£283.33	£1,700.00
TOWING										
Trailer Stability Control										
Trailer Stability Assist (TSA)										
Front and rear recovery hooks										
Electrically deployable tow bar (only available with Tyre Repair System)	028EJ							£791.67	£158.33	£950.00
Detachable tow bar (only available with Tyre Repair System on 5+2 Seating with TD4 180hp engines)	028BL							£562.50	£112.50	£675.00
WHEELS AND WHEEL OPTIONS										
18 inch five split-spoke 'Style 511'	029UE			_	_	_	_	£250.00	£50.00	£300.00
18 inch nine split-spoke 'Style 109'	029UD			_	_	_	_			
18 inch five-spoke 'Style 518' (TD4 150hp engine only) (1)	029TY				_	_	_			
19 inch five split-spoke 'Style 521'	029MG				_	_	_	£750.00	£150.00	£900.00
10 in the mine and the Chule 0021	020144			_	_	Δ	_	£750.00	£150.00	£900.00
19 inch nine-spoke 'Style 902'	029MA —	_	_			Δ	_	£250.00	£50.00	£300.00
19 inch nine-spoke 'Style 902' with Diamond Turned finish	029UB	_	_	_	_	Δ	_	£0.00	£0.00	£0.00
20 in ab five and it an also (Style E11)	02000			_	_		_	£1,250.00	£250.00	£1,500.00
20 inch five split-spoke 'Style 511'	029SB —	_	_				_	£750.00	£150.00	£900.00
20 inch five split-spoke 'Style 511' with Gloss Black finish	029TW	_	_	_				(O)	(O)	(O)
Tyre Repair System										
Locking wheel nuts										
Tyre pressure monitoring system (TPMS)										
Reduced section spare wheel (not available with Detachable tow bar)	O29NZ							£125.00	£25.00	£150.00
Full-size spare wheel (TD4 150hp engine only)	050AQ				_	_	_	£291.67	£58.33	£350.00

Standard \Box Optional – Not Available Δ No Cost Option (O) Only available as part of a pack. (1) This is the only available wheel with the TD4 150hp engine.

ENGINE

MODEL

COLOUR


OVERVIEW

Visit **landrover.co.uk** for more information.

INTERIOR

ACCESSORIES

WHEELS



SPECIFICATION

 \rangle



Seating, Interior Features and Finishers

	OPTION CODE	SE	SE TECH	HSE	HSE BLACK	HSE LUXURY	HSE DYNAMIC LUX	LIST PRICE	VAT
SEATING									
Partial leather seats				_	_	_	_		
Grained leather seats	033JE					_	_	£541.67	£108.33
Windsor leather seats		_	_	—	_				
Six-way drivers / six-way passenger manual adjustable seat				—	_	_	_		
Eight-way drivers / eight-way passenger electric adjustable seat	033TY					_	_	£350.00	£70.00
Ten-way drivers / ten-way passenger electric adjustable seat with memory function (1)	033TZ —			_	_			£870.83	£174.17
	05512	_	_					£520.83	£104.17
Heated front seats						_	_		
Heated front seats and rear seats	033EQ					_	_	£250.00	£50.00
Climate front seats	033KO					_	_	£416.67	£83.33
Climate front seats and heated rear seats	033GQ							£666.67	£133.33
Centre console with sliding armrest									
60:40 second row seats with slide and recline									
5+2 seating (not available with the TD4 150hp engine)									
Second row rear centre headrest									
STEERING WHEEL									
Leather steering wheel with multi-functional controls						_	_		
Heated leather steering wheel with multi-functional controls	032DV							£154.17	£30.83
INTERIOR FINISHERS									
Satin Brushed Aluminium (2)	063BC	Δ	Δ			Δ	_	£0.00	£0.00
Glacier Brushed Aluminium (3)		Δ	Δ	_	_	Δ	_	£0.00	£0.00
Dark Grey Brushed Aluminium		_	_	_	_	_		£0.00	£0.00
Carmine Red Brushed Aluminium		_	_	_	_	_		£83.33	£16.67
HEADLINING									
Morzine headlining (Cirrus) (4)									
Morzine headlining (Ivory) (4)		_	_						
Morzine headlining (Ebony)	032BU							£187.50	£37.50

Standard \Box Optional – Not Available Δ No Cost Option.

(1) Includes power adjustable, heated powerfold exterior mirrors with memory (2) Not available on Glacier / Lunar interior (3) Only available on Glacier / Lunar interior (4) Headlining dependent on colourway selected.

Please contact your local Land Rover Retailer or consult the Land Rover Configurator for full details and options available.

ENGINE

MODEL

COLOUR

OVERVIEW

Visit landrover.co.uk for more information.


WHEELS

INTERIOR

ACCESSORIES

> BUILD YOUR OWN

SPECIFICATION





Seating, Interior Features and Finishers (continued)

	OPTION CODE	SE	SE TECH	HSE	HSE BLACK	HSE LUXURY	HSE DYNAMIC LUX	LIST PRICE	VAT
INTERIOR FEATURES									
Two-zone climate control				_	_	_	_		
Two-zone climate control with air quality sensing	067BN							£41.67	£8.33
Climate control with high level vents to second row						_	_		
Climate control with high level vents to third row with single USB port (not available with the TD4 150hp engine)	022EB					-		£333.33	£66.67
Passive entry	066AC							£416.67	£83.33
Cruise control									
Illuminated vanity mirrors									
Manual dipping interior mirror				_	_	_	_		
Auto-dimming interior mirror	031CG							£104.17	£20.83
Interior mood lighting						_	_		
Configurable mood lighting	064FM	_	_					£166.67	£33.33
Illuminated aluminium treadplates	048BD							£312.50	£62.50
Front and rear carpet mats	079AJ					_	_	£83.33	£16.67
Front and rear premium carpet mats		_	_	_	_				
Front centre stowage with two cup holders			•		•				
Overhead grab handles									
Smoker's pack – second row	094AD							£25.00	£5.00

Safety and Security

	OPTION CODE	SE	SE TECH	HSE	HSE BLACK	HSE LUXURY	HSE DYNAMIC LUX	LIST PRICE	VAT
Autonomous Emergency Braking (AEB)									
Lane departure warning				•	•	-			
Pedestrian protection system				-	•	-			
Airbags (driver and knee airbags, front passenger airbags, curtain airbags and side airbags)									
Second row head curtain airbags			•		•	•			
Volumetric and Perimetric alarm									
Audible seat belt warning									
Hazard lights under heavy braking									
Power operated child locks									
ISOFIX child seat anchor points					•				
Auto-locking and collision unlocking system									

■ Standard □ Optional – Not Available.

COLOUR

OVERVIEW


Visit **landrover.co.uk** for more information.

INTERIOR

ACCESSORIES

> BUILD YOUR OWN

SPECIFICATION





Convenience and Loadspace Features

	OPTION CODE	SE	SE TECH	HSE	HSE BLACK	HSE LUXURY	HSE DYNAMIC LUX	LIST PRICE	VAT	RETAIL PRICE
CONVENIENCE FEATURES										
Traffic sign recognition	086DB	_						£208.33	£41.67	£250.00
Push button Start/Stop										
Rear parking aid										
Front parking aid		_								
Rear view camera	086FA							£275.00	£55.00	£330.00
Park Assist – Parallel	086GZ	_				_	_	£500.00	£100.00	£600.00
Park Assist – Parallel and Perpendicular	086HA	_				•		£750.00	£150.00	£900.00
HomeLink®	025FG							£166.67	£33.33	£200.00
Blind Spot Monitor with Closing Vehicle Sensing and Reverse Traffic Detection	086GF	_	_					(O)	(O)	(O)
Surround Camera System	086GC	_	_					(O)	(O)	(O)
Wade Sensing	075EC	_	-					(O)	(O)	(O)
LOADSPACE FEATURES										
Loadspace cover										
Powered tailgate		_								
Loadspace stowage rails	135AH							£150.00	£30.00	£180.00

■ Standard □ Optional – Not Available.

OVERVIEW

Visit **landrover.co.uk** for more information.

WHEELS

INTERIOR

ACCESSORIES

> BUILD YOUR OWN

SPECIFICATION



Information, Communication and Entertainment

	OPTION CODE	SE	SE TECH	HSE	HSE BLACK	HSE LUXURY	HSE DYNAMIC LUX	LIST PRICE	VAT	RETAIL PRICE
Land Rover Audio System with ten speakers				_	_	_	_			
Land Rover Audio System with 11 speakers including subwoofer	025KM			•				£166.67	£33.33	£200.00
Meridian™ Surround Sound Audio System with 17 speakers including subwoofer (only available with Entertainment Pack)	025LN	_	_					(O)	(O)	(O)
Television* (only available as part of the Entertainment Pack)	129AA	_	_					(O)	(O)	(O)
Rear Seat Entertainment (only available as part of the Entertainment Pack including Rear Seat Entertainment)		_	_					(O)	(O)	(O)
Dual View Touch-screen (only available as part of the Entertainment Pack)	087AM	_	_					(O)	(O)	(O)
Digital Audio Broadcast radio (DAB)				•						
Touch-screen navigation system		_		•						
HD Navigation System (only available as part of the Entertainment Pack)	087AA	_	_					(O)	(O)	(O)
InControl Protect (for warranty period)				•	•					
InControl Secure (for warranty period)	011AE							£425.00	£85.00	£510.00
InControl Wi-Fi								(O)	(O)	(O)
InControl Apps		_						(O)	(O)	(O)
Single USB port in first row with charging located in centre console										
Additional USB port in first row with charging located in IP shelf	015BA							£41.67	£8.33	£50.00
Two USB ports in second row with charging	054AH					_	_	£83.33	£16.67	£100.00
Two USB ports in third row with charging (not available with the TD4 150hp engine)	054AI					_	_	£83.33	£16.67	£100.00
Two USB ports in second row and one USB ports in third row with charging (not available with the TD4 150hp engine)	054AJ							£166.67	£33.33	£200.00
Two USB ports in second row and one USB port in third row with charging		_	_	_	_					
Bluetooth® plus audio streaming										
Eight-inch Touch-screen										

Standard \Box Optional – Not Available Δ No Cost Option (O) Only available as part of a pack.

*Whilst Land Rover continues to work closely with its partners to develop TV standards worldwide, we cannot guarantee the TV feature in all countries at all times. The Bluetooth® word mark and logo are owned by the Bluetooth SIG, Inc. and any use of such marks by Land Rover is under licence.

MODEL

COLOUR

OVERVIEW

Visit **landrover.co.uk** for more information.

TECHNICAL DETAILS

WHEELS

INTERIOR

ACCESSORIES

> BUILD YOUR OWN

>



Option Packs

	OPTION CODE	SE	SE TECH	HSE	HSE BLACK	HSE LUXURY	HSE DYNAMIC LUX	LIST PRICE	VAT	RETAIL PRICE
Xenon Pack – consists of Automatic High Beam Assist (AHBA), Xenon headlamps with headlamp levelling and powerwash	017BA			_	_	_	_	£791.67	£158.33	£950.00
Adaptive Xenon Pack – consists of Automatic High Beam Assist (AHBA), Adaptive Xenon headlamps with headlamp levelling and powerwash	017BB			_	_	_	_	£1,000.00	£200.00	£1,200.00
Cold Climate Pack – consists of heated front and rear seats and heated leather steering wheel	072AC			_	_	_	_	£333.33	£66.67	£400.00
Style Pack 1 – consists of privacy glass, contrast roof (choice of Santorini Black or Corris Grey), illuminated aluminium treadplates and customer configurable interior mood lighting	074OG Black roof 074OV Grey roof				_	_	_	£916.67	£183.33	£1,100.00
Style Pack 2 – consists of privacy glass, contrast roof (choice of Santorini Black or	074OH Black roof			_	_	_	_	£1,333.33	£266.67	£1,600.00
Corris Grey) and 20 inch five split-spoke 'Style 511'	074OW Grey roof	_	_		_	_	_	£1,083.33	£216.67	£1,300.00
Entertainment Pack – consists of Meridian Surround Sound Audio system with 17 speakers, television, Touch-screen with Dual View technology, Hard Disk Navigation system and HDLR screen	016AC	_	_					£2,083.33	£416.67	£2,500.00
InControl Connect – consists of InControl Apps, InControl Wi-fi and InControl Remote Premium	011CA							£541.67	£106.33	£650.00
Black Pack with Contrast roof – consists of Black grille, Black Discovery bonnet badge, Black mirror caps, Gloss Black fender vents, 20 inch five split-spoke 'Style 511' with Gloss Black finish and Santorini Black contrast roof (1)	032GB	_	_	_			_	£1,250.00	£250.00	£1,500.00
Black Pack – consists of Black grille, Black Discovery bonnet badge, Black mirror caps, Gloss Black fender vents, 20 inch five split-spoke 'Style 511' with Gloss Black finish (2)	032GG	_	_	_			_	£1,250.00	£250.00	£1,500.00
Entertainment Pack including Rear Seat Entertainment – consists of Meridian Surround Sound Audio system with 17 speakers, television, Touch-screen with Dual View technology, Hard Disk Navigation system and HDLR screen, rear seat entertainment with USB port in second row and HDLF screen	016AJ	_	_					£3,333.33	£666.67	£4,000.00
Driver Assist -Tech Pack – Park Assist - Parallel and Perpendicular, Surround Camera		_	_	_	_			£1,000.00	£200.00	£1,200.00
System, Blind Spot Monitor with Closing Vehicle Sensing, Reverse Traffic Detection and Wade Sensing	017FY —	_	_			_	_	£1,583.33	£316.67	£1,900.00
Head Up Display Pack – Solar Attenuating Windscreen and Head Up Display	074OP	_	_					£833.33	£166.67	£1,000.00
Heavy Duty 2,500kg Electrically Deployable Tow Bar Pack – Only available on 180HP Automatic models – Electrically Deployable Tow Bar, Surround Camera System, Full Size Spare Wheel, Delete 5+2 Seating (3)	028GB	_	_					£1,600.00	£320.00	£1,920.00
Intelligent Dynamics Pack – Active Driveline, Adaptive Dynamics and All-Terrain-Progress Control (ATPC) (3)	017AI	_	_					£1,166.67	£233.33	£1,400.00

■ Standard □ Optional – Not Available.

(1) Not available on Loire Blue vehicles (2) Only available with Santorini Black exterior colour (3) Only Available on 180HP Models with Automatic Transmission.

MODEL

COLOUR

OVERVIEW

C	
J	\mathcal{D}

Visit landrover.co.uk for more information.

ACCESSORIES

INTERIOR

WHEELS

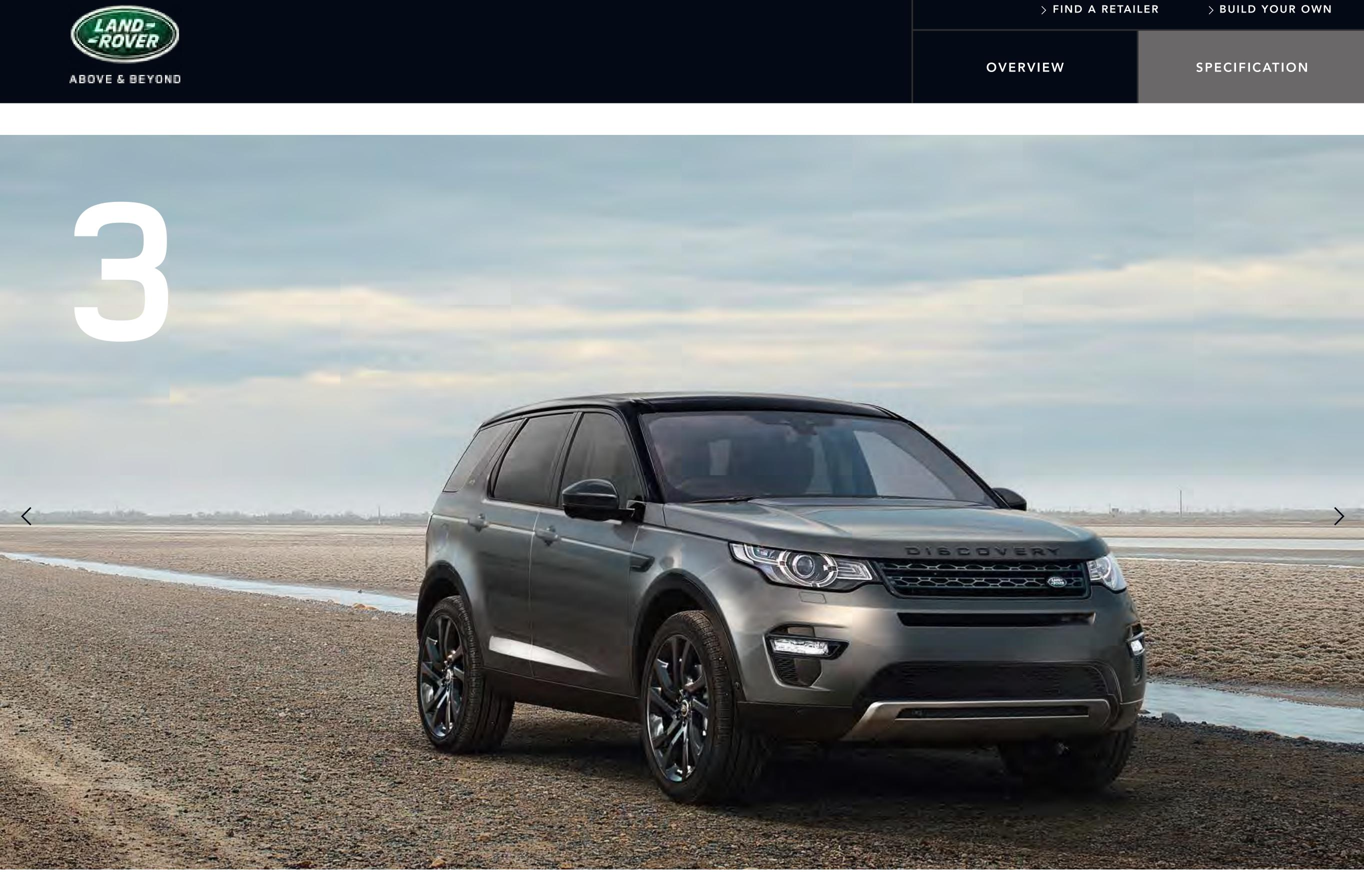
> BUILD YOUR OWN

SPECIFICATION

TECHNICAL DETAILS

>





MODEL

COLOUR

INTERIOR

ACCESSORIES



BLACK DESIGN PACK

Personalising the exterior

For an even more striking effect New Discovery Sport can be further personalised with the optional Black Design Pack (standard on HSE Black). Emphasising the assertive, confident stance of the vehicle, the Black Design Pack makes New Discovery Sport your own.



Grille in Narvik Black.

 $\boldsymbol{\langle}$



20 inch five split-spoke 'Style 511' with Gloss Black finish.

MODEL

COLOUR

OVERVIEW

The Black Design Pack is available in all exterior colour options and includes the following: Santorini Black contrast roof, Narvik Black grille, fender vents and mirror caps with Black 'DISCOVERY' bonnet script and tailgate badging and 20 inch Gloss Black alloy wheels.



Door mirrors in Narvik Black.



Fender vents in Narvik Black.

Visit landrover.co.uk for more information.

WHEELS

INTERIOR

ACCESSORIES

> BUILD YOUR OWN





Body Colour

Fuji White (Solid)


 \langle



Yulong White (Metallic)



Indus Silver (Metallic)



Optional Roof Colour

Contrast Santorini Black



MODEL

OVERVIEW

Scotia Grey (Metallic)




Corris Grey (Metallic)



Phoenix Orange (Premium Metallic)





INTERIOR

ACCESSORIES






Body Colour

Firenze Red (Metallic)

<



Aintree Green (Metallic)




Kaikoura Stone (Metallic)



Optional Roof Colour

Contrast Santorini Black



ENGINE

MODEL


COLOUR

OVERVIEW

Loire Blue (Metallic)



Santorini Black (Metallic)



Waitomo Grey (Premium Metallic)



INTERIOR

ACCESSORIES













<



18 INCH FIVE SPLIT-SPOKE 'STYLE 511'

18 INCH FIVE SPLIT-SPOKE 'STYLE 518'*

	OPTION CODE	SE	SE TECH	HSE	HSE BLACK	HSE LUXURY	HSE DYNAMIC LUX
WHEELS							
18 inch five split-spoke 'Style 511'	029UE			_	_	_	_
18 inch five split-spoke 'Style 518' (TD4 150hp engine only)*	029TY				_	_	_
18 inch nine split-spoke 'Style 109'	029UD			_	_	_	_
19 inch nine-spoke 'Style 902'	029MA				_	Δ	_

Standard \Box Optional – Not Available Δ No Cost Option.

*This is the only available wheel with the TD4 150hp engine.

Please contact your local Land Rover Retailer or consult the Land Rover Configurator for full details and options available.

MODEL

COLOUR

OVERVIEW

18 INCH NINE SPLIT-SPOKE 'STYLE 109'

19 INCH NINE-SPOKE 'STYLE 902'

Visit **landrover.co.uk** for more information.

WHEELS

INTERIOR

ACCESSORIES

TECHNICAL DETAILS



SPECIFICATION

> BUILD YOUR OWN





19 INCH NINE-SPOKE 'STYLE 902' WITH DIAMOND TURNED FINISH*

	OPTION CODE	SE	SE TECH	HSE	HSE BLACK	HSE LUXURY	HSE
WHEELS							
19 inch five split-spoke 'Style 521'	029MG				_	_	
19 inch nine-spoke 'Style 902' with Diamond Turned finish	029UB	_	_	_	_	Δ	
20 inch five split-spoke 'Style 511'	029SB				_		
20 inch five split-spoke 'Style 511' with Gloss Black finish	029TW	_	_	_			

Standard \Box Optional – Not Available Δ No Cost Option.

'STYLE 521'

*Available from October 2015.

Please contact your local Land Rover Retailer or consult the Land Rover Configurator for full details and options available.

ENGINE

<

MODEL

COLOUR

OVERVIEW

20 INCH FIVE SPLIT-SPOKE 'STYLE 511'

20 INCH FIVE SPLIT-SPOKE 'STYLE 511' WITH GLOSS BLACK FINISH

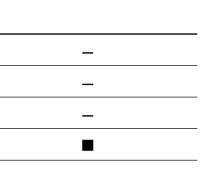
Visit **landrover.co.uk** for more information.

WHEELS

INTERIOR

ACCESSORIES

TECHNICAL DETAILS



ISE DYNAMIC LUX





>



SPECIFICATION

> BUILD YOUR OWN



CHOOSE YOUR SEAT CONFIGURATION



60:40 Second Row Seats with Slide and Recline

These seats have forwards/backwards movement of 160mm allowing truly flexible use of space for luggage or to maximise passenger legroom. The seats can also recline to provide even greater comfort.

MODEL

COLOUR

OVERVIEW

Visit **landrover.co.uk** for more information.

INTERIOR

ACCESSORIES

> BUILD YOUR OWN

SPECIFICATION





5 + 2 Seating*

A neatly integrated third row of seats give you even more versatility. These seats are ideal for children and teenagers, or adults on short journeys. They are easily accessed by tipping and sliding forward the second row seats. When folded, the third row seats

*Not available with the TD4 150hp engine.

MODEL

COLOUR

OVERVIEW

leave a flat floor in the luggage compartment as if it were a five-seat model. Each row of seats sits slightly higher than those in front in a stadium-style layout which means all passengers have a better view of the road ahead.

WHEELS

INTERIOR

ACCESSORIES

> BUILD YOUR OWN



CHOOSE YOUR INTERIOR COLOUR COMBINATIONS

Now you have chosen your model, you can use this selection to select the perfect combination of interior colour, exterior colour and centre side stack rails.

	A	B	C	D	E	F
COLOURWAYS	EBONY/EBONY	CIRRUS/LUNAR	GLACIER/LUNAR	ALMOND/EBONY	TAN/EBONY	IVORY/EBONY
NTERIOR COLOUR						
Seat colour	Ebony	Cirrus	Glacier	Almond	Tan	lvory
Carpet	Ebony	Lunar	Lunar	Ebony	Ebony	Ebony
IODEL						
SE, SE Tech (Partial leather)	0	0	0	_	_	_
SE, SE Tech (Grained leather) (optional)	0	0	0	_	_	_
HSE (Grained leather)	0	0	_	0	_	_
HSE Black (Grained leather)	0	0	_	0	_	_
HSE LUXURY (Windsor leather)	0	_	0	_	0	0
HSE DYNAMIC LUX (Windsor leather)	0	0	-	-	-	_
ENTRE SIDE STACK RAILS						
Satin Brushed Aluminium	0	0	_	0	0	0
Glacier Brushed Aluminium	_	_	0	_	_	_
Dark Grey Brushed Aluminium*			_	_	_	_
Carmine Redr Brushed Aluminium*	0	0	-	-	-	_
cterior Colour						
Fuji White	0	0	0	0	0	0
Yulong White			0	0	0	0
Indus Silver	0		0	0	0	0
Scotia Grey	0	0		0	0	0
Corris Grey				0	0	0
Phoenix Orange		0	0	0	0	0
Firenze Red		0	0	0	0	0
Aintree Green	0	0	0		0	0
Kaikoura Stone	0	0	0	0	0	
Loire Blue	0	0	0	0	0	
Santorini Black		0	0			
Waitomo Grey		0	0		0	0

*Only Available on HSE Dynamic Lux.

 \blacktriangle Combination is Designer's Choice \circ Combination is Available – Not Available.

MODEL

OVERVIEW

Visit **landrover.co.uk** for more information.

WHEELS

INTERIOR

ACCESSORIES

TECHNICAL DETAILS

SPECIFICATION

> BUILD YOUR OWN





		2	3	4	5	0
DLOURWAYS	DOOR CASING INSERT	DOOR ROLL TOP	INSTRUMENT PANEL TOPPER	DOOR LOWER	CENTRE STACK SIDE RAILS	INSTRUMENT MID-SECTION
A Ebony/Ebony	Ebony	Ebony	Ebony	Ebony	Satin Brushed Aluminium	Ebony
B Cirrus/Lunar	Lunar	Cirrus	Lunar	Lunar	Satin Brushed Aluminium	Cirrus
c Glacier/Lunar	Lunar	Glacier	Lunar	Lunar	Glacier Brushed Aluminium	Glacier
D Almond/Ebony	Ebony	Almond	Ebony	Ebony	Satin Brushed Aluminium	Almond
E Tan/Ebony	Tan	Ebony	Ebony	Ebony	Satin Brushed Aluminium	Ebony
F Ivory/Ebony	Ebony	lvory	Ebony	Ebony	Satin Brushed Aluminium	lvory

<

MODEL

COLOUR

OVERVIEW

Visit **landrover.co.uk** to configure your vehicle online.

INTERIOR

ACCESSORIES

TECHNICAL DETAILS



>

SPECIFICATION

> BUILD YOUR OWN



AVAILABLE INTERIOR COLOUR COMBINATIONS

The cabin in New Discovery Sport embodies the finest of contemporary living. Bold horizontal and vertical lines and superb levels of comfort create a space in which you and your family and friends will want to spend time. A wide range of colourways and seat materials are available to suit all tastes.

Ebony / Ebony – (available on SE, SE Tech, HSE, HSE Black, HSE Luxury (\mathbf{A}) and HSE Dynamic)



Interior shown: Ebony Grained leather.

MODEL

OVERVIEW



Interior shown: Cirrus Grained leather.

Visit landrover.co.uk to configure your vehicle online.

WHEELS

INTERIOR

ACCESSORIES

> BUILD YOUR OWN

SPECIFICATION



C Glacier / Lunar – (available on SE, SE Tech and HSE Luxury)



Interior shown: Glacier Partial leather.



E Tan / Ebony – (available on HSE Luxury)



Interior shown: Tan Windsor leather.

ENGINE


MODEL

COLOUR

OVERVIEW



Interior shown: Almond Grained leather.





Interior shown: Ivory Windsor leather.

WHEELS

INTERIOR

ACCESSORIES


> BUILD YOUR OWN

SPECIFICATION

TECHNICAL DETAILS

>





MODEL

COLOUR

OVERVIEW

WHEELS

INTERIOR

ACCESSORIES







LAND ROVER APPROVED ACCESSORIES



New Discovery Sport is so capable and adaptable it can get straight to work across a huge variety of vastly differing conditions and roles. Even so, some owners want to add their own stamp of individuality by tailoring their New Discovery Sport to their specific needs with a range of stylish, practical accessories that are tough, versatile and bring an opportunity for personalisation

ENGINE

<

MODEL

COLOUR

OVERVIEW



to New Discovery Sport. Importantly, these accessories can be added at any stage during the vehicle's life – not just when it's new. Naturally, Land Rover Approved Accessories are designed, tested and manufactured to the same exacting standards as the original equipment fitted to your vehicle.

INTERIOR

ACCESSORIES

> BUILD YOUR OWN

SPECIFICATION



ACCESSORIES - STYLE





Stainless Steel Front Undershield VPLCP0212 the front of the vehicle.

Side Tubes* VPLCP0209

Manufactured from stainless steel with a highly polished finish. The rugged off-road appearance complements the vehicle's exterior design.



Gearshift Paddles VPLVS0187CAY - Aluminium Red

Premium aluminium paddles are machine polished, anodised and hand brushed to provide exceptional wear resistance with a premium finish.

*Fitting of side tubes or side steps may affect the off-road capability of vehicle. **Not available with towing systems for vehicles equipped with 5+2 seating and reduced section spare wheel.

Please note: The design of accessories is subject to change and may differ from the images shown. To view the full range of accessories and prices please ask your Retailer for an accessory brochure. Alternatively visit accessories.landrover.com



Drive Select Rotary Shifter Upgrade VPLVS0180 – Red VPLSS0143PVJ – Leather Drive Select Top Cover

MODEL

OVERVIEW

The off-road styled undershield features a premium bright polished finish for

Stainless Steel Rear Undershield** VPLCP0213

The off-road styled undershield features a premium bright polished finish for the rear of the vehicle.



Illuminated Treadplates VPLCS0286LAA – Lunar VPLCS0286PVJ – Ebony (not shown)

Retailer-fit treadplates featuring illuminated Discovery script. Supplied as a pair for driver and front passenger sides of the vehicle to welcome you into the cabin.

Bright Finish Treadplates VPLCS0289LAA – Lunar VPLCS0289PVJ – Ebony (not shown)

Front pair of bright finish treadplates to add style to your vehicle and protect the sill trim from scuffs and scrapes.

INTERIOR

ACCESSORIES

> BUILD YOUR OWN

SPECIFICATION



ACCESSORIES - TOURING

ABOVE & BEYOND



Rear Sun Blinds VPLCS0298 – Second row VPLCS0297 – Third row VPLCS0296 – Tailgate (not shown)

Easy to install or remove these sun blinds provide increased comfort helping to protect passengers from heat and glare of the sun. Three versions available for the second row, third row passenger side windows and the rear tailgate.



Seat Back Stowage VPLVS0182 – Premium VPLVS0181 – Standard (not shown)

Convenient stowage system manufactured from the same grade of Windsor leather available in the interior, for the rear of the front seats provides multiple compartments for stowing small items. The premium seat back stowage also features a soft touch interior lining and magnetic clasps.



iPad[®] Holder VPLVS0165 – iPad® VPLVS0164 – iPad[®] 1

Provides secure mounting for your iPad[®]. Rear seat facing, attaches to the head restraint posts.

iPad[®] is a registered trademark of Apple Inc., registered in the US and other countries.

*Roof rails and cross bars are required for all Land Rover roof mounted accessories. Objects placed above the roof mounted satellite antenna may reduce the quality of the signal received by the vehicle and could have a detrimental effect on the navigation and satellite radio system, if fitted. **Vehicles with a fixed roof require separate ditch finishers, colour matched to the rails. Part No. Silver – VPLCR0135 and Black – VPLCR0134. †Maximum payload equals the load capacity of the roof mounted accessory. ⁺⁺Compatible with 2nd, 3rd and 4th generation iPads[®]. Not compatible with iPad Air[™] or iPad Mini[™]. iPad[®] is a registered trademark of Apple Inc., registered in the US and other countries.



Loadspace Rails VPLCS0303

Loadspace Rails enable a number of convenient carrying accessories. The Luggage Retention Kit consists of a pack of attachments that fix into the loadspace rails via a quick lock/quick release system to provide a flexible solution for retaining items. The attachment pack includes a retractable strap with inertia reel, telescopic rod and stowage bag.

MODEL

COLOUR

OVERVIEW



Roof Rails*

VPLCR0137 – Silver finish (panoramic roof) VPLCR0133 – Silver finish (fixed roof)** VPLCR0136 – Black finish (panoramic roof) VPLCR0132 – Black finish (fixed roof)**

Roof rails facilitate easy fitment of cross bars. Pre-set positioning points ensure cross bars are fixed in optimum position for weight distribution and dynamics. Maximum payload is 75kg.[†]

Cross Bars* VPLCR0131

T-track design utilises the full length of the bars, providing space to mount multiple accessories. Aerodynamic profile minimises drag and noise. Roof rails not included.

Luggage Retention Kit VPLCS0324



Roof Box* VPLWR0100 – Large Sports Roof Box* VPLVR0061 – Sports Roof Box^{*} (not shown) VPLVR0062 – Luggage Roof Box* (not shown)

Available in a range of sizes, all versions can be mounted either side for kerbside opening in any country and include integral locks for security and peace of mind. Maximum payload 75kg.[†]

WHEELS

INTERIOR

ACCESSORIES

TECHNICAL DETAILS



ACCESSORIES - SPORTING





Aperture Retention Net VPLCS0267

Detachable Tow Bar**

VPLCT0148

VPLCT0155

The aperture retention net keeps loads secure when tailgate is opened and maximises packing space.

Loadspace Liner Tray VPLCS0274 VPLCS0268 – Compatible with luggage divider (not shown) This liner provides superior protection to the loadspace floor and side wall carpets from dirty or wet equipment.



Tow Bar Mounted Bike Carrier VPLVR0066 – Two Bike Carrier* VPLVR0068 – Three Bike Carrier* (not shown)

Tow bar mounted bike carrier available for two or three bikes. A quick release design for ease of use and lockable for security. Maximum load capacity 51kg (on the three bike carrier).

*Two and Three Bike Carriers require a separate heat shield for fitment – Part No: VPLWR0124. **Vehicles equipped with 5 seats have a maximum towing capacity of 2,000kg and require Detachable Tow bar – VPLCT0147 or Fixed Height Tow Bar - VPLCT0140 and Towing Electrics - 13 Pin - VPLCT0132. [†]Maximum towing capacity 2,200kg and 2,000kg for 5+2 seating (capacity dependent upon engine and powertrain variant) To view the full range of accessories and prices please ask your Retailer for an accessory brochure. Alternatively visit **accessories.landrover.com**

ENGINE

MODEL

COLOUR

OVERVIEW



Rear Loadspace Treadplate Finisher VPLCS0287LAA – Lunar VPLCS0287PVJ – Ebony (not shown)

Manufactured from stainless steel with a bright finish, the rear loadspace treadplate finisher provides protection for the loadspace trim when loading or unloading.







Fixed Height Tow Bar** VPLCT0142 Towing Electrics – 13 Pin** VPLCT0155

Offered for vehicles equipped with 5+2 seating and reduced section spare wheel. Maximum towing capacity 2,200kg⁺



Waterproof Front Seat Covers VPLCS0291SVA – Almond VPLCS0291PVJ – Ebony Highly durable tailored waterproof seat covers provide protection for the seats.

WHEELS

INTERIOR

ACCESSORIES

TECHNICAL DETAILS



SPECIFICATION

> BUILD YOUR OWN



ACCESSORIES - OUTDOOR



Luggage Divider – Full Height* VPLCS0299

Luggage Divider – Loadspace Partition* **VPLCS0301**

The luggage divider is designed to prevent cargo from entering the passenger compartment. It incorporates a useful integral ski hatch that allows longer items to be carried where a suitable rear seat option is fitted. The design of the luggage divider has been optimised to second row seating featuring tilt functionality. The Loadspace Partition can be fitted to either the full height or half height luggage divider to separate the loadspace into two sections.



Luggage Divider – Half Height* VPLCS0300

The luggage divider is designed to prevent cargo from entering the passenger compartment. The design of the luggage divider has been optimised to second row seating featuring tilt functionality.





Side Steps** VPLCP0210

The side steps aid entry and exit to the vehicle and improve access to the roof. Design features include bright stainless steel edge trim and a rubber tread mat.

Rubber Floor Mats VPLCS0278 VPLCS0280 – Third row (not shown)

*Can be fitted with Loadspace Rubber Mat (VPLCS0279) and Loadspace Liner Tray (VPLCS0268) **Fitting of side tubes or side steps may affect the off-road capability of vehicle [†]Offered for vehicles equipped with 5+2 seating and reduced section spare wheel. To view the full range of accessories and prices please ask your Retailer for an accessory brochure. Alternatively visit **accessories.landrover.com**

ENGINE

MODEL

COLOUR

OVERVIEW



Loadspace Mat – Rubber VPLCS0279

Waterproof rubber mat helps to protect the rear loadspace carpet from general dirt. Rubber mat extension for protection of the back of the rear seats when folded down also available – Part No: VPLCS0273.

Rubber footwell mats help provide protection from general dirt.





Front Mudflaps VPLCP0203 Mudflaps to reduce spray and help protect paintwork.

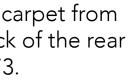
Rear Mudflaps VPLCP0204 VPLCP0205[†]

WHEELS

INTERIOR

ACCESSORIES

> BUILD YOUR OWN



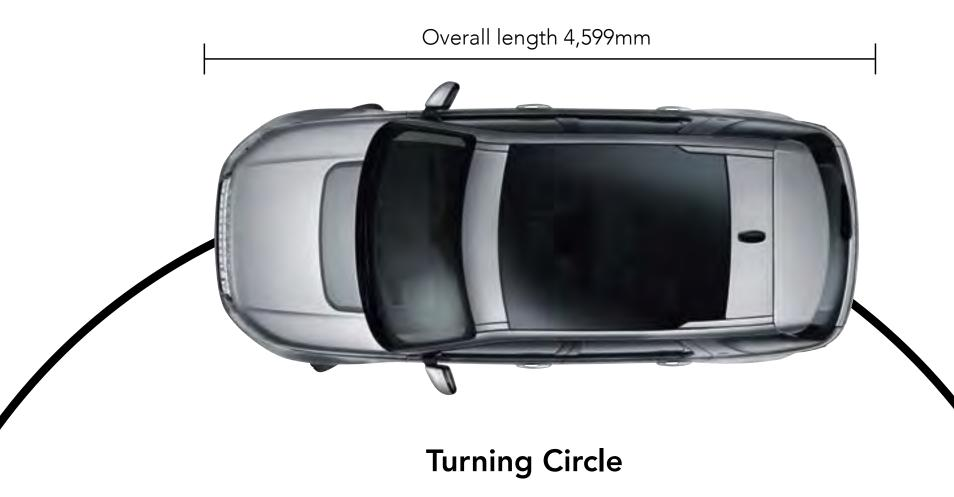




DIMENSIONS AND CAPABILITIES



Wheelbase 2,741mm



Kerb-to-kerb 11.6m Wall-to-wall 11.86m Turns lock-to-lock 2.31

5

Loadspace Capacity

Rear seats upright Height 778mm, Width 1,318mm Maximum loadspace volume 981 litres Loadspace width between arches 1,108mm Maximum length at floor 985mm

Rear seats folded Height 778mm, Width 1,318mm Maximum loadspace volume 1,698.1 litres Loadspace width between arches 1,108mm Maximum length at floor 1,887mm

Headroom

Maximum front headroom with panoramic roof 1,021mm Rear headroom 984mm

Wading depth

Maximum wading depth 600mm

MODEL

COLOUR

OVERVIEW

Width 2,069mm mirrors folded Width 2,173mm mirrors out



Obstacle Clearance Standard ride height 212mm



Front wheel track 1,621mm

Standard Ride Height

With roof antenna 1.724mm



Rear wheel track 1,630mm



Ride Height Standard

Α Approach Angle 25°

В Ramp Angle 21°

С Departure Angle 31°



INTERIOR

ACCESSORIES

> BUILD YOUR OWN

SPECIFICATION



TECHNICAL SPECIFICATION, PERFORMANCE AND KEY DATA

		DIESEL	
		2.0L TD4	
	MANUAL	MANUAL	AUTOMATIC
POWER (HP)	150HP E-CAPABILITY	180HP	180HP
Seating	5	5+2	5+2
ENGINE DATA			
Capacity (cc)	1,999	1,999	1,999
No. of cylinders	4	4	4
Cylinder layout	In-Line	In-Line	In-Line
Valves per cylinder	4	4	4
Bore (mm)	83	83	83
Stroke (mm)	92.35	92.35	92.35
Compression ratio (:1)	15.5	15.5	15.5
Maximum power hp (kW) / rpm	110 / 3,500	132 / 4,000	132 / 4,000
Maximum torque Nm / rpm	380 / 1,750	430 / 1,750	430 / 1,750
BRAKES			
Front type	Single Piston Sliding Caliper	Single Piston Sliding Caliper	Single Piston Sliding Calipe
Front diameter (mm)	325	325	325
Rear type	Single Piston Sliding Caliper	Single Piston Sliding Caliper	Single Piston Sliding Calipe
Rear diameter (mm)	300	300	300
Park brake		Electric Park Brake (EPB) integrated into brake caliper	
WEIGHTS (KG)			
Weight from	1,775	1,874	1,884
Gross vehicle weight	2,505 / 2,640	2,640	2,640
Maximum mass on each axle (front)	1,340	1,310	1,310
Maximum mass on each axle (rear)	1,270	1,430	1,430
TOWING (KG)			
Unbraked trailer	750	750	750
Maximum towing	2,000	2,000	2,200
Maximum coupling point / nose weight	150	100	100
Maximum vehicle and trailer combination / Gross Train Weight	4,505	4,640	4,840
ROOF CARRYING (KG)			
Maximum roof load (including Roof Rails)	75	75	75
PERFORMANCE			
Maximum speed (mph)*	112	117	117
Acceleration (secs) 0-60mph*	11	9.4	8.4
Fuel tank capacity – usable	54	54	54
Diesel Particulate Filter (DPF)			

COLOUR

OVERVIEW

Visit **landrover.co.uk** for more information.

WHEELS

INTERIOR

ACCESSORIES

TECHNICAL DETAILS

>

> BUILD YOUR OWN



LAND ROVER EXPERIENCE

Ever since its inception, Land Rover has been ready for anything. Its legendary capability has seen it tackle the most demanding of terrains, in the most difficult conditions. Its versatile interior has become synonymous with comfort and greater loadspace. And its 'can do' attitude has made it the most welcome of vehicles across the globe.

You can be part of the Land Rover story at one of our Land Rover Experience centres. You can see how each and every one of these iconic vehicles is built. You can take one out onto off-road tracks where your driving skills will be put to the test. Or you can go even further on one of our Adventure Travel holidays to such countries as Tanzania, Iceland or Morocco.

Adventure awaits.

MODEL

OVERVIEW



BEHIND THE SCENES TOURS

Ever wanted to discover how your Land Rover was built? To see the incredible journey upon which each and every one of our vehicles travels before you receive it?

You can experience how it is created using state-of-the-art technologies, the most efficient processes, the finest materials and British Craftsmanship at our facilities around the world. From on-demand ordering of parts, to final trim and quality tests, the entire process will come to life before your eyes. It's a truly impressive display of engineering, craft and precision; one that you can then physically enjoy by taking a vehicle out onto one of our Experience Drives.

For more information, visit landrover.com/behindthescenestours

INTERIOR

ACCESSORIES

> BUILD YOUR OWN

SPECIFICATION





EXPERIENCE DRIVES

Wading through mud. Crossing a Tipping Bridge. Or creeping up a slippery, steep incline. Our Experience centres have an array of obstacles and challenges to tax even the most accomplished of drivers.

Our experts will teach you how to navigate through some of the most demanding terrain. Then, you can take the skills that you have learned and use them when you drive every day. There's a choice of courses from Taster Drives through to Full Day Experiences, available in over 40 Land Rover Experience operations around the globe. Each one provides a unique and hugely memorable adventure that you, your family and friends can all enjoy.

You'll never feel more confident behind the wheel.

To book, go to landrover.com/experiencedrives

MODEL

OVERVIEW

ADVENTURE TRAVEL

Which destination would top your wish list of places to go on an adventure? The wide open, savagely beautiful plains of the Serengeti? Or simply exploring castles and manors around Britain? Well, you can revel in an epic adventure from the comfort and luxury of a Land Rover, assured in the meticulous planning and local insight for which Abercrombie & Kent is renowned. These two great British brands have come together to bring you a world of exploration, adventure and luxury in iconic worldwide destinations. Each trip has a local guide and expert Land Rover instructors to provide support and guidance, ensuring you get the most out of your driving experience. Added to which, you will stay in boutique accommodation. Be part of an extraordinary journey, reimagined.

For more information, visit landrover.com/adventuretravel

INTERIOR


ACCESSORIES

> BUILD YOUR OWN

SPECIFICATION







DRIVING TECHNOLOGY

FINISHING TOUCHES

OVERVIEW

ENGINES

BODY AND CHASSIS

SAFETY

ENVIRONMENTAL

SPECIFICATION

> BUILD YOUR OWN





IMPORTANT NOTICE: Jaguar Land Rover Limited is constantly seeking ways to improve the specification, design and production of its vehicles and alterations take place continually. Whilst every effort is made to produce up to date literature, this brochure should not be regarded as an infallible guide to current specifications, nor does it constitute an offer for the sale of any particular vehicle. Distributors and Retailers are not agents of Jaguar Land Rover Limited by any express or implied undertaking or representation.

All Land Rover Approved Accessories fitted by a Land Rover Retailer within one month or 1,600 kilometres/1,000 miles (which ever occurs first) of the handover of a new registered vehicle will benefit from the same warranty terms and period of cover as the vehicle warranty. Accessories purchased outside of these parameters will be subject to a 12 month unlimited mileage warranty. All Land Rover Approved Accessories are rigorously tested to the same exacting standards as those applied to our vehicles. Performance in extreme hot and cold temperatures, corrosion resistance, impact and airbag deployment highlight some of the exhaustive product testing carried out to ensure accessories are both durable and importantly, continue to comply with current legislation. Some of the accessories featured are not available on all models. Please consult your nearest Land Rover Retailer for more information.

All our accessories are designed to be an integral part of Land Rover vehicles. While many items such as roof carriers are simple to fit, some products require specialist tools and diagnostic equipment to ensure correct integration with the vehicle structure and electrical systems. These products vary from market to market, please consult your Land Rover Retailer who will be pleased to advise you on current specifications and any query you may have.

The colours reproduced here are subject to the limitations of the printing process and may therefore vary slightly from the actual vehicle. The company reserves the right to alter or withdraw any colour finish without notice. Some of these colours may not be obtainable in your country. Please check availability of colours and current specifications with your Land Rover Retailer. Distributors and retailers are not agents of Jaguar Land Rover Limited and have absolutely no authority to bind Jaguar Land Rover Limited to any express or implied undertaking or representation.

Castrol EDGE Professional exclusively recommended by Land Rover.

Jaguar Land Rover Limited Registered Office: Abbey Road, Whitley, Coventry CV3 4LF

United Kingdom.

 \langle

Registered in England and Wales: Number 1672070

landrover.co.uk

© Jaguar Land Rover Limited 2015.

Keep me informed



DRIVING TECHNOLOGY

FINISHING TOUCHES

OVERVIEW

ENGINES

BODY AND CHASSIS

SAFETY

> BUILD YOUR OWN

SPECIFICATION

ENVIRONMENTAL