# **DISCOVERY SPORT**







BY APPOINTMENT TO HM THE QUEEN MANUFACTURERS OF MOTOR VEHICLES JAGUAR LAND ROVER LIMITED COVENTRY



BY APPOINTMENT TO HRH THE DUKE OF EDINBURGH MANUFACTURERS OF MOTOR VEHICLES JAGUAR LAND ROVER LIMITED COVENTRY




BY APPOINTMENT TO HRH THE PRINCE OF WALES MANUFACTURERS OF MOTOR VEHICLES JAGUAR LAND ROVER LIMITED COVENTRY



#### **ABOVE & BEYOND**

Ever since the first Land Rover vehicle was conceived in 1947, we have built vehicles that challenge what is possible. These in turn have challenged their owners to explore new territories and conquer difficult terrains. Our vehicles epitomise the values of the designers and engineers who have created them. Each one instilled with iconic British design cues, delivering capability with composure. Which is how we continue to break new ground, defy conventions and encourage each other to go further. Land Rover truly enables you to make more of your world, to go above and beyond.





DISCOVERY SPORT COMBINES
DESIGN EXCELLENCE, ENGINEERING
INTEGRITY AND EXCEPTIONAL
VERSATILITY TO CREATE A PREMIUM
COMPACT SUV.

Gerry McGovern.

Land Rover Design Director and Chief Creative Officer.



Scan to view the Discovery Sport in action.

Vehicles shown are from the Land Rover global range. Specifications, options and availability will vary between markets and should be verified with your nearest Land Rover Retailer.

Vehicle shown right is HSE Luxury in Scotia Grey.





### CONTENTS

| DESIGN                       |    | ENGINES                        |    |
|------------------------------|----|--------------------------------|----|
| Exterior                     | 6  | 9-speed Automatic Transmission | 4. |
| Interior                     | 9  | Ingenium Diesel Engines        | 4  |
| 5 + 2 Seating                | 11 | E-capability                   | 4  |
| Loadspace Capacity           | 12 | 2,0 Litre Si4 Petrol Engine    | 4  |
| Dynamic Design Pack          | 14 |                                |    |
|                              |    | BODY AND CHASSIS               |    |
| DRIVING TECHNOLOGY           |    | Strength and Stability         | 5  |
| Testing                      | 18 |                                |    |
| Terrain Response             | 20 | SAFETY                         |    |
| All Terrain Progress Control | 23 | 5* Euro NCAP Rating            | 5  |
| Hill Descent Control         | 25 |                                |    |
| Wade Sensing                 | 25 | ENVIRONMENTAL                  |    |
| Adaptive Dynamics            | 27 | Sustainability                 | 5  |
| Torque Vectoring             | 27 |                                |    |
| Active Driveline             | 27 | SPECIFICATIONS                 | _  |
|                              |    | Choose Your Engine             | 5  |
| DRIVER ASSISTANCE            |    | Choose Your Model and Options  | 6  |
| Driving Aids                 | 29 | Choose Your Colour             | 8  |
| Parking Aids                 | 31 | Choose Your Wheels             | 9  |
| Towing Aids                  | 33 | Choose Your Interior           | 9  |
|                              |    | Choose Your Accessories        | 10 |
| CONNECTIVITY.                |    |                                |    |
| ENTERTAINMENT. COMFORT       |    | TECHNICAL DETAILS              | 10 |
| Land Rover InControl         | 34 | . WORLD OF LAND BOVED          | 40 |
| Meridian™ Sound Systems      | 38 | A WORLD OF LAND ROVER          | 10 |
| Comfort For All              | 40 |                                |    |

#### **DESIGN**

### EXTERIOR

This is a modern, relevant and compelling vehicle, with its well-proportioned compact body and purposeful stance. Its distinctive silhouette and beautifully sculpted surfaces all combine to create a vehicle that truly connects on an emotional level.

Discovery Sport is ready for anything. Characteristic design cues complement perfectly balanced proportions. Strong dynamic lines and robust detailing signal Discovery Sport's incredible breadth of capability.

Signature features include a clamshell bonnet and distinctive two-bar grille with hexagonal mesh.

The fast bonnet line with a pronounced step into the rising beltline conveys a dramatic stance, whilst the roof tapers subtly downwards, adding extra dynamism.















### INTERIOR

The desirability of the exterior design continues into the cabin with bold horizontal and vertical lines, complemented by clean surfaces, superb finishes and optional premium leathers that give a luxury feel to the highly versatile interior. Inside and outside seamlessly blend into a vehicle that clearly communicates its Discovery DNA, whilst firmly looking forward.

This spirit of adventure is reflected in Discovery Sport's interior, which has been designed with you at its core. It features high-quality materials and a strong vertical centre console design to reflect the premium exterior.

The cabin is equipped with up to four 12V power points and six USB charging sockets. These can be specified for all three rows of seating, allowing multiple electronic devices to be charged simultaneously.

The optional new 10" Touchscreen is a superb addition to the contemporary, clean interior and becomes a centrepiece of the facia. With a 21:9 wide format and 80 percent more pixels than the standard 8" Touchscreen, the feature is available on SE, HSE and HSE Luxury models.



### 5+2 SEATING

Discovery Sport offers exemplary levels of comfort and outstanding versatility. The second row is extremely spacious and flexible with the seats able to slide back and forth by 160mm for greater loadspace or comfort\*.

The optional third row, with its simple, single-handed 50:50 deployment, has been cleverly incorporated to avoid any compromises to the vehicle's exterior design, whilst maintaining passenger comfort.

By folding down the third row, a flat loadspace is available for whenever you need it. So wherever you're seated, or whatever you want to carry, you can relax.

#### LEGROOM

839mm



#### MORE LEGROOM

999mm



#### LOADSPACE

1.887mm



\*Where 60:40 second row seats with slide and recline is specified. Interior shown left is HSE Luxury in Glacier/Lunar.







## LOADSPACE CAPACITY

Deceptively roomy. Cleverly configured. Discovery Sport has been designed and engineered to meet any challenge.

The vehicle has the option of flexible seating which, when stored flat, gives a load floor that is as long as Range Rover and a maximum loadspace of 1.698 litres.

Even whilst carrying five passengers, the loadspace is still an impressive 981 litres. Discovery Sport can handle bulkier loads with consummate ease when the second and third rows are folded flat. Such flexibility helps make carrying family, friends and all their gear that much easier.

**5 + 2 SEATS** 194 LITRES **5 SEATS** 981 LITRES









4 SEATS 1.124 LITRES

4 SEATS 1.268 LITRES

3 SEATS 1.411 LITRES


2 SEATS 1.698 LITRES

## DYNAMIC DESIGN PACK

#### EXTERIOR

The Discovery Sport Dynamic Design Pack delivers a more assertive stance whilst retaining the instantly recognisable design cues of the Discovery Sport. Yet, when it comes to capability and versatility, nothing has been lost.

However, in terms of dynamism and appeal, much has been gained. The vehicle's bold new front and rear design with new contoured side mouldings form a dramatic presence. This has been augmented with a new Black Mesh design for the front grille and side vent. Distinctive Chrome exhaust finishers together with a Red SPORT badge further enhance the appearance.









#### INTERIOR

Carefully selected sporting touches enhance the interior of the Dynamic Design Pack. A choice of three colourways help to create a vehicle with exemplary levels of finish, available in grained leather on SE Dynamic and Windsor leather on HSE and HSE Luxury Dynamic. The interior is further enhanced with a perforated leather sport steering wheel, contrast micropiping on the seats and headrests and unique textured finish to the door inserts and facia mid-section.

The mood is augmented with Dark Grey Brushed Aluminium centre stack side rails, which are also available in striking Carmine Red Brushed Aluminium. The HSE and HSE Luxury Dynamic interiors are also complemented with aluminium sport pedals.

#### **DRIVING TECHNOLOGY**

### TESTING

Before any vehicle can carry the Land Rover badge, it must complete a series of rigorous tests to establish the very highest levels of luxury, performance and capability.



#### SUSPENSION

You're unlikely to push any Land Rover harder than we have. To guarantee an unrivalled breadth of dynamic capability, both on and off-road, the vehicles have been exposed to ten years of the most extreme driving pressures in a fraction of the time using our state-of-the-art test rig.



#### WIND SPEED

In our climate chambers we can recreate some of the most challenging wind conditions Discovery Sport will face. Not just 180km/h crosswinds, but high ambient temperatures and low airflow situations. Only by pushing all systems to their limits do we develop true reliability.



#### HOT AND COLD CLIMATE

In real world environments and our climate chambers, we freeze vehicles to -40°C and bake them to 50°C. Key functions and systems are then scrutinised to our exacting standards. So even in the most remote locations, comfort and peace of mind are never far away.



#### OFF-ROAD

From the icy proving grounds of Arjeplog, Sweden, to Dubai's unforgiving desert sands, we ensure our legendary all-terrain performance is innate in every vehicle. Prototypes are developed across approximately 8.500km of the most demanding off-road routes.



#### SEMI-ANECHOIC CHAMBER

In the 'neutral sound' of our semi-anechoic chamber we precisely expose the cabin to a range of frequencies and vibrations, making certain that Discovery Sport sounds refined at every speed and across every surface.



#### MONSOON

Using our monsoon simulator, we drench our vehicles with some 85.000 litres of specially dyed water, while tilting it by as much as 45°, checking for even the slightest leak with UV lights. Ensuring each vehicle can enter and exit a body of water without a single droplet entering the cabin.



### TERRAIN RESPONSE

Land Rover has always been synonymous with capability and the Discovery Sport lives up to even the most demanding expectations. Confident and responsive, the drive is further enhanced by a generous wheel articulation and innovative off-road technologies such as Terrain Response.

This feature is standard on all TD4 and Si4 engines and adapts to the responses of the vehicle's engine, transmission, differentials and chassis systems to maximise driveability, comfort and traction.

There are four standard Terrain Response settings: General Driving, Grass/Gravel/Snow, Mud & Ruts and Sand. So, the vehicle feels sure-footed no matter what the terrain or weather conditions.

An optional fifth setting, Adaptive Dynamics is available. This mode tunes the suspension to deliver even tighter body control with flatter handling and sharper responses.
















Vehicle shown right is HSE Luxury in Scotia Grey.







# ALL TERRAIN PROGRESS CONTROL

All Terrain Progress Control (ATPC) is a state-of-the-art new system that enables drivers to set and maintain a steady speed in challenging conditions. The system is standard on SE, HSE and HSE Luxury with the Si4 engine, and is an optional extra on the TD4 180PS engine and Pure models with the Si4 engine.

Operating like a cruise control system, it functions at very low speeds between 1,8kph and 30kph, helping the driver to maintain full concentration on steering and finding a path through obstacles.

In addition, the system enables the vehicle to pull away smoothly and easily, even on tricky low-friction surfaces like ice, snow or wet grass.

Developed by Land Rover's industry-leading all-terrain specialists, it works seamlessly alongside the standard Terrain Response, 4 Wheel Drive (4WD) traction and braking systems.

Once ATPC is activated, the standard steering wheel +/- cruise control buttons are used to set the speed. Brake and accelerator pedals can still override the chosen settings.







# HILL DESCENT CONTROL

Land Rover's patented Hill Descent Control (HDC) is a standard feature on all 4 Wheel Drive (4WD) vehicles. It assists the driver with controlled descents of difficult slopes by maintaining a constant speed and applying braking separately to each wheel.


Hill Start Assist ensures the vehicle doesn't roll backwards as it pulls away on an incline.

The vehicle also utilises Gradient Release Control (GRC) which is designed to prevent the vehicle accelerating too quickly on a steep incline when the driver releases the brake.

## WADE SENSING

With a wading depth of up to 600mm, whether crossing streams, fords or flooded areas, the optional Wade Sensing feature can prove invaluable.

Unique to Land Rover, sensors located in the door mirrors give the driver pictorial real-time information about the water's depth in relation to the vehicle, as well as maximum wading capability via the Touchscreen.







# ADAPTIVE DYNAMICS

Optional Adaptive Dynamics with advanced MagneRide<sup>TM</sup> monitors vehicle movements at least 1.000 times per second, reacting to driver or road inputs instantaneously to give greater control and minimise body lean, providing a balanced, flat ride. Available on all TD4 180PS and Si4 engines, the system will even sense off-road conditions and optimise the advanced MagneRide<sup>TM</sup> damper settings accordingly, delivering the perfect balance of agile handling and a supple, controlled ride.

- 1 UNADJUSTED LATERAL BODY LEAN
- 2 CORRECTED LATERAL BODY LEAN

## TORQUE VECTORING

When cornering, the vehicle's agility and stability are enhanced by the Torque Vectoring by Braking system. This feature comes as standard on all 4 Wheel Drive (4WD) vehicles. Monitoring the vehicle, the system constantly balances the distribution of torque between all the wheels to improve grip and steering whether on or off-road.

- (A) UNDERSTEER DETECTED
- B FULL TORQUE TO OUTER WHEELS
- C BRAKING FORCE TO INNER WHEELS
- (D) LINE CORRECTED

### ACTIVE DRIVELINE

Optional on TD4 180PS and Si4 engines, Active Driveline\* delivers benefits in both on and off-road situations. In many on-road driving conditions, the system is able to disconnect drive to the rear of the vehicle, providing maximum 2 Wheel Drive (2WD) fuel economy. A sophisticated control strategy continuously monitors key vehicle and environmental parameters.

If the requirements for 4WD are met, the system seamlessly and imperceptibly reconnects drive to the rear of the vehicle within 300 milliseconds. When off-road driving, torque to each rear wheel can be varied according to the available grip. A dedicated display on the Touchscreen relays detailed information, so you always feel in control.

3 2 WHEEL DRIVE (2WD)

4 WHEEL DRIVE (4WD) ACTIVATED

<sup>\*</sup>Please contact your nearest Land Rover Retailer for feature availability.

MagneRide™ is a registered trademark of BWI Company Limited S.A.

Vehicle shown left and above is HSE Luxury Dynamic Design Pack in Firenze Red. Please contact your nearest Land Rover Retailer for availability.

Vehicle shown above right is HSE Luxury in Scotia Grey.

#### DRIVER ASSISTANCE

# DRIVING AIDS





#### COMMAND DRIVING POSITION

The Command Driving Position in Discovery Sport ensures a greater view of the road ahead so all terrains can be tackled with confidence.

#### HEAD-UP DISPLAY

Head-up Display is a technology option, available as part of the Head-up Display Pack, that presents key vehicle data such as vehicle speed, gear position and navigation directions\* on the windscreen, without the need for the driver to take their eyes off the road.

This innovative laser system is more robust against issues such as 'washout' - the effect that the glare from sunlight has on inferior LED-based systems. The feature can be turned on and off dependent upon driver preference.

#### TRAFFIC SIGN RECOGNITION


Traffic Sign Recognition keeps you fully informed by displaying particular traffic signs in the instrument cluster where they can easily be seen, and as part of Head-up Display when fitted. The system detects speed limit signs (including variable overhead speed signs) and traffic signs with extra information, such as reduced speeds for wet roads. Available as standard on HSE Luxury and as an option on Pure, SE and HSF models.



<sup>\*</sup>Requires InControl Touch or InControl Touch Pro Navigation. Vehicle shown left is HSE Luxury in Scotia Grey.

### DRIVING AIDS

Discovery Sport has a wealth of driving aids on hand to give you and your passengers an even more sure-footed drive. Featuring the most innovative thinking, engineering and technologies, these features will help you manage most traffic, motorway, road and even night-time driving situations with ease.



# LANE KEEP ASSIST AND DRIVER CONDITION MONITOR

Lane Keep Assist detects when your vehicle is unintentionally drifting out of your lane, and gently steers you back. Driver Condition Monitor detects if you're starting to feel drowsy and gives you an early warning when you need to take a break.



ADAPTIVE CRUISE CONTROL WITH QUEUE ASSIST

When you're cruising on the motorway or travelling in slow-moving traffic, this system will keep your vehicle a safe distance from the one in front should it slow or stop. When the vehicle speeds up again, so does Discovery Sport.



AUTONOMOUS EMERGENCY BRAKING

If a potential collision is detected, this system displays a forward collision warning, giving you time to take action. If a collision is still anticipated and you have taken no action, this system will apply the brakes to help reduce the severity of the possible impact.




BLIND SPOT MONITOR WITH REVERSE TRAFFIC DETECTION

Blind Spot Monitor alerts you to vehicles in, or quickly approaching, your blind spot through a small warning light in the corresponding door mirror. Reverse Traffic Detection warns you of hazards approaching from either side of your vehicle, through both audible and visual warnings so you know what's behind you even when the view is obstructed.

### PARKING AIDS

Parking your vehicle in a busy town or city has never been a particularly simple and straightforward manoeuvre, which is why Discovery Sport features aids to help you reverse and park with the greatest of confidence, even when you're negotiating the tightest of spaces.



PARK ASSIST - PARALLEL PARK, PARKING EXIT AND PERPENDICULAR PARK

Our Park Assist system makes parallel and perpendicular parking easier than ever by steering your vehicle into a suitable space. You just have to select the appropriate gear and control the vehicle's speed with the brake and accelerator pedals. Park Assist will also steer you out of a space, taking all of the stress out of parking. Graphics and notifications guide you through the manoeuvres.




SURROUND CAMERA SYSTEM

Giving a 360° exterior view via the Touchscreen, this helps with various manoeuvres from parking by a kerb, to getting in and out of tight spaces and junctions.



REAR VIEW CAMERA

To make parking in tight spots simpler, static lines to represent the vehicles, outer perimeter and predicted path are superimposed on the rearward image displayed on your Touchscreen.









### TOWING AIDS

With a towing capacity of up to 2.500kg, and by incorporating tailored technologies, Discovery Sport can handle the most demanding of tasks.

#### ELECTRICALLY DEPLOYABLE TOW BAR

The optional electrically deployable tow bar is stowed discreetly behind the bumper, providing a clean and attractive finish. Approved for up to 2.500kg trailer load.

#### DETACHABLE TOW BAR

Convenient and easy to use, the optional detachable tow bar maintains the vehicle's exterior design when removed or when stowed.

#### REAR VIEW CAMERA

Providing improved visibility when reversing, the Rear View Camera is a valuable parking aid and offers help when hitching a trailer. Available as standard on HSE and HSE Luxury and as an option on Pure and SE models.

Tow Hitch Assist makes coupling a trailer to the vehicle much easier by helping you visualise the hitching process; it displays the predicted path of the vehicle towards the tow bar on the Touchscreen. Standard with Rear View Camera.

#### TRAILER STABILITY ASSIST


Trailer Stability Assist monitors the vehicle to detect movements in the trailer and then uses selective braking to help correct potentially hazardous situations.

#### SURROUND CAMERA SYSTEM

As part of the Surround Camera System, the Tow Assist feature helps with reversing by predicting the trailer's direction. You can even input your trailer's width for precise guidelines displayed on the Touchscreen.

#### CONNECTIVITY. ENTERTAINMENT. COMFORT

# LAND ROVER INCONTROL



InControl is our suite of advanced technologies that links both you and your Discovery Sport to the wider world. Choose from two InControl infotainment systems: InControl Touch or new InControl Touch Pro which can be further enhanced by adding their respective connectivity packages; InControl Connect and InControl Connect Pro.

### INCONTROL TOUCH



#### INCONTROL TOUCH

The InControl Touch multimedia system is Discovery Sport's hub for connectivity, control and entertainment. The key features are:



- 8" Touchscreen
- InControl Protect consists of SOS Emergency Call, Land Rover Optimised Assistance and Remote Essentials smartphone app
- Land Rover Sound System with 6 speakers.

#### OPTIONAL

- Land Rover Enhanced Sound System 190W with 10 speakers
- Meridian™ Sound System 380W with 10 speakers plus subwoofer
- InControl Touch Navigation including Voice Recognition
- Digital Audio Broadcast (DAB) Radio.



#### INCONTROL CONNECT

InControl Connect is a bundle of technologies and applications that takes your vehicle's connectivity to the next level including:

- InControl Apps features a range of Land Rover approved apps that can be connected to Discovery Sport from your smartphone, to enhance aspects of your in-car experience
- Remote Premium is a multi-function app that allows you to monitor and interact with your vehicle remotely through your smartphone, making life easier and more connected
- Wi-Fi Hotspot.



#### INCONTROL SECURE

 Provides stolen vehicle tracking by detecting any unauthorised movement of your vehicle.

### INCONTROL TOUCH PRO



#### INCONTROL TOUCH PRO

InControl Touch Pro's next-generation hardware and software advances Discovery Sport's connectivity and entertainment to the very best level. Some key aspects of InControl Touch Pro are:



- 10" Touchscreen
- InControl Protect
- Meridian™ Surround Sound System 825W with 16 speakers plus subwoofer
- Voice Recognition
- InControl Touch Pro Navigation.

#### OPTIONAL

- Digital Audio Broadcast (DAB) Radio
- 10" Dual View Touchscreen
- Television
- Rear Seat Entertainment.



#### INCONTROL CONNECT PRO

When you select InControl Touch Pro, you have the option of adding InControl Connect Pro's services, technologies and applications to give you the very highest level in connectivity and convenience. Features include:

- InControl Apps
- Remote Premium
- InControl Pro Services include Wi-Fi Hotspot, Route Planner App, Share ETA, Live Services, Commute Mode, Arrival Mode and Arrival Mode Parking.



#### INCONTROL SECURE

## 10 WAYS TO GET YOUR LIFE INCONTROL

Find a parking space, stream your favourite music and even track a stolen vehicle. Find out how InControl will make your life easier.



#### PLANNING ROUTES

Before setting off, use the Route Planner App or online portal to search, save locations or set your destination. The app uses the Cloud to send your destination automatically to your vehicle's navigation screen.



#### STAYING CONNECTED

Before you get into your vehicle, set your ideal cabin temperature with the Remote Premium app on smartphones and now the Apple Watch. On the road, the in-car Wi-Fi Hotspot provides a stable Internet connection and lets you connect up to eight devices.







#### STAYING FOCUSED

Our all-new InControl Touch Pro Voice Recognition system understands normal spoken instructions. So you can concentrate on the road ahead without any distractions.

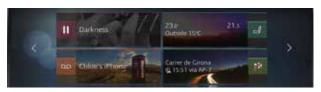




#### FINDING PARKING

When you near your destination, InControl Touch Pro Navigation will suggest nearby parking from a database including space availability. With just one click, the car park is added and your route is updated. Arrival Mode Parking shows a 360° street level image to help you identify your destination.

InControl features, options and their availability remain market dependent – check with your Retailer for local market availability and full terms. Certain features require a Micro SIM with a suitable data contract which will require further subscription after the initial term advised by your Retailer. Apple Watch is a registered trademark of Apple Inc., registered in the US and other countries. InControl apps will need to be downloaded from the Apple/Android Store, please contact your nearest Land Rover Retailer for further information.







# Route 495 0926 pm 6 km 14 min







#### MOVING FASTER

InControl Touch Pro brings you more processing power, thanks to a quad core processor plus an integrated Ethernet network.

Customisable homescreens let you arrange the screen, as you like, with up to four personalised homescreens and over 60 shortcuts.

#### INTELLIGENT ROUTING

Commute Mode allows the system to learn your commutes and automatically advises you of the expected journey time based on live and historical traffic movements without having to input a destination. The system learns the routes you take for a given destination and then advises which of those is the quickest.

#### SHARING PROGRESS

Share your estimated time of arrival so your selected contact(s) will know exactly when you will arrive, as calculated by the navigation guidance system. If you're running late, Share ETA can then send automatic updates via text or email, without any further action from you.











#### DOOR-TO-DOOR

Once you've parked, the Route Planner App will guide you to your destination – a true door-to-door experience which includes public transport options. The Remote Premium app also lets you check your vehicle to make sure you've locked and secured all doors and windows.

# YOUR VEHICLE CAN BE TRACKED IF STOLEN

With InControl Secure, if your vehicle is broken into, a silent alarm is triggered alerting the relevant authorities. Your vehicle can then be tracked until it is recovered.

#### HELP IS ALWAYS AT HAND

With InControl Protect the emergency services will be automatically notified if you're in an accident, or you can call them manually via an in-car button. You can also summon a Land Rover Optimised Assistance operator should you need technical assistance.





# MERIDIAN™ SOUND SYSTEMS

Land Rover has partnered with Meridian, a world leader in high-performance audio technologies and digital sound processing, to develop advanced audio systems for Discovery Sport.

Dynamic Volume Control technology has been integrated on both systems, to ensure that any unwanted noise detected in the cabin will be smoothly and automatically balanced out.

The 380W Meridian Sound System is optional on SE and standard on HSE and HSE Luxury as part of the InControl Touch suite of features. This sound system includes 10 speakers and a dual channel subwoofer, delivering exceptional definition, crystal clear highs and full, deep bass through the careful arrangement of speakers.

Discovery Sport also offers an optional upgrade from the 380W system to the InControl Touch Pro Meridian Digital Surround Sound System, which produces 825W through 16 speakers and a dual channel subwoofer.

This system also includes Meridian Trifield technology. This technology delivers the very best in world-class audio reproduction, bringing you closer to the original performance regardless of your position in the vehicle; everyone will feel and hear pure musical enjoyment.

Meridian is a registered trademark of Meridian Audio Ltd. Trifield and the "three fields" device is a trademark of Trifield Productions Ltd. Interior shown left is HSE Luxury in Glacier/Lunar. Vehicle shown right is HSE Luxury in Kaikoura Stone.



# COMFORT FOR ALL

#### SEATING

Heated front seats are available as an option on all models and, for added comfort, vehicles can also be specified with optional heated second row seats.

For the ultimate comfort whatever the temperature, heated and cooled front seats are available on SE, HSE and HSE Luxury. This option provides ventilation through perforations in the grained leather and Windsor leather seats, dependent on model specification. The driver and passenger preferences can be independently controlled via the Touchscreen.

#### TIMED CLIMATE

Optional Timed Climate has an added Park Heat facility. This pre-heats the engine, channelling residual heat into the cabin, so the vehicle is warm and comfortable by the time the driver leaves the house.

Likewise, in hot weather you can cool down the cabin temperature. It can be activated remotely for extra ease and convenience, or pre-programmed through the Touchscreen to ensure it's ready for your regular morning departure time.

# CONFIGURABLE AMBIENT INTERIOR LIGHTING

New levels of ambient refinement and personalisation have been reached with the option of Configurable Ambient Interior Lighting on SE and HSE, featuring as standard on HSE Luxury.

This feature allows you to vary the colour and shade, changing the ambience of the cabin to suit your mood. There are five colours in total, ranging from Ice White through to Moon Light and Racing Red.


#### PANORAMIC ROOF

The optional full glass fixed panoramic roof enhances the sense of space in the vehicle's interior and floods it with natural light as well as providing uninterrupted views of the surrounding environment.

Importantly, the toughened glass has a dark tint to maintain a comfortable temperature inside the cabin and protect occupants and the interior from the sun's rays. A full-sized, powered interior blind is also provided for those who may prefer a more private experience.









# COMFORT FOR ALL

#### REAR SEAT ENTERTAINMENT

The optional Rear Seat Entertainment\* features two 8" screens built into the front headrests, two pairs of WhiteFire® digital headphones, one USB port in the second row and a dedicated remote control. Available on HSE and HSE Luxury models, you can feel truly at home with your choice of film, television, music or games console.

#### TELEVISION

Digital television\*\* channels can be watched on the rear screens and new 10" high-resolution Touchscreen on SE, HSE and HSE Luxury models.

#### DUAL VIEW TOUCHSCREEN

The optional Dual View\* system allows the driver and passenger to view completely independent display content on the 10" Touchscreen. For example, the driver can use the Satellite Navigation system, while the front seat passenger is able to watch a DVD or TV, where fitted. One set of WhiteFire® digital wireless headphones is included.

#### POWERED GESTURE TAILGATE

Powered gesture tailgate allows you to operate the tailgate (both to open and close) from outside the vehicle without needing to physically touch the vehicle or the smart key.

Provided that the smart key is detected, the tailgate may be operated by a kicking gesture underneath the rear of the vehicle.

Two sensors mounted on either side of the tailgate allow kerbside operation, rather than needing to be immediately behind the vehicle. And as the system is compatible with towing solutions, you can still open and close the tailgate with the least amount of fuss. Powered gesture tailgate is available as standard on HSE Luxury and as an option on SE and HSE.

Additionally, a button located inside the tailgate or on the smart key allows the tailgate to be closed automatically with powered tailgate.

#### USB CHARGING POINTS

Want to charge a games console, tablet or smartphone whilst you're on the move? Discovery Sport has the option of six charging USB ports throughout all rows, to make charging your devices effortlessly simple.





<sup>\*</sup>Please contact your nearest Land Rover Retailer for feature availability \*\*Whilst Land Rover continues to work closely with its partners to develop TV standards worldwide, we cannot guarantee the TV feature in all countries at all times.

WhiteFire® is a registered trademark of Unwired Technology LLC and any use of such marks by Land Rover is under licence. Vehicle shown top right is HSE Luxury in Kaikoura Stone. Interior shown left and bottom right is HSE Luxury in Glacier/Lunar.




#### **ENGINES**


# 9-SPEED AUTOMATIC TRANSMISSION

The lightweight, compact 9-speed Automatic Transmission provides optimum fuel economy and CO<sub>2</sub> emissions, as well as greater control in low-grip conditions or when towing through the specially designed, ultra-low first gear.

The transmission is specifically designed for transverse applications, and is one of the most efficient and technically advanced ever used in a production vehicle. Two patented dog clutches replace the bulkier conventional set-up, allowing small ratio steps to give better response during acceleration, plus improved shift quality, drive and refinement.

The higher top gear not only reduces fuel consumption but the lower engine revs improve comfort and reduce noise when cruising at a sustained speed. The 9-speed Automatic Transmission is extremely robust and perfectly complements Land Rover's rugged all-terrain ability whilst delivering exceptionally high levels of refinement and efficiency.





# INGENIUM DIESEL ENGINES

Ingenium is Jaguar Land Rover's new breed of engine and has been designed for effortless performance, refinement and efficiency.

Available in two power outputs, 150PS and 180PS, there is also the option of 2 or 4 Wheel Drive and a choice of 6-speed Manual or 9-speed Automatic Transmissions. With advanced technology and all-aluminium construction, these engines deliver impressive fuel consumption and  $CO_2$  emissions.

Typically 20kg lighter than equivalent previous generation engines, Ingenium is intrinsically more efficient. And intelligent too – computer controlled adaptive engine cooling only engages as required.

The latest generation variable geometry turbocharger maximises peak power for low-speed torque and responsiveness that is uniform, progressive and avoids lag. Internal friction – the enemy of performance and efficiency – is 17 percent lower in the Ingenium range than previous generation engines.

Not only are the new Ingenium engines substantially lighter, more fuel-efficient and more refined than predecessors, they are also more affordable and convenient to own thanks to servicing intervals extended from 16.000 to 21.000 miles/two years on 4 Wheel Drive (4WD) models.





CO2

|                                   | ACCELERATION 0-100KPH<br>(SECONDS) | TOP SPEED<br>(KPH) | CO₂ EMISSIONS<br>(G/KM)<br>5 / 5 + 2 SEATS |
|-----------------------------------|------------------------------------|--------------------|--|
| 2,0L TD4 Diesel 150PS (Manual)    | 11,7                               | 180                | 134 / 139                                  |
| 2,0L TD4 Diesel 150PS (Automatic) | 10,3                               | 180                | 139 / 139                                  |
| 2,0L TD4 Diesel 180PS (Manual)    | 9,9                                | 188                | 134 / 139                                  |
| 2,0L TD4 Diesel 180PS (Automatic) | 8,9                                | 188                | 139 / 139                                  |



# E-CAPABILITY

Land Rover's commitment to sustainability is manifest in its current range of vehicles, utilising a wide range of innovative and efficient technologies including intelligent Stop/Start and Brake Energy Regeneration. Discovery Sport's latest engine range is just the latest testament of innovation to provide further efficiency whilst not compromising on capability. A Blue SPORT badge on the rear of the vehicle denotes the most efficient engines of the range.





CO<sub>2</sub>

| 5 SEAT ONLY                    | ACCELERATION 0-100KPH<br>(SECONDS) | TOP SPEED<br>(KPH) | CO <sub>2</sub> EMISSIONS<br>(G/KM) |
|--------------------------------|------------------------------------|--------------------|-------------------------------------|
| 2,0L eD4 Diesel 150PS (Manual) | 10,6                               | 180                | 123                                 |
| 2,0L TD4 Diesel 150PS (Manual) | 11,7                               | 180                | 129                                 |



# 2,0 LITRE Si4 PETROL ENGINE

The Si4 petrol engine is a lightweight all-aluminium 2,0 litre engine with the latest direct-injection technology. Advanced turbocharging and independent variable valve timing helps lower fuel consumption and  $CO_2$  emissions compared with traditional larger capacity engines delivering equivalent performances.

The engine delivers a rich, powerful engine sound during strong acceleration and features a unique exhaust manifold for quicker warm-up and lower emissions, a low friction design and a state-of-the-art electronic management system.

This includes smart regenerative charging, which prioritises the charging of the battery when the vehicle is decelerating to capture wasted kinetic energy and reduce fuel consumption. This is further enhanced by advanced Stop/Start technology and a cutting-edge electronic management system which provides precision control over the combustion process.

|                                   |                                    | $(\widehat{\cdot})$ | CO <sub>2</sub>                                      |
|-----------------------------------|------------------------------------|---------------------|--|
|                                   | ACCELERATION 0-100KPH<br>(SECONDS) | TOP SPEED<br>(KPH)  | CO <sub>2</sub> EMISSIONS<br>(G/KM)<br>5 / 5+2 SEATS |
| 2,0L Si4 Petrol 240PS (Automatic) | 8,2                                | 200                 | 191 / 197  |



#### **BODY AND CHASSIS**

# STRENGTH AND STABILITY

#### BODY

Discovery Sport features an extremely strong, lightweight body structure which has been developed using advanced, weight-saving materials to deliver outstanding stiffness and refinement together with exemplary characteristics in collision situations.

The structure is based on a steel monocoque foundation which is derived from Land Rover's compact SUV platform.

Lightweight technologies are used extensively in the body design including:

- Optimised steel body construction
- Aluminium bonnet, roof and tailgate panels
- Lightweight aluminium suspension components
- Magnesium cross car beam and front end carrier.

# CHASSIS AND VEHICLE DYNAMICS

Discovery Sport has a chassis which has been specially developed by Land Rover engineers to deliver agile and refined on-road dynamics along with the brand's legendary all-terrain capability. Lightweight aluminium chassis components are used extensively to improve suspension performance by increasing stiffness and reducing unsprung weight, while also reducing total vehicle weight.

The chassis features a number of innovations, such as Electric Power Assisted Steering (EPAS), which help the vehicle achieve its unique dynamic character and improved efficiency.

#### FRONT SUSPENSION

Aluminium components are used within the front suspension. The front suspension struts have advanced hydraulic rebound stops which help to manage the noise and loads caused by severe impacts such as speed humps, to maintain composure in urban and off-road environments.

#### COMPACT REAR SUSPENSION DESIGN


Discovery Sport has a fully independent suspension system with an advanced new multi-link rear suspension design. This delivers enhanced dynamics and refinement together with a compact layout to provide increased interior space.

The system has been specifically developed to enhance Discovery Sport's unrivalled breadth of capability, offering responsive and agile handling together with supreme ride quality and refinement. Excellent wheel travel and articulation helps the vehicle achieve class-leading off-road performance.

The compact aluminium multi-link layout also creates a much more spacious rear compartment, with enhanced shoulder and elbow room, the option of 5 + 2 seating and increased luggage space.

Mounted on an optimised steel subframe, the system is light and stiff for optimum steering response, chassis performance and refinement.





#### SAFETY

# 5\* EURO NCAP RATING

As with every Land Rover, safety was a key priority in the development of Discovery Sport, resulting in a first-in-class pedestrian airbag, Autonomous Emergency Braking, and a state-of-the-art bodyshell featuring both ultra-high-strength steel and lightweight aluminium. Discovery Sport has been awarded the maximum five star safety rating from Euro NCAP\*. In all variants, including 5 + 2 seat models, all seating positions are assessed to ensure a high standard of occupant protection. Discovery Sport also has a comprehensive occupant safety package including driver and passenger airbags, driver knee airbag, and side curtain and thorax airbags.

#### PEDESTRIAN PROTECTION SYSTEM

Discovery Sport features a state-of-the-art Pedestrian Airbag System. Designed and tested to the most rigorous standards including advanced virtual and real-world situations, it protects pedestrians from impact with the base of the windscreen by using an airbag mounted within a cover found at the trailing edge of the bonnet panel.

#### PASSENGER SEAT BELT CHECK SYSTEM





#### PRESSURE SENSORS

The system uses advanced pressure-tube sensors, located in the bumper, to detect impact.




#### ENHANCED PROTECTION

The shape of the deployed airbag offers enhanced protection to a pedestrian in the event of an impact.



#### DRIVER VISIBILITY

The airbag deployment has been designed to ensure that the effect on the driver's vision is minimised.



#### SAFETY SYSTEMS

- 1 PRESSURE SENSOR
- 2 PEDESTRIAN AIRBAG

- 3 DRIVER AIRBAG
- 4 PASSENGER AIRBAG
- 5 DRIVER KNEE AIRBAG

- 6 SIDE CURTAIN AIRBAG
- 7 SIDE THORAX AIRBAG
- AIRBAG DEACTIVATION SWITCH FOR FRONT PASSENGER
- 9 SEAT BELT REMINDER
- 10 SEAT BELT PRETENSIONERS
- 11 ISOFIX POINTS

#### **ENVIRONMENTAL**

# SUSTAINABILITY

Sustainability is at the heart of everything we do and consequently all powertrains on Discovery Sport have been optimised to enhance sustainability by minimising fuel consumption and CO<sub>2</sub> emissions.

Both petrol and diesel engines feature the latest high-pressure direct injection technology and state-of-the-art low-friction designs which have been carefully developed to minimise frictional losses. While both 6-speed Manual and 9-speed Automatic Transmissions are specified with the latest low viscosity transmission fluid to maximise efficiency.

An advanced intelligent Stop/Start system is standard on both manual and automatic models which automatically shuts down the engine in just 300 milliseconds when the vehicle comes to rest. This improves fuel economy and CO<sub>2</sub> emissions by between five and seven percent.

A smart regenerative charging electrical system has also been introduced which has an intelligent power management system to prioritise charging when the vehicle is decelerating, capturing the wasted kinetic energy and reducing the fuel demand of the electrical system.

With up to 13,8kg of recycled plastic on Discovery Sport's diesel engines and 16kg on the Si4 petrol engine, as well as up to 22,3kg of renewable and natural materials in each vehicle, we are taking big steps in reducing our environmental footprint.









#### ECO MODE

This standard feature when activated prioritises the most efficient vehicle settings including automatic transmission\*, Active Driveline\*\* and comfort features like heating and air conditioning in order to minimise fuel consumption and CO<sub>2</sub> emissions.

The ECO Data feature provides drivers with information and feedback via the Touchscreen to help them adopt more economical driving habits.

#### OPTIMISED AFRODYNAMICS

With its more streamlined profile, Discovery Sport is one of the most aerodynamic Land Rover vehicles. A unique 18" alloy wheel is available for optimised aerodynamics.

#### LIGHTWEIGHT MATERIALS

To optimise vehicle performance and efficiency, Discovery Sport has been developed using lightweight materials and technologies. The vehicle has been designed with key weight-saving technologies including an optimised steel body construction, aluminium bonnet, roof and tailgate panels, lightweight aluminium suspension components and a magnesium cross car beam and front end carrier.

The 4 Wheel Drive (4WD) components have also been optimised for weight. The interior has also been designed with efficiency in mind, with optimised seat structures which use laser-welded high tensile steel.

#### E-CAPABILITY

Land Rover has begun producing specific derivatives that deliver the lowest possible CO<sub>2</sub> emissions. These are called E-capability and are denoted by a Blue SPORT badge on the rear of the vehicle.

With our E-capability solution, CO<sub>2</sub> can be as low as 123g/km when you choose a 2 Wheel Drive (2WD) or 129g/km on a 4WD manual TD4 150PS diesel engine, ensuring your vehicle is as efficient as possible.

#### LIFE CYCLE ASSESSMENT

In order to minimise the vehicle's overall ecological impact, Discovery Sport is designed with a life cycle approach, aiming to minimise the environmental impact by considering the entire life cycle of the vehicle: from development and manufacturing, through customer use, to end-of-life recycling and re-use. Each element of the life cycle was analysed with a view to consuming fewer natural resources, using more sustainable materials and minimising the generation of waste.

<sup>\*</sup>Where fitted \*\*Please contact your nearest Land Rover Retailer for feature availability.

# DISCOVERY SPORT OFFERS YOU GREAT OPTIONS AND FLEXIBILITY TO PERSONALISE YOUR VEHICLE.

The following pages take you through a logical series of steps to make your vehicle suit your lifestyle. There are several choices: from selecting your engine and model to exterior and interior colours, wheels, finishes and those detailed touches to enable you to personalise your vehicle.

If you'd like to bring your options to life, go to our online configurator at landrover.com

58-59

60-85

1

2

#### STEP 1 CHOOSE YOUR ENGINE

You can select from a range of powerful petrol or diesel engines.

#### STEP 2 CHOOSE YOUR MODEL AND OPTIONS

Compare the standard and optional features on each model.

86-89

90-91

92-99

100-105

3

4

5

6

#### STEP 3 CHOOSE YOUR COLOUR

There's a wide range on offer to enable you to express yourself.

#### STEP 4 CHOOSE YOUR WHEELS

There's a range of styles, each one designed to complement the bold exterior.

#### STEP 5 CHOOSE YOUR INTERIOR

Carefully selected colours complemented by a range of finishes. You can personalise your own interior space.

# STEP 6 CHOOSE YOUR ACCESSORIES

This range of stylish and practical accessories can be tailored to suit any lifestyle.

106-107

#### TECHNICAL DETAILS

Technical information and data for dimensions, performance and specifications.



#### DRIVELINE, ENGINE PERFORMANCE AND FUEL ECONOMY

The superbly engineered range of petrol and diesel engines on offer are paired with a state-of-the-art 9-speed Automatic Transmission or a 6-speed Manual Transmission. With our E-capability solution, CO<sub>2</sub> can be as low as 123g/km when you choose a 2 Wheel Drive (2WD) manual or 129g/km on a 4 Wheel Drive (4WD) manual TD4 150PS diesel engine, ensuring your vehicle is as efficient as possible.

|                                       |               |                        |                        | DIE                     | SEL                     |                        |                        | PETROL                    |
|---------------------------------------|---------------|------------------------|------------------------|-------------------------|-------------------------|------------------------|------------------------|---------------------------|
|                                       |               | 2,0L eD4               |                        |                         | 2,0L TD4                |                        |                        | 2,0L Si4                  |
|                                       |               | MANUAL                 | MANUAL                 | MANUAL                  | MANUAL                  | AUTOMATIC              | AUTOMATIC              | AUTOMATIC                 |
| POWER (PS)                            |               | 150PS E-CAPABILITY     | 150PS E-CAPABILITY     | 150PS                   | 180PS                   | 150PS                  | 180PS                  | 240PS                     |
| Driveline                             |               | 2 Wheel Drive<br>(2WD) | 4 Wheel Drive<br>(4WD) | 4 Wheel Drive<br>(4WD)  | 4 Wheel Drive<br>(4WD)  | 4 Wheel Drive<br>(4WD) | 4 Wheel Drive<br>(4WD) | 4 Wheel Drive<br>(4WD)    |
| Power (kW / PS)                       |               | 110 / 150              | 110 / 150              | 110 / 150               | 132 / 180               | 110 / 150              | 132 / 180              | 176.5 / 240               |
| Maximum torque (rpm)                  |               | 1.750                  | 1.750                  | 1.750                   | 1.750                   | 1.750                  | 1.750                  | 1.750                     |
| Capacity (cc)                         |               | 1.999                  | 1.999                  | 1.999                   | 1.999                   | 1.999                  | 1.999                  | 1.999                     |
| No. of cylinders                      |               | 4                      | 4                      | 4                       | 4                       | 4                      | 4                      | 4                         |
| Valves per cylinder                   |               | 4                      | 4                      | 4                       | 4                       | 4                      | 4                      | 4                         |
| Cylinder layout                       |               | In-Line                | In-Line                | In-Line                 | In-Line                 | In-Line                | In-Line                | In-Line                   |
| FUEL ECONOMY                          |               |                        |                        |                         |                         |                        |                        |                           |
| Seating                               |               | 5                      | 5                      | 5 / 5 + 2               | 5/5+2                   | 5 / 5 + 2              | 5/5+2                  | 5/5+2                     |
| Urban                                 | l/100km (mpg) | 5,5 (51,4)             | 5,6 (50,4)             | 6,1 (46,3) / 6,4 (44,1) | 6,1 (46,3) / 6,4 (44,1) | 6,3 (44,8)             | 6,3 (44,8)             | 10,7 (26,4) / 10,8 (26,2) |
| Extra Urban                           | l/100km (mpg) | 4,2 (67,3)             | 4,5 (62,8)             | 4,6 (61,4) / 4,6 (61,4) | 4,6 (61,4) / 4,6 (61,4) | 4,7 (60,1)             | 4,7 (60,1)             | 6,8 (41,5) / 6,8 (41,5)   |
| Combined                              | l/100km (mpg) | 4,7 (60,1)             | 4,9 (57,7)             | 5,1 (55,4) / 5,3 (53,3) | 5,1 (55,4) / 5,3 (53,3) | 5,3 (53,3)             | 5,3 (53,3)             | 8,2 (34,5) / 8,3 (34,0)   |
| CO <sub>2</sub> Urban emissions       | g/km          | 142                    | 146                    | 160 / 167               | 160 / 167               | 165 / 165              | 165 /165               | 252 / 257                 |
| CO <sub>2</sub> Extra Urban emissions | g/km          | 110                    | 118                    | 120 / 121               | 120 / 121               | 125 / 125              | 125 / 125              | 160 / 162                 |
| CO <sub>2</sub> Combined emissions    | g/km          | 123                    | 129                    | 134 / 139               | 134 / 139               | 139 / 139              | 139 /139               | 191 / 197                 |

#### MODELS BY ENGINE

|                                   | PURE | SE | HSE | HSE LUXURY |
|-----------------------------------|------|----|-----|------------|
| 2,0L eD4 Diesel 150PS (Manual)    | •    | •  | •   | •          |
| 2,0L TD4 Diesel 150PS (Manual)    | •    | •  | •   | •          |
| 2,0L TD4 Diesel 150PS (Automatic) | •    | •  | •   | •          |
| 2,0L TD4 Diesel 180PS (Manual)    | •    | •  | •   | •          |
| 2,0L TD4 Diesel 180PS (Automatic) | •    | •  | •   | •          |
| 2,0L Si4 Petrol 240PS (Automatic) | •    | •  | •   | •          |

2

#### EACH MODEL HAS A CHOICE OF ENGINES AND UNIQUE FEATURES

This guide will help you to select your ideal Discovery Sport. On the following pages you'll see the key standard features for each model.

#### **DISCOVERY SPORT PURE**









- Brunel grille with Narvik Black surround
- Brunel fender vents
- Body-coloured door handles
- Narvik Black mirror caps
- Brunel Discovery script (bonnet and tailgate)
- Anthracite tow eye covers
- Narvik Black tailgate finisher
- Halogen headlights

- 17" 5 spoke 'Style 522' alloy wheels\*
- Cloth Seats
- 6-way manual front seats
- Autonomous Emergency Braking (AEB)
- Lane Departure Warning
- Heated door mirrors
- Land Rover Sound System with 6 speakers.

#### DISCOVERY SPORT SE









#### Contents of Pure, plus:

- Leather steering wheel
- Rear Parking Aid
- Automatic headlights with rain sensing wipers
- Cruise Control and Speed Limiter
- Two-zone Climate Control
- Ambient Interior Lighting
- InControl Touch Navigation.

#### Replaces Pure content:

- Dark Atlas grille with Narvik Black surround
- Dark Atlas fender vents
- Body-coloured mirror caps
- Dark Techno Silver tow eye covers
- 18" 5 split-spoke 'Style 511' alloy wheels\*
- Power fold, heated door mirrors with approach lights
- Land Rover Enhanced Sound System 190W with 10 speakers.

#### **DISCOVERY SPORT HSE**









#### Contents of SE, plus:

- Front fog lights
- Auto High Beam Assist (AHBA)
- Front Parking Aid
- Rear View Camera
- Climate Control with high level vents to second row.

#### Replaces SE content:

- Atlas grille with Narvik Black surround
- Atlas fender vents
- White Silver tow eye covers
- Xenon headlights with LED signature
- 19" 5 split-spoke 'Style 521' alloy wheels\*
- Grained leather seats
- 8-way electric front seats
- Meridian<sup>™</sup> Sound System 380W with 10 speakers plus subwoofer (InControl Touch).

#### DISCOVERY SPORT HSE LUXURY









#### Contents of HSE, plus:

- Park Assist
- Traffic Sign Recognition
- Lane Keep Assist and Driver Condition Monitor
- Blind Spot Monitor and Reverse Traffic Detection
- Powered gesture tailgate
- Keyless Entry
- Configurable Ambient Interior Lighting
- Illuminated aluminium front treadplates with Discovery script.

#### Replaces HSE content:

- Noble Plated upper and lower door handles
- Atlas Discovery script (bonnet and tailgate)
- Atlas tailgate finisher
- Atlas fog light surrounds
- 19" 9 spoke 'Style 902' with Diamond Turned finish alloy wheels\*
- Windsor leather seats
- 10-way electric front seats with memory
- Power fold, heated door mirrors with memory and approach lights.



#### PERSONALISING THE EXTERIOR

#### DYNAMIC DESIGN PACK

Bold. Arresting. Discovery Sport has been designed without compromise. Exterior enhancements include a new front and rear design with new contoured side mouldings which form a dramatic presence. This has been augmented with a new Black Mesh design for the front grille and side vent. Distinctive Chrome exhaust finishers together with a Red SPORT badge further enhance the appearance.

Carefully selected interior touches add to the impact of your chosen colourway; so too does the use of such materials as grained leather on SE Dynamic or Windsor leather on HSE and HSE Luxury Dynamic.

Premium details include contrast micropiping on the seats and headrests, a perforated leather sport steering wheel and unique textured finish to the door inserts and facia mid-section. Dark Grey Brushed Aluminium centre stack side rails complete the look, and are also available in Carmine Red Brushed Aluminium for a more striking appearance. The interior is further enhanced on HSE and HSE Luxury Dynamic with aluminium sport pedals.



Narvik Black fog light surround



20" 5 split-spoke 'Style 511' with Gloss Black finish



Chrome exhaust finishers



Carmine Red Brushed Aluminium centre stack side rails

# PERSONALISING THE EXTERIOR - ACCENT PACKS

In addition to the standard finishes on Discovery Sport, you can tailor the exterior to suit your personal taste. The limited edition Discovery Sport Black features existing Black Design Pack exterior accents, with the addition of a unique Dynamic style grille, a Black SPORT badge and privacy glass. You can choose from three exterior paint colours to complement the overall look. For further information on Pack availability, please contact your nearest Land Rover Retailer.

The Black Design Pack gives the overall design of the vehicle a more assertive appearance, with exterior elements changed to Narvik Black and a choice of distinctive Gloss Black alloy wheels.

The Graphite Design Pack allows you to change individual elements of the vehicle to Dark Atlas, augmented with a Grey contrast roof and a choice of striking Gloss Dark Grey alloy wheels.

#### DISCOVERY SPORT BLACK









- Black Design Pack
- Dynamic style grille and fender vents
- Black pedestrian airbag cover
- Anthracite tow eye covers
- Privacy glass
- Black SPORT badge
- Black contrast roof
- Ebony interior headliner
- Dark Grey Brushed Aluminium centre stack side rails
- Choice of three exterior colours; Silicon Silver, Carpathian Grey and Yulong White.

#### **BLACK DESIGN PACK**









- Narvik Black grille and surround
- Narvik Black fender vents
- Narvik Black mirror caps
- Black Discovery script (bonnet and tailgate)
- Choice of 18", 19" and 20" Gloss Black alloy wheels.

#### **GRAPHITE DESIGN PACK**









- Dark Atlas grille
- Dark Atlas fender vents
- Narvik Black mirror caps
- Dark Atlas Discovery script (bonnet and tailgate)
- Grey contrast roof
   Choice of 18", 19" and 20" Gloss Dark Grey alloy wheels.

# STANDARD FEATURES

#### Engine Transmission, Suspension and Driving Dynamics

| • |   |   |                                       |
|---|---|---|---------------------------------------|
|   | • | • | •                                     |
| • | • | • | •                                     |
| • | • | • | •                                     |
| • | • | • | •                                     |
| • | • | • | •                                     |
| • | • | • | •                                     |
| • | • | • | •                                     |
| • | • | • | •                                     |
| • | • | • | •                                     |
| • | • | • | •                                     |
| • | • | • | •                                     |
|   |   |   | · · · · · · · · · · · · · · · · · · · |

#### **Exterior Features and Finishers**

|                               | PURE | SE | HSE | HSE LUXURY |
|-------------------------------|------|----|-----|------------|
| GLASS AND EXTERIOR MIRRORS    |      |    |     |            |
| Heated rear window            | •    | •  | •   | •          |
| TOWING                        |      |    |     |            |
| Trailer Stability Control     | •    | •  | •   | •          |
| Trailer Stability Assist      | •    |    |     | •          |
| Front and rear recovery hooks | •    |    | •   | •          |

#### Wheel Features

|  | PURE | SE | HSE | HSE LUXURY |
|--|------|----|-----|------------|
| Tyre Repair System                     | •    | •  | •   | •          |
| Locking wheel nuts                     | •    | •  |     | •          |
| Tyre Pressure Monitoring System (TPMS) | •    |    | •   | •          |

# STANDARD FEATURES

#### Seating, Interior Features and Finishers

|   | PURE | SE | HSE | HSE LUXURY |
|---|------|----|-----|------------|
| HEADLINING                                |      |    |     |            |
| Cirrus headlining (1)                     | •    | •  | •   | •          |
| INTERIOR FEATURES                         |      |    |     |            |
| Front centre stowage with twin cupholders | •    |    | •   | •          |
| Overhead grab handles                     | •    | •  | •   | •          |

#### Safety and Security

|  | PURE | SE | HSE | HSE LUXURY |
|--|------|----|-----|------------|
| Autonomous Emergency Braking (AEB)   | •    | •  | •   | •          |
| Pedestrian Protection System   | •    | •  | •   | •          |
| Airbags (driver and knee airbags, front passenger airbags, curtain airbags and side airbags) | •    | •  | •   | •          |
| Perimetric Alarm with remote panic alarm   | •    | •  | •   | •          |
| Audible seat belt warning  | •    |    | •   | •          |
| Hazard lights under heavy braking  | •    |    | •   | •          |
| Power operated child locks   | •    | •  | •   | •          |
| ISOFIX child seat anchor points  | •    | •  | •   | •          |
| Auto-locking and Collision Unlocking System  | •    |    | •   | •          |

<sup>■</sup> Standard

<sup>(1)</sup> Headlining dependent upon colourway selected.

#### Driver Assistance, Convenience and Loadspace Features

|                   | PURE | SE | HSE | HSE LUXURY |
|-------------------|------|----|-----|------------|
| Push Button Start | •    | •  | •   | •          |

#### Information, Communication and Entertainment

|                                       | PURE | SE | HSE | HSE LUXURY |
|---------------------------------------|------|----|-----|------------|
| Bluetooth® connectivity               | •    | •  | •   |            |
| InControl Protect for warranty period | •    | •  | •   | •          |

The Bluetooth® word mark and logo are owned by the Bluetooth SIG, Inc. and any use of such marks by Land Rover is under licence.

#### OPTIONAL FEATURES

#### **Engine Transmission, Suspension and Driving Dynamics**

|  | OPTION CODE | 2,0L ED4 | 2,0L TD4 (150) | 2,0L TD4 (180) | 2,0L SI4 | DESCRIPTION              |
|--|-------------|----------|----------------|----------------|----------|--------------------------|
| -speed Manual Transmission                 |             | •        | •              | •              | _        |                          |
| P-speed Automatic Transmission (1)         | 078BY       | _        |                |                | •        | Please refer to page 45. |
| Wheel Drive (2WD)                          |             | •        | _              | _              | _        |                          |
| Wheel Drive (4WD) with Efficient Driveline |             | _        | •              | •              | •        |                          |
| daptive Dynamics                           | 027CY       | _        | _              |                |          | Please refer to page 27. |
| ctive Driveline (2)                        | 027JC       | _        | _              |                |          | Please refer to page 27. |
| l Terrain Progress Control (ATPC) (3)      | 095CB       | -        | -              |                |          | Please refer to page 23. |
| rrain Response                             |             | _        | •              | •              | •        | Please refer to page 20. |
| ill Descent Control (HDC)                  |             | _        | •              | •              | •        | Please refer to page 25. |
| esel Particulate Filter (DPF)              |             | •        | •              | •              | _        |                          |
| esel Misfuelling Protection Device         |             | •        | •              | •              | _        |                          |

#### **Exterior Features and Finishers**

|   | OPTION CODE | PURE  | SE | HSE | HSE LUXURY | DESCRIPTION              |
|---|-------------|-------|----|-----|------------|--------------------------|
| ROOF AND EXTERIOR DESIGN                            |             |       |    |     |            |                          |
| Black contrast roof                                 | 080AN       | _     |    |     |            |                          |
| Grey contrast roof                                  | 080EE       | □ (4) |    |     |            |                          |
| Fixed panoramic roof                                | 041CX       |       |    |     |            | Please refer to page 40. |
| Brunel grille with Narvik Black grille surround     |             | •     | -  | _   | -          |                          |
| Brunel fender vents                                 |             | •     | -  | _   | _          |                          |
| Dark Atlas grille with Narvik Black grille surround |             | _     | •  | _   | _          |                          |

<sup>■</sup> Standard □ Optional – Not Available.

<sup>(1)</sup> Not available with E-capability Pack (2) Please contact your nearest Land Rover Retailer for feature availability (3) Standard on SE, HSE and HSE Luxury with Si4 engine (4) Only available with Graphite Design Pack.

#### **Exterior Features and Finishers (continued)**

|   | OPTION CODE | PURE | SE | HSE | HSE LUXURY | DESCRIPTION  |
|---|-------------|------|----|-----|------------|--|
| ROOF AND EXTERIOR DESIGN  |             |      |    |     |            |  |
| Dark Atlas fender vents   |             | _    | •  | -   | _          |  |
| Atlas grille with Narvik Black grille surround                  |             | _    | _  | •   | •          |  |
| Atlas fender vents  |             | _    | _  | •   | •          |  |
| Body-coloured door handles                                      |             | •    | •  | •   | _          |  |
| Noble Plated upper and lower door handles                       |             | -    | -  | -   |            |  |
| Narvik Black mirror caps  |             | •    | -  | _   | _          |  |
| Body-coloured mirror caps                                       |             | _    | •  | •   | •          |  |
| Narvik Black tailgate finisher                                  |             | •    | •  | •   | _          |  |
| Atlas tailgate finisher   |             | -    | -  | -   | •          |  |
| Brunel Discovery script (bonnet and tailgate)                   |             | •    | •  | •   | _          |  |
| Atlas Discovery script (bonnet and tailgate)                    |             | _    | -  | -   | •          |  |
| Anthracite tow eye covers                                       |             | •    | -  | -   | _          |  |
| Dark Techno Silver tow eye covers                               |             | -    | •  | -   | _          |  |
| White Silver tow eye covers                                     |             | -    | -  | •   | •          |  |
| GLASS AND EXTERIOR MIRRORS                                      |             |      |    |     |            |  |
| Heated front windscreen   | 040AK       |      |    |     |            |  |
| Infrared reflective windscreen                                  | 047AP       |      | П  |     |            | This is a fine metallic coating made up of several layers of titanium and silver to create an infrared reflective coating, keeping the vehicle cooler in hot conditions. |
| Privacy glass   | 047AB       | 0    | 0  |     |            | Provides increased privacy for rear passengers by restricting vision into the cabin.   |
| Heated door mirrors   | ·           | •    | -  | -   | -          |  |
| Power fold, heated door mirrors with approach lights            | 030NB       |      | •  | •   | -          |  |
| Power fold, heated door mirrors with memory and approach lights | 030NM       | _    |    |     | •          |  |

<sup>■</sup> Standard □ Optional − Not Available.

# OPTIONAL FEATURES

#### **Exterior Features and Finishers (continued)**

|  | OPTION CODE | PURE | SE | HSE | HSE LUXURY | DESCRIPTION  |
|--|-------------|------|----|-----|------------|--|
| LIGHTING                                     |             |      |    |     |            |  |
| Halogen headlights                           |             | •    | •  | _   | -          |  |
| Xenon headlights with LED signature          | 064CW       |      |    | •   | •          | Includes rear LED lights and headlight power wash.   |
| Adaptive Xenon headlights with LED signature | 064DI       | _    |    |     |            | Includes rear LED lights and headlight power wash.   |
| Automatic headlights and rain sensing wipers | 064HI       | 0    | •  | •   | •          | The headlights self-activate at low light levels and rain sensing wipers turn on as rain begins to fall.               |
| Auto High Beam Assist (AHBA)                 | 030NT       | 0    | 0  | •   | •          | Automatic High Beam Assist headlights automatically dip when traffic is detected, reverting when vehicles have passed. |
| Front fog lights                             | 064AP       |      |    | •   | •          |  |

<sup>■</sup> Standard □ Optional − Not Available.

#### Seating, Interior Features and Finishers

|  | OPTION CODE | PURE  | SE | HSE | HSE LUXURY | DESCRIPTION  |
|--|-------------|-------|----|-----|------------|--|
| ATING  |             |       |    |     |            |  |
| Cloth seats  |             | •     | •  | -   | _          |  |
| Partial leather seats                                | 033JC       | □ (1) |    | -   | -          |  |
| Grained leather seats                                | 033JE       | -     |    | •   | -          |  |
| Windsor leather seats                                |             | -     | -  | -   | •          |  |
| 6-way manual front seats                             |             | •     | •  | -   | _          |  |
| 8-way electric front seats                           | 033TY       | _     |    | •   | -          |  |
| 10-way electric front seats with memory              | 033TZ       | -     | 0  |     | •          |  |
| Centre console with sliding armrest                  | 045AS       | -     | 0  | •   | •          |  |
| Heated front seats                                   | 033BV       |       | 0  |     |            | Please refer to page 40.                                     |
| Heated and cooled front seats                        | 033KO       | -     |    |     |            | Please refer to page 40.                                     |
| Heated front and rear seats                          | 033EQ       |       |    |     | 0          | Heats the outboard second row seats Please refer to page 40. |
| Heated and cooled front seats with heated rear seats | 033GQ       | -     |    |     |            | Heats the outboard second row seats Please refer to page 40. |

<sup>■</sup> Standard □ Optional − Not Available.

<sup>(1)</sup> Only available as part of Pure Upgrade Pack.

# OPTIONAL FEATURES

#### Seating, Interior Features and Finishers (continued)

|   | OPTION CODE | PURE | SE | HSE | HSE LUXURY | DESCRIPTION                  |
|---|-------------|------|----|-----|------------|------------------------------|
| SEATING                                       |             |      |    |     |            |                              |
| 60:40 fixed second row seats                  |             | •    | _  | _   | _          | Please refer to page 92.     |
| 60:40 second row seats with slide and recline | 033CW       |      | •  | •   | •          | Please refer to page 92.     |
| Second row centre headrest                    | 033DB       |      | •  | •   | •          |                              |
| Rear armrest with twin cupholders             | 033LM       |      | •  | •   | •          |                              |
| 5 + 2 seating (1)                             | 033BI       | 0    | 0  |     |            | Please refer to page 93.     |
| TEERING WHEEL                                 |             |      |    |     |            |                              |
| Polyurethane (PU) steering wheel              |             | •    | _  | _   | _          |                              |
| Leather steering wheel                        | 032BV       |      | •  | •   | •          |                              |
| Heated leather steering wheel                 | 032DV       | 0    | 0  |     |            |                              |
| NTERIOR FINISHERS                             |             |      |    |     |            |                              |
| Ebony paint                                   |             | •    | -  | -   | -          | Please refer to pages 94-95. |
| Satin Brushed Aluminium (2)                   | 063BC       |      | •  | •   | •          | Please refer to pages 94-95. |
| Glacier Brushed Aluminium (3)                 |             | _    | •  | -   | •          | Please refer to pages 94-95. |
| Carmine Red Brushed Aluminium                 | 063BL       | -    | 0  |     |            | Please refer to pages 94-95. |
| HEADLINING                                    |             |      |    |     |            |                              |
| Ivory headlining (4)                          |             | _    | -  |     |            | Please refer to pages 94-95. |
| Ebony headlining                              | 032BU       |      |    |     |            | Please refer to pages 94-95. |

<sup>■</sup> Standard □ Optional – Not Available.

<sup>(1)</sup> Not available with eD4 engine (2) Not available with Glacier/Lunar interior (3) Available with Glacier/Lunar interior only (4) Available with Almond/Ivory and Tan/Ebony interiors only.

#### Seating, Interior Features and Finishers (continued)

|   | OPTION CODE | PURE | SE | HSE | HSE LUXURY | DESCRIPTION  |
|---|-------------|------|----|-----|------------|--|
| NTERIOR FEATURES  |             | -    |    |     |            |  |
| Air Conditioning  |             | •    | _  | _   | _          |  |
| Two-zone Climate Control  | 022AX       |      | •  | •   | •          |  |
| Cabin Air Quality Sensor  | 067BN       | -    |    |     |            | Advanced air filtration and air quality sensing system to facilitate automatic recirculation when outside air quality is poor or pollen counts are high.   |
| Climate Control with high level vents to second row                         | 030FB       |      |    | •   | •          |  |
| Climate Control with high level vents to third row with single USB port (5) | 022EB       |      |    |     |            |  |
| Advanced Alarm System   | 076EL       |      |    |     |            | The Advanced Alarm System offers enhanced theft-<br>protection, using ultrasonic sensors to detect any<br>intrusion into the cabin area when the vehicle is locked.<br>When the alarm is activated, the vehicle emits an acousti-<br>warning and the hazard warning lights are automatically<br>switched on. |
| Twin-blade sunvisor with illuminated vanity mirrors                         | 115AP       |      | •  | •   | •          |  |
| Manual dipping interior rear view mirror                                    |             | •    | -  | -   | -          |  |
| Auto-dimming interior rear view mirror                                      | 031CG       |      |    | •   |            |  |
| Ambient Interior Lighting   | 064FB       |      |    | •   | -          |  |
| Configurable Ambient Interior Lighting                                      | 064FM       | -    |    |     | •          | Please refer to page 40.   |
| Smoker's Pack (6)   | 094AA       |      |    |     |            | Includes front row single ashtray and single cigar lighter.  |
| Second row Smoker's Pack  | 094AD       |      |    |     |            | Includes second row ashtray and cigar lighter.   |
| First and second row Smoker's Pack (6)                                      | 094AE       |      |    |     |            | Includes front and second row ashtray and cigar lighter.   |
| Illuminated aluminium front treadplates with Discovery script               | 048BD       | -    |    |     | •          |  |
| Carpet mats   | 079AJ       |      |    |     | -          |  |
| Front and rear premium carpet mats  | <u> </u>    | _    | _  |     |            |  |

<sup>■</sup> Standard □ Optional − Not Available.

<sup>(5)</sup> Not available with eD4 engine and E-capability Pack (6) Not available with Single USB port in first row with charging located in centre console.

# OPTIONAL FEATURES

#### Driver Assistance, Convenience and Loadspace Features

|   | OPTION CODE | PURE | SE | HSE | HSE LUXURY | DESCRIPTION  |
|---|-------------|------|----|-----|------------|--|
| DRIVER ASSISTANCE                                 |             |      |    |     |            |  |
| Cruise Control and Speed Limiter                  | 065AB       |      | •  | •   | •          | An enhancement to Cruise Control – Active Speed Limiter (ASL) – prevents you from going over the limit you have set  |
| Adaptive Cruise Control with Queue Assist (1) (2) | 065AG       |      |    |     |            | Please refer to page 30.   |
| Lane Departure Warning                            |             | •    | •  | •   | -          | A forward-facing camera monitors the lane markings on both sides of the vehicle and gives the driver a discrete warning should the driver drift out of the lane, allowing the driver to take the appropriate action. |
| Lane Keep Assist and Driver Condition Monitor     | 086BD       | 0    |    |     | •          | Please refer to page 30.   |
| Traffic Sign Recognition                          | 086DB       | 0    |    |     | •          | Please refer to page 29.   |
| Blind Spot Monitor with Reverse Traffic Detection | 086GF       |      |    |     | •          | Please refer to page 30.   |
| Rear Parking Aid                                  | 086EH       |      | •  | •   | •          |  |
| Front Parking Aid                                 | 086EG       | 0    |    | •   | •          |  |
| Rear View Camera                                  | 086FA       |      |    | •   | •          | Please refer to page 31.   |
| Surround Camera System                            | 086GC       |      |    |     |            | Please refer to page 31.   |
| Park Assist                                       | 086HA       |      |    |     | •          | Please refer to page 31.   |
| Wade Sensing                                      | 075EC       |      |    |     |            | Please refer to page 25.   |

<sup>■</sup> Standard □ Optional − Not Available.

<sup>(1)</sup> Only available with automatic diesel engines (2) Please contact your nearest Land Rover Retailer for feature availability.

#### Driver Assistance, Convenience and Loadspace Features (continued)

| OPTION CODE | PURE  | SE    | HSE   | HSE LUXURY                                  | DESCRIPTION  |
|-------------|---|-------|---|---|--|
|             | -   |       |   |   |  |
| 043BH       |   |       |   |   | Please refer to page 40.   |
| 066AC       | -   | 0     | 0   | •   | The driver is able to access and lock/alarm the vehicle without the need to take the remote smart key out of a bag or pocket.  |
| 025FG       | -   |       | 0   |   | This universal transmitter can be programmed to operate up to three home or office wireless controlled systems, such as garage doors, automatic gates, or security lighting. |
|             |   |       |   |   |  |
| 063AH       |   | •     | •   | •   |  |
| 070BA       | _   |       |   | •   | Please refer to page 43.   |
| 135AH       |   |       |   |   | The rails can be used in conjunction with the accessory load retention system. Please refer to page 102.   |
| 028BL       |   |       |   |   | Please refer to page 33.   |
| 028EJ       |   |       |   |   | Please refer to page 33.   |
|             | 043BH<br>066AC<br>025FG<br>063AH<br>070BA<br>135AH<br>028BL | 043BH | 043BH □ □ □ 066AC - □ 025FG - □ 063AH □ ■ 070BA - □ 135AH □ □ 028BL □ □ | 043BH □ □ □ □ □ □ □ □ □ □ □ □ □ □ □ □ □ □ □ | 043BH  |

<sup>■</sup> Standard □ Optional − Not Available.

# OPTIONAL FEATURES

#### Information, Communication and Entertainment

|  | OPTION CODE | PURE | SE | HSE | HSE LUXURY | DESCRIPTION                  |
|--|-------------|------|----|-----|------------|------------------------------|
| Land Rover Sound System with 6 speakers  |             | •    | -  | -   | _          |                              |
| Land Rover Enhanced Sound System 190W with 10 speakers   | 025MF       |      | •  | -   | -          |                              |
| Meridian™ Sound System 380W with 10 speakers plus subwoofer (InControl Touch)                      | 025KM       | -    | 0  | •   | •          | Please refer to page 38.     |
| Meridian™ Digital Surround Sound System 825W with 16 speakers plus subwoofer (InControl Touch Pro) | 025LN       | -    |    |     |            | Please refer to pages 38-39. |
| Digital Audio Broadcast (DAB) Radio  | 025JB       |      |    |     |            |                              |
| Television (1)   | 129AA       | _    |    |     |            | Please refer to page 43.     |
| Rear Seat Entertainment (2)  | 129AH       | _    | _  |     |            | Please refer to page 43.     |
| Dual View Touchscreen (2)  | 087AS       | _    |    |     |            | Please refer to page 43.     |
| InControl Touch Navigation   | 087AT       |      | •  | •   | •          | Please refer to pages 34-37. |
| InControl Touch Pro Navigation   | 087AU       | _    |    |     |            | Please refer to pages 34-37. |

<sup>■</sup> Standard □ Optional – Not Available.

<sup>(1)</sup> Whilst Land Rover continues to work closely with its partners to develop TV standards worldwide, we cannot guarantee the TV feature in all countries at all times (2) Please contact your nearest Land Rover Retailer for feature availability.

#### Information, Communication and Entertainment (continued)

|  | OPTION CODE | PURE | SE | HSE | HSE LUXURY | DESCRIPTION                  |
|--|-------------|------|----|-----|------------|------------------------------|
| Single USB port in first row with charging located in IP shelf             | 015AB       |      | _  | -   | -          |                              |
| Single USB port in first row with charging located in centre console (3)   | 015BB       |      | •  | •   | •          |                              |
| Two USB ports in first row with charging (centre console and IP shelf) (3) | 015BA       |      |    |     |            |                              |
| Two USB ports in second row with charging                                  | 054AH       |      |    | •   | •          |                              |
| Two USB ports in third row with charging (4)                               | 054AI       |      |    | -   | -          |                              |
| Two USB ports in second row and third row with charging (4)                | 054AJ       |      |    |     | 0          |                              |
| InControl Apps (5)   | 025PA       |      |    |     |            | Please refer to pages 34-37. |
| Remote Premium (5)   | 011DA       |      |    |     |            | Please refer to pages 34-37. |
| Wi-Fi Hotspot (5)  | 025RB       |      |    |     | 0          | Please refer to pages 34-37. |
| InControl Pro Services (5)   | 025RC       | -    |    |     | 0          | Please refer to pages 34-37. |

(3) Not available with Smoker's Pack and First and second row Smoker's Pack (4) Not available with eD4 engine and E-capability Pack (5) Only available with InControl Connect (Pro) Packs.

<sup>■</sup> Standard □ Optional − Not Available.

# OPTIONAL FEATURES

# **Option Packs**

|  | OPTION CODE | PURE | SE | HSE | HSE LUXURY |
|--|-------------|------|----|-----|------------|
| PURE UPGRADE PACK  | 021BO       |      |    |     |            |
| Partial leather seats  |             |      | _  | _   | _          |
| Leather steering wheel   |             |      | _  | _   | _          |
| Cruise Control and Speed Limiter                                       |             |      | _  | _   | _          |
| Satin Brushed Aluminium centre stack side rails                        |             |      | _  | -   | _          |
| Carpet mats  |             |      | _  | _   | -          |
| VISION ASSIST PACK   | 041CB       |      |    |     |            |
| Front fog lights   |             |      |    | -   | _          |
| Xenon headlights with LED signature                                    |             |      |    | -   | _          |
| Adaptive Xenon headlights with LED signature                           |             | _    | _  |     |            |
| Surround Camera System   |             | -    | _  |     |            |
| COLD CLIMATE PACK  | 072AC       |      |    |     |            |
| Heated front seats   |             |      | _  | -   | _          |
| Heated front and rear seats  |             | -    |    |     |            |
| Heated steering wheel  |             | -    |    |     |            |
| Heated front windscreen  |             |      |    |     |            |
| CONVENIENCE PACK   | 074GQ       |      |    |     |            |
| Powered gesture tailgate   |             | -    |    |     | _          |
| Keyless Entry  |             | _    |    |     | -          |
| HomeLink®  |             | -    |    |     |            |
| ROW 3 PACK (1)   | 074OC       |      |    |     |            |
| 60:40 second row seats with slide and recline                          |             |      | _  | _   | _          |
| 5 + 2 seating  |             |      |    |     |            |
| Climate Control with high level vents to third row and single USB port |             |      |    |     |            |
| Configurable Ambient Interior Lighting                                 |             | -    |    |     | _          |
| Rear seat centre armrest with two cupholders                           |             |      | _  | -   | _          |
| Rear centre headrest   |             |      | _  | _   | _          |

<sup>□</sup> Optional – Not Available.

<sup>(1)</sup> Not available with eD4 engine and E-capability Pack.

|  | OPTION CODE | PURE | SE | HSE | HSE LUXURY |
|--|-------------|------|----|-----|------------|
| DRIVER ASSIST PACK   | 017AQ       |      |    |     |            |
| Rear Parking Aid   |             |      | -  | -   | -          |
| Front Parking Aid  |             |      | -  | -   | -          |
| Rear View Camera   |             |      | -  | -   | -          |
| DRIVER ASSIST – TECH PACK  | 017FY       |      |    |     |            |
| Park Assist  |             |      |    |     | -          |
| Surround Camera System   |             |      |    |     |            |
| Blind Spot Monitor and Reverse Traffic Detection   |             |      |    |     | _          |
| Wade Sensing   |             |      |    |     |            |
| E-CAPABILITY PACK (2)  | 074RA       |      |    |     |            |
| E-capability   |             |      |    |     |            |
| Blue SPORT badge   |             |      |    |     |            |
| 18" 5 spoke 'Style 518'  |             |      |    | 0   |            |
| ENTERTAINMENT PACK   | 016AC       |      |    |     |            |
| Meridian™ Digital Surround Sound System (825W) with 16 speakers plus subwoofer (InControl Touch Pro) |             | -    |    |     |            |
| Television   |             | -    |    |     |            |
| InControl Touch Pro Navigation   |             | _    |    |     |            |
| ENTERTAINMENT PACK INCLUDING REAR SEAT ENTERTAINMENT (3)   | 016AJ       |      |    |     |            |
| Meridian™ Digital Surround Sound System (825W) with 16 speakers plus subwoofer (InControl Touch Pro) |             | _    | _  |     |            |
| Television   |             | -    | -  |     |            |
| Dual View Touchscreen  |             | -    | -  |     |            |
| InControl Touch Pro Navigation   |             | -    | -  |     |            |
| Rear Seat Entertainment  |             | _    | _  |     |            |

<sup>□</sup> Optional – Not Available.

<sup>(2)</sup> Only available with TD4 150PS engine (3) Please contact your nearest Land Rover Retailer for feature availability.

# OPTIONAL FEATURES

|   | OPTION CODE | PURE | SE | HSE | HSE LUXURY |
|---|-------------|------|----|-----|------------|
| INCONTROL CONNECT PACK                    | 011CA       |      |    |     |            |
| InControl Apps                            |             |      |    |     |            |
| Wi-Fi Hotspot                             |             |      |    |     |            |
| Remote Premium                            |             |      |    |     |            |
| INCONTROL CONNECT PRO PACK                | 011CF       |      |    |     |            |
| InControl Apps                            |             | -    |    |     |            |
| InControl Pro Services                    |             | -    |    |     |            |
| Remote Premium                            |             | -    |    |     |            |
| HEAD-UP DISPLAY PACK                      | 074OP       |      |    |     |            |
| Infrared reflective windscreen            |             |      |    |     |            |
| Head-up display                           |             |      |    |     |            |
| DETACHABLE TOW BAR PACK                   | 028GA       |      |    |     |            |
| Detachable tow bar                        |             |      |    |     |            |
| Rear View Camera                          |             |      |    | _   | _          |
| Rear Parking Aid                          |             |      | _  | _   | _          |
| Surround Camera System                    |             | -    | _  |     |            |
| ELECTRICALLY DEPLOYABLE TOW BAR PACK      | 028GC       |      |    |     |            |
| Electrically deployable tow bar           |             |      |    |     |            |
| Rear View Camera                          |             |      |    | _   | _          |
| Rear Parking Aid                          |             |      | _  | _   | _          |
| Surround Camera System                    |             | -    | _  |     |            |
| ENHANCED BRAKING PERFORMANCE PACK (1) (2) | 017SA       |      |    |     |            |
| 18" brakes                                |             | -    |    |     |            |
| Summer tyres                              |             | -    |    |     |            |
| INTELLIGENT DYNAMICS PACK (2) (3)         | 017AI       |      |    |     |            |
| Active Driveline                          |             |      |    |     |            |
| Adaptive Dynamics                         |             |      |    |     |            |

<sup>□</sup> Optional – Not Available.

<sup>(1)</sup> Not available with eD4 engine and E-capability Pack (2) Please contact your nearest Land Rover Retailer for availability (3) Not available with eD4 and TD4 150PS engines.

|   | OPTION CODE | PURE | SE | HSE | HSE LUXURY |
|---|-------------|------|----|-----|------------|
| BLACK DESIGN PACK – 18" ALLOY WHEEL PACKAGE (1)       | 032GV       |      |    |     |            |
| Black exterior  |             | _    |    | -   | _          |
| Black contrast roof                                   |             | _    |    | -   | _          |
| 18" 5 split-spoke 'Style 511' with Gloss Black finish |             | -    |    | -   | _          |
| BLACK DESIGN PACK – 19" ALLOY WHEEL PACKAGE (1)       | 032GA       |      |    |     |            |
| Black exterior  |             | -    |    |     |            |
| Black contrast roof                                   |             | -    |    |     |            |
| 19" 5 split-spoke 'Style 521' with Gloss Black finish |             | -    |    |     |            |
| BLACK DESIGN PACK – 20" ALLOY WHEEL PACKAGE (1)       | 032GB       |      |    |     |            |
| Black exterior  |             | -    | -  |     |            |
| Black contrast roof                                   |             | -    | -  |     |            |
| 20" 5 split-spoke 'Style 511' with Gloss Black finish |             | -    | -  |     |            |
| BLACK DESIGN PACK – 18" ALLOY WHEEL PACKAGE (1)       | 032GW       |      |    |     |            |
| Black exterior  |             | _    |    | _   | _          |
| 18" 5 split-spoke 'Style 511' with Gloss Black finish |             | -    |    | -   | _          |
| BLACK DESIGN PACK – 19" ALLOY WHEEL PACKAGE (1)       | 032GF       |      |    |     |            |
| Black exterior  |             | -    |    |     |            |
| 19" 5 split-spoke 'Style 521' with Gloss Black finish |             | -    |    |     |            |
| BLACK DESIGN PACK – 20" ALLOY WHEEL PACKAGE (1)       | 032GG       |      |    |     |            |
| Black exterior  |             | -    | -  |     |            |
| 20" 5 split-spoke 'Style 511' with Gloss Black finish |             | _    | _  |     |            |

<sup>□</sup> Optional – Not Available.

# OPTIONAL FEATURES

|   | OPTION CODE | PURE | SE | HSE | HSE LUXURY |
|---|-------------|------|----|-----|------------|
| GRAPHITE DESIGN PACK – 18" ALLOY WHEEL PACKAGE (1)        | 03211       |      |    |     |            |
| Graphite exterior   |             |      |    | -   | _          |
| Grey contrast roof  |             |      |    | _   | _          |
| 18" 5 split-spoke 'Style 511' with Gloss Dark Grey finish |             |      |    | _   | -          |
| GRAPHITE DESIGN PACK – 19" ALLOY WHEEL PACKAGE (1)        | 032IJ       |      |    |     |            |
| Graphite exterior   |             | -    |    |     | _          |
| Grey contrast roof  |             | -    |    |     | -          |
| 19" 5 split-spoke 'Style 521' with Gloss Dark Grey finish |             | -    |    |     | -          |
| GRAPHITE DESIGN PACK – 20" ALLOY WHEEL PACKAGE (1)        | 032IK       |      |    |     |            |
| Graphite exterior   |             | -    | -  |     | _          |
| Grey contrast roof  |             | -    | -  |     | -          |
| 20" 5 split-spoke 'Style 511' with Gloss Dark Grey finish |             | -    |    |     | -          |
| DYNAMIC EXTERIOR DESIGN PACK (1) (2)                      | 074QH       |      |    |     |            |
| Dynamic exterior  |             | _    |    |     |            |
| Xenon headlights with LED signature                       |             | -    |    | -   | -          |
| Front fog lights  |             | -    |    |     | -          |
| Front Parking Aid   |             | -    |    | -   | -          |
| 19" 5 split-spoke 'Style 525' with Dark Satin Grey finish |             | -    |    |     | -          |
| 20" 5 split-spoke 'Style 511' Gloss Black finish          |             | -    | _  | _   |            |
| COMPLETE DYNAMIC DESIGN PACK – SE (1) (2)                 | 074QG       |      |    |     |            |
| Dynamic exterior  |             | -    |    | -   | _          |
| Dynamic SE interior                                       |             | -    |    | -   | -          |
| Xenon headlights with LED signature                       |             | -    |    | -   | -          |
| Front Parking Aid   |             | -    |    | _   | _          |
| Centre console with sliding armrest                       |             | -    |    | _   | -          |
| Front fog lights  |             | -    |    | -   | -          |
| 19" 5 split-spoke 'Style 525' with Satin Dark Grey finish |             | -    |    | -   | -          |

<sup>□</sup> Optional – Not Available.

<sup>(1)</sup> Not available with eD4 engines and E-capability Pack (2) Please contact your nearest Land Rover Retailer for availability.

|   | OPTION CODE | PURE | SE | HSE | HSE LUXURY |
|---|-------------|------|----|-----|------------|
| COMPLETE DYNAMIC DESIGN PACK – HSE/HSE LUXURY (1) (2)           | 074QI       |      |    |     |            |
| Dynamic exterior  |             | _    | _  |     |            |
| Dynamic HSE interior  |             | _    | _  |     |            |
| 10-way electric front seats with memory                         |             | _    | _  |     | _          |
| Power fold, heated door mirrors with memory and approach lights |             | -    | -  |     | -          |
| 19" 5 split-spoke 'Style 525' with Satin Dark Grey finish       |             | -    | -  |     | -          |
| 20" 5 split-spoke 'Style 511' with Gloss Black finish           |             | -    | -  | -   |            |
| DISCOVERY SPORT BLACK – 19" ALLOY WHEEL PACKAGE (1)             | 032IL       |      |    |     |            |
| Discovery Sport Black exterior                                  |             | _    | _  |     |            |
| Black contrast roof   |             | _    | _  |     |            |
| Privacy glass   |             | _    | _  |     |            |
| Ebony headlining  |             | _    | _  |     |            |
| Dark Grey Brushed Aluminium centre stack side rails             |             | _    | _  |     |            |
| 19" 5 split-spoke 'Style 521' with Gloss Black finish           |             | -    | -  |     |            |
| DISCOVERY SPORT BLACK – 20" ALLOY WHEEL PACKAGE (1)             | 032IM       |      |    |     |            |
| Discovery Sport Black exterior                                  |             | _    | _  |     |            |
| Black contrast roof   |             | _    | _  |     |            |
| Privacy glass   |             | -    | -  |     |            |
| Ebony headlining  |             | _    | _  |     |            |
| Dark Grey Brushed Aluminium centre stack side rails             |             | _    | _  |     |            |
| 20" 5 split-spoke 'Style 511' with Gloss Black finish           |             | _    | _  |     |            |

<sup>□</sup> Optional – Not Available.

Now you have chosen your Discovery Sport model, you can select your exterior paint colour. From rich, deep lustres to incandescent metallic patinas, our paints incorporate the latest in pigment technologies. Our solid paints produce a deep flat colour. Our metallics deliver a sparkle finish that is sure to catch the eye. And our premium metallic paints enhance both the colour and the intensity of the sparkle or sleek metallic finish to give your vehicle even more presence.

Fuji White (solid)

Optional Contrast Roof Colour

Black

Grey





Yulong White (metallic) Optional Contrast Roof Colour Grey Black





Indus Silver (metallic)

Optional Contrast Roof Colour

Black

Grey





Corris Grey (metallic)

Optional Contrast Roof Colour Black





Kaikoura Stone (metallic)

Optional Contrast Roof Colour . Black Grey





Scotia Grey (metallic)

Optional Contrast Roof Colour Black





Aintree Green (metallic)

Optional Contrast Roof Colour Black Grey





Loire Blue (metallic)

Optional Contrast Roof Colour Black Grey





Santorini Black (metallic) Optional Contrast Roof Colour Grey





Firenze Red (metallic)
Optional Contrast Roof Colour
Black Grey





Phoenix Orange (premium metallic)
Optional Contrast Roof Colour

Black





Silicon Silver (premium metallic) Optional Contrast Roof Colour

Black





#### Aruba (premium metallic)

Optional Contrast Roof Colour . Black Grey







. Black





Carpathian Grey (premium metallic)

Optional Contrast Roof Colour Black Grey





Farallon Black (premium metallic) Optional Contrast Roof Colour Grey





4



17" 5 SPOKE 'STYLE 522'



17" 10 SPOKE 'STYLE 105'



18" 5 SPLIT-SPOKE 'STYLE 511'



18" 5 SPLIT-SPOKE
'STYLE 511'
WITH GLOSS DARK GREY FINISH



18" 5 SPLIT-SPOKE
'STYLE 511'
WITH GLOSS BLACK FINISH (1)



18" 5 SPOKE 'STYLE 518' (2)



18" 9 SPOKE 'STYLE 109'



19" 5 SPLIT-SPOKE 'STYLE 521'

|   | OPTION CODE | PURE | SE | HSE | HSE LUXURY |
|---|-------------|------|----|-----|------------|
| WHEELS  |             |      |    |     |            |
| 17" 5 spoke 'Style 522'                                   | 029UC       | •    |    |     |            |
| 17" 10 spoke 'Style 105'                                  | 029QL       |      | -  | _   | -          |
| 18" 5 split-spoke 'Style 511'                             | 029UE       |      | •  | _   | _          |
| 18" 5 split-spoke 'Style 511' with Gloss Dark Grey finish | 029TX       |      |    |     |            |
| 18" 5 split-spoke 'Style 511' with Gloss Black finish (1) | 031HQ       | -    |    | _   | -          |
| 18" 5 spoke 'Style 518' (2)                               | 029TY       |      |    |     |            |
| 18" 9 spoke 'Style 109'                                   | 029UD       | -    |    |     |            |
| 19" 5 split-spoke 'Style 521'                             | 031NB       | -    |    | •   | _          |



19" 5 SPLIT-SPOKE 'STYLE 521' WITH GLOSS DARK GREY FINISH (3)



19" 5 SPLIT-SPOKE 'STYLE 521' WITH GLOSS BLACK FINISH (4)



19" 9 SPOKE 'STYLE 902'



19" 9 SPOKE 'STYLE 902' WITH DIAMOND TURNED FINISH



19" 5 SPLIT-SPOKE 'STYLE 525'
WITH SATIN DARK GREY FINISH (5)



19" 5 SPLIT-SPOKE 'STYLE 523' WITH CERAMIC POLISHED FINISH AND RED PINSTRIPE (6) (7)



20" 5 SPLIT-SPOKE 'STYLE 524' WITH SATIN POLISHED FINISH (6)



20" 5 SPLIT-SPOKE 'STYLE 511'



20" 5 SPLIT-SPOKE 'STYLE 511' WITH GLOSS DARK GREY FINISH (3)



20" 5 SPLIT-SPOKE 'STYLE 511' WITH GLOSS BLACK FINISH (8)

|  | OPTION CODE | PURE | SE | HSE | HSE LUXURY |
|--|-------------|------|----|-----|------------|
| WHEELS   |             |      |    |     |            |
| 19" 5 split-spoke 'Style 521' with Gloss Dark Grey finish (3)                        | 031JP       | -    |    |     | _          |
| 19" 5 split-spoke 'Style 521' with Gloss Black finish (4)                            | 029UA       | _    |    |     |            |
| 19" 9 spoke 'Style 902'  | 031NA       | _    |    |     |            |
| 19" 9 spoke 'Style 902' with Diamond Turned finish                                   | 029UB       | _    | _  | _   | •          |
| 19" 5 split-spoke 'Style 525' with Satin Dark Grey finish (5)                        | 029XP       | -    |    |     | -          |
| 19" 5 split-spoke 'Style 523' with Ceramic Polished finish and Red Pinstripe (6) (7) | VPLCW0104   |      |    |     |            |
| 20" 5 split-spoke 'Style 524' with Satin Polished finish (6)                         | VPLCW0105   |      |    |     |            |
| 20" 5 split-spoke 'Style 511'  | 029SB       | -    |    |     |            |
| 20" 5 split-spoke 'Style 511' with Gloss Dark Grey finish (3)                        | 031JQ       | _    | -  |     | -          |
| 20" 5 split-spoke 'Style 511' with Gloss Black finish (8)                            | 029TW       | _    | _  |     |            |

# 5

# CHOOSE YOUR SEAT CONFIGURATION



#### 60:40 Second Row Seats with Slide and Recline

Available as standard on SE, HSE and HSE Luxury, these seats have forwards/backwards movement of 160mm allowing truly flexible use of space for luggage or to maximise passenger legroom. The seats can also recline to provide even greater comfort.

#### 60:40 Fixed Second Row Seats (not shown)

Standard on Pure models the 60:40 five-seat configuration features three comfortable seating positions.



#### 5 + 2 Seating

A neatly integrated optional third row of seats can be specified on all TD4 and Si4 engines to give you even more versatility. These seats are ideal for children and teenagers, or adults on short journeys.

They are easily accessed by tipping and sliding forward the second row seats. When folded, the third row seats leave a flat floor in the luggage compartment as if it were a five-seat model.


# CHOOSE YOUR INTERIOR COLOUR COMBINATIONS

#### **EXCLUSIVE TO DYNAMIC DESIGN PACK**

|  | A                          | В                           | <b>(c)</b>                   | D                           | E                        | F                          | G  | (H)   |   |
|--|----------------------------|-----------------------------|------------------------------|-----------------------------|--------------------------|----------------------------|--|---|---|
| COLOURWAYS                                 | EBONY / EBONY<br>(page 96) | CIRRUS / LUNAR<br>(page 97) | GLACIER / LUNAR<br>(page 97) | ALMOND / EBONY<br>(page 96) | TAN / EBONY<br>(page 97) | IVORY / EBONY<br>(page 97) | EBONY / EBONY<br>with Pimento detail <sup>‡</sup><br>(page 98) | EBONY / EBONY<br>with Cirrus detail <sup>‡</sup><br>(page 99) | CIRRUS / EBONY<br>with Ebony detail <sup>‡</sup><br>(page 99) |
| INTERIOR COLOUR                            |                            |                             |                              |                             |                          |                            |  |   |   |
| Seat colour                                | Ebony                      | Cirrus                      | Glacier                      | Almond                      | Tan                      | lvory                      | Ebony  | Ebony   | Cirrus  |
| Carpet                                     | Ebony                      | Lunar                       | Lunar                        | Ebony                       | Ebony                    | Ebony                      | Ebony  | Ebony   | Ebony   |
| MODEL                                      |                            |                             |                              |                             |                          |                            |  |   |   |
| PURE (cloth)                               | 0                          | -                           | _                            | _                           | -                        | _                          | _  | _   | _   |
| PURE (partial leather)                     | 0*                         | -                           | _                            | -                           | _                        | _                          | _  | _   | _   |
| SE (cloth)                                 | 0                          | _                           | _                            | _                           | _                        | _                          | _  | _   | _   |
| SE (partial leather)                       | 0                          | 0                           | 0                            | -                           | -                        | -                          | -  | -   | -   |
| SE (grained leather)                       | 0                          | 0                           | 0                            | -                           | -                        | -                          | 0  | 0   | 0   |
| HSE (grained leather)                      | 0                          | 0                           | _                            | 0                           | _                        | _                          | _  | _   | -   |
| HSE (Windsor leather)                      | _                          | _                           | _                            | -                           | _                        | _                          | 0  | 0   | 0   |
| HSE LUXURY (Windsor leather)               | 0                          | -                           | 0                            | -                           | 0                        | 0                          | 0  | 0   | 0   |
| CENTRE STACK SIDE RAILS                    |                            |                             |                              |                             |                          |                            |  |   |   |
| Ebony paint**                              | 0                          | -                           | _                            | -                           | -                        | -                          | _  | _   | -   |
| Satin Brushed Aluminium                    | 0                          | 0                           | _                            | 0                           | 0                        | 0                          | _  | _   | _   |
| Glacier Brushed Aluminium                  | -                          | -                           | 0                            | -                           | -                        | -                          | -  | -   | -   |
| Carmine Red Brushed Aluminium <sup>†</sup> | -                          | -                           | _                            | -                           | -                        | -                          | <b>A</b>   | _   | -   |
| Dark Grey Brushed Aluminium                | _                          | -                           | _                            | _                           | _                        | _                          |  | 0   | 0   |
| EXTERIOR COLOUR                            |                            |                             |                              |                             |                          |                            |  |   |   |
| Fuji White                                 | 0                          | 0                           | 0                            | 0                           | 0                        | 0                          | 0  | 0   | 0   |
| Yulong White                               | <b>A</b>                   | <b>A</b>                    | 0                            | 0                           | 0                        | 0                          | 0  | 0   | 0   |
| Indus Silver                               | 0                          | <b>A</b>                    | 0                            | 0                           | 0                        | 0                          | 0  | 0   | 0   |
| Corris Grey                                | <b>A</b>                   | <b>A</b>                    | <b>A</b>                     | 0                           | 0                        | 0                          | 0  | 0   | 0   |
| Kaikoura Stone                             | 0                          | 0                           | 0                            | 0                           | 0                        | <b>A</b>                   |  | 0   | 0   |
| Scotia Grey                                | 0                          | 0                           | <b>A</b>                     | 0                           | 0                        | 0                          |  | 0   | 0   |
| Aintree Green                              | 0                          | 0                           | 0                            | <b>A</b>                    | 0                        | 0                          |  | 0   | 0   |
| Loire Blue                                 | 0                          | 0                           | 0                            | 0                           | 0                        | <b>A</b>                   |  | 0   | 0   |
| Santorini Black                            | <b>A</b>                   | 0                           | 0                            | <b>A</b>                    | <b>A</b>                 | <b>A</b>                   |  | <b>A</b>  | <b>A</b>  |
| Firenze Red                                | <b>A</b>                   | 0                           | 0                            | 0                           | 0                        | 0                          |  | <b>A</b>  | 0   |
| Phoenix Orange                             | <b>A</b>                   | 0                           | 0                            | 0                           | 0                        | 0                          |  | <b>A</b>  | 0   |
| Silicon Silver                             | 0                          | 0                           | 0                            | 0                           | 0                        | 0                          |  | 0   | 0   |
| Aruba                                      | 0                          | 0                           | 0                            | 0                           | 0                        | 0                          | ·  | 0   | 0   |
| Waitomo Grey                               | <b>A</b>                   | 0                           | 0                            | <b>A</b>                    | 0                        | 0                          |  | 0   | 0   |
| Carpathian Grey                            | 0                          | <b>A</b>                    | <b>A</b>                     | 0                           | 0                        | 0                          |  | 0   | 0   |
| Farallon Black                             | 0                          | 0                           | 0                            | 0                           | 0                        | 0                          | 0  | 0   | <b>A</b>  |

<sup>▲</sup> Combination is Designer's Choice ○ Combination is Available - Not Available.

<sup>\*</sup>Only available as part of the trim level Pure Upgrade Pack \*\*Available on Pure models only ¹Not available on Pure models ¹Please contact your nearest Land Rover Retailer for availability. The above table is designed as a guide. Please contact your nearest Land Rover Retailer for more information.



| DOOR<br>CASING INSERT | DOOR<br>ROLL TOP  | FACIA TOPPER  | DOOR<br>LOWER  | CENTRE STACK SIDE RAILS   | FACIA<br>MID-SECTION   |
|-----------------------|---|---|--|---|--|
| Ebony                 | Ebony   | Ebony   | Ebony  | Satin Brushed Aluminium*  | Ebony  |
| Lunar                 | Cirrus  | Lunar   | Lunar  | Satin Brushed Aluminium   | Cirrus   |
| Lunar                 | Glacier   | Lunar   | Lunar  | Glacier Brushed Aluminium   | Glacier  |
| Ebony                 | Almond  | Ebony   | Ebony  | Satin Brushed Aluminium   | Almond   |
| Tan                   | Ebony   | Ebony   | Ebony  | Satin Brushed Aluminium   | Ebony  |
| Ebony                 | lvory   | Ebony   | Ebony  | Satin Brushed Aluminium   | lvory  |
| nento detail Ebony    | Ebony   | Ebony   | Ebony  | Carmine Red Brushed Aluminium   | Ebony  |
| rus detail Ebony      | Ebony   | Ebony   | Ebony  | Dark Grey Brushed Aluminium   | Ebony  |
| ony detail Ebony      | Cirrus  | Ebony   | Ebony  | Dark Grey Brushed Aluminium   | Cirrus   |
|                       | Ebony Lunar Lunar Ebony Tan Ebony nento detail Ebony rus detail Ebony | Ebony Ebony  Lunar Cirrus  Lunar Glacier  Ebony Almond  Tan Ebony  Ebony Ivory  mento detail Ebony Ebony  Ebony Ebony  Ebony Ebony  Ebony  Ebony  Ebony  Ebony  Ebony  Ebony  Ebony | Ebony Ebony Ebony  Lunar Cirrus Lunar  Lunar Glacier Lunar  Ebony Almond Ebony  Tan Ebony Ebony  Ebony Ebony | Ebony Ebony Ebony Ebony Ebony Ebony  Lunar Cirrus Lunar Lunar  Lunar Glacier Lunar Lunar  Ebony Almond Ebony Ebony  Tan Ebony Ebony Ebony Ebony  Ebony Ebony  Ebony Ebony Ebony  Ebony Ebony Ebony  Ebony Ebony Ebony  Ebony Ebony Ebony  Ebony Ebony Ebony  Ebony Ebony Ebony  Ebony Ebony Ebony | Ebony Ebony Ebony Ebony Ebony Ebony Ebony Satin Brushed Aluminium*  Lunar Cirrus Lunar Lunar Glacier Brushed Aluminium  Ebony Almond Ebony Ebony Ebony Satin Brushed Aluminium  Tan Ebony Ebony Ebony Ebony Satin Brushed Aluminium  Ebony Ebony Ebony Ebony Dark Grey Brushed Aluminium |

# AVAILABLE INTERIOR COLOUR COMBINATIONS

The cabin in Discovery Sport embodies the finest of contemporary living. Bold horizontal and vertical lines and superb levels of comfort create a space in which you and your family and friends will want to spend time. A wide range of colourways and seat materials are available to suit all tastes.

# (A) Ebony / Ebony (available on PURE, SE, HSE and HSE Luxury)



Interior shown: Ebony cloth.

# (D) Almond / Ebony (available on HSE only)



Interior shown: Almond grained leather.

# (B) Cirrus / Lunar (available on SE and HSE)



Interior shown: Cirrus partial leather.

# (E) Tan / Ebony (available on HSE Luxury only)



Interior shown: Tan Windsor leather.

#### (C) Glacier / Lunar (available on SE and HSE Luxury)



Interior shown: Glacier grained leather.

# (F) Ivory / Ebony (available on HSE Luxury only)



Interior shown: Ivory Windsor leather.

# EXCLUSIVE TO DYNAMIC DESIGN PACK

Available exclusively as part of Dynamic Design Pack are a choice of three striking colourways in grained leather on SE Dynamic or Windsor leather on HSE and HSE Luxury Dynamic. The look is augmented by the unique micropiping featured on the seats and headrest.

# (G) Ebony / Ebony with Pimento stitching and piping (available on Dynamic Design Pack only)





Interior shown: Ebony Windsor leather with Pimento stitching and piping.

(available on Dynamic Design Pack only)





Interior shown: Ebony Windsor leather with Cirrus stitching and piping.

Cirrus / Ebony with Ebony piping (available on Dynamic Design Pack only)





Interior shown: Cirrus Windsor leather with Ebony piping.

# 6

# LAND ROVER APPROVED ACCESSORIES



Discovery Sport is so capable and adaptable it can get straight to work across a huge variety of vastly differing conditions and roles. Even so, some owners want to add their own stamp of individuality by tailoring their Discovery Sport to their specific needs with a range of stylish, practical accessories that are tough, versatile and bring an opportunity for personalisation.

Importantly, these accessories can be added at any stage during the vehicle's life – not just when it's new. Naturally, Land Rover Approved Accessories are designed, tested and manufactured to the same exacting standards as the original equipment fitted to your vehicle.

#### DESIGN



Bright Side Tubes\* VPLCP0209

Highly Polished Stainless Steel side tubes provide an off-road inspired appearance, designed to complement the vehicle's exterior design.



Stainless Steel Undershield - Front VPLCP0212

The off-road designed undershield, manufactured from stainless steel, features a premium Bright Polished finish for the front of the vehicle.



Stainless Steel Undershield - Rear\*\* VPLCP0213

The off-road designed undershield, manufactured from stainless steel, features a premium Bright Polished finish for the rear of the vehicle.



Loadspace Organiser VPLCS0340

Convenient loadspace organiser provides segregated compartments to stow delicate items or separate shopping/luggage. Featuring lockable lids, it is secured via loadspace 'D' loops.



Sill Treadplates – Illuminated VPLCS0286LAA – Lunar VPLCS0286PVJ - Ebony (not shown)

Sill treadplates featuring illuminated Discovery script. Supplied as a pair for driver and front passenger sides of the vehicle.



Sill Treadplates – Personalised VPLCS0343PVJ – Ebony VPLCS0343LAA – Lunar (not shown)

Personalised illuminated treadplates allow you to choose a personalised message using an approved set of fonts/typefaces which will be highlighted in White illumination when the front doors are open.

#### TOURING



Sunshades VPLCS0298 – Second row VPLCS0297 - Third row VPLCS0296 - Tailgate (not shown)

Easy to install or remove, these sun blinds provide increased comfort helping to protect passengers from heat and glare of the sun. Three versions available for the second row, third row passenger side windows and the rear tailgate.



Roof Rails\* VPLCR0137 – Silver finish (panoramic roof) VPLCR0133 - Silver finish (fixed roof)\*\* VPLCR0136 – Black finish (panoramic roof)

VPLCR0132 - Black finish (fixed roof\*\* Roof rails facilitate easy fitment of cross bars for roof carrying. Pre-set positioning points ensure cross bars are fixed in optimum position for weight distribution and dynamics. Maximum payload is 75kg.†



Cross Bars\* VPLCR0131

Elegant, durable Bright finish aluminium cross bars, with T-track design which utilises the full length of the bars, providing space to mount multiple accessories. Aerodynamic profile minimises drag and wind noise.



Roof Box\* VPLWR0100 – Large Sports Roof Box\* VPLVR0061 – Sports Roof Box\* (not shown) VPLVR0062 – Luggage Roof Box\* (not shown)

Available in a range of sizes, all versions can be mounted either side for kerbside opening in any country and include integral locks for security and peace of mind. Carrying capacity ranges from 320 litres for the sports box to the 410 litre luggage box or the capacious 430 litre large sports box. Maximum payload 75kg.†



Loadspace Rails VPLCS0303

Luggage Retention Kit VPLCS0324

Loadspace mounted rails to help increase the flexibility of loadspace stowage, also allowing the fitment of the luggage retention kit stowage system. The loadspace retention kit consists of a pack of attachments that fix into the loadspace rails via a quick lock/quick release system to help provide a comprehensive and flexible solution for retaining luggage and other items within the loadspace. The attachment pack includes a retractable strap with inertia reel and telescopic rod.



Seat Back Stowage VPLVS0182 - Premium leather VPLVS0181 - Standard (not shown)

Manufactured from the same premium leather offered on the vehicle, complemented with soft touch interior lining and magnetic button clasps. Provides convenient stowage solution for the rear of the front seats with multiple compartments for stowing small items.



iPad® Holder VPLVS0165 - iPad®‡ VPLVS0164 - iPad® 1

iPad® holder with Land Rover branding, mounts securely to the rear of the front seat head restraint posts to face rear seat. Features quick release design allowing iPad® to be fitted/removed quickly and easily.

#### SPORTING



Loadspace Liner Tray VPLCS0274 VPLCS0268 - With luggage divider (not shown)

Semi-rigid waterproof loadspace liner tray with a raised lip on three sides to protect loadspace floor and side wall carpets from dirt or wet equipment.



Aperture Retention Net VPLCS0267

The aperture retention net prevents small items from falling out of the loadspace when the tailgate is opened and maximises packing space. Manufactured from premium lightweight materials including high grade machined aluminium to ensure robust quality.



Rear Loadspace Treadplate Finisher VPLCS0287LAA – Lunar VPLCS0287PVJ - Ebony (not shown)

Manufactured from stainless steel with a Bright finish, the rear loadspace treadplate finisher provides protection for the loadspace trim when loading or unloading.



Tow Bar Mounted Bike Carrier VPLVR0067 - Two Bike Carrier\*

VPLVR0069 - Three Bike Carrier\* (not shown)

The tow bar mounted bike carrier features a one hand, quick attach/release tow bar coupling mechanism and can be tilted away from the vehicle, by use of a foot pedal, to allow easy access into the rear tailgate. The tailgate can be opened with carrier in deployed/folded position. Manufactured from aluminium and other lightweight materials, the bike carrier also features a rear lighting and licence plate mount and it is lockable for security. The carrier has a folding/ sliding mechanism to allow ease of stowage when not in use. A holder and ratchet function ensure bicycles are safely secured. Maximum load capacity 51kg (on the three bike carrier).



Towing System -Detachable Tow Bar\*\* VPLCT0148

Towing Electrics - 13 Pin<sup>†</sup> VPLCT0182

Convenient and easy to use, the detachable tow bar ensures a clean look when not in use. Offered for vehicles equipped with 5 + 2 seating and reduced section spare wheel.



Towing System -Fixed Height Flanged Tow Bar\*\* VPLCT0142

Towing Electrics - 13 Pin<sup>†</sup> VPLCT0182



Waterproof Seat Covers VPLCS0291SVA - Front (Almond) VPLCS0292SVA / VPLCS0293SVA -Second row / third row (Almond – not shown)

VPLCS0291PVJ - Front (Ebony) VPLCS0292PVJ / VPLCS0293PVJ – Second row / third row

(Ebony – not shown)

Helps protect seats from mud, dirt, wear and tear. Easily fitted and machine washable.

<sup>\*</sup>Heat Shield is required for two and three tow bar mounted bike carrier – VPLWR0124.

\*\*Maximum towing capacity 2.500kg and 2.200kg for 5 + 2 seating (capacity dependent upon engine, powertrain variant and seating).

<sup>†</sup>Towing electrics must be ordered with part shown, please consult your Land Rover Retailer for further information.

#### OUTDOOR



Luggage Partition\* – Full Height VPLCS0299

Luggage Partition Divider VPLCS0301

Designed to prevent luggage from entering the passenger compartment. The design of the luggage partition has been optimised to second row seating featuring tilt functionality. The luggage partition divider can be fitted to the luggage partition to separate the loadspace into two sections.



Luggage Partition – Half Height\* VPLCS0300

Designed to prevent luggage from entering the passenger compartment. The design of the luggage partition has been optimised to second row seating featuring tilt functionality.



Loadspace Mat - Rubber VPLCS0279

Waterproof rubber mat helps to protect the rear loadspace carpet from general dirt. Rubber mat extension for protection of the back of the rear seats when folded down also available – Part No: VPLCS0273.



Fixed Side Steps\*\* VPLCP0210

The side step aids entry and exit to the vehicle and improves access to the roof. Design features include Bright stainless steel edge trim and a rubber tread mat.



Mudflaps VPLCP0203 – Front

VPLCP0204 – Rear

VPLCP0205 - Rear with 5 + 2 seating

Mudflaps are a popular upgrade for reducing spray and ensuring paintwork is protected from debris and dirt. Designed to complement vehicle exterior design.



**Rubber Floor Mats** VPLCS0281

VPLCS0280 - Third row (not shown)

Rubber footwell mats help provide protection from general dirt.

#### OTHER



Mirror Covers - Noble VPLCB0251

Noble Plated mirror covers designed to enhance Discovery Sport's exterior design cues. This neat design upgrade complements various Bright finish exterior trims.



Wind Deflectors - Side Windows VPLCP0258

Wind deflectors for side windows to help to improve comfort levels in the cabin when driving with windows open, by reducing air turbulence and noise and allowing fresh air to be circulated in the cabin.



Pedestrian Airbag System LR067898 – Gloss Black

A Gloss Black finish to the Pedestrian Airbag System is designed to enhance Discovery Sport's exterior design cues. This striking design upgrade complements various exterior trims and paint colours.



Luxury Carpet Mat Set VPLCS0282LAA – Lunar VPLCS0282PVJ - Ebony (not shown)

Luxurious, tailored, deep pile  $2.05 g/m^2$  carpet mat set, with waterproof backing, provide a well appointed finishing touch to the interior.



**Gearshift Paddles** VPLVS0187MMU – Aluminium VPLVS0187CAY - Aluminium Red

Complete the look and feel of your steering wheel with premium aluminium paddles. Gearshift paddles are machine polished, anodised and hand brushed to provide exceptional wear resistance with a premium finish.



Sports Pedal Covers VPLHS0044 – Automatic Transmission vehicles VPLHS0045 – Manual Transmission vehicles (not shown)

Stainless steel Bright finish sports pedal covers are easy to fit and feature hidden fixings for a clean finish.

# DIMENSIONS AND CAPABILITIES



#### Standard Ride Height

With roof antenna 1.724mm

#### Headroom

Maximum front headroom with panoramic roof 1.021mm Rear headroom 984mm

#### **Loadspace Capacity**

Rear seats upright Height 778mm, Width 1.318mm Maximum loadspace volume 981 litres Loadspace width between arches 1.108mm Maximum length at floor 985mm Rear seats folded Length behind first row 1.887mm
Length behind second row 985mm
Height 778mm, Width 1.318mm
Maximum loadspace volume 1.698,1litres Loadspace width between arches 1.108mm Maximum length at floor 1.887mm

#### **Obstacle Clearance**

Standard ride height 212mm





Front wheel track 1.621mm

Width 2.069mm mirrors folded



Rear wheel track 1.630mm



Ride Height Standard

Approach Angle

В Ramp Angle 21°

Departure Angle



Wheelbase 2.741mm

# TECHNICAL SPECIFICATION, PERFORMANCE AND KEY DATA

|  |                                  |                                  | DIE                              | SEL                              |                                  |                                  | PETROL                           |
|--|----------------------------------|----------------------------------|----------------------------------|----------------------------------|----------------------------------|----------------------------------|----------------------------------|
| _  | 2,0L eD4                         |                                  | 2,0L Si4                         |                                  |                                  |                                  |                                  |
|  | MANUAL<br>150PS<br>E-CAPABILITY  | MANUAL                           | MANUAL                           | MANUAL                           | AUTOMATIC                        | AUTOMATIC                        | AUTOMATIC                        |
| POWER (PS)   |                                  | 150PS<br>E-CAPABILITY            | 150PS                            | 180PS                            | 150PS                            | 180PS                            | 240PS                            |
| Seating  | 5                                | 5                                | 5/5+2                            | 5 / 5 + 2                        | 5 / 5 + 2                        | 5 / 5 + 2                        | 5/5+2                            |
| ENGINE DATA  |                                  |                                  |                                  |                                  |                                  |                                  |                                  |
| Bore (mm)  | 83                               | 83                               | 83                               | 83                               | 83                               | 83                               | 87.5                             |
| Stroke (mm)  | 92,35                            | 92,35                            | 92,35                            | 92,35                            | 92,35                            | 92,35                            | 83,1                             |
| Compression ratio (:1)                                       | 15,5                             | 15,5                             | 15,5                             | 15,5                             | 15,5                             | 15,5                             | 10+/-0,5                         |
| BRAKES   |                                  |                                  |                                  |                                  |                                  |                                  |                                  |
| Front type   | Single Piston<br>Sliding Caliper |
| Front diameter (mm)  | 325                              | 325                              | 325                              | 325                              | 325                              | 325                              | 325                              |
| Rear type  | Single Piston<br>Sliding Caliper |
| Rear diameter (mm)   | 300                              | 300                              | 300                              | 300                              | 300                              | 300                              | 300                              |
| Park brake   |                                  |                                  | Electric Park                    | Brake (EPB) integrated into      | brake caliper                    |                                  |                                  |
| WEIGHTS (kg)   |                                  |                                  |                                  |                                  |                                  |                                  |                                  |
| Weight from  | 1.732                            | 1.775                            | 1.775 / 1.874                    | 1.775 / 1.874                    | 1.785 / 1.884                    | 1.785 / 1.884                    | 1.759 / 1.859                    |
| Gross vehicle weight   | 2.380                            | 2.505                            | 2.505 / 2.660                    | 2.505 / 2.660                    | 2.505 / 2.660                    | 2.505 / 2.660                    | 2.505 / 2.620                    |
| Maximum mass on each axle (front)                            | 1.250                            | 1.340                            | 1.340 / 1.310                    | 1.340 / 1.310                    | 1.340 / 1.310                    | 1.340 / 1.310                    | 1.340 / 1.310                    |
| Maximum mass on each axle (rear)                             | 1.200                            | 1.270                            | 1.270 / 1.430                    | 1.270 / 1.430                    | 1.270 / 1.430                    | 1.270 / 1.430                    | 1.270 / 1.410                    |
| TOWING (kg)  |                                  |                                  |                                  |                                  |                                  |                                  |                                  |
| Unbraked trailer   | 750                              | 750                              | 750                              | 750                              | 750                              | 750                              | 750                              |
| Maximum towing   | 1.800                            | 2.000                            | 2.000                            | 2.000 / 2.000                    | 2.200 / 2.200                    | 2.500 / 2.200                    | 2.000 / 2.000                    |
| Maximum coupling point / nose weight                         | 100                              | 100                              | 100 / 100                        | 100 / 100                        | 100 / 100                        | 100 / 100                        | 100 / 100                        |
| Maximum vehicle and trailer combination / gross train weight | 4.180                            | 4.505                            | 4.505 / 4.660                    | 4.505 / 4.660                    | 4.705 / 4.860                    | 5.005 / 4.860                    | 4.505 / 4.620                    |
| ROOF CARRYING (kg)   |                                  |                                  |                                  |                                  |                                  |                                  |                                  |
| Maximum roof load (including roof rails)                     | 75                               | 75                               | 75                               | 75                               | 75                               | 75                               | 75                               |
| PERFORMANCE  |                                  |                                  |                                  |                                  |                                  |                                  |                                  |
| Maximum speed (kph)*   | 180                              | 180                              | 180                              | 188                              | 180                              | 188                              | 200                              |
| Acceleration (secs) 0-100kph*                                | 10,6                             | 11,7                             | 11,7                             | 9,9                              | 10,3                             | 8,9                              | 8,2                              |
| Fuel tank capacity – usable                                  | 54                               | 54                               | 54                               | 54                               | 54                               | 54                               | 70                               |
| Diesel Particulate Filter (DPF)                              | •                                | •                                |                                  | •                                | •                                | •                                | _                                |

<sup>■</sup> Standard – Not Available.

<sup>\*</sup>Always obey local speed limits.

#### A WORLD OF LAND ROVER





# 402 HSW

#### LAND ROVER EXPERIENCE

Ever since its inception, Land Rover has been ready for anything. Its legendary capability has seen it tackle the most demanding of terrains, in the most difficult conditions. Its versatile interior has become synonymous with comfort and greater loadspace. And its 'can do' attitude has made it the most welcome of vehicles across the globe.

You can be part of the Land Rover story at one of our Land Rover Experience Centres. You can see how each and every one of these iconic vehicles is built. You can take one out onto off-road tracks where your driving skills will be put to the test. Or you can go even further on one of our Adventure Travel holidays to such countries as Tanzania, Iceland or Morocco.

Adventure awaits.

For more information, visit landrover.com/experiences

#### LAND ROVER ONFLIFE

Onelife, the award-winning Land Rover magazine, is published twice a year and reaches customers in 40 countries. Each issue is filled with the latest Land Rover news and vehicles, insights into the technology and design that shape each vehicle, inspirational journeys and opinions from international experts.

#### LAND ROVER FINANCIAL SERVICES

Getting the keys to your very own Land Rover has never been so simple. And it's more affordable than you might think. New or used, for personal or business use, we have an option that puts you in complete control. Please speak to your nearest Land Rover Retailer to find out more.

#### FLEET & BUSINESS

Land Rover is dedicated to being the premium manufacturer of choice for fleets and businesses, by providing a highly attractive range of vehicles and exemplary customer service.

Distinctive, capable and versatile, all Land Rover vehicles deliver low total cost of ownership through strong residual values, competitive service, maintenance and repair costs, and impressive fuel economy and CO<sub>2</sub> emissions.

We are also committed to providing a totally customerfocused aftersales service, which will ensure every Land Rover vehicle is kept on the road and in top condition, in the easiest and most cost-efficient way for businesses.

For more information, visit landrover.com/fleet-and-business







#### LAND ROVER COLLECTION

The vehicle is just the beginning. The latest Land Rover Collection is now available for you to discover.

A meticulous attention to detail doesn't stop with our vehicles. You'll find the same level of craftsmanship in all of our clothing, travel items and premium gift ideas. So whether you're shopping for yourself or a loved one, you know the quality is assured.

The Land Rover Collection includes ladies and gents clothing, an extensive range of small leather goods such as wallets, portfolios, iPad and iPhone cases along with briefcases and weekender bags. A range of cufflinks and ladies silk scarves add a luxury feel to the collection. There's a kids collection too, with colourful fun clothing, caps and replica model vehicles for them to enjoy.

Please contact your nearest Land Rover Retailer for more information.

#### ROADSIDE ASSISTANCE

Land Rover Assistance provides assistance in motoring emergencies, from immobilisation due to breakdown or accident to minor problems such as punctures. You can rely on our roadside assistance, whatever the situation, wherever you happen to be.

For further details please consult your Warranty Benefits handbook, contact your nearest Land Rover Approved Service Centre or visit landrover.com/ownership IMPORTANT NOTICE: Jaguar Land Rover Limited is constantly seeking ways to improve the specification, design and production of its vehicles and alterations take place continually. Whilst every effort is made to produce up to date literature, this brochure should not be regarded as an infallible guide to current specifications, nor does it constitute an offer for the sale of any particular vehicle. Distributors and Retailers are not agents of Jaguar Land Rover Limited by any express or implied undertaking or representation.

All Land Rover Approved Accessories fitted by a Land Rover Retailer within one month or 1.600 kilometres/1.000 miles (which ever occurs first) of the handover of a new registered vehicle will benefit from the same warranty terms and period of cover as the vehicle warranty. Accessories purchased outside of these parameters will be subject to a 12 month unlimited mileage warranty. All Land Rover Approved Accessories are rigorously tested to the same exacting standards as those applied to our vehicles. Performance in extreme hot and cold temperatures, corrosion resistance, impact and airhag deployment highlight some of the exhaustive product testing carried out to ensure accessories are both durable and importantly, continue to comply with current legislation. Some of the accessories featured are not available on all models. Please consult your nearest Land Rover Retailer for more information.

All our accessories are designed to be an integral part of Land Rover vehicles. While many items such as roof carriers are simple to fit, some products require specialist tools and diagnostic equipment to ensure correct integration with the vehicle structure and electrical systems. These products vary from market to market, please consult your Land Rover Retailer who will be pleased to advise you on current specifications and any query you may have.

The colours reproduced here are subject to the limitations of the printing process and may therefore vary slightly from the actual vehicle. The company reserves the right to alter or withdraw any colour finish without notice. Some of these colours may not be obtainable in your country. Please check availability of colours and current specifications with your Land Rover Retailer. Distributors and retailers are not agents of Jaguar Land Rover Limited and have absolutely no authority to bind Jaguar Land Rover Limited to any express or implied undertaking or representation.

Castrol EDGE Professional exclusively recommended by Land Rover.



**Jaguar Land Rover Limited** Registered Office: Abbey Road, Whitley, Coventry CV3 4LF United Kingdom.

Registered in England: Number 1672070

landrover.com

© Jaguar Land Rover Limited 2016. Publication Number: LRML XXXX/16