The new Telluride. For roads yet imagined.

in



Inspiration doesn't strike at rest. It's born in motion, waking us up to new possibilities, ideas, and paths to explore. At Kia, this is what drives our relentless mission to keep pushing, innovating, and perfecting our vehicles to be more than a means of transportation, but a catalyst for inspiration to those who, like us, will never be satisfied standing still. In this spirit, we created the new 2023 Telluride. Designed with guts and grace, assembled in America,[†] and equipped to let you chase inspiration down any road you choose.

Kia's industry-leading warranty program¹

10-Year/100,000-Mile Limited Powertrain Warranty
5-Year/60,000-Mile Limited Basic Warranty
5-Year/100,000-Mile Limited Anti-Perforation Warranty
5-Year/60,000-Mile 24-Hour Roadside Assistance





Where will you take it?

Whether it's mountains covered in fresh snow, a remote desert escape, or wherever the road leads — Telluride is equipped to take you there. With a name inspired by the town known for bold adventure, the Kia Telluride is built for thrilling endeavors, rugged conditions, and an innate pull toward the exciting — with available AWD capability,** impressive V6 power, enhanced towing,2* and a modern cabin outfitted with cutting-edge technology and unassuming luxury throughout.



The original dream chasers: Telluride's first miners.

In 1875, prospector John Fallon staked the first claim in Telluride's remote gold- and silver-filled mountains. As word spread, adventurous spirits flocked to the area from every direction — braving an arduous journey over rough terrain, bushwhacked trails, and the sky-high Colorado Rockies — to reach the "City of Gold" and stake claims of their own. Telluride was soon a mining boomtown, bringing thrilling possibilities to this new, rugged community. As the town rode many waves of booms and busts over the next century, it occurred to some savvy residents that they were sitting on another sort of gold mine — "white gold," in the form of incredible snow. So when mining ceased for good in the 1970s, the community rallied their ingenuity to transform Telluride into a world-class skiing destination — inspiring a new legacy of adventure.



Telluride, CO

Lore has it that Telluride got its name from the mineral tellurium, a non-metallic element associated with mineral deposits of gold that were found in Colorado's precious metal-filled mountains. Today, Telluride is best known for its "white gold" — snow — making it perfect for those who love adventure, and to enjoy in the new Kia Telluride.



*Optional feature available only on certain trims. See Features page for availability. *No system, no matter how advanced, can compensate for all driver errors, driving conditions, accidents, and/or injury. Always drive safely and obey all traffic laws. Aftermarket snow tires (sold separately) are recommended for snowy or icy conditions. Always drive safely and use caution. 2 See inside back cover for endnote. X-Pro SX Prestige AWD shown.

All-terrain, for all possibilities.

With an available Active On-Demand AWD⁺ system, increased ground clearance, and elevated approach and departure angles, Telluride's X-Line and X-Pro trims are born for challenging conditions. The AWD⁺ system is designed to actively distribute torque between the front and rear wheels to help improve performance depending on the driving situation, and features two custom modes: **Snow Mode**^{*+} is engineered to help reduce wheelspin and give you enhanced control in snow. And AWD Lock Mode⁺ gives you full-time all-wheel drive at the touch of a button to help conquer sand, mud, and other difficult terrain. To complete Telluride's anything-goes capability, the X-Pro features standard, exclusive 18-inch black finish alloy wheels with all-terrain tires, for enhanced traction in deep snow and slush.





The world is your playground.

Telluride is made for exhilarating encounters, wherever your travels take you. So, while you may not happen upon a racetrack, at some point you'll likely meet up with a nice, curvy road, mountain pass, or wide-open stretch of highway — and this is your chance to experience its powerful, smooth, 291-horsepower, 3.8L Gasoline Direct Injection V6 engine and sporty, ultra-responsive performance. Want even more excitement? The all-new X-Pro trim* features exclusive, thrill-ready upgrades including a bold, gloss black grille, body-color door handles, raised roof rails, and more.



3.8L naturally aspirated, GDI V6 engine unleashes 291 horsepower, 262 lb.-ft. of torque, and features a Double Overhead Camshaft design and Dual Continuous Variable Valve Timing for outstanding power and efficiency, whether driving at low or high speeds.

8-speed Automatic Transmission gives you a greater range of gears for seamless acceleration — along with Sportmatic[®] shifting for a sportier, more engaged driving experience.

Multiple drive modes include a Sport Mode that adjusts the settings for powertrain, drivetrain, and steering effort to provide an optimal driving experience.



Raised, bridge-style roof rails*

provide a higher mounting position for rooftop accessories, allowing you to carry a wide variety of recreational gear.

18-inch alloy wheels*

in black finish are designed exclusively for the X-Pro, adding to its undeniably bold, assertive style.





Increased approach and departure angles*

enhance X-Pro's off-road capability, with a distinct front and rear bumper design made for taking on rocks, hills, and other steep terrain.

Torque Vectoring Cornering Control

is designed to increase cornering stability by applying braking force to the rear inside-corner wheel, for more precise turning in a variety of situations.[†]



are exclusive to the X-Pro, providing outstanding grip and enhanced traction in wet, muddy, or slushy conditions.

Increased ground clearance*

comes standard with the X-Pro and X-Line, opening up more roads to adventure with a total of 8.4 inches of ride height for clearing obstacles.





Made for "Whoa, let's check it out over there."

Wet roads, choppy roads, or no road at all — you can follow your urge to explore in confidence with the X-Pro's upgraded Traction Control System.** This new 2023 enhancement to Telluride's available AWD* system* features advanced technology designed to continuously monitor and adjust wheelspin to match the specific road conditions, for improved off-road performance.

*Optional feature available only on certain trims. See Features page for availability. *No system, no matter how advanced, can compensate for all driver errors, driving conditions, accidents, and/or injury. Always drive safely and obey all traffic laws, X-Pro SX Prestige AWD shown.

M



Fidalgo Island, WA

With its pristine lakes and lush forests, it's no wonder Fidalgo Island is home to artisans who appreciate both beautiful surroundings and well-crafted ways in which to explore them from Dan's custom canoes, to the new Telluride

Dan Bitterman

Dan lives on Fidalgo Island in the lake-filled Pacific Northwest islands region — the perfect location to pursue his passion of handcrafting custom cedar-strip performance canoes for his company, Cascadian Canoe Works. With names like "The Shaman" and "The Nomad," each of Dan's creations is designed to be as much a travel inspiration as a travel mode. Dan is obsessive about his process, his materials, and even the tools he works with. You could say he's the epitome of someone who lives and breathes his craft, because when he's not in his workshop, he's out on a lake, bay, or the Pacific Ocean in one of his canoes, paddling toward adventure.

"My goal is to create a beautiful piece of art that is meant to be used."

- Dan Bitterman, Cascadian Canoe Works

Though craftsmanship takes many forms, it combines a few common traits: a beautiful, intelligent design, quality materials, and meticulous attention to detail. This was the high bar we set in designing Telluride's cabin. We chose premium seating materials like available Nappa leather trim; then detailed it with padded, double-stitched quilting. Simulated brushed metal accents and matte-finished wood trim add modern elegance. We covered the surrounding surfaces with soft-touch materials, and put it all together in a thoughtfully ergonomic design. The level of craftsmanship is similar to one of Dan's canoes: You can sense it when you see it. You can feel it when you sit inside. And you know it for sure when you experience how it performs.


24.6 inches of Panoramic Display³

1200

Two 12.3-inch screens are seamlessly integrated into one curved expanse of glass to create the ultimate driver-focused cockpit, displaying key info such as turn-by-turn Navigation,^{3*} infotainment, and more.

m

5:54 FM





Apple CarPlay^{®4}

integrates with your compatible iPhone to let you make calls, send texts, or play voicemails via voice command, and even control certain apps through the touch screen.³

Wireless smartphone charging tray^{5*}

for conveniently charging your compatible smartphone.

LED mood lighting*

lets you set the ambience for your drive with a choice of 64 colors, to illuminate key areas throughout the cabin.



Full-display digital mirror

incorporates an integrated camera and video display to provide a wide, unobstructed rearward view — with features like pinch-to-zoom and brightness adjustability.

Tri Zone — Full Automatic Temperature Control

gives driver, front, and rear passengers separate controls to maintain their own personal climate zone.

USB charge ports in every row

provide easy access for all passengers to charge their devices.





When you're traveling hundreds of miles, every inch matters.

More space to stretch out can transform your entire travel experience, so Telluride's ultra-comfortable cabin features class-leading interior space,6 including best-in-class second-row legroom.⁶ The cabin is designed with standard 8-passenger seating, or if you prefer, available 7-passenger seating with reclining second-row captain's chairs.* Plus reclining seatbacks in the third row for added relaxation on long rides.

Heated and ventilated front- and second-row seats^{7*}

provide that perfect boost of warmth or cooling. A heated steering wheel⁷ is also available.

The second second

Nappa leather seat trim*

and a 14-way power memory driver's seat* with 4-way lumbar support add premium luxury and comfort for drivers. For the front passenger, a 10-way power-adjustable seat with 2-way lumbar support is also available.*



Acoustic glass

on the windshield and front doors* reduces road noise for a quiet, premium-level ride experience - allowing you to more easily converse with passengers in the second and third rows.

Open Skies Dual Sunroof*

with front power tilt-and-slide function and power sunshade provides plenty of fresh air and light, while enhancing the cabin's expansive feeling.



Hartford, CT

For over 200 years, Smith-Worthington Saddlery has made custom products as varied as the places their clients take them from New England to the California desert.

Smith-Worthington Saddlery

Smith-Worthington Saddlery of Hartford, Connecticut, has been designing and producing custom saddles, bridles, and other leather tack since George Washington was president. Renowned for their attention to saddle fit for both horse and rider, and use of traditional materials such as opengrained leather and virgin wool flock stuffing, the company has thrived for over 200 years as much for their quality as for their inspired approach to meeting new challenges. In their long and colorful history, they've been tasked with making saddles for cavalries in the Civil War, bridles for Barnum & Bailey's horse-drawn wagons, and even dog harnesses for rugged expeditions to Antarctica.



"You could say our versatility is what's kept us going all these years."


— Curtis Hanks, Smith-Worthington Saddlery

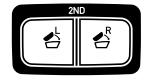
Giving you the space and ease to follow your inspiration is the mission of Telluride's versatile cargo design. The available **Smart Power Liftgate**^{*} opens automatically when you stand behind it, closes automatically when the user walks away from the vehicle, and can even be customized to your preferred height and speed (normal or fast) — perfect for when your arms are full. The liftgate's wide opening makes it easy to load and unload your gear, while **multiple cargo configurations** accommodate large, bulky items, from riding gear to camping gear.[†] Like Smith-Worthington Saddlery, it's all about being open to anything.

lable only on certain trims. See Features page for availability. All cargo should be evenly distributed, properly secured, and never piled higher than the seafback. X-Pro SX Prestige AWD shown.



When you're ready to pack up and go, Telluride's second-row seats fold flat at the touch of a button to provide an abundant 87 cubic feet of cargo space[†] — more than the 2023 Range Rover LWB.⁸ With the seats in their upright position, rear passengers can easily get in and out of the vehicle thanks to a wide step, enlarged walk-in space, and the one-touch Slide-and-Fold feature, which slides and folds the second-row seat forward to give third-row passengers easy access.






*Optional feature available only on certain trims. See Features page for availability. †All cargo should be evenly distributed, properly secured, and never piled higher than the seatback. 8 See inside back cover for endnote. X-Pro SX Prestige AWD shown.

can be opened to increase the storage-area depth for stowing taller items like luggage or sports gear,[†] or closed to create a flat storage area that aligns with the rear seats in their folded-down position.

Concealed under-floor storage

beneath the closed luggage board provides a hidden, sunken storage compartment to organize smaller, lesser-used items.

provides an additional level of capability to power your devices, camping





Bring what you need, do what you love.

Horses, boat, travel trailer — of course you want to bring them, so Telluride gives you up to 5,500 lbs. of towing capacity,^{2*} along with the available features to help maximize your towing capability and ride quality: A dedicated **Tow Mode**^{2*} enhances shifting points to deliver optimal towing performance. High-capacity cooling and a self-leveling rear suspension* provide a confident towing experience. And a Class-3 tow hitch* and 7-pin connector* add versatility.

On turning a rough patch into recreation.

Should the road become rocky, Telluride is ready. Its enhanced, strengthened body frame is constructed with **ring-shaped** reinforcements around the B and D pillars, for outstanding torsional stiffness and **structural stability** — which translates to greater control and confidence tackling rugged terrain. Telluride also features standard **Downhill Brake Control**⁺, which automatically controls the speed when descending steep hills, and Hill-start Assist Control, designed to automatically hold the brake pressure for two seconds after you take your foot off the brake pedal when starting on a steep hill.





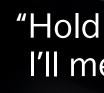
Shani Gandhi

Shani Gandhi is an award-winning music producer and engineer in Nashville, best known for her work with top artists in the Americana and folk genres. Originally from Singapore and raised in Australia, Shani had an academic, science-focused upbringing, and assumed she would continue down a conventional career path — though she always had a strong passion for music, she considered it a "hobby." It wasn't until she learned about the engineering side of music that inspiration struck. As Shani describes it, "As soon as I found out that there was a technical side to music, I realized I could take my hobby and my scientific background and build a career in music."

Nashville, TN

 \star

The music industry is the beating heart of Nashville, attracting top talent in audio and technology, like Shani. Telluride shares this passion of blending a high level of technology into its audio, as well as its communications and driver-assistance features.



331102

.

Technology is the soul of Telluride, enhancing everything from the music that provides the soundtrack to your travels, to embedded modem features and state-of-the-art driver-assistance functions. We're proud to offer an available 10-speaker Harman Kardon^{®9} 630-watt premium audio system^{*} with both QuantumLogic[™] surround sound and Clari-Fi^{™9} — an intelligent, real-time, music-restoration technology. Together with the advanced technologies you'll find on the following pages, we're confident they'll meet your own high standards of approval.

"Hold me to a higher standard. I'll meet you there."

harman/kardon

- Shani Gandhi, music producer and engineer

Let Kia Connect do that.

Kia Agent¹⁰ and Kia Skill¹⁰ allow you to pair a nearby Google Assistant¹¹or Amazon Alexa¹²-enabled device to remotely control some functions (such as Remote Start¹³) using just your voice.



Kia Connect^{10*}

n

is Kia's available smart connectivity system that integrates with your compatible smartphone, smart speaker, and compatible Android ${}^{{\rm TM11}\star}$ and iOS smartwatches via an embedded modem and the Kia Access app¹⁰ to perform convenient, helpful tasks.


cia.com or download the Kia Access app to activate

Remote Start with Climate Control^{13*}

lets you remotely start the engine and turn on the AC/heat from outside the vehicle to give you a head start on the day.

Digital Key 2 Touch^{13*}

allows you to lock/unlock your Telluride, start the engine, and remotely share access with up to three people.



Kia Drive Wise¹⁴*: Designed to look out, speak up, and even step in.

Kia Drive Wise* is a suite of standard and available advanced driver-assistance technologies. These include a Surround View Monitor,14* which uses four cameras to provide an aerial view around the vehicle to help when parking in tight spots; Rear Cross-Traffic Collision-Avoidance Assist¹⁴, which helps alert you to traffic approaching from either direction when you're in reverse, and can even automatically apply the brakes in some cases; Parking Distance Warning -**Reverse and available Forward**^{14*} which are designed to alert you of certain objects close to your vehicle when parking; and available Parking Collision-Avoidance Assist -- Reverse,^{14*} which adds the ability to apply the brakes when the system detects a potential collision with a pedestrian or object while in reverse.

*Optional feature available only on certain trims. See Features page for availability. 10-14 See inside back cover for endnotes. Simulated screens shown. Left page: X-Line SX Prestige AWD shown. Right page: X-Pro SX Prestige AWD shown.

Safe Exit Assist¹⁵

is designed to help alert and prevent rear passengers from exiting the vehicle when the system detects potential hazards approaching. To further enhance safety, Telluride also features a comprehensive airbag system, including new second-row side air bags.¹⁶

Senses, alerts, and helps stop.

Telluride's standard Kia Drive Wise¹⁴ technologies include Forward Collision-Avoidance Assist,¹⁴ which is engineered to alert you, and automatically brake if needed, when the system detects a potential forward collision with a vehicle, pedestrian, or cyclist, and can even detect oncoming vehicles when making a left turn at an intersection.

Master the lane game.

Semi-autonomous speed-adjusting technologies^{14*} include Highway Driving Assist 2¹⁷ and Navigation-based Smart Cruise Control with Machine Learning,^{14*} which are designed to assist in maintaining a set distance from the vehicle in front, and even help adjust to upcoming curves detected on select federal highways.

Lane Assist features^{14*}

61

include Lane Following Assist,¹⁴ Lane Keeping Assist,¹⁴ Lane Change Oncoming,^{14*} which are designed to provide automatic steering assistance to help keep you centered in your lane, help prevent drifting, and help avoid collisions with oncoming vehicles when changing lanes.







Extra help where you need it.

10-inch color Head-Up Display^{3*}

projects a color readout of important driving information directly onto the windshield in your line of sight, to help you stay informed and focused while enjoying the drive.

Blind-Spot Collision Warning¹⁴

is designed to alert you to vehicles in your blind spot, helping you avoid some hazardous lanechange decisions.

Blind-Spot View Monitor^{14*}

activates within the instrument panel when you turn on the blinker to change lanes, displaying the blind spot in the direction your turn signal is indicating.



population 3,800, is home to Kia's state-of-the-art facility, where Kia assembles Sorento, Sportage, K5, and of course, Telluride.[†]

West Point, Georgia: A small town with big vision.

Chances are, you've never heard of **West Point**. To be honest, we hadn't either, until we began searching for a location for our first U.S. manufacturing facility. And we found that there was something very special about the people there. For around 150 years, West Point had been the hub of a thriving textile industry. But after the decline of textile manufacturing in the late 1990s, this **community of highly skilled craftspeople**, factory workers, and technicians was ready to channel their talent and vision into a bold new transformation. It was as if Kia and the people of West Point were destined to join forces to create something amazing together. By 2006, our plan was formed; a 2,200-acre, state-of-the-art manufacturing and training facility followed, and along the way, **a new Kia family was born** — now around 14,000 members strong, including plant team members and suppliers. Our first vehicle came off the line here in 2009, and since then, more than 3.7 million Kias have been assembled, including, of course, the new Telluridet

IAA

Features

Mechanical										
3.8L Gasoline Direct Injection V6 engine	٠	•	•	٠	٠	٠	٠	٠	٠	•
8-speed Automatic Transmission	٠	٠	٠	٠	٠	٠	٠	٠	٠	٠
Front-wheel drive	٠	٠	٠	—	٠	—	—	—	—	_
Active On-Demand AWD w/AWD Lock & Snow modes [†]	0	0	0	٠	0	٠	٠	٠	٠	٠
Torque Vectoring Cornering Control	٠	٠	٠	٠	٠	٠	٠	٠	٠	٠
Electronic Parking Brake	•	٠	٠	٠	٠	٠	٠	٠	٠	•
Drive Mode Select w/Comfort, Eco, Sport & Smart modes	٠	٠	٠	٠	٠	٠	٠	٠	٠	٠
5,000-lb. towing capacity ²	٠	٠	٠	٠	٠	٠	-	٠	٠	_
5,500-lb. towing capacity ²	_	_	_	—	_	—	٠	_	_	•
Tow Mode for optimum towing performance	_	_	_	٠	_	٠	٠	_	٠	•
Self-leveling rear suspension	_	_	O†	٠	O†	٠	٠	O†	٠	•
Tow hitch	0	0	0	0	0	0	0	0	0	0

LX S EX X-Line EX SX X-Line SX X-Line SX SXP X-Line SXP X-Line SXP

Exterior

Automatic LED dual projector headlights w/High Beam Assist ¹⁸	٠	٠	٠	٠	٠	٠	٠	٠	٠	٠
LED Daytime Running Lights	•	٠	٠	٠	٠	٠	٠	٠	٠	٠
LED fog lights	_	—	—	—	٠	٠	٠	٠	٠	٠
LED rear taillights	—	—	٠	٠	٠	٠	٠	٠	٠	٠
X-Line/X-Pro exclusive black headlight & fog light bezels	-	_	-	٠	_	٠	٠	_	٠	٠
Body-color w/silver accent front & rear bumpers	٠	٠	٠	_	٠	_	—	٠	_	_
X-Line/X-Pro exclusive body-color front & rear bumpers	_	_	_	٠	_	٠	٠	_	٠	•
Black grille w/satin chrome surround	٠	٠	٠	_	٠	_	_	٠	_	_
X-Line/X-Pro exclusive grille design	_	_	—	٠	_	٠	٠	_	٠	٠
Satin chrome window surround & lower door trim	٠	•	٠	_	٠	_	_	٠	_	_
Dark metallic window surround & lower door trim	_	_	_	٠	_	٠	٠	_	٠	٠
Body-color, heated exterior mirrors w/turn signal	٠	٠	٠	٠	٠	٠	٠	٠	٠	٠
Power-folding exterior mirrors	_	_	٠	٠	٠	٠	٠	٠	٠	٠
Acoustic-laminated front windshield	٠	٠	٠	٠	٠	٠	٠	٠	٠	٠
Acoustic-laminated front windshield & front door windows	_	_	٠	٠	٠	٠	٠	٠	٠	٠
Single, power tilt & sliding sunroof	_	0	٠	٠	_	_	_	_	_	—
Dual sunroofs, front power tilt & sliding/rear fixed glass	_	_	_	_	٠	٠	٠	٠	٠	٠
Low-profile satin chrome roof rails	_	_	0	—	٠	_	_	٠	_	—
Low-profile silver paint roof rails	_	٠	٠	_	_	_	_	_	_	—
X-Line/X-Pro exclusive gloss black high-mounted roof rails	_	_	_	٠	_	٠	٠	_	٠	٠
Smart Power Liftgate w/auto-close function	_	_	٠	٠	٠	٠	٠	٠	٠	٠
18-in. silver finish alloy wheels	٠	—	—	_	_	_	_	_	_	—
X-Pro exclusive 18-in. black finish alloy wheels	_	_	_	_	_	_	٠	_	_	٠
20-in. black w/machined-finish alloy wheels	_	٠	•	_	٠	_	_	٠	_	_
X-Line exclusive 20-in. black finish alloy wheels	_	_	_	٠	_	٠	_	_	٠	_
18-in. rear-mounted temporary spare wheel & tire	٠	٠	٠	٠	٠	٠	٠	٠	٠	٠

Interior

4.2-in. TFT meter cluster display	٠	•	•	•	_	_	_	_	_	-
12.3-in. touch-screen Navigation ³ display	٠	٠	٠	٠	٠	٠	٠	٠	٠	•
Wi-Fi Hotspot & multi-device <i>Bluetooth®19</i> streaming	٠	٠	٠	٠	٠	٠	٠	٠	٠	٠
Dual Curved Integrated Display w/12.3-in. meter cluster display ³	_	—	_	_	٠	٠	٠	٠	٠	٠
10-in. LCD Head-Up Display ³	_	_	_	_	_	_	_	٠	٠	٠
Smart Key w/remote engine start ¹³ via key fob	٠	٠	٠	٠	٠	٠	٠	٠	٠	٠
Digital Key 2 Touch ¹³	_	_	_	_	٠	٠	٠	٠	٠	٠
6-speaker audio system	٠	٠	٠	٠	_	_	_	_	—	_
Harman Kardon® 10-speaker premium audio system	_	_	_	_	٠	٠	٠	٠	٠	٠
Kia Connect ¹⁰	٠	٠	٠	٠	٠	٠	٠	٠	٠	٠
Apple CarPlay ^{®4} integration	٠	٠	٠	٠	٠	٠	٠	٠	٠	٠
Android Auto ^{™11}	٠	٠	٠	٠	٠	٠	٠	٠	٠	٠
8-passenger seating w/Slide & Fold 2nd row	٠	_	٠	_	_	_	_	_	_	_
7-passenger seating w/2nd-row captain's chairs	_	٠	0	٠	٠	٠	٠	٠	٠	٠
Tri Zone — Full Automatic Temperature Control	٠	٠	٠	٠	٠	٠	٠	٠	٠	٠
Painted metallic dash & door trim inlays	٠	٠	_	_	_	_	_	_	_	_
Woodgrain dash & door trim inlays	_	_	٠	٠	٠	٠	٠	٠	٠	٠
SynTex seating materials	٠	٠	_	_	_	_	_	_	_	_
Leather seat trim	_	_	٠	٠	٠	٠	٠	_	_	_

LX S EX X-Line EX SX X-Line SX X-Line SXP SXP X-Line SXP X-Pro SXP

- - - - • • •

 $- \bullet \bullet \bullet - - - - - -$

-- \bullet \bullet \bullet \bullet \bullet \bullet \bullet \bullet

- - - - \bullet \bullet \bullet \bullet \bullet

- - - - \bullet \bullet \bullet \bullet \bullet \bullet

 $- \bullet \bullet \bullet \bullet \bullet \bullet \bullet \bullet \bullet \bullet$ -- \bullet \bullet \bullet \bullet \bullet \bullet \bullet

- - - - - • • •

-- \bullet \bullet \bullet \bullet \bullet \bullet \bullet \bullet

• • • • • • • • • •

 \bullet \bullet - - - - - - -

- - - - \bullet \bullet \bullet \bullet \bullet \bullet

- - - - - • • •

.

- \circ \bullet \bullet \bullet \bullet \bullet \bullet \bullet

- - - - \bullet \bullet \bullet \bullet \bullet \bullet

 $- \bullet \bullet \bullet \bullet \bullet \bullet \bullet \bullet \bullet \bullet$

.

- - \bullet \bullet \bullet \bullet \bullet \bullet \bullet \bullet

• • • • • • • • •

- - - - - \bullet \bullet \bullet - - - - • - - •

Specifications Engine

Engine							
Туре	6-cylinder, alumir	num block & head					
Valve gear	DOHC w/Dual CV	VT					
Horsepower	291 hp @ 6,000 r	om					
Torque	262 lbft. @ 5,200) rpm					
Transmission	Electronically cor	trolled 8-speed automatic					
AWD (optional)	Active On-Demar	d AWD [†]					
Towing capacity	Up to 5,500 lb. (s	ee Owner's Manual) ²					
Body & Chassis							
Body type	Steel unibody w/l	ibody w/Iso-Structure™ construction					
Front suspension	Independent, Ma stabilizer bar	Pherson struts, coil springs,					
Rear suspension	Independent, mu	ti-link, stabilizer bar					
Tires & Brakes							
Tire size		R18 (LX, X-Pro SX, X-Pro SXP) R20 (S, EX, X-Line EX, SX, X-Line SX, X-Line SXF					
Brake type	Dual-diagonal, sp	ual-diagonal, split-circuit, power-assisted braking					
Front/rear	13.4-in. ventilated	l disc/12.0-in. solid disc					
2023 EPA-Estimated Fuel Eco	onomy ²¹						
	FWD	AWD					
City/Highway/Combined MPG	20/26/23	18/24/21					

18.8

18.8

City/Highway/Combined MPG Fuel tank capacity (gallons)

Kia Drive Wise¹⁴

Interior (continued)

10-way power driver's seat

Premium Nappa leather seat trim

Manual 2nd-row window shades

Manual day & night rearview mirror

Full-display digital rearview mirror

64-color cabin mood lighting

10-watt wireless phone charger⁵

110V inverter, 2nd-row center console

110V inverter, passenger-side cargo area

Automatic day & night rearview mirror

8-way power driver's seat w/2-way lumbar support 8-way power passenger's seat w/2-way lumbar support

4-way active anti-fatigue driver lumbar support

Heated & ventilated 2nd-row captain's chairs7

Driver's & front passenger's tri-level heated seats7

Driver's & front passenger's tri-level ventilated seats

Cargo area remote folding button for 2nd-row seats

Automatic day & night rearview mirror w/HomeLink®20

5 USB-C charge ports (1x front, 2x 2nd row, 2x 3rd row)

Additional USB-C charge port in front center console

3 12V power ports (1x front, 1x 2nd row, 1x 3rd row)

Driver Talk voice amplification via rear speaker

LED interior cabin lighting, including cargo area

Forward Collision Warning ¹⁴	٠	٠	•	٠	٠	٠	٠	٠	٠	٠
Forward Collision-Avoidance Assist w/Pedestrian/Cyclist Detection & Junction Turning ¹⁴	٠	•	•	•	•	•	•	•	•	•
Forward Collision-Avoidance Assist w/Junction Crossing, Lane Change Oncoming/Side & Evasive Steering Assist ¹⁴	_	_	_	_	•	•	•	•	•	•
Lane Departure Warning ¹⁴	٠	٠	٠	٠	٠	٠	٠	٠	٠	٠
Lane Following Assist ¹⁴	•	٠	٠	٠	٠	٠	٠	٠	٠	٠
Lane Keeping Assist ¹⁴	٠	٠	٠	٠	٠	٠	٠	٠	٠	٠
Highway Driving Assist 2 ¹⁷	_	_	_	_	٠	٠	٠	٠	٠	٠
Navigation-based Smart Cruise Control w/Stop & Go — Curve ¹⁴	٠	•	•	•	•	•	•	•	•	•
Smart Cruise Control — Machine Learning ¹⁴	_	_	_	_	٠	٠	٠	٠	٠	٠
Intelligent Speed Limit Assist ¹⁴	٠	•	•	٠	٠	٠	٠	٠	٠	٠
Rear View Monitor w/Parking Guidance ¹⁴	٠	٠	•	٠	٠	٠	٠	٠	٠	٠
Surround View Monitor w/3D View ¹⁴	_	_	_	_	٠	٠	٠	٠	٠	٠
Parking Distance Warning — Reverse ¹⁴	٠	٠	•	٠	٠	٠	٠	٠	٠	٠
Parking Distance Warning — Forward ¹⁴	_	_	_	٠	٠	٠	٠	٠	٠	٠
Parking Collision-Avoidance Assist — Reverse ¹⁴	_	-	_	_	٠	٠	٠	٠	٠	٠
Rear Cross-Traffic Collision-Avoidance Assist ¹⁴	٠	٠	•	٠	٠	٠	٠	٠	٠	٠

Safaty 16

Safety ¹⁶										
Dual front advanced airbags ¹⁶	•	•	•	•	•	•	•	•	•	•
Driver's knee airbag ¹⁶	٠	٠	٠	٠	٠	٠	٠	٠	٠	•
Dual front seat-mounted side airbags ¹⁶	•	٠	٠	٠	٠	٠	٠	٠	٠	•
Dual 2nd-row side airbags ¹⁶	•	٠	٠	٠	٠	٠	٠	٠	٠	٠
Side curtain airbags (1st, 2nd & 3rd rows) ¹⁶	•	٠	٠	٠	٠	٠	٠	٠	٠	٠
Rollover sensor	•	٠	٠	٠	٠	٠	٠	٠	٠	•
3-point seat belts for all seats	•	٠	٠	٠	٠	٠	٠	٠	٠	٠
Front seat-belt pretensioners	٠	٠	٠	٠	٠	٠	٠	٠	٠	٠
Anti-lock Braking System w/4-wheel disc brakes	•	٠	٠	٠	٠	٠	٠	٠	٠	٠
Vehicle Stability Management	•	٠	٠	٠	٠	٠	٠	٠	٠	٠
Electronic Stability Control	•	٠	٠	٠	٠	٠	٠	٠	٠	٠
Hill-start Assist Control	•	٠	٠	٠	٠	٠	٠	٠	٠	•
Downhill Brake Control	٠	٠	٠	٠	٠	٠	٠	٠	٠	•
Individual Tire Pressure Monitoring System	٠	٠	٠	٠	٠	٠	٠	٠	٠	٠
Lower Anchors and Tethers for Children (LATCH), 3 total	٠	٠	٠	٠	٠	٠	٠	٠	٠	•



AWD Package

Active On-Deman Heated steering wh

Sunroof Packa

Single, power tilt & LED interior lighting

Captain's Chai

2nd-row sliding & Satin chrome roof


Tow Package

Self-leveling rear s Trailer hitch

Dimensions								
Wheelbase		114.2 in.						
Track	Front	67.2 in.						
	Rear	67.6 in.						
Length		196.9 in.						
Width		78.3 in.						
Height	w/o roof rails (LX)	68.9 in.						
	w/roof rails (S/EX/SX/SXP)	69.3 in.						
	w/roof rails (X-Line/X-Pro)	70.5 in.						
Ground clearance	(LX/S/EX/SX/SXP)	8.0 in.						
	(X-Line/X-Pro)	8.4 in.						
Approach/departu	re angle							
	(LX/S/EX/SX/SXP)	17.0 degre	es/22.4 degre	es				
	(X-Line)	17.7 degree	es/23.0 degre	es				
	(X-Pro)	17.9 degre	es/23.2 degre	es				
Headroom (front/m	niddle/rear)							
	w/o sunroof	40.9 in./40.2 in./38.1 in.						
	Single sunroof	39.5 in./40.2 in./38.1 in.						
	Dual sunroof	39.5 in./38.8 in./37.8 in.						
Shoulder room (front/middle/rear)		61.6 in./61.2 in./55.3 in. (middle row: 59.9 in. w/rear side-window sunshades)						
Legroom (front/mie	ddle/rear)	41.4 in./42	.4 in./31.4 in.					
Hip room (front/mi	ddle/rear)	58.9 in./58	3.0 in./43.7 in.					
Cargo volume	Behind 1st row	87.0 cu. ft.						
	Behind 2nd row	46.0 cu. ft.						
	Behind 3rd row	21.0 cu. ft.						
Total interior volum	ie	178.1 cu. ft.						
Curb weight		8-passeng	ger					
		FWD		AWD				
	Minimum	4,134 lb.		4,325 lb.				
	Maximum	4,248 lb.		4,439 lb.				
	GVWR	5,776 lb.		5,917 lb.				
Curb weight		7-passeng	jer					
		FWD	AWD	X-Line	X-Pro			
	Minimum	4,169 lb.	4,301 lb.	4,378 lb.	4,455 lb			
	Maximum	4,381 lb.	4,524 lb.	4,524 lb.	4,522 lb			
	GVWR	5,776 lb.	5,917 lb.	5,917 lb.	5,917 lb.			

e (LX, S, EX, SX)
nd all-wheel drive [†]
wheel ⁷ (N/A on LX, S)
cage (S)
& sliding sunroof
ing
airs Package (EX)
reclining captain's chairs
frails
(EX requires 2nd-row captain's chairs, SX, SXP)
suspension

Exterior colors



Interior colors



Endnotes

1. Warranties include 10-year/100,000-mile powertrain and 5-year/60,000-mile basic. All warranties and roadside assistance are limited. See retailer for warranty details. 2. Towing requires additional equipment. See Owner's Manual for towing capacity, additional instructions, and warnings. Always use caution while towing. 3. Distracted driving can result in a loss of vehicle control. When operating a vehicle, never use a handheld device or vehicle system that takes your focus away from safe vehicle operation. Navigation is for information purposes only, and Kia does not make any warranties about the accuracy of the information. 4. Apple, the Apple logo, App Store, Apple CarPlay, and iPhone are trademarks of Apple Inc., registered in the U.S. and other countries. 5. Charging system only works with select devices. Refer to the vehicle's Owner's Manual for warnings and instructions. 6. Comparison claims based on mid-size SUV-class segmentation using manufacturer-supplied data as of July 2022. 7. Use extreme caution when using seat warmers or heated steering wheel to avoid burns. Refer to the Owner's Manual for more safety information. 8. Cargo comparison based on 2023 Telluride versus 2023 Range Rover SE LWB, cargo capacity (cu. ft.) behind second- and third-row seats. 9. Harman Kardon is a registered trademark of Harman International Industries, Inc. 10. Purchase/lease of certain 2023 and newer Kia vehicles with Kia Connect includes a complimentary 1-year subscription to the Kia Connect Ultimate package, starting from new vehicle retail sale/lease date as recorded by the dealer. After your complimentary 1-year Kia Connect subscription expires, continued access to the full suite of Kia Connect services available on your Kia will require a paid subscription at the then-current subscription rate or your use of certain Kia Connect features may immediately terminate. Use of Kia Connect is subject to agreement to the Kia Connect Privacy Policy (available at owners.kia.com/us/en/privacy-policy.html) and Terms of Service (available at owners.kia.com/us/en/terms-of-service.html). Kia Connect is transferable to subsequent owner during the original Kia Connect service term. Only use Kia Connect when safe to do so. Kia Access app is available from the Apple App Store or Google Play. Kia America, Inc. reserves the right to change or discontinue Kia Connect at any time without prior notification or incurring any future obligation. Message and data rates may apply. Cellular and GPS coverage are required to use most features. Kia Connect features may vary by model, model year, and trim level. Features, specifications, and fees are subject to change. Kia Connect may be currently unavailable for model year 2023 and newer vehicles sold in Massachusetts; please see www.owners.kia.com for updates on availability. For more on details and limitations, visit kia.com or your authorized Kia dealer. Apple and App Store are trademarks of Apple Inc. Google, Google Play, and logos are trademarks of Google LLC. 11. Google devices are sold separately and require a Wi-Fi internet connection. Google, Android, Google Play, Android Auto, and other marks are trademarks of Google LLC. To use Android Auto on your car display, you'll need an Android phone running Android 6 or higher, an active data plan, and the Android Auto app. 12. Amazon, Alexa, and all related marks are trademarks of Amazon.com, Inc. or its affiliates. Certain Alexa Skills require account linking to use. To learn more, go to https://www.amazon.com/Kia-America/dp/B09NLZDW7S. 13. Remote features require a Kia Connect subscription, a compatible smartphone, and a wireless signal with good coverage to function. Normal cellular service rates may apply. Do not use remote climate control if vehicle is in an enclosed area (e.g., closed garage) or a partially enclosed area without ventilation. Close all doors leading from adjacent living areas to the vehicle area before executing a remote climate control command. If any door or hatch is not closed properly, the remote lock and unlock functions will not work. **14.** These features are not substitutes for safe driving and may not detect all objects surrounding vehicle. Always drive safely and use caution. 15. Safe Exit Assist is not a substitute for one's attention and may not detect all objects surrounding the vehicle. Always pay attention to traffic and to the area around your vehicle when exiting the vehicle. 16. For maximum protection, always wear your seat belt. No system, no matter how advanced, can compensate for all driver errors, driving conditions, and/or injury. 17. Highway Driving Assist 2 only functions on certain federal highways. 18. High Beam Assist does not operate below certain speeds, or in some lighting and driving conditions. Please be aware of your surroundings and exercise proper road etiquette when operating a vehicle using the high beams. 19. The Bluetooth® word mark and logos are registered trademarks owned by Bluetooth SIG Inc., and any use of such marks by Kia is under license. A compatible Bluetooth®-enabled cell phone is required to use Bluetooth® wireless technology. 20. HomeLink® is a registered trademark of Gentex Corporation. 21. Based on EPA estimates. Actual mileage will vary with options, driving conditions, driving habits, and your vehicle's condition.

Kia America, Inc. P.O. Box 52410 Irvine, CA 92619-2410 1-800-333-4KIA

The content in this brochure is based upon information available at the time of printing and is subject to change without notice. Kia America, Inc. makes no guarantees or warranties, either expressed or implied, with respect to the accuracy of the content presented. Please see kia.com for the most up-to-date vehicle information. Vehicles shown include optional equipment, and video and camera screens are simulated. See your Kia retailer or kia.com for details on Kia's available limited warranties. ©2022 Kia America, Inc. Reproductions of this material are prohibited without the expressed written approval of Kia America, Inc.







Scan here to learn mor about Telluride.



Part #: UU230 PM001