







The aluminium trimmed dials with red needles and blue illumination provide a sporty look.

The high quality materials
used in the Lupo are exactly as
you'd expect from Volkswagen.
We ensure that every car is proud
to be part of the Volkswagen
family. Therefore, you'll find
the same high standard of
workmanship and attention to
detail that distinguishes our
larger executive cars. Evidence

of quality is all around. From the fitment of power-assisted steering to all models to the sporty fascia dials trimmed with aluminium and the stylish red needles and blue illumination. The interior has been ergonomically designed to improve your comfort, with every switch readily located.

The steering wheel and driver's

### Interior shown is Lupo E.

seat are adjustable for height. And to ensure smooth seat adjustments, you'll find the front seats mounted on rollers.

Due to the ingenious design

of the Lupo, you'll find no shortage

of headroom, an unusual feature

for a car in the supermini class.



Both sun visors incorporate a vanity mirror.



The practical addition of a third sun visor.





Strengthened square and longitudinal rods ensure greater stability.

When designing a small car, safety is an important element.

The chassis is extremely rigid and is equipped with crumple zones to absorb impact.

The Lupo is a fine example of strength through design. This is evident when driving the Lupo, as its torsional rigidity improves handling and roadholding.



For greater comfort and safety, the front seat belts are height-adjustable.



Rear head restraints provide added protection and a luxurious finish.



The proven safety of anti-lock brakes can be fitted as an optional extra.



Full sized airbags for driver and front passenger are standard.

The Lupo has set an enviable standard amongst the supermini class and, with such an extensive list of safety features, it's easy to see why.

Passive safety features
help minimise injury during
an accident and the Lupo is
equipped with numerous examples.
There are twin airbags and a
strengthened chassis reinforced
with torsional rods and crumple
zones to absorb energy during an
accident. Additional door-mounted
side impact bars provide further
resistance to prevent the door
penetrating the inner cell following
a collision.

The front seat belts can
be adjusted to three height
settings and are also fitted with
pre-tensioners for greater restraint.

For the youngest members
of your family, the Volkswagen
developed Isofix child safety
system provides added protection.
By attaching the Isofix child seat
to pre-installed fixings directly
on the chassis, the seat remains
firmly in place and there's no
need for the lengthy process of
threading seat belts.

As an optional extra you
can choose anti-lock brakes
(ABS) (standard on Sport 1.4 litre
100 bhp and GTI models). This
sophisticated system prevents the
wheels from locking during heavy
or emergency braking, enabling
the Lupo to remain steerable. In
conjunction with ABS, Electronic
Brake-pressure Distribution (EBD)
constantly monitors the speed at
which each wheel is slowing and
redistributes the braking effort
accordingly. The result is even
shorter stopping distances.



Thanks to Volkswagen's

advanced engineering, the engines

available for the Lupo are

particularly efficient, economical

and smooth running.

There are four petrol engines – a 1.0 litre 50 bhp, a 1.4 litre 75 bhp, also available with an automatic transmission, a 1.4 litre 16V 100 bhp and the performance orientated 1.6 litre 16V that drives the Lupo GTI. This exceptional engine delivers 125 bhp and powers the Lupo GTI from 0 - 62 mph in just 8.3 seconds and on to a top speed of 127 mph, where the law permits.

The impressive 1.6 litre 16V 125 bhp engine powers the Lupo GTI.

Few small cars offer a diesel
equipped with a turbocharger –
but the Lupo does. Its 1.4 litre
TDI PD 75 bhp engine delivers a
superb blend of performance and
economy. It can take you from
0 - 62 mph in just 12.3 seconds,
but can still achieve 78.5 mpg
on the Extra-urban cycle\*.

You can also choose a


1.7 litre diesel, available for the
E and S, which generates 60 bhp
and is capable of 78.5 mpg on
the Extra-urban cycle\*.

\* According to EU Directive 99/94.

Please see pages 56 and 57 for fuel
consumption figures.





The sporty 1.4 litre 16V engine delivers an impressive 100 bhp.



The power of a turbo with the economy of a diesel: the 1.4 litre TDI 'Pumpe Düse'.











The added strength from laser welding techniques.



A precise panel fit is the mark of quality.



A protective lip prevents damage to the paintwork when using the boot.

A car is only as good as its individual components. That's why the Lupo is constructed with meticulous detail, using parts that have passed the most rigorous quality control procedures.

The ultimate testament of quality is a 12-year anti-corrosion warranty – thanks to zinc coating throughout the bodywork.

Such attention to detail is also evident in the body panels themselves. Built within precise tolerances, it allows adjoining panels to meet with the smallest of margins. The benefits are numerous; less wind resistance improves fuel consumption and greater body rigidity helps to improve roadholding.

Such body strength is also achieved through laser welding techniques. This not only improves stability in a crash scenario, but also ensures that joints are less likely to loosen over time.

With so many benefits, the Lupo

will always be the right choice.





## The Lupo E.

The interior of the Lupo is inspirational. Not only do the fabrics portray the Lupo's cheerful character, it's also extremely comfortable.

The front seats, for example, are mounted on rollers, so adjustment is both smooth and effortless. The seats themselves are ergonomically contoured to provide exceptional support and include front and rear head restraints. So whether you're tackling a twisting road or a long drive, you'll appreciate the comfort and security they provide.

All models have power
steering and you can adjust the
driver's seat and steering wheel
for height, to help achieve a
comfortable driving position.

For a small car you'll find the rear seats perfect when you need to carry additional passengers. Or, perhaps, more luggage? With a two seater rear configuration that splits 50:50, you have the utmost adaptability.

The attractive 'Strike' design interior is available in Black or Flannel Grey to complement your choice of exterior colour.


You'll also find plenty
of storage space for your travel
essentials, such as the door
storage nets or the lower
dashboard shelf, whilst the
practical cup holder is ideal
for long journeys.



To achieve the most comfortable driving position, the steering wheel is height-adjustable.



As standard, the driver's seat is height-adjustable.







Manual opening rear windows are standard on the Lupo S.

## The Lupo S.

If you're seeking small car convenience with larger car comforts, look no further than the Lupo S.

You only have to see the
'Plaza' trim to realise the Lupo S
is an exception in its sector –
one that exudes quality.

There's an extensive list of standard equipment including body-coloured door mirrors, side bump strips and door handles, central locking, electric front windows and 'easy entry' seats that allow quicker access to the rear seats.

And don't forget the features
that are standard on every Lupo,
like folding rear seats, a third
central sun visor, vanity mirrors
on both the driver and front
passenger sun visors and a 'Beta'
security coded radio/cassette
player ('Gamma' on GTI).





Front fog lights and heated windscreen washer jets are available as an optional extra.





## The Lupo Sport.

Its combination of size,
weight distribution and power
makes the Lupo Sport extremely
swift and agile. It also ensures
it's great fun to drive.

you can choose either a petrol or diesel engine. The 1.4 litre 16 valve petrol engine develops 100 bhp and that's enough power to accelerate the Lupo Sport from 0 - 62 mph in just 10 seconds on its way to a top speed of 116 mph, where the law permits.

Alternatively, the 1.4 litre
75 bhp TDI PD combines the power
of a turbo with the economy of a
diesel and achieves 0 - 62 mph in
12.3 seconds, whilst achieving
64.2 mpg on the Combined cycle\*.

As you'd expect with a

Volkswagen, a number of safety
features are built in, ABS brakes
with EBD are fitted as standard on
petrol versions (optional on Sport
TDI PD). Externally, its sporty
character is underlined with
'Kyalami' 14 inch alloy wheels
with anti-theft wheel bolts and
front fog lights complete with
heated windscreen washer jets.

Stylish black interwoven
velour upholstery has been
used on the seats and the
door trims which complements
the individual appeal that
characterises the Lupo Sport.

\* According to EU Directive 99/94.

Please see pages 56 and 57 for fuel
consumption figures.




Stylish 'Kyalami' 14" alloy wheels with 185/55 tyres are standard on the Sport.



A single chrome centre exhaust is exclusive to the Sport (not available on TDI PD).

Interior shown is Sport with optional single CD player.





## The Lupo GTI.

Since Volkswagen created a motoring revolution in 1976 with the launch of the first GTI, only a select few models have displayed these prestigious letters. Sharing performance, roadholding and a dynamic driving experience, every GTI has worn the badge with pride. The Lupo is no exception.

The secret of the Lupo GTI's performance capability is a combination of engine efficiency and a lightweight construction. Its 16 valve engine features variable valve timing on the inlet camshaft, leading to a flatter torque curve. It generates a torque of 152 Nm at just 3,000 rpm, providing good pulling power, even at low engine revolutions. Weight is a crucial factor and the Lupo GTI totals just 1015 kg. This is achieved by making the bonnet, doors and wheel arches from lightweight aluminium.

To match such performance, the Lupo GTI is equipped with disc brakes all round, ventilated at the front, and ABS with Electronic Brake-pressure Distribution.

With the Lupo GTI, performance is not at the expense of fuel efficiency. A top speed of 127 mph (where law permits) and 0 - 62 mph in 8.3 seconds are complemented by a Combined fuel consumption figure of over 38 mpg\*.

Externally, the Lupo GTI possesses distinctive styling. Flared wheel arches, side skirts, a deep front sill, a spoiler bumper with integrated air inlets and mesh grille combine to provide great presence. Its aesthetic exterior is completed with 'Bathurst' 15 inch alloy wheels,

Xenon headlights, a rear roof spoiler, centrally mounted chrome twin exhaust tailpipe and a GTI badge. This stunning exterior can be finished in Black, Tornado Red, Metallic Reflex Silver or Raven Blue, and Pearl Effect Grey Anthracite.

The performance theme continues inside with front sports seats, leather rimmed three-spoke steering wheel, black headlining, black or red/black interwoven velour upholstery, aluminium foot pedals and a 'Gamma' radio/cassette player with 8 speakers.

\* According to EU Directive 99/94. Please see pages 56 and 57 for fuel consumption figures.



The slick, 6 speed transmission is capped by a stylish aluminium gear knob.



The mesh front grille enhances the sporty appearance of the GTI.





ABS brakes are a proven success as they prevent the wheels from locking. Even on poor road surfaces, they enable the vehicle to remain steerable during heavy braking.

The added safety of ABS brakes is optional on E, S and Sport TDI PD and is standard on Sport and GTI.

The Open Air module is the cost-effective way of sampling the fun of a cabriolet. At the touch of a button the large fabric sunroof folds neatly back to unleash the thrill of an open top. To reduce internal wind noise, it comes with a fixed aerodynamic roof spoiler. Available on all models except GTI.



The large fabric sunroof folds neatly back at the touch of a button.

Model shown is the Lupo E with optional 'Kyalami' alloy wheels.

In the unfortunate event of an accident involving a side impact of sufficient severity, the side airbag will inflate within milliseconds. Designed to protect the thorax region (upper body) and the pelvis from lateral bruising, only the airbag on the side of the impact will inflate.



Side airbags provide greater protection for the driver and front seat passenger.

The fully automatic

operation of the electric sunroof

allows you to open or close the

sunroof to a desired setting

in one swift action. It comes

complete with silicone-damped

grab handles and is available

as an option on all models.



The electrically operated sunroof has a 'one-touch' open/close facility.

Alternative wheel designs are a simple way to personalise your Lupo.

For E and S models you can choose either the classic design of the 14 inch steel wheels or the stylish addition of 14 inch alloy wheels.



Stylish 'Kyalami' 14" alloy wheels with 185/55 tyres, optional on E and S models.



The elegant finish of 14" steel wheels with 185/55 tyres, optional on E and S models.



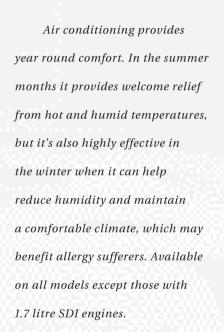
The optional heated seats have adjustable temperatures.

Optional black leather upholstery perfectly complements the unique interior of the Lupo. The optional leather upholstery pack includes leather rimmed steering wheel, gear knob, gaiter (not auto), handbrake grip and individually heated front sports seats with five preset temperature settings.



Sumptuous black leather upholstery with heated front sports seats is optional on S, Sport and GTI models.

The convenience of electric front windows and central locking is standard on the Lupo S, Sport and GTI models. For a small price, it can also be enjoyed on the Lupo E.



The single CD player is compatible with both the 'Beta' or 'Gamma' radio/cassette players and fits neatly into the space underneath. Available as an option on all models.



The convenience of electric front windows and central locking.



windows for improved ventilation are optional on E and standard on S models only.



The optional CFC-free air

conditioning has an air circulation

switch to boost performance.



Clear and simple. The single CD player.





5 Star Raceline 6J x 14.

Part No. 1H6 071 494 666



Starlite 7J x 14.

Part No. 6X0 071 499 666



Sport Räder Qualifier 6J x 14. Part No. 601 VAG 267



5 Star Softline 5½J x 13.

Part No. 6NO 071 496 666



Mesh front grille.

Part No. 6X0 071 550

Not suitable for GTI.

### Sports accessories

Whether for aesthetic appeal or greater practicality, the Volkswagen accessories range could have the answer for those who desire something extra.

All items are specifically designed for Volkswagen models to ensure a harmonious fit.

If you seek maximum

performance from your

Volkswagen, the sports range

is sure to appeal. The lowered

suspension\* (Part No. 6X0 071 676)

gives extra rigidity whilst cornering

at speed. For a distinctive look, you

Wooden gear knob.

Not suitable for GTI.

Part No. 1J0 064 225 B



Rear roof spoiler.

Part No. 6X0 071 645 9AX

Only suitable for vehicles from

Chassis No. 6XZYW013500.

Not suitable for vehicles with

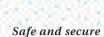
Open Air module.

can choose from a range of alloy wheels, and our anti-theft wheel bolts (Part No. ZGB 6N0 071 591) will help keep them securely in place.

In addition there is a mesh front grille\* to further enhance the external appearance.

All products in the range are manufactured to the highest quality assurance standards insisted on by Volkswagen.

\* Not suitable for GTI.



Volkswagen is at the industry forefront when it comes to safety and security. We are amongst the first manufacturers to fit the Isofix child safety system that holds a child seat, through 2 position fixing points, to the vehicle's chassis. This not only ensures greater rigidity, but reduces the time to fit a child seat because there's no need for threading seat belts.



Bobsy G1-3 suitable for children of approx. 9 months to 12 years or a weight of 9-36 kg. Part No. 000 019 902 B

For additional safety
when travelling, there is a dog
restraint to help keep your pets
under control.

Security is also high on the priority list, with good protection offered through advanced alarm systems.



Bobsy G3 booster seat with
removable back. Suitable for
children of approx. 4 to 12 years
or for a weight of 17-36 kg.
Base Part No. 000 019 904 B
Sleep support Part No. 000 019 905 B



Bobsy G1 ISOFIX DUO, the second generation of Isofix systems. The standardised fixing facility guarantees simple installation and ensures a firm connection between child seat and vehicle – your child is given optimum protection during every journey. Naturally the Isofix can be fastened with a three-point seat belt when changing vehicles. Part No. 00V 019 909



Please note the head restraints shown are for 1999 model year.

2003 model year head restraints are tubular, not solid.





Ski/Snowboard holder.

Maximum 4 pairs skis/2 snowboards.

Part No. 3B0 071 129

Maximum 6 pairs skis/4 snowboards.

Part No. 3B0 071 129 A



short-term travel requirements, the extensive range of touring accessories is designed to solve your problems. The roof systems are typical of Volkswagen's attention to detail; they have been wind tunnel tested and

quick release catches make fitment and removal a fast and simple process.

There is a range of attachments for the roof bars including a lockable bicycle holder, a roof box, surfboard holder and two sizes of ski/snowboard holder.



Part No. 6X0 092 155

Towbar electrics.

Detachable towbar (excludes electrics).

7-pin electrics. Part No. 6X0 055 203 G

13-pin electrics. Part No. 6X0 055 204 G

Not suitable for models with centre exhaust.

Roof box – 350 litres. Part No. 00H 071 350 S



Front-loading CD player.
Part No. 1J0 057 119 C

### Serious hi-fi

Volkswagen offers an audio range for the Lupo that includes a front-loading CD player. You can also choose upgraded speakers
(Part No. 6X0 051 608) to enhance acoustics (not suitable for GTI).

With increasingly sophisticated electronics, it's worth remembering that, when fitted by your Volkswagen retailer, you are assured of compatibility with vehicle systems and quality of installation.



As a Volkswagen owner, we appreciate that you'll want to maintain your car in first-class condition.

So to help restrict dirt

and damage, you'll find a wide

selection of products that offer

the highest level of protection.

Consider the contoured mudflaps

designed for individual models

to ensure correct positioning

and ease of fitment.




Dog restraint.
Part No. 861 VAG 597



Contoured mudflaps.

Front Part No. 6X0 075 111 A

Rear Part No. 6X0 075 101



Carpet mats (shown with red trim).

Available in slate or slate with red, yellow, blue or green trim.

Part No. Depends on colour.

In addition, the range of
carpet mats, trimmed in colours
to match the car's interior, rubber
mats and loadliners are a fast
and effective way to remove
unwanted mud and stones from
your car's interior and, in the
process, prevent wear and tear
to the original carpets. Please
consult your retailer for part
numbers for the carpet mats.



Flexible loadliner.
Part No. 6H0 061 160




Headlight protectors.

Part No. 998 VAG 438

Please note the head restraints shown are for 1999 model year.

2003 model year head restraints are tubular, not solid.





Jazz Blue (1D)

Grey Anthracite (F8)

Please note: The print processes do not allow exact reproduction of the paint colour.

For further details, please contact your Volkswagen retailer.

<sup>\*</sup> Black, Metallic and Pearl Effect paint are optional at extra cost.

<sup>&</sup>lt;sup>1</sup> Raven Blue Metallic 5Z is only available on GTI models.




Flannel Grey (BA)



Black (BB)


S 'Plaza' cloth




Black/Black (HJ)



Flannel Grey/Grey (HK)




Red/Black (HL)



Blue/Flannel Grey (HM)

Sport, GTI Interwoven velour



Black (UX)



Red/Black (UZ)<sup>1</sup>

S, Sport, GTI Optional leather sports seats



Black (TL)

Please note: The print processes do not allow exact reproduction of the upholstery colour.

For further details, please contact your Volkswagen retailer.

<sup>&</sup>lt;sup>1</sup> Not available on Sport models.

						ි •		een 2U		Metallic 52*	Netalli	V Anthracile Pearl Effe	
Seat upholstery		$C_{qp_{m{e}t_{m{s}}}}$	Dashboard	Black Al*	$C_{\alpha n d f}$ $W_{hii_{rig}}$	Tornado Red C2	rellow 15	Fanlasia Green	Soft Blue 37	Raven Blue Metallic 5	Reflex Silver	Grey Anthr	Jazz Blus
'Strike' cloth													
Flannel Grey	BA	Grey	Black			•	•	• • • •	-		•	•	-
Black	BB	Black	Black	•		•	•	•	•		•	•	•
'Plaza' cloth								2500					
Black/Black	HJ	Black	Black				•	•					
Flannel Grey/Grey	HK	Grey	Black										
Red/Black	HL	Black	Black									0	
Blue/Flannel Grey	HM	Grey	Black	•					•	-	•	•	•
ort – Interwoven velour													
Black	UX	Black	Black	•	•	•	•		•	200		••	•
– Interwoven velour													
Black	UX	Black	Black				1000			•		•	
Red/Black	UZ	Black	Black	•		•							
port, GTI – Optional leather s	ports seats									1.5			
Black	TL	Black	Black	0		0				$\bigcirc^{I}$	0	0	
en Air – Electric full folding su	nroof												
Black	PS			0	0	0	0	0	0		0		0

<sup>•</sup> Standard • Optional at extra cost - Not available

¹Raven Blue Metallic 5Z is only available on GTI models.

Please note: \* Black, Metallic and Pearl Effect paint are optional at extra cost.

## Technical specification.

		E, S	Sport	GTI	E, S	Sport
	1.0 litre 50 bhp	1.4 litre 75 bhp	1.4 litre 100 bhp	1.6 litre 125 bhp	1.7 litre SDI 60 bhp	1.4 litre TDI PD 75 bhp
Engine:						
	Front in-line transverse	ly mounted. Hydraulic mai	ntenance-free tappets.	Front transversely mounted.	Front in-line transversely mounted.	Front transversely mounted.
	Electrically driven, ther	mostatically controlled cool	ing fan,	4 cylinder in-line – petrol, cast iron	Hydraulic maintenance-free tappets.	3 cylinder in-line – diesel, alloy
	Light alloy cross flow cy	linder head with belt driver	n double overhead	cylinder block, alloy cylinder head	Electrically driven, thermostatically	cylinder block and cylinder head
	camshaft (single on 1.0	litre 50 bhp)		with double overhead camshaft	controlled cooling fan. Light alloy	with single overhead camshaft
					cross flow cylinder head with belt	tig in the second section
					driven single overhead camshaft	
	Manual	Manual Automatic	Manual	Manual	Manual	Manual
Number of valves	2 per cylinder	4 per cylinder	4 per cylinder	4 per cylinder	2 per cylinder	2 per cylinder
Cubic capacity, ltrs/cc	1.0/999	1.4/1390	1.4/1390	1.6/1598	1.7/1716	1,4/1422
Bore/stroke, mm	67.1/70.6	76.5/75.6	76.5/75.6	76.5/86.9	79.5/86.4	79.5/95.5
Max. output, kw/bhp	37/50	55/75	74/100	92/125	44/60	55/75
at rpm	5000	5000	6000	6500	4200	4000
Max. torque, lbs.ft/Nm	63/86	92/126	92/126	112/152	84/115	144/195
at rpm	3000-3600	3800	4400	3000	2200-3000	2200
Compression ratio	10.7 : 1	10.5 : 1	10.5 : 1	11.5 : 1	19.5 : 1	19.5 : 1
Induction	Electronic multipoint	Electronic multipoint	Electronic multipoint	Electronic multipoint	Direct injection	Direct injection
	fuel injection system	fuel injection system	fuel injection system	fuel injection system		turbocharger with intercooler
Exhaust emission control	Catalytic converter	Catalytic converter	Catalytic converter	Catalytic converter	Catalytic converter	Unregulated catalyst
Fuel grade, minimum	95/91 RON¹ Unleaded	95/91 RON¹ Unleaded	95/91 RON¹ Unleaded	95/91 RON¹ Unleaded	Diesel	Diesel
Battery, V/A (Ah)	12/175 (36)	12/220 (44) 12/280 (60)	12/220 (44)	12/280 (60)	12/330 (61)	12/330 (61)
Alternator, amps	70	70 70	70	70	90	120
Transmission:						
	Front wheel drive	Front wheel drive	Front wheel drive	Front wheel drive	Front wheel drive	Front wheel drive
Gearbox	5 spd man	5 spd man 4 spd auto	5 spd man	6 spd man	5 spd man	5 spd man
Performance (with half payload):						
Top speed, mph (km/h)						
(where law permits)	94 (152)	106 (172) 104 (168)	116 (188)	127 (205)	97 (157)	106 (170)
Acceleration, secs 0 - 62 mph	17.7	12.0 13.9	10.0	8.3	16.8	12.3
ABI insurance group	2	3 3	6	H	3	4
Environmental information:						
Official fuel consumption acco	rding to EU Directive 00/04					
mpg/ltr per 100 km	raing to LO Directive 33/34				· 10.4 (1.4 (1.4 (1.4 (1.4 (1.4 (1.4 (1.4 (1	
Urban	36.2/7.8	32.5/8.7 28.0/10.1	29.4/9.6	26.9/10.5	47.9/5.9	49.6/5.7
					78.5/3.6	78.5/3.6
Extra-urban Combined	60.1/4.7		54.3/5.2	50.4/5.6	64.2/4.4 =	
Fuel tank capacity, galls/ltrs	48.7/5.8 7.5/34	44.8/6.3 38.7/7.3 7.5/34 7.5/34	41.5/6.8 7.5/34	38.2/7.4 7.5/34	7.5/34	64.2/4.4 7.5/34
Official CO <sub>2</sub> emission, g/km*	7.5/34 139	7.5/34 7.5/34 151 175	7.5/34 163	7.5/34 178	7.5/54 119	7.5/34 119
aunu al autoramente iznatza e conceptación					73.0	
Noise, dB	72.5	72.5 71.0	73.0	74.0	13.0	73.0

<sup>&</sup>lt;sup>1</sup>91 RON may be used, however, with a slight reduction in output.

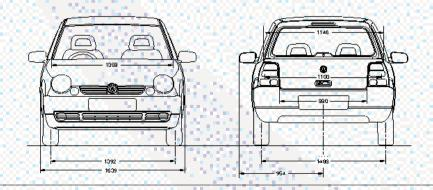
Specifications subject to change without notice, Information correct as at 1 May 2002. Please note: All data subject to manufacturer's tolerances.

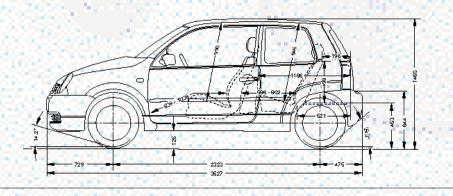
<sup>\*</sup> Please see page 63 for CO<sub>2</sub> emission details.

## Technical specification.

	E	E, S	Sport	GTI	E, S	Sport				
	1.0 litre 50 bhp	1.4 litre 75 bhp	1.4 litre 100 bhp	1.6 litre 125 bhp	1.7 litre SDI 60 bhp	1.4 litre TDI PD 75 bhp				
ning gear:										
Front axle	McPherson suspension str	uts and coil springs.		McPherson suspension struts and coil springs.  Track stabilising steering geometry						
	Track stabilising steering	geometry								
Rear axle	Torsion beam trailing arr	n		Torsion beam trailing arm						
Steering	Power-assisted, maintena	nce-free rack and pinion.		Power-assisted, maintenance-free rack and pinion.						
	Collapsible steering colur	nn		Collapsible steering column		SOUTH CONTRACTOR				
Brakes system	Diagonally split circuits.	Diagonally split circuits.	ABS Diagonally split	ABS Diagonally split	Diagonally split circuits.	Diagonally split circui				
	Servo assisted.	Servo assisted.	circuits. Servo assisted.	circuits. Servo assisted.	Servo assisted.	Servo assisted.				
	Load sensitive brake	Load sensitive brake	Load sensitive brake	Load sensitive brake	Load sensitive brake	Load sensitive brake				
	pressure regulator	pressure regulator	pressure regulator	pressure regulator	pressure regulator	pressure regulator				
Front	Discs	Discs	Discs	Ventilated discs	Discs	Discs				
Rear	Self-adjusting drums	Self-adjusting drums	Discs	Discs	Self-adjusting drums	Self-adjusting drums				
Turning circle, ft/m	33.5/10.2	33.5/10.2	33.5/10.2	34.1/10.4	33.5/10.2	33.5/10.2				
eels and tyres:										
Wheel size	5½J x 13	5½J x 13	6J x 14	6½J x 15	5½J x 13	6J x 14				
Wheel type	Steel	Steel	Alloy 'Kyalami'	Alloy 'Bathurst'	Steel	Alloy 'Kyalami'				
Tyre size	175/65 R13T	175/65 R13T	185/55 R14H	205/45 R15	175/65 R13T	185/55 R14H				
Spare wheel	Full size steel	Full size steel	Space-saver steel	None (repair kit supplied)	Full size steel	Space-saver steel				
ights, lbs/kgs:	Manual	Manual Automatic	Manual	Manual	Manual	Manual				
Unladen weight <sup>†</sup>	2086/946	2198/997 2273/1031	2216/1005	2238/1015	2298/1042	2331/1057				
Gross vehicle weight	2955/1340	3065/1390 3131/1420	3086/1400	2911/1320	3153/1430	3197/1450				
Payload <sup>†</sup>	869/394	867/393 858/389	871/395	673/305	856/388	867/393				
e load limit, lbs/kgs:										
Front	1566/710	1676/760 1719/780	1676/760	1698/770	1764/800	1808/820				
Rear	1521/690	1521/690 1521/690	1521/690	1323/600	1521/690	1521/690				
iler load limits, lbs/kgs:										
Braked 12% incline	1433/650	1764/800 1764/800	1764/800	TBA	1764/800	1764/800				
Unbraked	992/450	992/450 992/450	992/450	TBA	992/450	992/450				
				100 mg 1 m						
x. luggage capacity, cu.ft/litres:	VDA measuring method u	sing 200 x 100 x 50 mm blo	cks							
Rear seat upright, 5 seats (4 seats	s) 4.9 (4.6)/140 (130)	4.9 (4.6)/140 (130)	4.9 (4.6)/140 (130)	4.6 (N/A)/130 (N/A)	4.9 (4.6)/140 (130)	4.9 (4.6)/140 (130)				
Rear seat folded	29.4/830	29.4/830	29.4/830	29.4/830	29.4/830	29.4/830				

## Exterior dimensions:





All figures in millimetres.

<sup>&</sup>lt;sup>†</sup> Figures are calculated in accordance with manufacturer's criteria.

## Standard equipment.

nd Security:				ı
ABS:	Anti-lock brakes with EBD	0	0	•
Airbags:	Driver airbag	•	•	(
	Front passenger airbag	•		•
Alarm:	With interior protection and remote central locking		-	H
Body:	Fully galvanised with 12-year anti-corrosion warranty	•	•	ı
	Door side impact protection	•	•	ï
	Rigid safety cell with front and rear crumple zones	•	•	N
Central locking:	With security protection	0	•	
Electronic engine im	mobiliser, coded transponder	•	. •	
Head restraints:	Front and rear	. •	•	
High level third rear	brake light	•	•	
Isofix child seat prep	paration (2 outer in rear seat)	•	•	ť
Laminated windscre	en	•	•	
Seat belts:	Front three-point height-adjustable seat belts with tensioners	•	•	
880700000	Rear 2 x three-point seat belts	•	•	H

### **Functional Equipment:**

ai Equipment:					
Door mirrors:	Internally adjustable, black	•	-	-	-
	Internally adjustable, painted in body colour		•		-
	Electrically heated and adjustable, painted in body colour	$\bigcirc^2$	$\bigcirc^2$	•	•
Cigarette lighter		•	•	•	•
Front fog lights		$\bigcirc^2$	$\mathbb{O}^2$	•	
Headlights:	Halogen clear	•	•	•	
	Gas discharge (Xenon) dipped beam with headlight washers	1 - 1		4	•
	and automatic height adjustment			10	
Heated front seats		0	0.	0	0.
Heated rear window		•		•	-
Heated windscreen wa	asher jets	$\bigcirc^2$	$\bigcirc^2$	•	•
In-car	'Beta' radio/cassette with 4 speakers, 4 digit security code,	•		•	20
entertainment:	and flashing LED				
	4 x 20 watt output with FM/MW manual/seek tuning, RDS/EON				
	'Gamma' radio/cassette with 8 speakers, 4 digit security code,		4	ш	•
	and flashing LED			80	ж.
	4 x 20 watt output with FM/MW manual/seek tuning, RDS/EON				
	Roof aerial	•	•	•	•
Power-assisted steerin		•	•	•	•
Steering column:	Height-adjustable	•	•	•	•
Steering wheel:	Three-spoke	•	•	•	120
	Three-spoke leather rim	0.00			•
Warning buzzer for lig		•	•	•	•
Windows:	Electric front with comfort closure and roll back safety system	0	•		•
	Rear, tilt manual windows	0	•		
				0.00	

## ● Standard ○ Optional – Not available

7	and the		
Not available	on [1]	IPI)m	odels

		щ	S	Spor	ć
quipment and Styling:					
Air conditioning:	Manual <sup>3</sup>	0	0	0	(
Carpet:	In luggage area	•	•	•	(
Centre console		•	•	•	-
Cup holder/coin tray:	Front	•	•	•	
Heating:	Ventilation with four speed fan	•	•	•	•
Instruments:	Speedo and rev counter, service interval display,	•		•	
	fuel and temperature gauge, low fuel warning light,				
	blue instrument illumination	10			ı
Luggage cover:	Parcel shelf	•	•	•	•
Seating:	Front driver's with height adjustment	•	•	•	
	Front driver's and passenger's height adjustment	-	•	•	
	Front, sports seats	-		-	•
	Easy entry	-	•	•	
	Split folding seat, 2 seats (centre split)	•	•	•	
	Rear 3 seats with centre lap belt, 2 outer three-point seat belts,				H
	bench seat and 3 rear head restraints <sup>5</sup>	0	0	0	(
Storage:	Map pocket behind driver's seat		•		(
	Front door side net pockets	•	•	•	
Sun visors:	Driver's, front passenger's and third sun visor	•	•	•	
Upholstery:	'Strike' cloth	•		-	J.
	'Plaza' cloth	1	•	-	3
	Interwoven velour	-		<b>6</b>	
Vanity mirrors:	Driver's and passenger's side with cover	. •	•		

## **Exterior Equipment and Styling:**

Body kit, painted in bo	ody colour		• .
Bumpers, painted in b	ody colour		• •
Door handles:	Black	• -	
	Painted in body colour	- •	• •
Exhaust:	Centre, chrome tailpipe	35.37.79	<b>0</b> 7 <b>–</b>
	Centre, chrome twin tailpipe		- •
Fuel filler flap:	Lockable Lockable		•
Green tinted glass		• •	• •
Indicators:	Front, white lenses	• •	• •
	Rear, darkened lenses	• •	• •
Side rubbing strips:	Black	• -	2 2 2
4 (4)	Painted in body colour	- •	• •
Wheels:	5½J x 13 steel wheels, 175/65 R13 tyres with 13" wheel trims	• •	= 15
	6J x 14 steel wheels, 185/55 R14 tyres with 14" wheel trims	0 0	
	6J x 14 'Kyalami' alloy wheels, 185/55 R14 tyres	0 0	• -
	and anti-theft wheel bolts	计算机块	
	6½J x 15 'Bathurst' alloy wheels, 205/45 R15 tyres	100	- •
	and anti-theft wheel bolts		
	Steel, full size spare wheel	. • •	
	Steel, space-saver spare wheel		• -
	Repair kit (no temporary steel space-saver spare wheel)		- •.

<sup>&</sup>lt;sup>1</sup> Available as factory-fitted option on TDI PD models.

<sup>&</sup>lt;sup>2</sup> Only in conjunction with front fog light pack.

<sup>&</sup>lt;sup>3</sup> Not available on 1.7 SDI models. <sup>4</sup> Two cup holders (no coin tray) on GTI models.

<sup>&</sup>lt;sup>5</sup> Not available in conjunction with optional leather upholstery.

<sup>&</sup>lt;sup>6</sup> Black (UX) only.

## Volkswagen service

## for your peace of mind.

## The Volkswagen Warranty.

### 3-year Warranty.

All Volkswagen Lupos now come with a 3-year/60,000 miles warranty, which protects your car against the failure of most mechanical and electrical components due to manufacturing defects. This comprises a 2-year manufacturer's warranty with unlimited mileage plus a further 1-year/60,000 miles (whichever is soonest) Retailer Warranty. Should the mileage exceed 60,000 miles within the first two years, the manufacturer's 2-year warranty will still be valid. If an additional warranty for subsequent years or higher mileage is desired, it may be purchased from any authorised Volkswagen retailer; however, this additional warranty must be purchased before the mileage reaches 59,999. Cover is subject to the car being serviced and maintained at an authorised Volkswagen retailer according to the manufacturer's recommendations. Full details of the 3-year warranty are available from your Volkswagen retailer. This 3-year warranty is only available on vehicles purchased in the UK through an authorised Volkswagen retailer.

#### 3-year Paint Warranty.

The paintwork of the Lupo is covered against manufacturing defects for a period of 3 years. Naturally, the Lupo must be cared for in compliance with the operating instructions which will be found in your vehicle handbook. Please consult your Volkswagen retailer for full warranty details.

#### 12-year Body Protection Warranty.

The internal body sections and panels of the Lupos are covered against rusting through from the inside for a period of 12 years. Naturally, the Lupo must be cared for in compliance with the operating instructions. Please consult your Volkswagen retailer for full warranty details.

# Service Intervals for Petrol and Diesel Engines.

Full details of what checks and work are recommended at each service are contained in the Service Book and your Volkswagen retailer will be able to advise you of any particular requirements.

## Approved Accessories.

A comprehensive range of accessories from alloy wheels to carpet mats is available to complement the factory-fitted option list. Volkswagen Approved accessories purchased from and fitted by your Volkswagen retailer at the point of vehicle sale will also benefit from the 3-year vehicle warranty.

### Volkswagen Insurance.

Competitive insurance premiums are available to Volkswagen owners through Volkswagen Insurance Service (Great Britain) Limited. Volkswagen Insurance guarantee that all repair work is undertaken by an authorised Volkswagen retailer using only genuine parts, thus ensuring that the manufacturer's warranties remain in force. For a quotation, telephone Linkline: 0845 600 8006.

### Extended Warranty.

You may purchase additional protection from your retailer or contact 0870 9000 115.

### Volkswagen Finance.

Volkswagen Finance offers a dedicated service to meet the needs of both the business user and the private motorist. We can help you choose the right type of finance and will tailor the package to meet your specific requirements. Please consult your Volkswagen retailer for details.

### Volkswagen Assistance.

Volkswagen Assistance for 1 year.
This provides vehicle recovery in the unlikely event of a breakdown (subject to conditions). Volkswagen Assistance can also be purchased for subsequent years. For full details, please contact your Volkswagen retailer.

Every new car is registered for

#### Tax Free Sales.

For full details, please contact your Volkswagen retailer.

#### CO, Emission.

The weight of a vehicle will influence the level of  $CO_2$  emission it produces; as a result, vehicles with higher levels of specification and factory-fitted options may emit higher levels of  $CO_2$ .

The CO<sub>2</sub> figure quoted for each vehicle is the maximum possible. The unladen weight of the vehicle is calculated by range at the time of manufacture and the maximum possible CO<sub>2</sub> emission for that weight range is applied according to the Council Directive 80/1268EEC as amended by Commission Directive 1999/100/EC on the approximation of the laws of the member states relating to the carbon dioxide emissions and the fuel consumption of motor vehicles.

#### Please Note:

Some illustrations in this brochure do not necessarily reflect UK specifications and may not be available. Consequently, controls and some items of equipment are positioned differently for the UK.

The specifications contained in this brochure are for information purposes only and are subject to change. If you require any specific feature, you must consult your Volkswagen retailer who is regularly updated with any change in specification. Please check model availability and full specification details with your Volkswagen retailer prior to ordering.

All vehicles fitted with accessories in this brochure have been registered.

#### Note:

We would like to advise you that telephone calls to Volkswagen

Customer Care may be monitored and recorded as part of our training and quality assurance processes.

All our monitoring and recording processes meet Oftel regulations.

