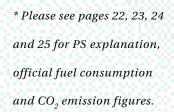


## Lupo.

# Concentrated Volkswagen.

Today's driving environment has radically changed, so when choosing your new car, you want one that's versatile. Probably a compact design that's economical and highly manoeuvrable – but not at the expense of quality and comfort. In short, you need a Lupo. There is a choice of models and engines to suit your needs including Volkswagen's latest TDI PD engine, which combines the power of a turbo with the economy\* of a diesel, and the exhilarating 1.6 litre 16V 125 PS unit which powers the GTI. Although small enough to revel in city traffic and prey upon the lesser sized parking spaces, its size is deceptive. Step inside and you'll discover a practical interior that will comfortably accommodate your daily needs.





Stylish 'Kyalami' 14" alloy wheels are standard on Sport and optional on E and S models.



The mesh front grille enhances the sporty appearance of the GTI.



The convenience of front electric windows and central locking is optional on E and standard on





The tough new Polo.

In every respect the Polo competes with a much larger class of car – from the standard specification of the E model right through to the comprehensive list of options available.

The model range includes

four trim levels – E, S, SE and

Sport – and standard on all

these models are two rear head

restraints, a height and reach

adjustable steering wheel, ABS

and driver, front passenger and

front seat side impact airbags.

The choice of engines
includes five petrol engines and
three diesels. If it's performance
and economy you're seeking, you'll
be amazed by the 1.4 and 1.9 litre
TDI engines that benefit from
turbocharging and 'Pumpe Düse'
direct fuel injection.

Model shown is Polo Sport fitted with optional 16" 'San Marino' alloy wheels.

The wide choice of trim
levels and engines available in
the Polo ensures that you can
enjoy all the benefits of a small
car without compromising on
big car comforts.



The new three cylinder petrol engines: Low weight means greater fuel economy.



Front seat-mounted side airbags are standard on all models.

# Some things are best left alone.



The interior of the V6 4MOTION with optional leather upholstery and navigation/radio system.



Split folding rear seats 60:40 provide greater flexibility. Standard on the Golf and Golf Estate.

The Golf is Europe's number

one best-selling car – a position

not attained through mere good

fortune. Perhaps it's the build

quality and legendary Volkswagen

reliability that attracts customers?

Or the high levels of safety with

ESP (Electronic Stabilisation

Programme), driver and front

passenger airbags, front seat side airbags and ABS brakes standard across all models? Petrol engines range from the economical

1.4 litre 75 PS to the powerful

3.2 litre V6 4MOTION 240 PS.

There are also four diesel engines to choose from, including the new

1.9 litre TDI PD 150 PS.

New to the range is the Golf
Match, a car which epitomises
Volkswagen's 'value for money'
philosophy with plenty of features
for safety, comfort and convenience.
Four airbags, 15 inch 'Avus II' alloy
wheels, a single CD player and
multifunction computer to name
but a few.

Alternatively, for outstanding driver appeal you could opt for the Golf R32, fitted with four wheel drive, a 240 PS 3.2 litre engine and engineered inside and out for outstanding performance.

The Golf R32 is the most powerful production Golf ever.

Model shown is Golf Match.





### New Beetle.

## Fun on the outside,

### serious underneath.

Some of the Beetle's original design features live on in the new Beetle, such as the internal grab handles, the position of the reversing lights where the old twin exhausts used to be and the vase mounted on the dashboard.

Although we've kept the spirit of the Beetle, we've made it right up to date. The most recent addition to the Beetle range is the V5 Sport Edition with uniquely shaped bumpers and stunning 17 inch 'Calder' alloy wheels.

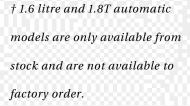
technology, all available with
either manual or automatic
transmission, and an impressive
2.3 litre V5 with 170 PS and
exhilarating performance. There
is also an economical\* 1.9 litre
100 PS TDI PD diesel engine.

There are four exciting


115 PS, a  $1.8T^{\dagger}$  with turbocharged

petrol engines to choose from,


a 1.6 litre 102 PS<sup>†</sup>, a 2.0 litre



\* Please see pages 22, 23, 24 and 25 for PS explanation, official fuel consumption and  $\mathrm{CO}_2$  emission figures.



The interior of the V5 Sport Edition features aluminium trim and unique two-tone leather sports seats.



Bora.

# Discover a new driving experience.



Manual air conditioning is standard on S, ST and SE models. The Sport, V5 and V6 4MOTION feature electronic climate control.



Front and rear electric windows are standard across the range.

The Bora impresses in many respects – its stylish design and outstanding quality; but when you consider the list of standard equipment, you'll also appreciate why the Bora represents superb value for money.

The Bora is available with six

petrol engines – a 1.6 litre 105 PS,

2.0 litre 115 PS, two 1.8 litre 20V

Turbo units developing 150 PS and

180 PS, 2.3 litre 170 PS V5 and the

2.8 litre 204 PS V6 4MOTION as well

as an excellent range of 1.9 litre

TDI PD diesel engines.

All models are fitted with ESP (Electronic Stabilisation Programme), ABS, driver and front passenger airbags, front seat side airbags, an alarm with interior protection, electrically heated and adjustable door mirrors, front and rear electric windows, air conditioning and central locking.

The new ST model, with
either the 1.8 litre 20V Turbo
150 PS petrol or the 130 PS
TDI PD diesel engine gains
15 inch 'Jarama' alloy wheels.

Choose the 1.8 litre 20V Turbo

180 PS petrol engine and benefit

from 16 inch 'Le Castellet' alloy

wheels. The ST also features a

rain sensor and automatic dimming
interior rear-view mirror, single CD

player and 'Gamma' radio/cassette.

Move up to the SE and 16 inch
'Le Castellet' alloy wheels, driver's
and front passenger's seat height
and lumbar adjustment and velour
upholstery are all standard. Unique
to the SE is a multifunction steering
wheel including cruise control.

Specify the Sport and gain front sports seats with velour upholstery, six disc dash-mounted CD autochanger, front fog lights, electronic climate control and walnut wood dash inserts.

The V5 is distinguished by its stylish 16 inch 'Pau' alloy wheels, while the V6 4MOTION benefits from four wheel drive, 16 inch 'Brands Hatch' alloy wheels, twin chrome exhaust tailpipe and a six speed manual gearbox.

# The beautifully

### crafted Passat.



The Passat Estate: The folding rear seat backrests and seat base split one third to two thirds to accommodate both passengers and luggage.



Across the Passat model range, an Electronic Stabilisation Programme (ESP) is standard.

We'd be the first to agree
that not everyone wants the same
from their Volkswagen. Hence
the availability of more than
50 alternative specifications
between the Saloon and Estate
range, including a choice from
five petrol engines or three
diesels. All models benefit from
an Electronic Stabilisation
Programme (ESP), electronic air

Travel in style in the new Passat W8.

conditioning (climate control),
'Gamma' radio/cassette with
RDS, eight speakers and a
dash-mounted CD player.

Position yourself in its
ergonomically designed driving
seat, then listen to that reassuring
'clunk' as you close the door and
you'll quickly appreciate the high
standard to which the Passat
is built.

At the top of the range
is the new Passat W8 with the
revolutionary W8 4.0 litre engine
that generates an impressive
275 PS. The sumptuous leather
interior reflects the quality
that is inherent throughout the
Passat W8. It is designed for both
performance and comfort, right
down to the smallest detail.





#### Sharan.

## Engineering for all the family.



Need to carry large, bulky items? Why not use your Sharan?

If your needs suggest an MPV, but you don't wish to compromise on quality and engineering, look no further than the Volkswagen Sharan. There are five engines available three petrol and two diesel. As a choice of petrol engines, there's a 2.0 litre 115 PS unit available for the SE, or a more powerful turbocharged 1.8 litre 150 PS version for the SE and Sport.

The top of the range Carat V6 4MOTION remains the ultimate MPV, with its powerful 2.8 litre capacity with an appetising 204 PS.



Airbags are standard to protect the driver and front seat passenger during side and frontal collisions.

Two diesels are available, a 115 PS or 130 PS, both 1.9 litre, both featuring Volkswagen's new 'Pumpe Düse' (PD) technology giving excellent pulling power together with reduced exhaust emissions.

Every Sharan is equipped with five rear seats, each one contoured to offer luxurious support. But the other great beauty of the Sharan is its immense practicality – by removing the rear seats you can open up a massive 2,610 cubic litres of storage space.



Welcome to the world of Touareg.

What is it that you demand
from a luxury 4x4? Superb off-road
ability or supreme on-road comfort
and agility? But why should
you have to make this decision –
especially when the Touareg
can sense its surroundings and
decide for you?

For example, if you're cruising
on the motorway the four-stage
suspension can lower the vehicle

ensuring a safe, agile ride. On
the other hand, if you're off-road
the Touareg can give itself up to
300 mm of ground clearance,
whilst in really tricky situations
it can transfer 100% of the
engine's power to just one wheel.

There is one decision you'll have to make for yourself: Which engine to choose. There's the 3.2 litre V6 petrol, developing

220 PS and transporting you to
62 mph in just 9.9 seconds, or
the 4.2 litre 310 PS V8 capable of
0 - 62 mph in a mere 8.1 seconds.
If you think you might need a
little more power, there's the
option of a 5.0 litre V10 TDI diesel
unit capable of producing 313 PS
and a sprightly dash to 62 mph
in only 7.8 seconds.



Once inside the cabin you will instantly appreciate the level of comfort that is commensurate with a vehicle such as the Touareg.



# The Volkswagen Phaeton:

# Designed to inspire.

The ultimate in comfort,

style and power. The Phaeton

is a car that will deliver immense

driving pleasure every time you

take to the road.

The Phaeton stands for

perfection, precision and passion –
a car conceived as a luxury saloon
car for the new millennium. Once
inside the cabin you will instantly
appreciate the attention to detail,
the technology and the supreme
comfort that can only be found
in a car of this class.

You can choose from two
petrol engines: The 3.2 litre V6
241 PS or the revolutionary W12
providing 420 PS, taking the
Phaeton from standstill to
62 mph in only 6.1 seconds.

When you aim for perfection, there's no room for compromise.



The unique W12 produces 420 PS and provides sumptuously smooth power delivery.



The almost infinite adjustment of the electric seats ensures supreme comfort.

### Lupo

ŏ	<b>ွ</b> ိ	74 m	$U_r b_{\alpha_r}$	$E_{\chi th_Q}$	Comb
50	139	E	36.2/7.8	60.1/4.7	48.7/5.8
75	151	E, S	32.5/8.7	57.6/4.9	44.8/6.3
75	(175)	E, S	(28.0/10.1)	(49.6/5.7)	(38.7/7.3)
100	163	Sport	29.4/9.6	54.3/5.2	41.5/6.8
125	178	GTI	26.9/10.5	50.4/5.6	38.2/7.4
60	119	<i>E</i> , <i>S</i>	47.9/5.9	78.5/3.6	64.2/4.4
75	119	Sport	49.6/5.7	78.5/3.6	64.2/4.4
	50 75 75 100 125	50 139 75 151 75 (175) 100 163 125 178	50 139 E 75 151 E, S 75 (175) E, S 100 163 Sport 125 178 GTI 60 119 E, S	50       139       E       36.2/7.8         75       151       E, S       32.5/8.7         75       (175)       E, S       (28.0/10.1)         100       163       Sport       29.4/9.6         125       178       GTI       26.9/10.5	50       139       E       36.2/7.8       60.1/4.7         75       151       E, S       32.5/8.7       57.6/4.9         75       (175)       E, S       (28.0/10.1)       (49.6/5.7)         100       163       Sport       29.4/9.6       54.3/5.2         125       178       GTI       26.9/10.5       50.4/5.6         60       119       E, S       47.9/5.9       78.5/3.6

( ) Automatic figures.

## Polo

		0	ୄଌୖ	ĬĘ.	35	$E_{XI_T}$	ð
Petrol	engines						
_	1.2 ltr	55	144	<i>E</i> , <i>S</i>	35.8/7.9	58.9/4.8	47.1/6.0
	1.2 ltr	65	144	E, S, SE	36.7/7.7	55.4/5.1	47.1/6.0
	1.4 ltr 16V	75	156	S, SE	31.7/8.9	53.3/5.3	43.5/6.5
		75	(182)	S, SE	(27.2/10.4)	(47.1/6.0)	(37.2/7.6)
	1.4 ltr FSI	86	142	SE, Sport	36.2/7.8	58.9/4.8	47.9/5.9
	1.4 ltr 16V	100	161	Sport	31.4/9.0	52.3/5.4	42.2/6.7
Diesel	engines						
_	1.9 ltr SDI	64	132	<i>E</i> , <i>S</i>	44.1/6.4	68.9/4.1	57.6/4.9
	1.4 ltr TDI PD	75	124	S, SE, Sport	49.6/5.7	68.9/4.1	61.4/4.6
	1.9 ltr TDI PD	100	135	Sport	43.5/6.5	68.9/4.1	56.5/5.0

( ) Automatic figures.

# Golf

Petro	ol engines						
_	1.4 ltr	75	163	E, Match	31.0/9.1	51.4/5.5	41.5/6.8
	1.6 ltr Auto	102	(201)	Match, SE	(24.1/11.7)	(44.1/6.4)	(33.6/8.4)
	1.6 ltr	105	170	Match, SE	29.7/9.5	49.6/5.7	39.8/7.1
	2.0 ltr	115	194	GTI	25.0/11.3	45.6/6.2	34.9/8.1
	1.8 ltr 20V Turbo	150	192	GTI 1.8T	26.2/10.8	44.8/6.3	35.3/8.0
	1.8 ltr 20V Turbo	180	204	GTI 1.8T	23.9/11.8	42.8/6.6	33.2/8.5
	2.3 ltr V5	170	211	V5	22.6/12.5	42.2/6.7	32.1/8.8
	45.52.2	170	(235)	V5	(20.3/13.9)	(38.2/7.4)	(28.8/9.8)
	2.8 ltr V6	204	266	V6 4MOTION	17.9/15.8	34.0/8.3	25.4/11.1
	3.2 ltr V6 4MOTION	240	276	R32	17.2/16.4	32.8/8.6	24.6/11.5
Dies	el engines						
	1.9 ltr SDI	68	143	E	39.8/7.1	64.2/4.4	53.3/5.3
	1.9 ltr TDI PD	100	143	Match, SE	41.5/6.8	64.2/4.4	53.3/5.3
		100	(170)	CE	(22 1/0 0)	(52 2/5 2)	(12 0/6 6)

GT TDI PD

GTI 1.9 PD

130 146

146

150

39.8/7.1

39.2/7.2

62.8/4.5

64.2/4.4

52.3/5.4

52.3/5.4

( ) Automatic figures.

1.9 ltr TDI PD

1.9 ltr TDI PD

## Golf Estate

	U	•	~	~	~	0
engines				- 1 - 1 - 1 - 1 - 1 - 1 - 1 - 1 - 1 - 1		
1.4 ltr	75	168	E	30.4/9.3	50.4/5.6	40.4/7.0
1.6 ltr Auto	102	(204)	S, SE	(23.9/11.8)	(43.5/6.5)	(33.2/8.5)
1.6 ltr	105	170	S, SE	29.7/9.5	49.6/5.7	39.8/7.1
2.0 ltr	115	197	S, SE	24.8/11.4	44.8/6.3	34.4/8.2
1.8 ltr 20V Turbo	150	194	Sport	25.9/10.9	44.1/6.4	34.9/8.1
engines 1.9 ltr SDI	68	146	E	39.2/7.2	62.8/4.5	52.3/5.4
1.9 ltr SDI 1.9 ltr TDI PD	100	146	S, SE	39.2/7.2 40.9/6.9	62.8/4.5	52.3/5.4
1.5 11 15115	100	(178)	SE SE	(32.1/8.8)	(53.3/5.3)	(43.8/6.6)
1.9 ltr TDI PD	130	149	S, SE, Sport	39.2/7.2	61.4/4.6	51.4/5.5
	130	(181)	SE, Sport	(30.7/9.2)	(53.3/5.3)	(42.2/6.7)

( ) Automatic figures.

### New Beetle

	and the state of t	o	ပ	Ĭ <u>.</u>	5	ŭ	ď
Petrol	engines						
	1.6 ltr	102	185	1.6 ltr	26.9/10.5	47.1/6.0	36.7/7.7
•	2.0 ltr	115	209	2.0 ltr	23.7/11.9	41.5/6.8	32.5/8.7
	The second of the second	115	(228)	2.0 ltr	(21.2/13.3)	(38.7/7.3)	(29.7/9.5)
	1.8 ltr 20V Turbo	150	197	1.8T	25.4/11.1	43.5/6.5	34.4/8.2
	2.3 ltr V5	170	214	V5, V5 Sport Edition	22.8/12.4	41.5/6.8	31.7/8.9
Diesel	engines						
	1.9 ltr TDI PD	100	143	1.9 TDI PD	41.5/6.8	64.2/4.4	53.3/5.3
				-			

( ) Automatic figures.

### Bora

102	(201)	SE	(24.1/11.7)	(44.1/6.4)	(33.6/8.4)
105	170	S, SE	29.7/9.5	49.6/5.7	39.8/7.1
115	197	S, SE, Sport	24.8/11.4	44.8/6.3	34.4/8.2
150	192	ST, Sport	26.2/10.8	44.8/6.3	35.3/8.0
180	206	ST, Sport	23.7/11.9	42.2/6.7	32.8/8.6
170	214	V5	22.4/12.6	41.5/6.8	31.7/8.9
1	105 115 150 180	105 170 115 197 150 192 180 206	105     170     S, SE       115     197     S, SE, Sport       150     192     ST, Sport       180     206     ST, Sport	105     170     S, SE     29.7/9.5       115     197     S, SE, Sport     24.8/11.4       150     192     ST, Sport     26.2/10.8       180     206     ST, Sport     23.7/11.9	105     170     S, SE     29.7/9.5     49.6/5.7       115     197     S, SE, Sport     24.8/11.4     44.8/6.3       150     192     ST, Sport     26.2/10.8     44.8/6.3       180     206     ST, Sport     23.7/11.9     42.2/6.7

	2.3 ltr V5	170	214	V5	22.4/12.6	41.5/6.8	31.7/8.9
		170	(235)	V5	(20.3/13.9)	(38.2/7.4)	(28.8/9.8)
	2.8 ltr V6	204	266	V6 4MOTION	17.9/15.8	34.0/8.3	25.4/11.1
		• • • • • • • • • • • • • • • • • • • •					
Diesel	engines	1000					
	1.9 ltr TDI PD	100	143	S, SE	41.5/6.8	64.2/4.4	53.3/5.3
		100	(178)	SE	(32.1/8.8)	(53.3/5.3)	(42.8/6.6)
2.00	1.9 ltr TDI PD	130	149	ST, SE, Sport	39.2/7.2	61.4/4.6	51.4/5.5
		130	(178)	ST, SE, Sport	(31.0/9.1)	(54.3/5.2)	(42.8/6.6)
	1 9 ltr TDI PD	150	149	Sport	38 7/7 3	62 8/4 5	51 4/5 5

( ) Automatic figures.

Please note: The maximum power output figures are quoted in PS (or Pferdestärke, which is the metric equivalent of horsepower). To convert from metric to imperial horsepower, divide the PS figure by 1.0139.

- \* Fuel consumption figures shown are mpg/ltr per 100 km for the Urban, Extra-urban and Combined fuel cycles in accordance with EU Directive 99/94.
- \*\* Please see page 27 for further information on  $CO_2$  emissions.

# 24

# Passat Saloon

Petrol	engines						
	2.0 ltr	130	194	S, SE, Sport	24.4/11.6	46.3/6.1	34.9/8.1
	1.8 ltr 20V Turbo	150	199	S, SE, Sport	24.6/11.5	43.5/6.5	34.0/8.3
		150	(233)	S, SE, Sport	(20.8/13.6)	(39.2/7.2)	(29.4/9.6)
	2.3 ltr V5	170	223	V5	21.7/13.0	39.2/7.2	30.4/9.3
		170	(238)	V5	(18.8/15.0)	(39.8/7.1)	(28.5/9.9)
	2.8 ltr V6	193	259	V6 4MOTION	18.3/15.4	34.9/8.1	26.2/10.8
		193	(266)	V6 4MOTION	(17.2/16.4)	(35.3/8.0)	(25.4/11.1)
	4.0 ltr W8	275	317	W8	14.5/19.5	29.4/9.6	21.4/13.2
		275	(312)	W8	(14.5/19.5)	(30.4/9.3)	(21.7/13.0
Diesel	engines						
	1.9 ltr TDI PD	100	151	S, SE	39.2/7.2	60.1/4.7	50.4/5.6
		100	(186)	S, SE	(29.4/9.6)	(52.3/5.4)	(40.9/6.9)
	1.9 ltr TDI PD Five speed	130	154	S, SE	36.2/7.8	60.1/4.7	48.7/5.8
	Six speed	130	157	Sport	37.2/7.6	58.9/4.8	48.7/5.8
		130	(194)	S, SE, Sport	(28.0/10.1)	(50.4/5.6)	(39.2/7.2)
	1.9 ltr TDI PD 4MOTION	130	176	SE, Sport	33.2/8.5	53.3/5.3	43.5/6.5
	2.5 ltr V6 TDI	150	189	V6 TDI	28.2/10.0	52.3/5.4	40.4/7.0
		150	(219)	V6 TDI	(24.4/11.6)	(45.6/6.2)	(34.9/8.1)

( ) Automatic figures.

## Passat Estate

	0	Ü	r.	Š	Ψ̂	Ű
l engines						
2.0 ltr	130	202	S, SE, Sport	23.9/11.8	44.1/6.4	33.6/8.4
1.8 ltr 20V Turbo	150	206	S, SE, Sport	23.9/11.8	41.5/6.8	32.8/8.6
	150	(235)	S, SE, Sport	(20.6/13.7)	(38.2/7.4)	(28.8/9.8)
2.3 ltr V5	170	226	V5	21.6/13.1	38.7/7.3	30.1/9.4
	170	(247)	V5	(18.5/15.3)	(38.7/7.3)	(27.4/10.3)
2.8 ltr V6	193	262	V6 4MOTION	18.2/15.5	34.4/8.2	25.9/10.9
	193	(271)	V6 4MOTION	(16.9/16.7)	(34.4/8.2)	(25.0/11.3)
4.0 ltr W8	275	319	W8	14.5/19.5	29.1/9.7	21.2/13.3
an adamson	275	(317)	W8	(14.4/19.6)	(29.7/9.5)	(21.4/13.2)
l engines						
1 engines 1.9 ltr TDI PD	100	154	S, SE	38.7/7.3	58.9/4.8	49.6/5.7
	100	(189)	S, SE	(29.1/9.7)	(51.4/5.5)	(40.4/7.0)
1.9 ltr TDI PD Five speed	130	159	S, SE	36.2/7.8	58.9/4.8	47.9/5.9
Six speed	130	162	Sport	36.7/7.7	56.5/5.0	47.1/6.0
	130	(197)	S, SE, Sport	(27.7/10.2)	(48.7/5.8)	(38.7/7.3)
1.9 ltr TDI PD 4MOTION	130	178	SE, Sport	32.8/8.6	51.4/5.5	42.8/6.6
2.5 ltr V6 TDI	150	194	V6 TDI	27.7/10.2	51.4/5.5	39.2/7.2
	150	(227)	V6 TDI	(23.9/11.8)	(43.5/6.5)	(33.6/8.4)
						_

( ) Automatic figures.

### Sharan

			0		~	~	
Petro	l engines						
	2.0 ltr	115	233	SE	21.6/13.1	36.7/7.7	29.1/9.7
		115	(264)	SE	(19.1/14.8)	(32.5/8.7)	(25.7/11.0)
	1.8 ltr 20V Turbo	150	233	SE, Sport	21.2/13.3	37.2/7.6	29.1/9.7
		150	(259)	SE, Sport	(19.2/14.7)	(32.8/8.6)	(26.2/10.8
	2.8 ltr V6	204	259	Carat	19.1/14.8	33.2/8.5	26.2/10.8
		204	(288)	Carat	(16.8/16.8)	(30.7/9.2)	(23.5/12.0
	2.8 ltr V6 4MOTION	204	278	Carat	18.2/15.5	30.4/9.3	24.4/11.6
Diese	l engines					100	•
· . <del></del>	1.9 ltr TDI PD	115	178	SE, Sport, Carat	32.8/8.6	51.4/5.5	42.8/6.6
		115	(211)	SE, Sport, Carat	(28.5/9.9)	(43.5/6.5)	(36.2/7.8)
	1.9 ltr TDI PD	130	176	SE, Sport, Carat	34.0/8.3	51.4/5.5	43.5/6.5

<b>(</b> ,	) Auto	matic	figures.

### Touareg

	•	•	~		~	~	9
Petrol engines							
3.2 ltr V6	220	324	V6		TBA	TBA	TBA
100 100 100 100 100 100 100 100 100 100	220	(331)	V6		(14.8/19.1)	(26.2/10.8)	(20.5/13.8)
4.2 ltr V8	310	(355)	V8		(13.9/20.3)	(24.4/11.6)	(19.1/14.8)
				_			

Diesel engines						
5.0 ltr V10 TDI	313	(329)	V10 TDI	(17.0/16.6)	(28.8/9.8)	(23.2/12.2)

<sup>( )</sup> Automatic figures.

### Phaeton<sup>†</sup>

	•	•	-	~	~	
Petrol engines						
3.2 ltr V6	241	(293)	V6	(16.4/17.2)	(30.1/9.4)	(23.2/12.2)
6.0 ltr W12	420	(374)	W12	(11.8/23.9)	(25.9/10.9)	(18.1/15.6)

<sup>( )</sup> Automatic figures. † Data shown is non-UK specific and should be used as a guideline only.

Please note: The maximum power output figures are quoted in PS (or Pferdestärke, which is the metric equivalent of horsepower). To convert from metric to imperial horsepower, divide the PS figure by 1.0139.

A guide on fuel economy and CO<sub>2</sub> emissions which contains data for all new passenger car models is available at any point of sale free of charge. In addition to the fuel efficiency of a car, driving behaviour as well as other non-technical factors play a role in determining a car's fuel consumption and CO<sub>2</sub> emissions. CO<sub>2</sub> is the main greenhouse gas responsible for global warming.

<sup>\*</sup> Fuel consumption figures shown are mpg/ltr per 100 km for the Urban, Extra-urban and Combined fuel cycles in accordance with EU Directive 99/94.

<sup>\*\*</sup> Please see page 27 for further information on CO<sub>2</sub> emissions.

### Volkswagen service

# for your peace of mind.

# The Volkswagen Warranty. Three-year Warranty.

All Volkswagen passenger cars come with a three-year/60,000 miles warranty, which protects your car against the failure of most mechanical and electrical components due to manufacturing defects. This comprises a two-year manufacturer's warranty with unlimited mileage plus a further one-year/60,000 miles (whichever is soonest) Retailer Warranty. Should the mileage exceed 60,000 miles within the first two years, the manufacturer's two-year warranty will still be valid. If an additional warranty for subsequent years or higher mileage is desired, it may be purchased from any authorised Volkswagen retailer; however, this additional warranty must be purchased before the mileage reaches 59,999. Cover is subject to the car being serviced and maintained at an authorised Volkswagen retailer according to the manufacturer's recommendations. Full details of the three-year warranty are available from your Volkswagen retailer. This three-year warranty is only available on vehicles purchased in the UK through an authorised Volkswagen retailer.

#### Three-year Paint Warranty.

The paintwork of the Volkswagen range is covered against manufacturing defects for a period of three years.

Naturally, the vehicle must be cared for in compliance with the operating instructions which will be found in your vehicle handbook. Please consult your Volkswagen retailer for full warranty details.

#### **Body Protection Warranty.**

The internal body sections and panels of the Volkswagen range are covered against rusting through from the inside for 12 years, with the exclusion of the Sharan which is covered for six years. Naturally, the vehicle must be cared for in compliance with the operating instructions. Please consult your Volkswagen retailer for full warranty details.

#### Service Intervals for Petrol and Diesel Engines.

Volkswagen has always been dedicated to protecting the environment. That's why all passenger cars, excluding Lupo, now come with a Variable (LongLife)

Service regime. As a result of more flexible service intervals the engine oil requirement can be significantly reduced over the vehicle's total life, which results in less waste oil to dispose of and reduces the burden on the environment.

With the Variable Service regime there is no predetermined time or mileage for a service. Technology fitted to Volkswagen passenger cars will determine when a service is required, depending on your driving style, via the Service Interval Display in the instrument panel. This could be between 9,000\* and 19,000\* miles on petrol engines and even up to 30,000\* on some diesel engines or between 12 and 24 months. Please ask your Volkswagen retailer for full details.

If you would like a more traditional service regime, Volkswagen passenger cars can be adapted by your Volkswagen retailer, to an Extended (time/distance) Service regime. This can be done at the point of sale or at the time of a service. Please ask your Volkswagen retailer for full details.

\* All mileages are approximate.

#### Approved Accessories.

A comprehensive range of accessories from alloy wheels to carpet mats is available to complement the factory-fitted option list. Volkswagen Approved accessories purchased from and fitted by your Volkswagen retailer at the point of vehicle sale will also benefit from the three-year vehicle warranty.

#### Volkswagen Insurance.

Competitive insurance premiums are available to Volkswagen owners through Volkswagen Insurance Service (Great Britain) Limited. Volkswagen Insurance guarantee that all repair work is undertaken by an authorised Volkswagen retailer using only genuine parts, thus ensuring that the manufacturer's warranties remain in force. For a quotation, telephone Linkline: 0845 600 8006.

#### Extended Warranty.

You may purchase additional protection from your retailer or contact 0870 9000 115.

#### Volkswagen Finance<sup>†</sup>.

Volkswagen Finance offers a dedicated service to meet the needs of both the business user and the private motorist. We can help you choose the right type of finance and will tailor the package to meet your specific requirements. Please consult your Volkswagen retailer for details.

† Volkswagen Finance is a trading name of Volkswagen Financial Services (UK) Limited.

#### Volkswagen Assistance.

Every new car is registered for Volkswagen Assistance for one year. This provides vehicle recovery in the unlikely event of a breakdown (subject to conditions). Volkswagen Assistance can also be purchased for subsequent years. For full details, please contact your Volkswagen retailer.

#### Tax Free Sales.

For full details, please contact your Volkswagen retailer.

#### CO<sub>2</sub> Emission.

The weight of a vehicle will influence the level of  $\mathrm{CO}_2$  emission it produces; as a result, vehicles with higher levels of specification and factory-fitted options may emit higher levels of  $\mathrm{CO}_2$ .

The CO<sub>2</sub> figure quoted for each vehicle is the maximum possible. The unladen weight of the vehicle is calculated by range at the time of manufacture and the maximum possible CO<sub>2</sub> emission for that weight range is applied according to the Council Directive 80/1268EEC as amended by Commission Directive 1999/100/EC on the approximation of the laws of the member states relating to the carbon dioxide emissions and the fuel consumption of motor vehicles.

#### Please Note:

Some illustrations in this brochure do not necessarily reflect UK specifications and may not be available. Consequently, controls and some items of equipment are positioned differently for the UK.

The specifications contained in this brochure are for information purposes only and are subject to change. If you require any specific feature, you must consult your Volkswagen retailer who is regularly updated with any change in specification. Please check model availability and full specification details with your Volkswagen retailer prior to ordering.

The TDI® is a registered trademark of VOLKSWAGEN AG.

#### Note

We would like to advise you that telephone calls to Volkswagen
Customer Care may be monitored and recorded as part of our training and quality assurance processes.
All our monitoring and recording processes meet Oftel regulations.