
2006 Model Year



# The Lupo





### Contents.

5	Safety.
8	Engines.
0 – 25	Equipment
2 4 6 8 20	The Lupo E. The Lupo S. The Lupo Sr The Lupo G Optional equ
26 – 31	Colours an
28 90	Paint, uphol Combinatio
82 - 39	Engine spe
2 8	Technical sp Standard eq

Philosophy.

port. GTI. quipment.

### nd upholstery.

olstery and leather. ons.

### ecifications and equipment list.

pecifications. quipment list.

Volkswagen service.

- **01** The interior of the Lupo Sport with stylish interwoven velour and optional single CD player.
- **02** All models feature driver's and front passenger's vanity mirrors with cover.
- **03** A third sun visor is standard on all models.
- **04** A slick, five speed manual gearbox is standard on the E, S and Sport models.



### The Lupo.

Today's driving environment has radically changed, so when choosing your new car, you want one that's versatile. Probably a compact design that's economical\* and highly manoeuvrable – but not at the expense of quality and comfort. In short, you need a Lupo. Although small enough to revel in city traffic and prey upon lesser sized parking spaces, its size is deceptive. Step inside and you'll discover a practical interior that will comfortably accommodate your daily needs.

\* Please see pages 32 – 35 for fuel consumption figures. Please note Lupo models are only available from stock and are not available to factory order.







**01** For greater comfort and safety, the front seat belts are height-adjustable.

**02** The proven safety of anti-lock brakes is standard on all models.

**03** Rear head restraints provide added protection and a luxurious finish.





When designing a small car, safety is an important element. The chassis is extremely rigid and is equipped with crumple zones to absorb impact. The Lupo is a fine example of strength through design. This is evident when driving the Lupo, as its torsional rigidity improves handling and roadholding.

The Lupo has set an enviable standard amongst the supermini class and, with such an extensive list of safety features, it's easy to see why.

Passive safety features help minimise injury during an accident and the Lupo is equipped with numerous examples. There are twin airbags and a strengthened chassis reinforced with torsional rods and crumple zones to absorb energy during an accident. Additional door-mounted side impact bars provide further resistance to prevent the door penetrating the inner cell following a collision. The front seat belts can be adjusted to three height settings and are also fitted with pre-tensioners for greater restraint.

For the youngest members of your family, the innovative and convenient Isofix child safety system provides added protection. By attaching the Isofix child seat to pre-installed fixings directly on the chassis, the seat remains firmly in place and there's no need for the lengthy process of threading seat belts.

- **04** Full sized airbags for driver and front passenger are standard.
- **05** Strengthened square and longitudinal rods ensure greater stability.

1

In addition, Anti-lock Braking System (ABS) is standard on all models. This sophisticated system helps to prevent the wheels from locking during heavy or emergency braking, enabling the Lupo to remain steerable and significantly reducing stopping distances.



### The engines.

Thanks to Volkswagen's advanced engineering, the engines available for the Lupo are particularly efficient, economical and smooth running.


There are four petrol engines – a 1.0 litre 50 PS, a 1.4 litre 75 PS, also available with an automatic transmission, a 1.4 litre 16V 100 PS and the performance orientated 1.6 litre 16V that drives the Lupo GTI. This exceptional engine delivers 125 PS and powers the Lupo GTI from 0 - 62 mph in just 8.2 seconds and on to a top speed of 127 mph, where the law permits.

Few small cars offer a diesel equipped with a turbocharger – but the Lupo does. Its 1.4 litre TDI 75 PS engine delivers a superb blend of performance and economy. It can take you from 0 - 62 mph in just 12.3 seconds, but can still achieve 78.5 mpg on the Extra-urban cycle\*.

You can also choose a 1.7 litre diesel, available for the E and S, which generates 60 PS and is capable of 78.5 mpg on the Extra-urban cycle\*.

 The impressive 1.6 litre 16V 125 PS engine powers the Lupo GTI. The power of a turbo with the economy of a diesel: the 1.4 litre TDI 'Pumpe Düse'. The sporty 1.4 litre 16V engine delivers an impressive 100 PS.

 $\,^*\,$  Please see pages 32 – 35 for fuel consumption figures. Please note Lupo models are only available from stock and are not available to factory order.



With so many benefits, the Lupo will always be the right choice.

Model shown is S.



### The Lupo E.

The interior of the Lupo is inspirational. Not only do the fabrics portray the Lupo's cheerful character, it's also extremely comfortable.

The front seats, for example, are mounted on rollers, so adjustment is both smooth and effortless. The seats themselves are ergonomically contoured to provide exceptional support and include front and rear head restraints. So whether you're tackling a twisting road or a long drive, you'll appreciate the comfort and security they provide. The front seats are also equipped with a backrest release mechanism which allows the backrest to fold forwards.

All models have power steering and you can adjust the driver's seat and steering wheel for height, to help achieve a comfortable driving position. As you'd expect with a Volkswagen, a number of safety features are built in, ABS brakes are also fitted as standard on all models.

For a small car you'll find the rear seats perfect when you need to carry additional passengers. Or, perhaps, more luggage? With a two seater rear configuration that splits 50:50, you have the utmost adaptability.


The attractive 'Strike' design interior is available in Black or Flannel Grey to complement your choice of exterior colour.


You'll also find plenty of storage space for your travel essentials, such as the door storage nets or the lower dashboard shelf, whilst the practical cup holder is ideal for long journeys.





- **01** To achieve the most comfortable driving position, the steering wheel is height-adjustable.
- **02** As standard, the driver's seat is height-adjustable.
- **03** The interior of the Lupo E with attractive 'Strike' cloth.





### The Lupo S.

If you're seeking small car convenience with larger car comforts, look no further than the Lupo S.

You only have to see the 'Plaza' upholstery to realise the Lupo S is exceptional in its sector – one that exudes quality.

There's an extensive list of standard equipment including body-coloured door mirrors, side bump strips and door handles, central locking, electric front windows and 'easy entry' seats that allow quicker access to the rear seats.

And don't forget the features that are standard on every Lupo, like ABS brakes, folding rear seats, a third central sun visor, vanity mirrors on both the driver and front passenger sun visors and a 'Beta' security coded radio/cassette player ('Gamma' on GTI).





01 The interior of the Lupo S with 'Plaza' cloth.
02 Manual opening rear windows are standard on the Lupo S.
03 - 04 Front fog lights and heated windscreen washer jets are available together as an optional extra.

04

### The Lupo Sport.

Its combination of size, weight distribution and power makes the Lupo Sport extremely swift and agile. It also ensures it's great fun to drive.

To power the Lupo Sport you can choose either a petrol or diesel engine. The 1.4 litre 16 valve petrol engine develops 100 PS and that's enough power to accelerate the Lupo Sport from 0 - 62 mph in just 10 seconds on its way to a top speed of 116 mph, where the law permits.

Alternatively, the 1.4 litre 75 PS TDI combines the power of a turbo with the economy of a diesel and achieves 0 - 62 mph in 12.3 seconds, whilst achieving 64.2 mpg on the Combined cycle\*.

Externally, its sporty character is underlined with 'Kyalami' 14 inch alloy wheels with anti-theft wheel bolts, front fog lights and heated windscreen washer jets.


Stylish black interwoven velour upholstery has been used on the seats and the door trims which complements the individual appeal that characterises the Lupo Sport.


\* According to EU Directive 99/94. Please see pages 32 – 35 for fuel consumption figures.



- **01** Stylish 'Kyalami' 14" alloy wheels with 185/55 tyres are standard on the Sport.
- **02** A single chrome centre exhaust is exclusive to the Sport (not available on TDI).
- **03** Interior shown is Sport with optional single CD player.







### The Lupo GTI.

Since Volkswagen created a motoring revolution in 1976 with the launch of the first GTI, only a select few models have displayed these prestigious letters. Sharing performance, roadholding and a dynamic driving experience, every GTI has worn the badge with pride. The Lupo is no exception.

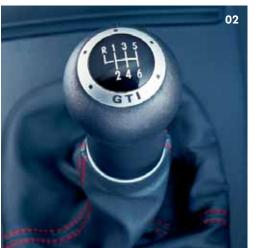
The secret of the Lupo GTI's performance capability is a combination of engine efficiency and a lightweight construction. Its 16 valve engine features variable valve timing on the inlet camshaft, leading to a flatter torque curve. It generates a torque of 152 Nm at just 3,000 rpm, providing good pulling power, even at low engine revolutions. Weight is a crucial factor and the Lupo GTI totals just 1,038 kg. This is achieved by making the bonnet, doors and wheel arches from lightweight aluminium.

With the Lupo GTI, performance is not at the expense of fuel efficiency. A top speed of 127 mph (where the law permits) and 0 - 62 mph in 8.2 seconds are complemented by a Combined fuel consumption figure of over 38 mpg\*. To match such performance, the Lupo GTI is equipped with disc brakes all round, ventilated at the front, and ABS as standard.

Externally, the Lupo GTI possesses distinctive styling. Flared wheel arches, side skirts, a deep front sill, a spoiler bumper with integrated air inlets and mesh grille combine to provide great presence. Its aesthetic exterior is completed with 'Bathurst' 15 inch alloy wheels, lowered sports suspension, Xenon headlights, a rear roof spoiler, centrally mounted chrome twin exhaust tailpipe and a GTI badge. This stunning exterior can be finished in Black, Tornado Red, Metallic Reflex Silver and Pearl Effect Grey Anthracite.

The performance theme continues inside with front sports seats, leather rimmed three-spoke steering wheel, black headlining, black or red/black interwoven velour upholstery, aluminium foot pedals and a 'Gamma' radio/cassette player with eight speakers.

\* According to EU Directive 99/94. Please see pages 32 – 35 for fuel consumption figures.






- **01** The sporty interior of the Lupo GTI.
- **02** The slick, six speed transmission is capped by a stylish aluminium gear knob.
- **03** The mesh front grille enhances the sporty appearance of the GTI.

Extensive optional equipment – because we all have different needs.

Model shown is GTI with optional Reflex Silver metallic paint.



#### Electric windows.

The convenience of electric front windows and central locking is standard on the Lupo S, Sport and GTI models. Available as an option on the Lupo E.

#### Leather upholstery\*.

Optional black leather upholstery perfectly complements the unique interior of the Lupo. The optional leather upholstery pack includes leather rimmed steering wheel, gear knob, gaiter (not auto) and individually heated front sports seats with a choice of five preset temperature settings.





- **01** The convenience of electric front windows and central locking.
- **02** The optional heated seats have five preset temperature settings.
- **03** Sumptuous black leather upholstery\* with heated front sports seats is optional on S, Sport and GTI models.



\* Generally all parts of leather upholstery in direct contact with the driver or passengers are leather, all other areas may contain leatherette.

- **04** Stylish 'Kyalami' 14" alloy wheels with 185/55 tyres, optional on E and S models.
- **05** The elegant finish of 14" steel wheels with 185/55 tyres, optional on E and S models.
- **06** Side airbags provide greater protection for the driver and front seat passenger. Standard on GTI, optional on all other models.



#### Wheels.

Alternative wheel designs are a simple way to personalise your Lupo.

For E and S models you can choose either the classic design of the 14 inch steel wheels or the stylish addition of 14 inch alloy wheels.

#### Airbags.

In the unfortunate event of an accident involving a side impact of sufficient severity, the side airbag will inflate within milliseconds. Designed to protect the thorax region (upper body) and the pelvis from lateral bruising, only the airbag on the side of the impact will inflate.





- **01** The large fabric sunroof folds neatly back at the touch of a button. Model shown is the Lupo E with optional 'Kyalami' alloy wheels.
- **02** The electrically operated sunroof has a 'one-touch' open/close facility.

#### Open Air.

The Open Air module is the cost-effective way of sampling the fun of a cabriolet. At the touch of a button the large fabric sunroof folds neatly back to unleash the thrill of an open top. To reduce internal wind noise, it comes with a fixed aerodynamic roof spoiler. Available on all models except GTI.

#### Sunroof.

The fully automatic operation of the electric sunroof allows you to open or close the sunroof to a desired setting in one swift action. It comes complete with silicone-damped grab handles and is available as an option on all models.





#### Air conditioning.

Air conditioning provides year round comfort. In the summer months it provides welcome relief from hot and humid temperatures, but it's a highly effective in the winter when it can help reduce humidity and ma a comfortable climate, which may benefit allergy sufferers. Available or models except those with 1.7 litre SDI engines.

#### Rear vent windows.

Manual opening rear vent windows improve interior ventilation for hot summer days. Available as an option on E and Sport TDI and standard on S models only.

#### Single CD player.

The single CD player is compatible with both the 'Beta' or 'Gamma' radio/cassette players and fits neatly into the space underneath. Available as an option on all models.



	03	The optional CFC-free air
		conditioning has an air circulation
		switch to boost performance.
lso	04	Manual opening rear vent windows
aintain		for improved ventilation.
n all	05	Clear and simple. The single
		CD player.

## Colours to fire your imagination.

Model shown is Sport.



### Paint.

Non-Metallic paint	black*	A1	candy white	B4	tornado red	G2	
							E 'Strik
	sunflower*	TI	soft blue	3J			
							S 'Plaze
Metallic paint*	sage green	W3	platinum grey	2R	reflex silver	8E	
	Pearl Effect paint*		grey anthracite	F8	laser blue	Y3	
							Sport Interv


\* Black, Sunflower, Metallic and Pearl Effect paints and leather upholstery are optional at extra cost. <sup>1</sup>Not available on Sport models.


<sup>2</sup> Generally all parts of leather upholstery in direct contact with the driver or passengers are leather, all other areas may contain leatherette.

Please note: The print processes do not allow exact reproduction of the paint and upholstery colours.

For further details, please contact your Volkswagen retailer. Please note Lupo models are only available from stock and are not available to factory order.

### Upholstery.







### Combinations.

Seat upholstery	Carpets	Dashboard	black A1*	candy white B4	tornado red G2	sunflower T1*	soft blue 3J	sage green metallic W3*	platinum grey metallic 2R*	reflex silver metallic 8E*	grey anthracite pearl effect F8*	laser blue pearl effect Y3*
E – 'Strike' cloth	•											
flannel grey (BA)	grey	black	•	•	•	_	_	•	•	•	•	-
black (BB)	black	black	•	•	•	•	•	•	•	•	•	•
S – 'Plaza' cloth	•											
black/black (HJ)	black	black	•	•	•	•	•	•	•	•	•	•
flannel grey/grey (HK)	grey	black	•	•	•	-	•	•	•	•	•	•
red/black (HL)	black	black	•	•	•	-	-	-	•	•	•	-
blue/flannel grey (HM)	grey	black	•	•	-	-	•	-	•	•	•	•
Sport – Interwoven velour	black	black	•									
black (UX)	DIACK	DIACK	•	•	•	-	•	-	-	•	•	•
GTI – Interwoven velour	•											
black (UX)	black	black	•	-	•	_	_	_	-	•	•	-
red/black (UZ)	black	black	•	-	•	-	-	-	-	•	•	-
S, Sport, GTI – Optional leather sports seats *,1	0											
black (TL)	black	black	0	0	0	0	0	0	0	0	0	0
Open Air – Electric full folding sunroof	0		0									
black (PS)			0	0	0	-	0	-	-	0	0	0

\* Black, Sunflower, Metallic and Pearl Effect paints and leather upholstery are optional at extra cost.

<sup>1</sup> Generally all parts of leather upholstery in direct contact with the driver or passengers are leather, all other areas may contain leatherette. Please note Lupo models are only available from stock and are not available to factory order.

• Standard O Optional at extra cost – Not available

### Technical specification.

Engine	Engine type
	Cubic capacity, ltrs/cc
	Bore/stroke, mm
	Max. output, PS <sup>(01)</sup> /kW
	at rpm
	Max. torque, lbs.ft/Nm
	at rpm
	Compression ratio
	Gearbox
	Alternator, A
	Battery, A (Ah) – manual gearbox
	– automatic gearbox
Weights, kgs	With manual gearbox:
	Unladen weight (02)
	Gross vehicle weight
	Payload (02)
	Axle load limit: Front
	Rear
	With automatic gearbox:
	Unladen weight (02)
	Gross vehicle weight
	Payload (02)
	Axle load limit: Front
	Rear
Trailer load limits, kgs (03)	Braked 12% incline
nuner loud lillins, kgs · ·	Unbraked
	Uliblaked
Performance	Top speed†, mph (km/h) – manual gearbox
	– automatic gearbox
	Acceleration, secs 0 - 62 mph – manual gearbox
	– automatic gearbox
	ABI insurance group
Environmental information	Fuel grade, minimum
	Fuel tank capacity, galls/ltrs
	Official fuel consumption, mpg/ltr per 100 km – manual gearbox <sup>(04)</sup> :
	Urban
	Extra-urban
	Combined
	Official fuel consumption, mpg/ltr per 100 km – automatic gearbox <sup>(04)</sup> :
	Urban
	Extra-urban
	Combined
	Official CO <sub>2</sub> emission, g/km $^{(07)}$ – manual gearbox
	- automatic gearbox
	– automatic gearbox Emission class
	Noise, dB – manual gearbox
	– automatic gearbox
Maximum luggage capacity, cu.ft/litres	Rear seat upright, 5 seats (4 seats)
VDA measuring method using 200 x 100 x 50 mm blocks	Rear seat folded

Е E, S 1.0 litre 50 PS 1.4 litre 75 PS Four cylinder in-line – petrol Four cylinder in-line – 1.0/999 1.4/1390 67.1/70.6 76.5/75.6 50/37 75/55 5000 5000 63/86 92/126 3000-3600 3800 10.7:110.5:1Five speed manual Five speed manual Four speed automatic -70 70 175 (36) 220 (44) 280 (60) \_ 946 997 1340 1390 393 394 760 710 690 690 1031 \_ 1420 \_ \_ 389 780 \_ 690 \_ 650 800 450 450 94 (152) 106 (172) 104 (168) \_ 12.0 17.7 13.9 -2 3 Unleaded, 95/91 RON (05) Unleaded, 95/91 RON (05) 7.5/34 7.5/34 36.2/7.8 32.5/8.7 60.1/4.7 57.6/4.9 44.8/6.3 48.7/5.8 28.0/10.1 49.6/5.7 \_ 38.7/7.3 \_ 139 151 175 \_ EURO 4 EURO 4 72.5 72.5 71.0 4.9 (4.6)/140 (130) 4.9 (4.6)/140 (130) 29.4/830 29.4/830

## Sport 1.4 litre 100 PS

petrol	Four cylinder in-line – petrol
	1.4/1390
	76.5/75.6
	100/74
	6000
	92/126
	4400
	10.5 : 1
	Five speed manual
	-
	70
	220 (44)
	-
	1005
	1400
	395
	760
	690
	-
	-
	-
	-
	-
	800
	450

116 (188)	
-	
10.0	
-	
6	

Unleaded, 95/91 RON (05)
7.5/34
29.4/9.6
54.3/5.2
41.5/6.8
-
-
-
163
-
EURO 4
73.0
-

4.9 (4.6)/140 (130) 29.4/830

### Technical specification.

Engine	Engine type
	Cubic capacity, ltrs/cc
	Bore/stroke, mm
	Max. output, PS <sup>(01)</sup> /kW
	at rpm
	Max. torque, lbs.ft/Nm
	at rpm
	Compression ratio
	Gearbox
	Alternator, A
	Battery, A (Ah)
Weights, kgs	With manual gearbox:
	Unladen weight <sup>(02)</sup>
	Gross vehicle weight
	Payload (02)
	Axle load limit: Front
	Rear
Trailer load limits, kgs (03)	Braked 12% incline
	Unbraked
	onbluxed
Performance	Top speed†, mph (km/h)
	Acceleration, secs 0 - 62 mph
	ABI insurance group
Environmental information	Fuel grade, minimum
	Fuel tank capacity, galls/ltrs
	Official fuel consumption, mpg/ltr per 100 km – manual gearbox <sup>(04)</sup> :
	Urban
	Extra-urban
	Combined
	Official CO <sub>2</sub> emission, g/km – manual gearbox (07)
	Emission class
	Noise, dB – manual gearbox
Maximum luggage capacity, cu.ft/litres	Rear seat upright, 5 seats (4 seats)
VDA measuring method using 200 x 100 x 50 mm blocks	Rear seat folded

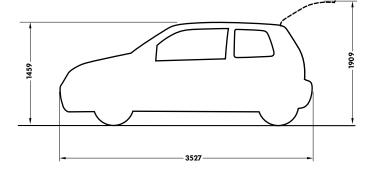
† Where the law permits.

Please note Lupo models are only available from stock and are not available to factory order.

### **Dimensions.**

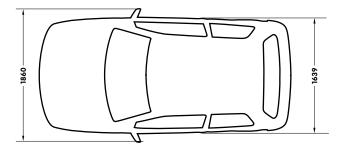
Dimensions.		E, S, Sport	GTI
Exterior dimensions	Length, mm	3527	3524
	Width – excluding door mirrors, mm	1639	1640
	Width – including door mirrors, mm	1860	1860
	Width – opened front doors, mm	3913	3913
	Height, mm	1459	1457
	Height – opened bonnet/floor, mm	1688	1674
	Height – opened tailgate/floor, mm	1909	1895
	Wheelbase, mm	2321	2318

GTI 1.6 litre 125 PS	E, S 1.7 litre SDI 60 PS	Sport 1.4 litre TDI 75 PS
Four cylinder in-line – petrol	Four cylinder in-line – diesel	Three cylinder in-line – diesel
1.6/1598	1.7/1716	1.4/1422
76.5/86.9	79.5/86.4	79.5/95.5
125/92	60/44	75/55
6500	4200	4000
112/152	84/115	144/195
3000	2200-3000	2200
11.5:1	19.5:1	19.5 : 1
Six speed manual	Five speed manual	Five speed manual
70	90	120
280 (60)	330 (61)	330 (61)
1038	1042	1057
1320	1042	1450
282	388	393
770	800	820
600	690	690
TBA	800	800
TBA	450	450
127 (205)	97 (157)	106 (170)
8.2	16.8	12.3
11	3	4
	D · 1/06)	D: 1/05)
Unleaded, 95/91 RON (05)	Diesel <sup>(06)</sup>	Diesel <sup>(06)</sup>
7.5/34	7.5/34	7.5/34
26.9/10.5	47.9/5.9	49.6/5.7
50.4/5.6	78.5/3.6	78.5/3.6
38.2/7.4	64.2/4.4	64.2/4.4
178	119	119
EURO 4	EURO 3	EURO 3
74.0	73.0	73.0
4.6 (N/A)/130 (N/A)	4.9 (4.6)/140 (130)	4.9 (4.6)/140 (130)
29.4/830	29.4/830	29.4/830
20,11000	23.11030	23.11000



Please note: dimensions shown are for E, S and Sport models only.

## Sport



### **Technical specification.**

- 01) The maximum power output figures are quoted in PS (or Pferdestärke, which is the metric equivalent of horsepower). To convert from metric to imperial horsepower, divide the PS figure by 1.0139.
- 02) Figures are calculated in accordance with manufacturer's criteria. Vehicle unladen weight ranges with 90% tank capacity without driver (75 kg). The individual unladen weight depends on the specification of the vehicle, this then reduces the possible payload accordingly.
- 03) With increasing altitude the engine performance diminishes. From 1,000 m above sea level and for every 1,000 m thereafter 10% of the vehicle/trailer weight (trailer weight + gross vehicle weight) must be deducted.
- 04) Official fuel consumption according to EU Directive 99/94. The consumption calculation according to 1999/100/EC is based on the actual unladen weight of the vehicle. Additional specifications can lead to a higher weight class and hence to consumption figures of this higher weight class. The driving style, road and traffic conditions, environmental influences and vehicle condition can in practice lead to consumption figures, which may differ from those calculated with this standard.
- 05) Thanks to the knock control, unleaded four star (at least 95 RON) can be used instead of Super plus unleaded.
- 06) The use of bio diesel according to DIN 51606 is possible to about -10°C.
- 07) The weight of a vehicle will influence the level of CO<sub>2</sub> emission it produces; as a result, vehicles with higher levels of specification and factory-fitted options may emit higher levels of CO<sub>2</sub>. The CO<sub>2</sub> figure quoted for each vehicle is the maximum possible. The unladen weight of the vehicle is calculated by range at the time of manufacture and the maximum possible CO<sub>2</sub> emission for that weight range is applied according to the Council Directive 80/1268EEC as amended by Commission Directive 1999/100/EC on the approximation of the laws of the member states relating to the carbon dioxide emissions and the fuel consumption of motor vehicles.

### The technology.

#### Engines

- Front transversely-mounted
- 1.0 litre/50 PS<sup>(01)</sup> (37 kW) petrol engine. Hydraulic, maintena tappets. Electrically driven, thermostatically controlled cod fan. Light alloy cross flow cylinder head with belt driven si overhead camshaft.
- 1.4 litre/75 PS<sup>(01)</sup> (55 kW) petrol engine. Hydraulic, maintena tappets. Electrically driven, thermostatically controlled cod fan. Light alloy cross flow cylinder head with belt driven do overhead camshaft.
- 1.4 litre/100 PS<sup>(01)</sup> (74 kW) petrol engine. Hydraulic, mainten tappets. Electrically driven, thermostatically controlled cod fan. Light alloy cross flow cylinder head with belt driven do overhead camshaft.
- 1.6 litre/125 PS<sup>(01)</sup> (92 kW) petrol engine. Cast iron cylinder alloy cylinder head with double overhead camshaft.
- 1.7 litre/60 PS<sup>(01)</sup> (44 kW) diesel engine. Hydraulic, maintena tappets. Electrically driven, thermostatically controlled cod fan. Light alloy cross flow cylinder head with belt driven si overhead camshaft.
- 1.4 litre/75 PS<sup>(01)</sup> (55 kW) diesel engine. Alloy cylinder block cylinder head with single overhead camshaft.

#### Transmission

- Front wheel drive
- Five speed manual: 1.0 litre 50 PS, 1.4 litre 75 PS, 1.4 litre 100 PS, 1.7 litre SDI 60 PS, 1.4 litre TDI 75 PS
- Six speed manual: 1.6 litre 125 PS
- Four speed automatic: 1.4 litre 75 PS

#### **Running gear**

- Front axle: McPherson suspension struts and coil springs. Track stabilising steering geometry
- Rear axle: Torsion beam trailing arm
- Turning circle: 33.5 feet/10.2 metres (34.1 feet/10.4 metres on GTI 1.6 litre 125 PS)

#### Steering

- Power-assisted, maintenance-free rack and pinion. Collapsible steering column

	Brake system
	– 1.0 litre/50 PS <sup>(01)</sup> petrol engine
	– 1.4 litre/75 PS <sup>(01)</sup> petrol engine
ance-free	– 1.7 litre/60 PS <sup>(01)</sup> diesel engine
oling	– 1.4 litre/75 PS <sup>(01)</sup> diesel engine
ngle	ABS Diagonally split circuits,
0	servo assisted, load sensitive
	brake pressure regulator
ance-free	Front: Discs
oling	Rear: Self-adjusting drums
ouble	
	– 1.4 litre/100 PS <sup>(01)</sup> petrol engine
	ABS Diagonally split circuits,
nance-free	servo assisted, load sensitive
oling	brake pressure regulator
ouble	Front: Discs
	Rear: Discs
block,	– 1.6 litre/125 PS <sup>(01)</sup> petrol engine
	ABS Diagonally split circuits,
	servo assisted, load sensitive
ance-free	brake pressure regulator
oling	Front: Ventilated discs
ngle	Rear: Discs
and	

### Standard equipment.

#### Standard items of equipment E

#### Volkswagen service

- 3-year/60,000 miles warranty (whichever is soonest)
- 3-year paintwork warranty
- 12-year body protection warranty
- Volkswagen Assistance

#### Please see pages 40 and 41 for more details

#### Exterior

- Black door mirrors
- Black side bump strips, door handles and roof strips
- Body-coloured bumpers
- Full size wheel trims
- Galvanised body
- Green tinted glass
- White front indicators and darkened rear lenses
- 5<sup>1</sup>/<sub>2</sub>J x 13 steel wheels with 175/65 R13 tyres

#### Interior

- Three-spoke steering wheel
- Upholstery 'Strike' cloth

#### Function

- Ashtray in centre console, illuminated
- Blue instrument lighting
- Cigarette lighter
- Cup holder and coin tray, front
- Driver's and front passenger's vanity mirrors with cover
- Driver's seat height adjustment
- Electronic engine immobiliser
- Front seats backrest release
- Front wiper with 2 speeds and interval delay
- Full size steel spare wheel
- Halogen clear headlights
- Heating and ventilation with 4 speed fan
- Height-adjustable steering wheel
- Interior lighting
- Internally adjustable door mirrors
- Load lip protective shield
- Lockable fuel filler flap
- Low fuel warning light
- Luggage compartment cover
- Net front door side pockets
- Power-assisted steering
- Radio/cassette 'Beta' with RDS, 4 front speakers and roof aerial
- Rear wiper with interval delay
- Rev counter
- Service interval display
- Split folding rear seat (centre split)
- Storage area for first aid kit and warning triangle
- Third sun visor
- Warning 'lights on' buzzer

#### Safety

- ABS (Anti-lock Braking System)
- Driver's and front passenger's airbags
- Front and rear head restraints
- Height-adjustable front three-point seat belts with tensioners
- High level 3rd brake light
- Isofix preparation (for 2 rear child seats)
- Rear three-point seat belts x 2

#### Additional items of equipment S

#### Exterior

 Body-coloured door mirrors, side bump strips and door handles

#### Interior

– Upholstery – 'Plaza' cloth

#### Additional items of equipment Sport

#### Exterior

- Alloy wheels, four 6J x 14 'Kyalami' with 185/55 R14 tyres and anti-theft wheel bolts
- Centre exhaust tailpipe (not TDI)

#### Interior

– Upholstery – Interwoven velour (Black only)

#### Additional items of equipment GTI

#### Exterior

- Alloy wheels, four 6½J x 15 'Bathurst' with 205/45 R15 tyres and anti-theft wheel bolts
- Centre exhaust twin tailpipe
- Mesh front grille
- Roof spoiler, rear

#### Interior

- Aluminium pedals clutch, brake and accelerator
- Front sports seats
- Leather GTI gear knob
- Leather three-spoke steering wheel
- Upholstery Interwoven velour

#### Function

- Anti-hijack internal central locking button
- Central locking
- Easy entry sliding seats (for access to rear seats)
- Electric windows, front
- Front passenger's seat height adjustment
- Manual rear vent windows (S only)
- Map pocket behind driver's seat

#### Function

- Electrically heated and adjustable door mirrors
- Front fog lights (Sport only)
- Heated windscreen washer jets
- Temporary steel space saver spare wheel (Sport only, not TDI)

#### Safety

- Front seat side impact airbags

#### Function

- Alarm with interior protection and remote central locking
- Carpet mats, front and rear
- Cup holders, front x 2
- Gas discharge (Xenon) dipped beam with headlight washers and automatic height adjustment (without front fog lights)
- Radio/cassette 'Gamma' with RDS, 8 speakers and roof aerial
- Repair kit (no temporary steel space saver spare wheel)
- Sports suspension
- 6 speed manual gearbox

### Volkswagen service for your peace of mind.

#### The Volkswagen Warranty.

#### Three-year Warranty.

All Volkswagen Lupos come with a three-year/60,000 miles warranty, which protects your car against the failure of most mechanical and electrical components due to manufacturing defects. This comprises a two-year manufacturer's warranty with unlimited mileage plus a further one-year/60,000 miles (whichever is soonest) Retailer Warranty. Should the mileage exceed 60,000 miles within the first two years, the manufacturer's two-year warranty will still be valid. If an additional warranty for subsequent years or higher mileage is desired, it may be purchased from an authorised Volkswagen retailer or repairer; however, this additional warranty must be purchased before the mileage reaches 60,000. Full details of the three-year warranty are available from your authorised Volkswagen retailer or repairer.

#### Three-year Paint Warranty.

The paintwork of the Lupo is covered against manufacturing defects for a period of three years. Naturally, the Lupo must be cared for in compliance with the operating instructions which will be found in your vehicle handbook. Please consult your authorised Volkswagen retailer or repairer for full warranty details.

#### 12-year Body Protection Warranty.

The internal body sections and panels of the Lupos are covered against rusting through from the inside for 12 years. Naturally, the Lupo must be cared for in compliance with the operating instructions. Please consult your authorised Volkswagen retailer or repairer for full warranty details.

#### Service Intervals for Petrol and Diesel Engines.

The Lupo is set to the Time/Distance service regime. The interval between services is 9,000 miles or 12 months (whichever is soonest). Please consult your authorised Volkswagen retailer or repairer for full details.

#### Approved Accessories.

A comprehensive range of accessories from alloy wheels to carpet mats is available to complement the factory-fitted option list. Volkswagen approved accessories purchased from and fitted by your authorised Volkswagen retailer at the point of vehicle sale will also benefit from the three-year vehicle warranty.

#### Volkswagen Insurance.

Competitive insurance premiums are available to Volkswagen owners through Volkswagen Insurance Service (Great Britain) Limited. Volkswagen Insurance guarantees that all repair work is undertaken by an authorised Volkswagen retailer or repairer. For a quotation, telephone Linkline on 0845 600 8006.

#### **Extended Warranty.**

You may purchase additional protection from your authorised Volkswagen retailer or repairer, or contact 0870 9000 115.

#### Volkswagen Finance<sup>†</sup>.

Volkswagen Finance specialises in providing funding solutions for Volkswagen drivers. Whether your Volkswagen is for private or business use, you can choose from a range of funding options. Here is our full range of finance products.

- New Solutions a personal contract plan
- Hire purchase
- Lease purchase
- Finance lease
- Contract hire

With all of our finance products you can choose one of our fixed-cost maintenance plans designed to help you budget accurately.

No matter what finance product you choose, your local Volkswagen retailer will be able to provide you with a personalised quote that could meet your budget and vehicle needs.

#### Volkswagen Assistance.

Every new car is registered for Volkswagen Assistance for one year. This provides vehicle recovery in the unlikely event of a breakdown (subject to conditions). Volkswagen Assistance can also be purchased for subsequent years. For full details, please contact your authorised Volkswagen retailer.

#### Tax Free Sales.

For full details, please contact your authorised Volkswagen retailer.

#### CO<sub>2</sub> Emission.

The weight of a vehicle will influence the level of CO<sub>2</sub> emission it produces; as a result, vehicles with higher levels of specification and factory-fitted options may emit higher levels of CO<sub>2</sub>.

The CO<sub>2</sub> figure quoted for each vehicle is the maximum possible. The unladen weight of the vehicle is calculated by range at the time of manufacture and the maximum possible CO<sub>2</sub> emission for that weight range is applied according to the Council Directive 80/1268EEC as amended by Commission Directive 1999/100/EC on the approximation of the laws of the member states relating to the carbon dioxide emissions and the fuel consumption of motor vehicles.

#### **Please Note:**

Some illustrations in this brochure do not necessarily reflect UK specifications and may not be available. In particular, controls and some items of equipment are positioned differently for the UK.

The specifications contained in this brochure are for information purposes only and are subject to change. If you require any Note: We would like to advise you that telephone calls to Volkswagen Customer Care may be monitored and recorded

specific feature, you must consult your authorised Volkswagen retailer who is regularly updated with any change in specification. Please check model availability and full specification details with your authorised Volkswagen retailer prior to ordering. as part of our training and quality assurance processes. All our monitoring and recording processes meet Oftel regulations.

<sup>†</sup> Volkswagen Finance is a trading name of Volkswagen Financial Services (UK) Limited An offer of finance depends on certain conditions. Available to people over 18 in the UK only.

### Model shown is S with optional 14" 'Kyalami' alloy wheels.



# The Lupo

Volkswagen Information Service. Telephone 0800 333 666 Internet: www.volkswagen.co.uk © Volkswagen Group United Kingdom Limited 2005. Issue: 1 June 2005. Printed in UK. PVW050LU