


# The Golf







# Setting the benchmark. Just as its exterior styling and interior comfort have evolved, so the Golf's driver assistance systems are more intelligent than ever before. Like the optional Adaptive Chassis Control (ACC), which adjusts automatically to the road surface and driving situation, and at the touch of a button, your personal requirements. Giving you a choice of three settings, Sport, Comfort or Normal, depending on the level of ride you require. And how much excitement you want, of course. CHUT Golf GTI Model shown is Golf GTI with optional 18" 'Monza Shadow' alloy wheels. 06 - The Golf







# Design

With its strong bodylines, flowing contours and aerodynamic design, the Golf is more refined and stylish than ever, while details such as the double radiator grille and sleek contoured headlights enhance its sporting appeal. Exuding quality and charisma from every angle, the Golf has a character all of its own, its flawless exterior hinting at the superior workmanship within.



The **rear design** is both sporty and elegant, with the rear light clusters blending into the bodyshape, while the integrated rear spoiler optimises the aerodynamics. The Volkswagen badge also cleverly functions as the tailgate release, which also gives the Golf its distinctive appearance,



The **stylish rear** provides a powerful statement, with the tailgate's flush design adorned with the iconic Golf logo.

Engine badging will vary by model.



The sleek **body-coloured door handles** complement the Golf's pronounced profile.



The striking 'Cherry red' rear light clusters enhance the rear design and blend perfectly into the bodywork.
Standard on BlueMotion, GT and GT BlueMotion Technology models.



The **radiator grille** in high gloss black finish helps define the face of the Golf, with chrome trimmed inserts on the grille louvres adding a sporty touch.

Standard on BlueMotion, Match, Match BlueMotion Technology, GT and GT BlueMotion Technology models.



The body-coloured door mirrors with indicators not only draw attention to the body styling, but are also highly visible to other road users and help to reduce wind noise through improved aerodynamics.



Range adjustable **Halogen headlights** with daytime running lights and integrated indicators flow seamlessly into the radiator grille, giving the Golf its distinctive appearance.



The **twin exhaust tailpipe** is a distinctive design feature of the Golf, hinting at the power beneath the bonnet.

Excluding 1.2 litre 85 PS, 1.2 litre TSI 105 PS, 1.6 litre TDI 90 PS and 1.6 litre TDI 105 PS engines.

14 - Design - The Golf - Design - 15



# The Golf S

The entry level S model is exceptionally well equipped with a wide range of features, including air conditioning with 'Climatic' semi-automatic control, electric front windows, driver's seat height adjustment and electrically heated and adjustable door mirrors. There is also a multifunction computer (Midline), power-assisted speed-sensitive steering and an RCD 210 radio/MP3 compatible CD player with four front speakers, and a convenient hill hold function which, for approximately two seconds, prevents your Golf from rolling back when pulling away on a gradient or during a hill start. The seven airbag system includes a knee airbag to help protect the driver, and practical storage compartments can be found in the roof console, centre console and doors, along with two cup holders in the front and one in the rear. The lockable glove compartment is conveniently illuminated and cooled, while 'Titanium' decorative inserts on the dash and door panels enhance the visual appeal. The parcel shelf and sill protector are removable should you need to transport bulky items and, on three-door models, the easy entry sliding seats makes it easier for passengers to get in and out.



'Spell' upholstery in 'Titan Black' gives the interior a classical elegance.



The 'Climatic' semi-automatic air conditioning system is extremely user-friendly, providing your required cabin temperature quickly and efficiently, while maintaining your selected temperature.



The RCD 210 radio/MP3 compatible CD player with four front speakers will ensure enjoyment on any journey.



Controls for the **electric front windows**, including one-touch opening and closing facility, and the electrically heated and adjustable door mirror switch are conveniently located in the driver's door.



15 inch steel wheels with full size wheel trims characterise the stylish look of the Golf S.



The **practical and durable interior of the Golf S** features 'Spell' cloth upholstery in 'Titan Black' and 'Titanium' decorative inserts in the dash and door panels.

# Cleaner, greener and better for the environment.



\*Please see pages 62-65 for CO<sub>2</sub> emissions and fuel consumption figures.

# The Golf BlueMotion

The BlueMotion offers impressive environmental credentials by intelligently refining existing technology. These factors, as well as dynamic lines and good aerodynamics reduce the vehicle's air resistance and, combined with engineering refinements such as low rolling resistance tyres, help produce exceptional economy. Innovative technology such as the Start/Stop function momentarily switches off the engine when the vehicle is stationary, in neutral and the clutch disengaged. This is notified to the driver with the 'Start Stop' symbol displayed on the multifunction computer (Highline), which then disappears when driving is resumed. The multifunction computer also includes a visual gear change recommendation for optimum fuel consumption. Battery regeneration is achieved by recuperating energy created during braking and deceleration, boosting the alternator voltage which in turn recharges the battery, it is even possible to switch the alternator off entirely which reduces engine load and improves economy. A combination of all these refinements delivers a package that offers outstanding economy up to 74.3 mpg over the Combined fuel cycle, and the 1.6 litre TDI 105~PS engine with DPF (Diesel Particulate Filter) ensures  $CO_2$  emissions are an impressively low 99 g/km, achieving a place in Vehicle Excise Duty band A, making the Golf BlueMotion exempt from the annual Road Fund Licence. However, despite all the refinements to make the BlueMotion such an economical car, there really hasn't been any compromise on standard equipment. The BlueMotion builds over the already well equipped Golf S\*, yet is enhanced further in the interior with the addition of unique 'Blue Merlin' cloth upholstery and chrome-plated button surrounds. Externally the BlueMotion is distinguished by 15 inch 'Wellington' alloy wheels with 195/65 R15 low rolling resistance tyres, sports suspension – lowered by approximately 15 mm, uniquely shaped sports bumpers, side skirts and spoiler, chrome trimmed radiator grille louvre inserts and 'Cherry red' rear light clusters.

<sup>\*</sup> Please note: Golf BlueMotion models are fitted with a tyre repair kit in lieu of steel space saver spare wheel.



The multifunction computer (Highline) provides useful statistics about your journey, such as exterior temperature, average and current fuel consumption, average speed and estimated distance to refuelling. It also includes a visual gear change recommendation for optimum fuel consumption.




Form and function – the **rear spoiler** not only enhances the BlueMotion's dynamic lines but also helps to reduce the vehicle's air resistance, and in turn reduces fuel consumption.



15 inch 'Wellington' alloy wheels with low rolling resistance tyres help to reduce the BlueMotion's fuel consumption.



The 'BlueMotion' badge at the rear symbolises its environmental credentials. For more information on BlueMotion Technologies, please see pages 44-45.



The **stylish interior of the Golf BlueMotion** features 'Titanium' decorative inserts in the dash and door panels and vibrant 'Blue Merlin' cloth upholstery.

Interior shown is Golf BlueMotion



The stylish interior of the **Golf Match** features 'Pyramid Black' decorative inserts in the dash and door panels, and front comfort seats upholstered in vibrant 'Merlin' cloth upholstery in 'Titan Black'.

Interior shown is Match DSG.

# The Golf Match and Match BlueMotion Technology

The latest addition to the Golf range is the impressively equipped Match. The Match and Match BlueMotion Technology models offer an impressive level of specification. A leather trimmed three-spoke multifunction steering wheel, gear knob and handbrake grip, multifunction computer (Highline) with 1.4 litre TSI 122 PS and 2.0 litre TDI 140 PS manual models gaining visual gear change recommendations for optimum fuel consumption, front and rear parking sensors with optical and audible warning and reading lights, front and rear, to name but a few. Crystal clear radio reception is now possible from the RCD 510 touch-screen DAB digital radio/MP3 compatible six CD autochanger including MDI (Multi Device Interface) with USB and iPod connection cables and an AUX-in socket for connection to an external multimedia source (e.g. iPod or MP3 player), while Bluetooth telephone preparation allows you to use your phone safely whilst driving. Stylish 16 inch 'Croft' alloy wheels with 205/55 R16 tyres and chrome trimmed radiator grille louvre inserts give the exterior a distinctly sporty appeal, while inside luxuries include a rain sensor and automatic dimming interior rear-view mirror, dusk sensor with automatic driving lights and an automatic coming/leaving home lighting function. Height-adjustable front comfort seats with lumbar support help make your journey more comfortable, as does cruise control and 'Merlin' upholstery, 'Pyramid Black' decorative inserts, and chrome-plated light switch surround give the interior a luxurious feel, and the Match also features an alarm with interior protection and electric rear windows on five-door models. Additional comfort is provided by the front centre armrest featuring, two air vents and two cup holders, and the rear centre armrest offers a load-through provision for transporting longer items. Opting for BlueMotion Technology on the Golf Match helps improve fuel consumption, achieving up to 68.9 mpg over the Combined fuel cycle and producing a CO<sub>2</sub> emission figure of 107 g/km. To read more on BlueMotion Technologies, please see pages 44-45.



The front centre armrest features both a Multi Device Interface (MDI) and an AUX-in socket with the facility to connect, charge and store a compatible iPod or USB device. The rear passengers also benefit from two rear air vents and two cup holders.



The RCD 510 DAB digital radio/dash-mounted MP3 compatible six CD autochanger features a large 6½ inch touch-screen colour display with intuitive menu navigation. Additional features include an AUX-in socket for connection to an external multimedia source, SD memory card slot and Bluetooth telephone preparation for HFP (Hands Free Profile) enabled telephones, allowing calls to be rerouted to your car's audio system.

Please contact your retailer for specific phone compatibility.



At speeds of over 19 mph, **cruise control** keeps your selected speed constant, enabling you to relax on longer journeys, without having to keep an eye on your speedometer.



Specify the Golf Match with 'BlueMotion Technology' and you'll benefit from around 10% improved fuel consumption along with an impressive  $\mathrm{CO}_2$  emission figure from just 107 g/km.



16 inch 'Croft' alloy wheels make
a lasting impression with their
contemporary elegance. Match
BlueMotion Technology models feature
low rolling resistance tyres, which help
to reduce fuel consumption.

# The Golf GT and GT BlueMotion Technology

The exclusive GT and GT BlueMotion technology models features an extremely high level of specification, both inside and out, ensuring dynamic appeal and immense satisfaction. GT models feature 17 inch 'Porto' alloy wheels and lowered sports suspension by approx. 15 mm, whilst BlueMotion Technology models feature 16 inch 'Cleveland' alloy wheels with low rolling resistance tyres which help to reduce fuel consumption. Chrome trimmed front air intake surround, front fog light surrounds and radiator grille louvre inserts give both models a stylish, sporty look. The exterior is further enhanced by front fog lights with static cornering function and rear tinted windows 65% light absorbing from the B pillar back. Inside, front sports seats with height and lumbar adjustment are covered in high quality Alcantara upholstery on the seat centre sections and 'Microfibre' side bolsters, and the three-spoke steering wheel, gear knob and handbrake grip are all finished in luxurious leather trim. 'Matt Chrome' decorative inserts and chrome-plated door mirror switch surround, electric window switch and light switch surrounds further enhance the sumptuous interior, as do front and rear carpet mats. Superb acoustics are provided by the powerful eight speaker RCD 310 radio system, which features an MP3 compatible CD player, AUX-in socket and MDI (Multi Device Interface), allowing connection of an external multimedia source, such as an iPod or MP3 player; and both the radio system and multifunction computer (Highline) can be controlled via the intuitive leather trimmed multifunction steering wheel. A tyre pressure indicator is also included, which will alert you of any loss in tyre pressure, while the front centre armrest with two rear air vents and cup holders adds an extra touch of comfort. If you opt for a GT BlueMotion Technology model, you will benefit from improved fuel consumption, achieving up to 65.7 mpg over the Combined fuel cycle and producing a CO<sub>2</sub> emission figure of 114 g/km. To read more on BlueMotion Technologies, please see pages 44-45.



The leather trimmed three-spoke multifunction steering wheel, gear knob and handbrake grip add an air of exclusivity.

Interior shown features DSG gearbox and optional leather upholstery. Some parts of leather interior will contain artificial leather.



Front fog lights including static cornering function which illuminates when indicating or turning at low speed. Not only do they improve safety in the event of poor visibility, but with a chrome trimmed surround, they also provide a sporty finish.



Exclusive to the Golf GT and GT BlueMotion Technology is the chrome-plated electric door mirror switch surround.




Radio systems, multifunction computer (Highline) and optional Bluetooth telephone preparation can be operated easily and comfortably via the leather trimmed multifunction steering wheel.



17 inch 'Porto' alloy wheels complete with sports suspension, lowered by approximately 15 mm, combine to create a stylish and sporty exterior on GT models.



16 inch 'Cleveland' alloy wheels with low rolling resistance tyres, for the GT BlueMotion Technology model, not only look good, but they also help to reduce fuel consumption.



The **dynamic** and **sporty interior** of the **Golf** GT features front sports seats upholstered in high quality Alcantara in the seat centre section and 'Microfibre' side bolsters. This exclusive interior is finished off with 'Matt Chrome' decorative inserts in the dash and door panels.

Interior shown is GT featuring optional 2Zone electronic climate control and RCD 510 touch-screen radio system.

**26** – Equipment – **The Golf** Equipment – **27** 



# The Golf GTD

You want a sporty car, but no compromise on comfort? One that is fuel efficient\*, yet still has an astounding ride and exceptional handling? A car with a stunning design, but still offers the highest levels of build quality? Then climb in. You've found it. The GTD's 2.0 litre TDI 170 PS diesel engine with common rail technology provides a near perfect combination of performance and fuel efficiency – 350 Nm of torque, 0 - 62 mph in just 8.1 seconds, yet is capable of returning up to 55.4 mpg over the Combined fuel cycle along with impressive CO<sub>2</sub> emissions of just 134 g/km. The exterior boasts striking 17 inch 'Seattle Shadow' alloy wheels, GTD styling pack including uniquely shaped front and rear bumpers with integrated front fog lights and honeycomb front air intake, and LED technology incorporated into the rear tail and number plate lights to create a distinctive look to the Golf GTD. The interior of the Golf GTD offers all the excitement of a sporty driving experience without having to compromise on comfort and functional features. From the sports seats in unique 'Jacara Mono' cloth and black headlining, to the grey decorative stitching on the GTD specific flat bottomed multifunction leather trimmed steering wheel, handbrake grip and gear lever knob, the cockpit exudes individuality. Your comfort is also paramount, with 2Zone electronic climate control including automatic air recirculation and a front centre armrest which houses an MDI (Multi Device Interface). The RCD 310 radio/MP3 compatible CD player includes an AUX-in socket for connection to an external multimedia source (e.g. iPod and MP3 player) and is also fitted with eight speakers as standard.

 $\ensuremath{^*}$  The Golf GTD is one of the most fuel efficient performance hatch backs in its class.



The **GTD logo** sits proudly on the sporty flat-bottomed multifunction steering wheel as a constant reminder that you are travelling in pure style.



The 2Zone electronic climate control with automatic air recirculation system features dual zone temperature control for the driver and front passenger, enabling each to select their individually preferred temperature.

Interior shown features optional RCD 510 touch-screen radio system.



The GTD's **2.0 litre TDI 170 PS** diesel engine with common rail technology provides incredible torque and power, whilst still returning highly efficient fuel economy.



For the first time in the GTD, Volkswagen's XDS system which in conjunction with ESP, is designed to provide maximum grip and driving stability by helping to prevent loss of traction while cornering.



The surrounds of the elegant 17 inch 'Seattle Shadow' alloy wheel spokes are painted black, and complete with sports suspension, lowered by approx. 15 mm, combine to create a stylish and sporty exterior and an exceptional driving experience.



The honeycomb design of the front grille on the Golf GTD is perfectly complemented by stylish chrome louvre inserts and the pronounced Volkswagen roundel, so you know from your very first glimpse there is something special underneath.



The **interior of the Golf GTD** in sporty 'Jacara Mono' upholstery offers all the excitement of a sporty driving experience without having to compromise on comfort and functional features.

Interior shown is GTD DSG with optional metallic paint.





The **interior specification** of the Golf GTI is designed to transform the sporty driving experience with new levels of comfort and functionality. From the stylish chrome finish of the rotary light switches, 'Edge' decorative inserts and red stitching on the sports leather trimmed multifunction steering wheel, handbrake and gear knob gaiter, the interior aesthetics are breathtaking. And to ensure maximum comfort on longer journeys, front sports seats with height and lumbar adjustment, front centre armrest and a load-through facility in the rear are all fitted as standard. As is the RCD 310 radio/MP3 compatible CD player including AUX-in socket for connection to an external multimedia source (e.g. iPod and MP3 player) and 2Zone electronic climate control air conditioning with automatic air recirculation function.

# The Golf GTI

The Golf GTI is the definitive sports performer. Its crisp lines, aerodynamic shape and sporty styling give it an inspirational character, the finest in a proud history of iconic GTIs. From its unique front grille and deep front spoiler, to its distinctive alloy wheels and chrome exhaust tailpipes, the Golf GTI will steal your heart the moment you set eyes on it. At the centre of the GTI's character is its engine – the highly acclaimed 2.0 litre TSI 210 PS petrol engine that delivers high performance and torque, alongside impressive fuel consumption. The six speed manual gearbox transmits engine power with short, accurate shifts, helping the Golf GTI sprint from standstill to 62 mph in just 6.9 seconds on its way to a top speed of 149 mph, where the law permits. Those considering an optional automatic transmission need look no further than the dual-clutch Direct Shift Gearbox (DSG). This innovative automatic transmission shifts smoothly and imperceptibly into the pre-selected next gear within a split second – such extremely short reaction times and direct response behaviour make sporty accelerating even more fun. The Golf GTI also features XDS, an extension of the well-known EDL (Electronic Differential Lock) function. This is linked to the ESP (Electronic Stabilisation Programme) hydraulics and works by applying pressure to the inner front wheel during fast cornering to prevent wheel-spin. The one-sided, precise brake pressure helps to maximise traction, reduce understeer and improve responses, thus making cornering even more sporty, safe and accurate.



The **front of the Golf GTI** is more stylish than ever, featuring its renowned black honeycomb grille, traditional red louvres and gleaming chrome GTI badge. The honeycomb structure is echoed in the front air intake, while the body-coloured front spoiler completes the impressive front design.



17 inch 'Monza' alloy wheels give the Golf GTI its purposeful image, the distinctive five spoke design revealing the red brake calipers beneath.



The multifunction leather steering wheel enables you to operate the radio system and multifunction computer without taking your hands off the wheel. When used in conjunction with the Direct Shift Gearbox (DSG), the gears can be changed easily from the steering wheel, using easy-grip paddles.



At the rear, neatly integrated into either side of the black rear diffuser, the chrome **exhaust tailpipes** hint at the power beneath the bonnet, visually emphasising the excellent roadholding of the GTI, with its wide stance providing a sporty touch that can be seen as well as heard. The rear number plate lights now incorporate LED technology, not only do they provide a clearer brighter light, but also a longer service life.




# The Golf GTI Edition 35


It's been 35 years since the introduction of the first Golf GTI, one of the most iconic sports cars in the world, and what better way to celebrate than with the introduction of the new Golf GTI Edition 35. It was tough to improve upon the Golf GTI, but we're convinced the powerful 235 PS engine and redesigned exterior is sure to get your heart racing from the moment you set eyes on it. The 18 inch 'Watkins Glen' alloy wheels in a dark steel finish are remarkably eye-catching and are complemented by a unique body styling kit comprising colour-coded side skirts and a redesigned front bumper. Black wing mirrors, darkened rear tail lights and rear windows with a 90% tint give the Edition 35 a more aggressive look, while Bi-Xenon headlights with LED daytime running lights add safety as well as great looks. The look is given a finishing touch by unique '35' badging on the front wings, so you really know this is no ordinary GTI. However, it's sure to be the performance of the new Edition 35 that really convinces you. It features the same 2.0 TSI engine as the Golf GTI, but with an extra 25 PS of raw power, propelling it from 0 - 62 mph in just 6.6 seconds via your choice of six speed manual or six speed dual-clutch Direct Shift Gearbox (DSG). Also available in either three or five door guise, there really is no denying that the GTI really has never looked better.



With the gear lever knob in the legendary 'golf ball' style you will get the typical GTI feeling as soon as you select a gear. It is supported by the six speed manual gearbox or the automatic dual-clutch transmission DSG, that changes to the next pre-selected gear without traction disruption.



The **door sill strips** with a honeycomb pattern identifies your GTI as an anniversary model and protects the door sill area from scratches.



The three-point automatic seat belts finished off with red edging, further enhance the unique detail found in the interior of the GTI Edition 35.



The darkened LED rear lights perfectly integrate into the dynamic lines of the Golf GTI Edition 35 and accentuate its distinctive rear.



18 inch 'Watkins Glen' alloy wheels create a dynamic and exclusive look to the exterior of the GTI Edition 35.



It's not just the exterior that has benefitted from the Edition 35 treatment though. The carpet mats, door sill strips and seat backs all feature the unique '35' logo, while red stripes on the seat belts and a 'golf ball' design gear knob complete the special edition look. 'Black Array' decorative inserts in the dash and door panels look great too, but it's not all about the look; the Edition 35 is also incredibly comfortable, featuring 'Vienna' leather upholstery, with heated front seats and an electrically-adjustable driver's seat lumbar support. The sporty multifunction steering wheel, complete with iconic GTI logo, provides controls for the multifunction computer (Highline), radio system and Bluetooth telephone preparation, which allows you to make and receive phone calls safely whilst driving.

Some parts of leather interior contain artificial leather. Phones must be Bluetooth HFP (Hands Free Profile) compatible, contact your Volkswagen retailer for specific phone compatibility.



# The Golf R

If you are looking for the ultimate driving experience, then strap yourself in, because the Golf R will give you the ride of a lifetime. Not only does it catch the eye with its dynamic exterior, but it is faster and more powerful than any previous Golf. With its unique 'R' styling pack, gleaming chrome twin centre exhaust tailpipe, Bi-Xenon headlights, LED daytime running lights and LED rear lights it really is unmistakable. Add to that its lowered sports suspension by approximately 25 mm and the distinctive 'R' logo adorning the grille, it really does embody all that a modern sports performer is all about. Powered by a 2.0 litre TSI engine with a mind blowing 270 PS and a six speed manual gearbox – or six speed auto DSG gearbox – the 'R' features 4MOTION four wheel drive which transmits power to the 18 inch 'Talladega' alloy wheels with 225/40 R18 tyres without wasting a drop of power, propelling it from 0 - 62 mph in a mesmerising 5.7 seconds (5.5 seconds on DSG models), and accelerating to a top speed of 155 mph, where the law permits.



Bi-Xenon headlights combine dipped and main beams in one integrated unit, housed in a stylish glossy black casing that flows seamlessly into the radiator grille. Dynamic curve lighting and automatic range adjustment compensate for any change in the incline of the body, due to loading, braking or accelerating. Newly designed separate daytime running lights, rear lights and rear number plate lights utilise LED technology for clearer vision and also ensure your vehicle is visible in any weather. Headlight washers and a low washer fluid warning light help keep them clean in all conditions.



The stunning 18 inch 'Talladega' alloy wheels feature the eye-catching 'R' logo detailing on the 'Gloss Black' brake calipers. 4MOTION four wheel drive ensures the optimal power distribution of engine performance to all four wheels.



The **chrome twin centre exhaust tailpipe** is a unique design feature of
the Golf R delivering the sound of the
engine to the road, providing more than
a hint of the power beneath the bonnet.



The darkened rear light clusters incorporate LED technology for the first time on a Golf, complementing its striking rear design. LEDs not only have a longer service life, but also give a more stylish look to the rear lights.



The **gloss black grille** with gleaming chrome 'R' badge give the front of the Golf R its distinctive appearance.




Inside, the Golf R offers classic sporty comfort, without compromise. The individually adjustable front sports seats are upholstered in unique 'Kyalami' cloth with the 'R' logo embroidered into the head restraint and give optimal lateral support for all driving styles. The ergonomically designed three-spoke multifunction leather trimmed steering wheel complete with 'Gloss Black' inserts, 'R' logo and contrast stitching, together with 2Zone electronic climate control air conditioning keep you comfortable during every journey. Unique 'Silver Lane' decorative inserts in the dash and 'R' kick plates complete a look that is sure get your pulse racing, but the only way to truly understand its power and charisma is to drive it for yourself.



The leather trimmed three-spoke multifunction steering wheel with 'R' logo, 'Gloss Black' inserts and contrast stitching enables you to control the multifunction computer and radio without taking your hands off the wheel. It is also equipped with paddle shift when the DSG direct shift gearbox is specified. Contrast stitching also adorns the gear knob and leather handbrake to complete the sporty look.



White instrument lighting and blue needles, enhance the sporty appearance, while the multifunction computer (Highline) provides important information as you travel, such as average speed and fuel consumption, exterior temperature, range of the fuel tank, and oil temperature. It also lets you know if the doors or boot are open.



To help reduce the impact on our environment, not only have we come up with a solution, we've designed many.

BlueMotion Technologies is our contribution to sustainable motoring. This means we offer optimum solutions for every demand, which makes driving more fuel efficient. Lower fuel consumption and lower emission diesel engines allied with BlueMotion Technologies are friendlier to the environment and your wallet, without having to give up everyday practicality and comfort.

The Golf has been setting benchmarks for over 30 years and with the Golf BlueMotion we've set another one; the most efficient and eco-sensitive Golf we've ever built. Our engineers have strived to produce a cleaner, more efficient Golf that still offers great performance and handling. The result of their work is an impressive range of refinements and innovations that save fuel and cut  $\mathrm{CO}_2$  emissions. Its dynamic bodykit reduces the vehicle's air resistance and, combined engineering refinements, such as longer gear ratios to reduce revs, low rolling resistance tyres and lowered sports suspension, all improve fuel consumption and help produce exceptional economy. We've also designed a range of other energysaving technologies to work in synergy with our advanced engines and gearboxes. BlueMotion Technologies such as a multifunction computer (Highline) including visual gear change recommendation for optimum fuel consumption, battery regeneration (recuperation - energy recovery during braking) and a Start/Stop function that can cleverly switch the engine off when your vehicle is stationary and in neutral and start it again as you depress the clutch, all combine to aid increased efficiency. A combination of all these refinements on the Golf BlueMotion delivers a package that offers outstanding economy up to 74.3 mpg over the Combined fuel cycle\*, and the high performance 1.6 TDI 105 PS engine with DPF (Diesel Particulate Filter) ensures CO<sub>2</sub> emissions are from an impressively low 99 g/km, making it exempt from VED (Vehicle Excise Duty).

Much of this technology utilised in the Golf BlueMotion is also standard when you specify the Match BlueMotion Technology or the latest addition to the range, the GT BlueMotion Technology. Building over the already impressive specification for the Match and GT, the Start/Stop function, multifunction computer (Highline) including visual gear change recommendation for optimum fuel consumption and battery regeneration (recuperation – energy recovery during braking) all help reduce emissions and improve fuel consumption.

Externally, Volkswagen's 'BlueMotion' and 'BlueMotion Technology' badging identifies the cleanest, most energy-efficient cars in our range. So when you see these logos you'll know we're talking about ways to cut emissions and the cost of your motoring. Environmental technologies of today are meeting the driving challenges of tomorrow with one very important aim: to reduce the impact of our cars on the environment for future generations.

\* Please see pages 62-65 for  $\mathrm{CO}_2$  emissions and fuel consumption figures.



44 - BlueMotion Technology - The Golf

# **Engines and gearboxes**

Select the DSG dual-clutch gearbox and you'll enjoy gear changes faster than a manual, yet so smooth they're virtually imperceptible, giving maximum driving enjoyment whatever the conditions. Not only is the DSG gearbox extremely dynamic, its level of efficiency is, in some cases, even better than its manual counterparts.



The **1.6 litre TDI 105 PS** provides a perfect blend of performance and economy. This common rail engine is capable of achieving 62.8 mpg on the Combined fuel cycle\* while producing only 119 g/km of  $CO_2$ . When this engine is utilised with BlueMotion Technology on the Match, the figures are even more impressive with only 107 g/km of  $CO_2$  and 68.9 mpg achieved on the Combined fuel cycle\*. Finally, when specified in the Golf BlueMotion, the already impressive  $CO_2$  figures are further reduced to 99 g/km, while fuel consumption is an incredible 74.3 mpg on the Combined fuel cycle\*.

\*Please see pages 62-65 for  $\mathrm{CO}_2$  emissions and fuel consumption figures.



The TDI diesel engines with common rail technology are fitted with a **Diesel Particulate Filter (DPF)** which filters out exhaust elements that are harmful to the environment, significantly reducing diesel emissions as a result.



A combination of direct injection, downsizing and intelligent loading technology lets petrol engines with **TSI Technology** work particularly effectively. They combine advantages like high achievement, excellent torque and low consumption. The 2.0 litre TSI 270 PS is a perfect example of this technology and power.



The **six speed manual gearbox** transmits power with short, accurate shifts and very smooth handling, making it easy to drive at the right engine speed.



The **DSG dual-clutch gearbox** shifts smoothly and imperceptibly into the pre-selected next gear, within a split second, without disrupting the power. Such extremely short reaction times and direct response behaviour make sporty acceleration even more fun. The DSG gearbox is not only highly dynamic, but also extremely fuel-efficient.



The optional **Adaptive Chassis Control** (ACC) adapts the damping control and shock absorption rate to the road conditions and driving style you require within milliseconds. At the touch of a button, you decide how firm or comfortable you wish to set the suspension, with a choice of three settings: Sport, Comfort or Normal. In Normal mode, the principal advantage of the system is that the dampers are constantly adjusted to the road and the driving conditions. In Sport mode, the dampers are considerably stiffer and the steering becomes more responsive. A direct contrast is Comfort mode where the suspension is adjusted to maximise passenger comfort, particularly when travelling on poor road surfaces or long motorway journeys. Optional on all models except S, BlueMotion, Match BlueMotion Technology and GT BlueMotion Technology.


46 - Engines and gearboxes - The Golf

# Safety

By building on the safety standards achieved with previous generation Volkswagens, the sixth generation Golf features a range of all-round safety precautions offering maximum protection in any eventuality, once more setting the standards for others to follow.



Both driver and passengers can rely on a **comprehensive airbag system** comprising driver's and front passenger's airbags with front passenger's deactivation switch and a curtain airbag system with front seat side impact airbags for the driver and front passenger. Also, for the first time on a Volkswagen, the Golf is also fitted with a driver's knee airbag for added protection, particularly in the event of a head-on collision. Deployment of the airbags is activated by crash sensors. When an impact is registered, the airbag control unit ignites the gas generator, which then inflates the airbag within less than 40 milliseconds, helping to reduce injuries significantly.

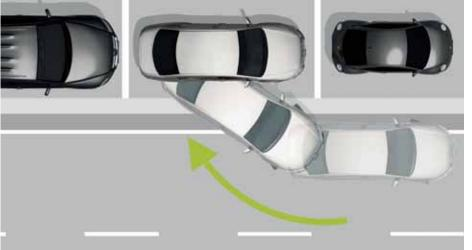


The two whiplash-optimised front head restraints not only ensure additional comfort, but also provide particularly effective support for the head and spine in the event of a collision.



The Electronic Stabilisation

Programme (ESP) recognises critical driving situations and reacts in milliseconds by targeting brake and management systems, controlling the speed of individual wheels and helping to bring the vehicle under control. As a result the vehicle achieves maximum directional stability.








When driving past a parking space at up to 19 mph, the optional Park Assist system with ultrasonic front and rear parking sensors, compares the space available with the length of the Golf. If the space is suitable, the Park Assist parallel parking assistant automatically controls the steering as soon as you engage reverse gear. All you have to do is operate the accelerator, clutch and brake, while keeping a good lookout. In addition an Optical Parking Display\* extends the functions of the parking sensors by indicating your position, either in monochrome on RCD 310 or colour on RCD 510 and RNS 510 DVD navigation system, on the vehicle's audio display during parking. Park Assist including parking sensors are optional on all models except Match, Match BlueMotion Technology and R models.

Parking sensors also assist in less challenging parking manoeuvres by emitting an audible warning, alerting the driver to any obstacles in the way: the closer you are to an obstacle the faster the sound frequency. An Optical Parking Display\* via the vehicle's audio display is also a handy addition. Parking sensors are standard on Match and Match BlueMotion Technology and optional on all other models.

 $^{\ast}$  The Optical Parking Display feature will not function with RCD 210 radio systems.



In the event of a change in air pressure, the **flat tyre indicator** symbol appears in the multifunction display, advising the driver to rectify the situation.

Standard on GT, GT BlueMotion

Technology and R, and optional on all other models.



The rear seat side airbag system protects rear seat passengers and includes an optical and audible warning informing the driver if the front and rear seat occupants have not fastened their seat belts or have not fastened them correctly. Optional on all models except BlueMotion.

Rear seat side airbag system is only available on five-door models.



Front fog lights including static cornering function which illuminates when indicating or turning at low speed. It adds a striking look to the front of the vehicle and also provides additional safety in bad weather or where there is poor visibility. Optional on S, BlueMotion, Match and Match BlueMotion Technology models.

Model shown is GT.

48 - Safety - The Golf - Safety - 49

# **Optional equipment**

As you'd expect from such a technologically advanced and well thought out car, it also offers the very latest innovative options to help make every journey that little bit easier. For example, the RNS 510 touch-screen navigation/DVD radio system, with integrated voice control, can guide you to your destination easily and efficiently, with its large colour touch-screen, 3D maps and split-screen functionality. And while your car takes care of planning the route, you can enjoy your favourite music from the DVD drive or 30 GB hard drive, or play your iPod or MP3 player through the Multi Device Interface (MDI). You can even enjoy a DVD film while the vehicle is stationary. Just one more way in which the Golf raises the driving experience to an exciting level.



The RNS 510 touch-screen navigation/DVD radio system with integrated voice control will guide you to your destination using preloaded navigation data and includes a  $6\frac{1}{2}$  inch colour display. This state-of-the art system responds to spoken voice commands for navigation, CD and radio functions. It also plays DVDs (when the vehicle is stationary) and music from the DVD drive, 30 GB hard drive or via an SD card. Optional on all models except S and BlueMotion.

RNS 510 touch-screen navigation/DVD radio system cannot be specified in conjunction with optional DAB digital radio or standard DAB on Match and Match BlueMotion Technology models.



The Multi Device Interface (MDI) with iPod and USB cables enables you to connect and charge a compatible device, while track selection is viewed and selected via the vehicle's radio\* system. Optional on S and BlueMotion and standard on all other models.

\* Must be ordered in conjunction with RCD 310, RCD 510 or RNS 510 touch-screen navigation/DVD radio systems.



In addition to your RNS 510 touchscreen navigation/DVD radio system you can also specify an **armrestmounted six CD autochanger**, in lieu of MDI (Multi Device Interface), allowing you hours of uninterrupted listening pleasure. Optional on all models except S and BlueMotion.



The RCD 310 radio/MP3 compatible CD player features eight speakers with an output of 4 x 20 watts. It also features an AUX-in socket for connection to an external multimedia source (e.g. iPod or MP3 player). Optional on S and BlueMotion and standard on all other models expect Match and Match BlueMotion Technology.



Bluetooth telephone preparation for HFP (Hands Free Profile) enabled telephones allows you to make and receive calls safely and easily whilst driving. Standard on Match, Match BlueMotion Technology, Edition 35 and optional on all other models.

Phones must be Bluetooth HFP (Hands Free Profile) compatible, contact your Volkswagen retailer for specific phone compatibility. Radio shown is RCD 510 touch-screen radio system.



At speeds of over 19 mph, cruise control keeps your selected speed constant, enabling you to relax on longer journeys, without having to keep an eye on your speedometer. Standard on Match, Match BlueMotion Technology, GT, GT BlueMotion Technology and optional on all other models.



The RCD 510 touch-screen radio/dash-mounted MP3 compatible six CD autochanger features a large 6½ inch colour display, with intuitive menu navigation and touch-screen operation. It also features an AUX-in socket for connection to an external multimedia source (e.g. iPod or MP3 player) and an SD memory card slot. Standard on Match and Match BlueMotion Technology and optional on all other models.

 $Match\ and\ Match\ Blue Motion\ Technology\ models\ also\ feature\ DAB\ digital\ radio\ as\ standard.$ 



The leather trimmed multifunction steering wheel is fitted with ergonomically designed switches, making it easy to use the radio, multifunction computer (Highline) and optional BlueMotion telephone preparation functions. Thanks to the height and reach adjustment of the steering column, the position of the steering wheel can also be individually adapted to your requirements. Standard on Match, Match BlueMotion Technology, GT, GT BlueMotion Technology, GTD, GTI, GTI Edition 35, R and optional on all other models.

 $Blue to oth \ telephone \ preparation \ is \ standard \ on \ Match, Match \ Blue Motion \ Technology \ and \ Edition \ 35 \ models.$ 

The Golf - Optional equipment - The Golf



The **2Zone electronic climate control with automatic air recirculation system** features dual zone temperature control for the driver and front passenger, allowing each to select their individual preferred temperature. Standard on GTD, GTI, GTI Edition 35 and R models and optional on Match, Match BlueMotion Technology, GT and GT BlueMotion Technology models.

Interior shown is Match.



The Convenience pack comprises front footwell illumination, an automatic coming/leaving home lighting function, ensuring your surroundings are well lit for additional security. The dusk sensor activates the vehicle's headlights when natural light levels diminish (i.e. night driving and underground car parks), while the automatically dimming interior rear-view mirror and rain sensor provide extra safety and comfort. Standard on Match, Match BlueMotion Technology, GTD, GTI, GTI Edition 35 and R models and optional on S, GT and GT BlueMotion Technology models.

 $Convenience\ pack\ and\ Luxury\ pack\ cannot\ be\ specified\ in\ conjunction\ with\ each\ other.$ 



In the event of a change in air pressure, the **flat tyre indicator** symbol appears in the multifunction display, advising the driver to rectify the situation.

Standard on GT, GT BlueMotion


Technology and R, and optional on all other models.



The **Storage pack** extends the Golf's numerous storage facilities even further to include drawers beneath the front seats, a net beneath the rear parcel shelf and a net on the boot floor. Optional on all models except S and BlueMotion.



The Luxury pack not only includes the features of the Convenience pack, but also electrically folding door mirrors with reverse activated kerbview adjustment on the passenger door mirror. Optional on all models except BlueMotion.



**Bi-Xenon headlights** feature dynamic curve lighting and automatic range adjustment providing better illumination of the road ahead, on bends and when turning off. LED daytime running lights ensure your vehicle is more visible to other road users. Standard on GTI Edition 35 and R and optional on GTD and GTI models.

 $Model \ shown \ is \ GTI.$ 



Headlight washers form part of the Winter pack, along with heated front seats, a low washer fluid warning light and automatically heated windscreen washer jets. Optional on all models except S and BlueMotion.



Heat insulating rear tinted windows from the B pillar back are 65% light absorbing and helps reduce exposure to the sun's rays whilst giving your Golf a sporty look.

Standard on GT, GT BlueMotion Technology, GTD, GTI and R, and optional on all other models. Opt for the GTI Edition 35, and, for a more dynamic appearance the windows are 90% light absorbing to distinguish the special edition model from the rest.

**The Golf** - Optional equipment - **The Golf** 

# Alloy wheels



'Wellington' 6½ J x 15 light alloy wheels with 195/65 R15 low rolling resistance tyres. Standard on BlueMotion models.



'Croft' 6½J x 16 light alloy wheels with 205/55 R16 tyres. Standard on all Match models. Please note: Match BlueMotion Technology models are fitted with 205/55 R16 low rolling resistance tyres.



'Porto' 7J x 17 light alloy wheels with 225/45 R17 tyres. Standard on GT models.



'Salamanca' 7J x 17 light alloy wheels with 225/45 R17 tyres. Optional on Match and GT models. Not available on BlueMotion Technology models. Please note: Match models also include lowered sports suspension.



'Bilbao' 7½ J x 18 light alloy wheels with 225/40 R18 tyres. Optional on GT models. Not available on GT BlueMotion Technology models.



**'Vancouver'** 7½J x 18 light alloy wheels with 225/40 R18 tyres. Optional on GT models. Not available on GT BlueMotion Technology models.



'Cleveland' 6½J x 16 light alloy wheels with 205/55 R16 low rolling resistance tyres. Standard on GT BlueMotion Technology models.



'Seattle Shadow' 7J x 17 light alloy wheels with 225/45 R17 tyres. Standard on GTD models.



**'Monza'** 7½ J x 17 light alloy wheels with 225/45 R17 tyres. Standard on GTI models.



'Charleston Shadow'  $7\frac{1}{2}$ J x 18 light alloy wheels with 225/40 R18 tyres. Optional on GTD models.



'Monza Shadow'  $7\frac{1}{2}$ J x 18 light alloy wheels with 225/40 R18 tyres. Optional on GTI models.



'Glendale' 7½ J x 19 light alloy wheels with 225/35 R19 tyres. Optional on GTI and GTI Edition 35 models.



'Watkins Glen' 7½ J x 18 dark steel finish light alloy wheels with 225/40 R18 tyres. Standard on GTI Edition 35 models.



'Talladega' 7½ J x 18 light alloy wheels with 225/40 R18 tyres. Standard on R models.



'Wellington' 6½ J x 15 light alloy wheels with 195/65 R15 tyres. Optional on S models.



'Watkins Glen' 7½ J x 18 silver finish light alloy wheels with 225/40 R18 tyres. Available as a no cost option on GTI Edition 35 models.



'Talladega' 8J x 19 light alloy wheels with 235/35 R19 tyres, includes black headlight surrounds. Optional on R models.




**'Talladega Black'** 8J x 19 light alloy wheels with 235/35 R19 tyres, includes black headlight surrounds. Optional on R models.

Standard Optional at extra cost

The Golf - Alloy wheels - The Golf

# Paint

**G** S, Match, Match BlueMotion Technology, GT, GT BlueMotion Technology **BM** BlueMotion **GTD/GTI** GTD, GTI, GTI Edition 35 **R** R



56 - Paint - The Golf The Golf - Paint - 57

# Upholstery

Titan Black 'Spell' cloth ВВ Standard on S Blue/Titan Black 'Blue Merlin' cloth RY Standard on BlueMotion Titan Black 'Merlin' cloth FW Standard on Match and Match BlueMotion Technology Titan Black Alcantara with 'Microfibre' side bolsters Standard on GT and GT BlueMotion Technology Corn Silk Beige Alcantara with 'Microfibre' side bolsters Standard on GT and GT BlueMotion Technology Black/White 'Jacara Mono' cloth XH Standard on GTD Black/Red 'Jacara' cloth ΧE Standard on GTI Standard Optional at extra cost









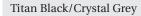


Black

'Vienna' leather\*

QW

Standard on GTI Edition 35



Sports seats in 'Kyalami' cloth with 'San Remo' alcantara side bolsters

Standard on R



'Vienna' leather\*

TL

Optional on Match, Match BlueMotion Technology, GT and GT BlueMotion Technology



'Vienna' leather\*

Optional on Match, Match BlueMotion Technology, GT and GT BlueMotion Technology

Corn Silk Beige

'Vienna' leather\*

Optional on Match, Match BlueMotion Technology, GT and GT BlueMotion Technology

Black

'Vienna' leather\*

Optional on GTD, GTI and R

Titan Black

'Recaro' sports seats in 'Vienna' leather\* with 'San Remo' alcantara seat centre sections

Optional on R

Please note: The print processes do not allow exact reproduction of the upholstery colours.



 $<sup>^{*}</sup>$  Some parts of leather interior will contain artificial leather.

Combinations															*
	Seat upholstery	Carpet	Dashboard	Black (A1)	Candy White (B4)			Glacier Blue Metallic (3N) *	Rising Blue Metallic (4C) *	Georgia blue Metallic (JK)	Silver Lear Metallic (8E) *	w Blue	Steel Grey Metallic (X6) *	Deep Black Pearl Effect (2T)*	Blue Graphite Pearl Effect (W9)
<b>'Spell' cloth</b> Standard on S	Titan Black (BB)	Black	Black/Black	•	•	•	-	-	- (		•	•	•	•	•
<b>'Blue Merlin' cloth</b> Standard on BlueMotion	Blue/Titan Black (RY)	Black	Black/Black	-	•	-	-	•	- (	-	•	-	•	•	•
<b>'Merlin' cloth</b> Standard on Match and Match BlueMotion Technology	Titan Black (FW)	Black	Black/Black	•	•	•	_	_	_ (		•	•	•	•	•
Alcantara with 'Microfibre' side bolsters Standard on GT and GT BlueMotion Technology	Titan Black (XT) Corn Silk Beige (XU)	Black Black	Black/Black Black/Corn Silk Beige	•	•	•	_	_	_ (	-		•	•	•	•
'Jacara Mono' cloth Standard on GTD	Black/White (XH)	Black	Titan Black	•	•	•	•	-	_		. •	•	•	•	•
'Jacara' cloth Standard on GTI	Black/Red (XE)	Black	Titan Black	•	•	•	•	-	_		•	•	•	•	•
<b>'Vienna' leather</b> † Standard on GTI Edition 35	Black (QW)	Black	Titan Black	•	•	•	•	_	-		. •	•	•	•	•
Sports seats in 'Kyalami' cloth with 'San Remo' alcantara side bolsters Standard on R	Titan Black/Crystal Grey (IH)	Black	Titan Black	-	•	•	-	-			-	•	•	•	•
<b>'Vienna' leather *</b> † Optional on Match, Match BlueMotion Technology, GT and GT BlueMotion Technology	Truffle (TL) Titan Black (TW) Corn Silk Beige (YY)	Black Black Black	Black/Black Black/Black Black/Corn Silk Beige	0	0 0	- 0 0	- -	- -	_	- 0	0 0	0 0	0 0	0 0	0 0
<b>'Vienna' leather</b> * † Optional on GTD and GTI	Black (QW)	Black	Titan Black	0	0	0	0	-	-		- 0	0	0	0	0
<b>'Vienna' leather</b> * † Optional on R	Black (QW)	Black	Titan Black	-	0	0	_	_	)		- 0	0	0	0	0
'Recaro' sports seats in 'Vienna' leather * † with 'San Remo' alcantara seat centre sections Optional on R	Titan Black (IC)	Black	Titan Black	-	0	0	-	-	O .		- 0	0	0	0	0

<sup>\*</sup> Metallic and pearl effect paints and 'Vienna' leather upholstery are optional at extra cost. † Some parts of leather interior will contain artificial leather.

**The Golf** - Combinations - **The Golf** 

<sup>●</sup> Standard. ○ Optional at extra cost. − Not available.

Technical speci	fication							D
		S 1.2 litre TSI 85 PS	S 1.2 litre TSI 105 PS	S, Match 1.4 litre TSI 122 PS	GT 1.4 litre TSI 160 PS	GTI 2.0 litre TSI 210 PS	GTI Edition 35 2.0 litre TSI 235 PS	2.0 litre TSI 270 PS 4MOTION
Engine	Engine type Cubic capacity, ltrs/cc Max. output, PS (01)/kW at rpm Max. torque, lbs.ft/Nm at rpm Gearbox	Four cylinder petrol 1.2/1197 85/63 4800 118/160 1500-3500 Five speed manual	Four cylinder petrol 1.2/1197 105/77 5000 129/175 1550-4100 Six speed manual Seven speed auto DSG	Four cylinder petrol 1.4/1390 122/90 5000 148/200 1500-4000 Six speed manual Seven speed auto DSG	Four cylinder petrol 1.4/1390 160/118 5800 177/240 1500-4000 Six speed manual Seven speed auto DSG	Four cylinder petrol 2.0/1984 210/155 5300-6200 206/280 1700-5200 Six speed manual Six speed auto DSG	Four cylinder petrol 2.0/1984 235/173 5500 221/300 2200 Six speed manual Six speed auto DSG	Four cylinder petrol 2.0/1984 270/199 6000 258/350 2500-5000 Six speed manual Six speed auto DSG
Weights, kgs	With manual gearbox:  Unladen weight (02)  Gross vehicle weight  Payload (02)  Axle load limit: Front Rear  With auto DSG gearbox:  Unladen weight (02)  Gross vehicle weight  Payload (02)  Axle load limit: Front Rear	1229 1780 626 950 880 - - - -	1233 1790 632 960 880 1264 1820 631 990 880	1290 1820 605 990 880 1316 1850 609 1020 880	1346 1840 569 1010 880 1361 1860 574 1030 880	1393 1870 552 1040 880 1414 1890 551 1060 880	1401 1890 564 1050 890 1420 1910 565 1170 890	1521 2010 564 1090 970 1541 2030 564 1110
Trailer load limits, kgs <sup>(03)</sup>	Braked 12% incline – manual gearbox	1100 - 610 - 75 75	1200 1200 610 630 75 75	1300 1300 640 650 75	1400 1400 670 680 75	1400 1400 690 700 75	1400 1400 700 710 75 75	- - - - 75 75
Performance	Top speed (where the law permits), mph (km/h)  – manual gearbox  – auto DSG gearbox  Acceleration, secs 0 - 62 mph – manual gearbox  – auto DSG gearbox  ABI insurance group, 1 - 50†	111 (178) - 12.3 - 11E	118 (190) 118 (190) 10.6 10.6 13E	124 (200) 124 (200) 9.5 9.5 17E, 17E	137 (220) 137 (220) 8.0 8.0 30E	149 (240) 147 (238) 6.9 6.9 34E	153 (247) 153 (246) 6.6 6.6 35E	155 (250) 155 (250) 5.7 5.5 36E
Environmental information	Fuel grade, minimum  Fuel tank capacity, galls/ltrs  Official fuel consumption –  with manual gearbox, mpg/ltr per 100 km (05)  Urban  Extra-urban  Combined  Official fuel consumption –  with auto DSG gearbox, mpg/ltr per 100 km (05)  Urban  Extra-urban  Combined  Official CO <sub>2</sub> emission, g/km – manual gearbox (06)  — auto DSG gearbox (06)  Emission class  Noise, dB – manual gearbox  — auto DSG gearbox	Unleaded, 95 RON 12.1/55  40.4/7.0 61.4/4.6 51.4/5.5  129 - EURO 5 71.0 -	Unleaded, 95 RON 12.1/55  39.8/7.1 57.6/4.9 49.6/5.7  38.7/7.3 57.6/4.9 48.7/5.8 134 134 EURO 5 69.0 70.0	Unleaded, 95 RON 12.1/55  34.4/8.2 55.4/5.1 45.6/6.2  36.7/77 56.5/5.0 47.1/6.0 144 138 EURO 5 72.0 70.0	Unleaded, 95 RON 12.1/55  34.9/8.1 54.3/5.2 44.8/6.3  37.7/7.5 54.3/5.2 47.1/6.0 145 139 EURO 5 71.0 68.0	Unleaded, 95 RON 12.1/55  28.2/10.0 48.7/5.8 38.7/7.3  28.2/10.0 47.9/5.9 38.2/7.4 170 173 EURO 5 75.0 74.0	Unleaded, 95 RON 12.1/55 25.9/10.9 44.1/6.4 34.9/8.1 26.4/10.7 44.1/6.4 35.3/8.0 189 185 EURO 5 73.0 73.0	Unleaded, 95 RON 13.2/60  23.9/11.8 42.2/6.7 33.2/8.5  25.2/11.2 41.5/6.8 33.6/8.4 199 195 EURO 5 74.0 73.0

<sup>†</sup> Please note, as of December 2009 the insurance industry switched from the current rating system of groups 1 - 20 to a new 1 - 50 insurance scale.

62 - Technical specification - The Golf The Golf - Technical specification - 63

Technical specif	ication						Match BlueMotion Tech,	
		S 1.6 litre TDI 90 PS	BlueMotion 1.6 litre TDI 105 PS	S, Match <sup>†</sup> 1.6 litre TDI 105 PS	Match BlueMotion Tech 1.6 litre TDI 105 PS	Match, GT 2.0 litre TDI 140 PS	GT BlueMotion Tech 2.0 litre TDI 140 PS	GTD 2.0 litre TDI 170 PS
Engine	Engine type Cubic capacity, ltrs/cc Max. output, PS (01)/kW at rpm Max. torque, lbs.ft/Nm at rpm Gearbox	Four cylinder diesel 1.6/1598 90/66 4200 170/230 1500-2500 Five speed manual	Four cylinder diesel 1.6/1598 105/77 4400 185/250 1500-2500 Five speed manual	Four cylinder diesel 1.6/1598 105/77 4400 185/250 1500-2500 Five speed manual Seven speed auto DSG <sup>†</sup>	Four cylinder diesel 1.6/1598 105/77 4400 185/250 1500-2500 Five speed manual Seven speed auto DSG	Four cylinder diesel 2.0/1968 140/103 4200 236/320 1750-2500 Six speed manual Six speed auto DSG	Four cylinder diesel 2.0/1968 140/103 4200 236/320 1750-2500 Six speed manual	Four cylinder diesel 2.0/1968 170/125 4200 258/350 1750-2500 Six speed manual Six speed auto DSG
Weights, kgs	With manual gearbox:  Unladen weight (02)  Gross vehicle weight  Payload (02)  Axle load limit: Front  Rear  With auto DSG gearbox:  Unladen weight (02)  Gross vehicle weight  Payload (02)  Axle load limit: Front  Rear	1314 1860 621 1030 880 - - -	1314 1750 511 970 830 - - -	1314 1870 631 1040 880 1337 1890 628 1060 880	1318 1840 597 1010 880 1340 1860 595 1030 880	1351 1920 644 1090 880 1372 1940 643 1110 880	1366 1880 589 1050 1070 - - -	1409 1890 556 1060 880 1431 1910 554 1080 880
Trailer load limits, kgs <sup>(03)</sup>	Braked 12% incline – manual gearbox – auto DSG gearbox Unbraked – manual gearbox – auto DSG gearbox Towbar load limit Max. roof load	1400 - 650 - 75 75	1400 - 650 - 75 75	1400 1400 650 660 75	1400 1400 650 660 75 75	1500 1500 680 690 75 75	1500 - 680 - 75 75	1500 1500 700 710 75 100
Performance	Top speed (where the law permits), mph (km/h)  – manual gearbox  – auto DSG gearbox  Acceleration, secs 0 - 62 mph – manual gearbox  – auto DSG gearbox  ABI insurance group, 1 - 50‡	111 (178) - 12.9 - 13E	118 (190) - 11.3 - 18E	117 (189) 117 (189) 11.3 11.2 15E, 15E	118 (190) 118 (190) 11.3 11.2 18E	130 (209) 129 (207) 9.3 9.3 21E, 24E	130 (210) - 9.3 - 21E, 24E	138 (222) 136 (220) 8.1 8.1 30E
Environmental information	Fuel grade, minimum  Fuel tank capacity, galls/ltrs  Official fuel consumption – with manual gearbox, mpg/ltr per 100 km (05)  Urban  Extra-urban  Combined  Official fuel consumption – with auto DSG gearbox, mpg/ltr per 100 km (05)  Urban  Extra-urban  Combined  Official CO <sub>2</sub> emission, g/km – manual gearbox (06)  – auto DSG gearbox (06)  Emission class  Noise, dB – manual gearbox – auto DSG gearbox	Diesel (04) 12.1/55  49.6/5.7 74.3/3.8 62.8/4.5  118 - EURO 5 69.0 -	Diesel (04) 12.1/55  60.1/4.7 83.1/3.4 74.3/3.8  99 - EURO 5 70.0 -	Diesel (04) 12.1/55  49.6/5.7 72.4/3.9 62.8/4.5  50.4/5.6 67.3/4.2 60.1/4.7 119 123 EURO 5 70.0 69.0	Diesel (04) 12.1/55  54.3/5.2 80.7/3.5 68.9/4.1  60.1/4.7 72.4/3.9 67.3/4.2 107 109 EURO 5 70.0 69.0	Diesel (04) 12.1/55  46.3/6.1 68.9/4.1 58.9/4.8  42.2/6.7 62.8/4.5 53.3/5.3 126 138 EURO 5 70.0 68.0	Diesel (04) 12.1/55  52.3/5.4 74.3/3.8 65.7/4.3  114 - EURO 5 70.0 -	Diesel (04) 12.1/55  43.5/6.5 65.7/4.3 55.4/5.1  40.9/6.9 61.4/4.6 52.3/5.4 134 142 EURO 5 74.0 70.0

<sup>†</sup> Seven speed automatic gearbox only available on Match models.

64 - Technical specification - The Golf The Golf - Technical specification - 65

<sup>‡</sup> Please note, as of December 2009 the insurance industry switched from the current rating system of groups 1 - 20 to a new 1 - 50 insurance scale.

#### **Technology**

#### **Technical specification notes**

- 01) The maximum power output figures are quoted in PS (or Pferdestärke, which is the metric equivalent of horsepower). To convert from metric to imperial horsepower, divide the PS figure by 1.0139.
- 02) Figures are calculated in accordance with manufacturer's criteria. The individual unladen weight depends on the specification of the vehicle, this then reduces the possible payload accordingly. The unladen weight and payload both include the fuel tank 90% full, driver (68 kg) and luggage (7 kg) in line with EU directive 95/48. Unladen weight shown refers to 3-door models. The unladen weight of 5-door models will increase by 30 kg.
- 03) With increasing altitude the engine performance diminishes. From 1,000 m above sea level and for every 1,000 m thereafter 10% of the vehicle/trailer weight (trailer weight + gross vehicle weight) must be deducted.
- 04) The use of RME and FAME (bio diesel) is not possible.
- 05) Official fuel consumption according to EU Directive 99/94. The consumption calculation according to 1999/100/EC is based on the actual unladen weight of the vehicle. Additional specifications can lead to a higher weight class and hence to consumption figures of this higher weight class. The driving style, road and traffic conditions, environmental influences and vehicle condition can in practice lead to consumption figures, which may differ from those calculated with this standard.
- 06) The weight of a vehicle will influence the level of  $CO_2$  emission it produces; as a result, vehicles with higher levels of specification and factory-fitted options may emit higher levels of  $CO_2$ .

#### Transmission

- Front wheel drive through asbestos-free single-plate dry clutch. Hydraulic clutch-mechanism. Five or six speed manual, six or seven speed automatic DSG gearbox with double joint half axles (wet clutch on six speed DSG models)
- Four wheel drive (R only) with electronically controlled multi-plate clutch. Hydraulically operated single-plate dry clutch with asbestos-free lining via a six speed manual or six speed auto DSG gearbox with double joint half axles (wet clutch on six speed DSG models)
- Five speed manual: 1.2 litre TSI 85 PS, 1.6 litre TDI 90 PS, 1.6 litre TDI 105 PS
- Six speed manual: 1.2 litre TSI 105 PS, 1.4 litre TSI 122 PS,
   1.4 litre TSI 160 PS, 2.0 litre TSI 210 PS, 2.0 litre TSI 235 PS,
   2.0 litre TSI 270 PS, 2.0 litre TDI 140 PS, 2.0 litre TDI 170 PS
- Six speed automatic DSG: 2.0 litre TSI 210 PS, 2.0 litre TSI 235 PS,
   2.0 litre TSI 270 PS, 2.0 litre TDI 140 PS, 2.0 litre TDI 170 PS,
- Seven speed automatic DSG: 1.2 litre TSI 105 PS,1.4 litre TSI 122 PS, 1.4 litre TSI 160 PS, 1.6 litre TDI 105 PS

#### **Brakes**

- ABS (Electronically controlled Anti-lock Braking System)
   with EBD (Electronic Brake-pressure Distribution)
- Diagonal twin-circuit brake system with inner-ventilated front disc brakes and rear disc brakes
- Asbestos-free brake pads
- HBA (Hydraulic Brake Assist)

# Running gear

- ESP (Electronic Stabilisation Programme) including EDL (Electronic Differential Lock), ASR (Traction Control) and Countersteer Support
- XDS electronic differential lock (GTD and GTI only)
- Front suspension through coil springs with telescopic shock absorbers, all elements integrated in chassis legs
- Rear suspension with gas pressure shock absorbers and separate springs
- Wheel control: front through chassis legs and (lower) triangular wishbones (directionally stabilising steering roll radius)
- Wheel control: rear through four-link suspension with independent wheel suspension
- Front and rear anti-roll bar

#### Steering

- Electro-mechanical steering rack
- Collapsible, height and lengthways adjustable safety steering column

#### **Engines**

- Front transverse-installed engine
- 1.2 litre/85 (01) (63 kW) petrol engine: EU5 compliant four cylinder in-line engine, two valves per cylinder and turbocharger module with electric boost pressure regulation. Die cast aluminium cylinder block, dual circuit cooling system, maintenance-free camshaft drive chain with hydraulic tensioner and oil pump driven via maintenance-free toothed chain. Internally routed crankcase breather system with non-return valve. Three way catalytic converter with lambda control
- 1.2 litre/105 PS (01) (77 kW) petrol engine: EU5 compliant four cylinder in-line engine, two valves per cylinder and turbocharger module with electric boost pressure regulation. Die cast aluminium cylinder block, dual circuit cooling system, maintenance-free camshaft drive chain with hydraulic tensioner and oil pump driven via maintenance-free toothed chain. Internally routed crankcase breather system with non-return valve. Three way catalytic converter with lambda control

#### **Engines** (continued)

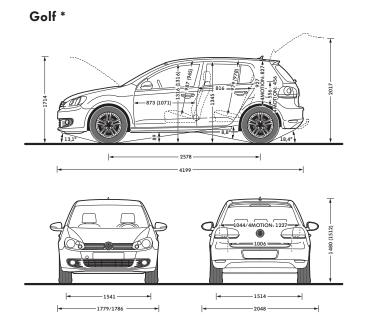
- 1.4 litre/122 PS (01) (90 kW) petrol engine: CAXA TSI engine with homogeneous mode (Lambda 1), stratified high-pressure start, double injection catalytic converter heating, turbocharger with waste gate, air-to-liquid charge-air cooling, maintenance-free timing chain, plastic intake manifold with integrated intercooler, continuous inlet camshaft timing adjustment, grey cast iron cylinder block, steel crankshaft, duo-centric oil pump, dual-circuit cooling system. Fuel system regulated according to requirements using high-pressure fuel pump with integrated pressure limiting valve
- 1.4 litre/160 PS (01) (118 kW) petrol engine: EU5 compliant four cylinder in-line engine with homogeneous mode (Lambda 1), stratified high-pressure start, turbocharger with waste gate, additional mechanical supercharger, intercooler and dual-circuit cooling system.
   Fuel system regulated according to requirements using high pressure fuel pump with integrated pressure limiting valve. Intake manifold flap change-over omitted, regulated duo-centric oil pump, metal cartridge oil filter and three way catalytic converter
- 2.0 litre/210 PS (01) (155 kW) petrol engine: four cylinder in-line engine, aluminium cylinder head, four valves per cylinder with roller rocker finger valve drive, electronic direct injection, variable inlet valve timing, programmed ignition with cylinder-selective anti-knock control, four single spark ignition coils, longlife spark plugs, exhaust gas turbocharger, three-way close-coupled pre-catalyst and underbody catalyst, lambda control
- 2.0 litre/235 PS (01) (173 kW) petrol engine: four cylinder in-line engine, aluminium cylinder head, four valves per cylinder with roller rocker finger valve drive, electronic direct injection, variable inlet valve timing, programmed ignition with cylinder-selective anti-knock control, four single spark ignition coils, longlife spark plugs, exhaust gas turbocharger, three-way close-coupled pre-catalyst and underbody catalyst, lambda control
- 2.0 litre/270 PS (01) (199 kW) petrol engine: four cylinder in-line engine, aluminium cylinder head, four valves per cylinder with roller rocker finger valve drive, electronic direct injection, variable inlet valve timing, programmed ignition with cylinder-selective anti-knock control, four single spark ignition coils, longlife spark plugs, exhaust gas turbocharger, three-way close-coupled pre-catalyst and underbody catalyst, lambda control
- 1.6 litre/90 PS (01) (66 kW) common rail diesel engine: EU5 emissions standard, four cylinder in-line engine, four valves per cylinder, aluminium-silicon alloy cylinder head, reduced piston crown volume (improves swirl generation in the cylinder), toothed backlash compensator, intake manifold with electric continual tumble flap control, electronically controlled common rail direct injection fuel system with Bosch high pressure pump (up to 1800 bar) and 8-hole piezo injector units, pre-supply electronic fuel pump, oil cooler, intercooler, low temperature exhaust gas recirculation, additional coolant pump, turbocharger with variable turbine geometry, catalytic converter and Diesel Particulate Filter (DPF)
- 1.6 litre/105 PS (01) (77 kW) common rail diesel engine: EU5 emissions standard, four cylinder in-line engine, four valves per cylinder, aluminium-silicon alloy cylinder head, reduced piston crown volume (improves swirl generation in the cylinder), toothed backlash compensator, intake manifold with electric continual tumble flap control, electronically controlled common rail direct injection fuel system with Bosch high pressure pump (up to 1800 bar) and 8-hole piezo injector units, pre-supply electronic fuel pump, oil cooler, intercooler, low temperature exhaust gas recirculation, additional coolant pump, turbocharger with variable turbine geometry, catalytic converter and Diesel Particulate Filter (DPF)
- 2.0 litre/140 PS (01) (103 kW) common rail diesel engine: EU5 emissions standard, four cylinder in-line engine, four valves per cylinder, aluminium-silicon alloy cylinder head, reduced piston crown volume (improves swirl generation in the cylinder), toothed backlash compensator, intake manifold with electric continual tumble flap control, electronically controlled common rail direct injection fuel system with Bosch high pressure pump (up to 1800 bar) and 8-hole piezo injector units, pre-supply electronic fuel pump, oil cooler, intercooler, low temperature exhaust gas recirculation, additional coolant pump, turbocharger with variable turbine geometry, catalytic converter and Diesel Particulate Filter (DPF)
- 2.0 litre/170 PS (01) (125 kW) common rail diesel engine. EU4 emissions standard (EU5 compliant), four cylinder in-line engine, four valves per cylinder, aluminium-silicon alloy cylinder head, toothed backlash compensator, intake manifold with electric continual tumble flap control, electronically controlled common rail direct injection system with Bosch high pressure pump (up to 1800 bar) and 8-hole piezo injector units, pre-supply electronic fuel pump, oil cooler, intercooler, exhaust gas recirculation, additional coolant pump, turbocharger with variable turbine geometry, catalytic converter and Diesel Particulate Filter (DPF)

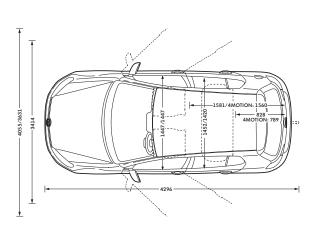
66 - Technology - The Golf - Technology - 67


Dimensions		Golf	GTD/GTI	R
Maximum luggage capacity, litres VDA measuring method using 200 x 100 x 50 mm blocks	With rear seat upright With rear seat folded	350 1305	350 1305	275 1230
Exterior dimensions	Length, mm Width – excl. door mirrors – 3 door/5 door, mm Width – opened front doors – 3 door/5 door, mm Height, mm (with antenna) Height – opened bonnet/floor, mm Height – opened tailgate/floor, mm Wheelbase, mm Turning circle, mm	4199 1779/1786 4055/3631 1480 (1512) 1714 2017 2578 10900	4213 1779/1786 4055/3631 1469 (1501) 1704 2005 2578 10900	4212 1779/1786 4055/3631 1461 (1493) 1696 1997 2578 10900
Interior dimensions	Effective headroom – front, mm (with sunroof) Effective headroom – rear, mm (with sunroof) Elbow width, front – 3 door/5 door, mm Elbow width, rear – 3 door/5 door, mm	987 (965) 979 (978) 1447/1447 1452/1420	987 (965) 979 (978) 1447/1447 1452/1420	987 (965) 979 (978) 1447/1447 1452/1420

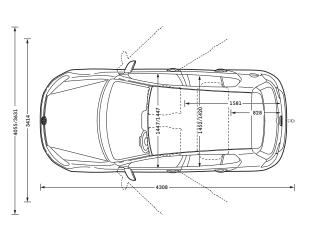


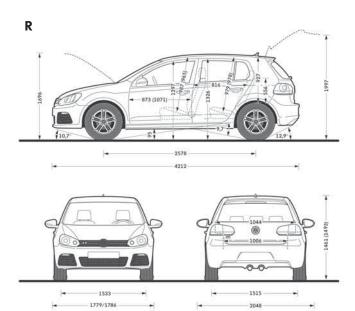
The **elegant lines** of the Golf GT TSI 160 PS with optional 18 inch 'Bilbao' alloy wheels and metallic paint.

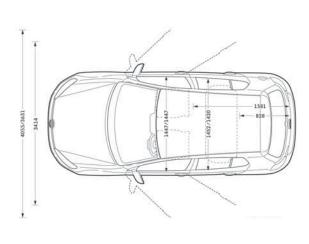












**The Golf** — Technology — **The Golf** 

 $<sup>^*</sup>$  Please note GT models with standard sports suspension and Match models with optional sports suspension will be 15 mm lower than the dimensions shown for Golf.

#### Volkswagen service

#### The Volkswagen Warranty.

#### Three-year Warranty.

All Volkswagen Golfs come with a three-year/60,000 miles warranty, which protects your car against the failure of most mechanical and electrical components due to manufacturing defects. This comprises a two-year manufacturer's warranty with unlimited mileage plus a further one-year/60,000 miles (whichever is soonest) Retailer Warranty. Should the mileage exceed 60,000 miles within the first two years, the manufacturer's two-year warranty will still be valid. If an additional warranty for subsequent years or higher mileage is desired, it may be purchased from an authorised Volkswagen retailer or repairer; however, this additional warranty must be purchased before the mileage reaches 60,000\*. Full details of the three-year warranty are available from your authorised Volkswagen retailer or repairer.

\* All warranty work must be completed by an authorised Volkswagen retailer or repairer.

#### Three-year Paint Warranty.

The paintwork of the Golf is covered against manufacturing defects for a period of three years. Naturally, the Golf must be cared for in compliance with the operating instructions which will be found in your vehicle handbook. Please consult your authorised Volkswagen retailer or repairer for full warranty details.

#### 12-year Body Protection Warranty.

The internal body sections and panels of the Golf are covered against rusting through from the inside for 12 years. Naturally, the Golf must be cared for in compliance with the operating instructions. Please consult your authorised Volkswagen retailer or repairer for full warranty details.

#### Service Intervals.

Volkswagen are pleased to offer you a choice on how your Golf is serviced. The appropriate selection is entirely dependent on how the car is likely to be driven and its general use. To help you identify which type of service would be most suitable, please refer to the following guide.

The Time and Distance Service is recommended for vehicles that will cover less than 10,000 miles in 12 months and if the vehicle is likely to be used in the following way:

- Predominantly urban driving, short journeys with frequent cold starts.
- · Activities regularly producing high engine loading, e.g. frequent hill climbs, driving with vehicle fully loaded and towing.
- Uneconomical driving style using high rpms with heavy acceleration and heavy braking.

The service intervals for the Time and Distance Service are as follows:

Oil change service Every 10,000 miles/1 year (whichever is soonest).
 Interval service Every 20,000 miles/2 years (whichever is soonest).
 Every 40,000 miles/3 years (whichever is soonest).

The LongLife Service is recommended for vehicles with a daily mileage of more than 25 miles where the vehicle is driven regularly mainly on longer distance journeys. The vehicle is driven mainly at a constant speed with minimum vehicle and engine loading, minimal towing and driven in an economical manner.

With the LongLife Service the vehicle can cover anywhere between 10,000† and a maximum of 18,000† miles or 24 months (whichever is soonest) between oil changes. Inspection service is typically in the third year of ownership and thereafter every second year, for vehicles with an approximate annual mileage of 10,000 miles.

† Please note that mileages are approximate as the service indicator system uses kilometres as the distance measurement. Please consult your authorised Volkswagen retailer or repairer for advice and full details.

# Approved Accessories.

A comprehensive range of accessories from alloy wheels to carpet mats is available to complement the factory-fitted option list. Volkswagen approved accessories purchased from and fitted by your authorised Volkswagen retailer at the point of vehicle sale will also benefit from the three-year vehicle warranty.

#### **Extended Warranty.**

You may purchase additional protection from your authorised Volkswagen retailer or repairer, or contact 0870 9000 115.

#### Tax Free Sales.

For full details, please contact your authorised Volkswagen retailer.

#### Volkswagen Insurance‡.

We want you to start enjoying your new car from day one and thanks to Volkswagen Insurance complimentary seven day cover, you can. Call free on 0800 316 7892 (lines are open Monday to Friday 8 am - 9 pm and Saturday 9 am - 5 pm), provide a few details and a cover note will be sent to your retailer. They will then tax your car and you can drive it away.

Visit www.insurewithvolkswagen.co.uk for details of the full range of insurance products available. Here you can also get a quote for your annual car insurance and buy it online too. All of our insurance products are designed to ease the pain of making a claim.

‡ Volkswagen Insurance is a trading name of Volkswagen Insurance Service (Great Britain) Limited, an appointed representative of Volkswagen Financial Services (UK) Limited, Brunswick Court, Yeomans Drive, Blakelands, Milton Keynes MK14 5LR. Registered in England number 2835230. Volkswagen Insurance is sold, underwritten and administered by Allianz Insurance plc registered in England number 84638. Registered office 57 Ladymead, Guildford, Surrey GU1 1DB. Volkswagen Financial Services (UK) Limited and Allianz Insurance plc are authorised and regulated by the Financial Services Authority. Volkswagen Financial Services (UK) Limited and Allianz Insurance plc are not part of the same corporate group.

#### Volkswagen Finance<sup>±</sup>.

Volkswagen Finance specialises in providing funding solutions for Volkswagen drivers. Whether your Volkswagen is for private or business use, you can choose from a range of funding options.

- Solutions a personal contract plan
- Hire purchase
- Lease purchase
- · Finance lease
- Contract hire

With all Volkswagen Finance products you can choose a fixed-cost maintenance plan to help you budget for your servicing and maintenance costs.

No matter what finance product you choose, your local Volkswagen retailer will be able to provide you with a personalised quote that could meet your budget and vehicle needs.

 $\pm$  Volkswagen Finance is a trading name of Volkswagen Financial Services (UK) Limited. An offer of finance depends on certain conditions. Available to people over 18 in the UK only.

#### Volkswagen Roadside Assistance.

Every new car is registered for Volkswagen Roadside Assistance for one year. This provides vehicle home and roadside recovery in the unlikely event of a breakdown in the UK and Europe (subject to conditions). Volkswagen Roadside Assistance can also be purchased for subsequent years. For full details, please contact your authorised Volkswagen retailer or repairer.

#### CO<sub>2</sub> Emissions.

Increased weight of a vehicle, including higher trim levels and the addition of options will have a detrimental influence on the level of fuel consumption and  $CO_2$  emissions produced.

The  $\mathrm{CO_2}$  and fuel consumption figures are obtained from tests on a representative vehicle of the type, conducted and approved in accordance with Council Directive 80/1268/EEC as amended by Directive 1999/100/EC (or later) on the approximation of the laws of the member states relating to the carbon dioxide emissions and the fuel consumption of motor vehicles.

#### Please Note:

Some illustrations in this brochure do not necessarily reflect UK specifications and may not be available. In particular, controls and some items of equipment are positioned differently for the UK.

The specifications contained in this brochure are for information purposes only and are subject to change. If you require any specific feature, you must consult your authorised Volkswagen retailer who is regularly updated with any change in specification. Please check model availability and full specification details with your authorised Volkswagen retailer prior to ordering.

Note: We would like to advise you that telephone calls to Volkswagen Customer Care may be monitored and recorded as part of our training and quality assurance processes. All our monitoring and recording processes meet Oftel regulations.

# The Golf

Volkswagen Information Service. Telephone 0800 333 666 Internet: www.volkswagen.co.uk © Volkswagen Group United Kingdom Limited 2011. Issue: 26 August 2011. Printed in UK. PVW291NEWGF