

PRICE AND SPECIFICATION OUR C30

MLB 030

Factory production of bespoke Volvo C30s has now finished. But don't worry – you can still talk to your local dealer about finding the perfect C30 for you.



YOUR OWN C30 IS IN REACH

The C30 is a car like no other. This is a car designed to make the driver feel special each time they experience it – from first glance to every thrilling drive. And, with exceptional road holding, you can be sure it's always ready to whisk you effortlessly away on any spontaneous adventure.

Over the next few pages is everything you'll need to make the decision about your next car even easier. And to make your C30 really... yours.

The agile handling and standout good looks of the C30 come as standard. So too does its natural ability to make each journey an extraordinary one. But finalising the styling and choosing the right engine is up to you. As is personalising the interior – selecting Swedish designs and the latest technology to make sure your C30 gives you the exhilarating driving experience you deserve every day.

So let's get started. The promise of a unique and enjoyable drive is only a few pages away. And with this guide, you're already in the driving seat...

Volvo has always led the way in innovation, with products that continue to influence and shape the entire car industry. But that's never been our motivation. You are.

Every car, and every world first we introduce, is designed around you... to keep you safer on the road and more at ease behind the wheel. To bring extra excitement to every journey and improve your whole driving experience.



SE LUX

The SE Lux offers a range of innovative features including an automatic rain sensor, autofolding power door mirrors with ground lights and LED day running lights. The exterior also benefits from 17" Spartacus alloy wheels and rear park assist whilst the inside includes an integrated satellite navigation system, leather-faced upholstery, high performance sound audio system and Bluetooth[®]

R-DESIGN

The striking exterior lines are enhanced by a full bodykit and 17" Cratus alloy wheels, lowered sports chassis and R-DESIGN logo on the grille. The unique interior design is complemented with embossed leather/T-Tec upholstery, sports steering wheel and a unique aluminium inlay.

R-DESIGN LUX

The R-DESIGN Lux is the ultimate Volvo C30 variant and includes an integrated satellite navigation system, autofolding power door mirrors with ground lights, rain sensor, height adjustable passenger seat and autodimming rear view mirror.

YOUR C30 RANGE AT A GLANCE



This is the first exciting step in the journey to driving and owning a Volvo C30. And getting started is easy – simply decide which model, engine and price are right for you.

	CO 2	BIK %*	BASIC £	VAT £	REC. RETAIL £	ON THE ROAD £
SE LUX						
DIESEL						
D2 (115hp) Start/Stop SE Lux	94	13%	£18,033.33	£3,606.67	£21,640	£22,245
PETROL						
2.0 (145hp) SE Lux	177	26%	£14,679.17	£2,935.83	£17,615	£18,545
R-design						
DIESEL						
D2 (115hp) R-design	114	16%	£17,200.00	£3,440.00	£20,640	£21,245
PETROL						
2.0 (145hp) R-design	177	26%	£13,845.83	£2,769.17	£16,615	£17,545
R-DESIGN LUX						
DIESEL						
D2 (115hp) R-design Lux	114	16%	£18,700.00	£3,740.00	£22,440	£23,045
PETROL						
2.0 (145hp) R-design Lux	177	26%	£15,345.83	£3,069.17	£18,415	£19,345

P11D value for BIK purposes is the retail price plus delivery charge. *BIK % shown for the 2012/13 tax year.

All 'On The Road' prices quoted in this price list include Volvo standard national delivery charge, inclusive of number plates and VAT at £550 and vehicle tax as of 1st April 2012 (as set by the government). This charge does not include any provision for fuel. The 'On The Road' price also includes a £55 vehicle first registration fee (as set by the government – excludes Channel Islands and Isle of Man). Recommended retail prices quoted do not include these additions.

YOUR C30 RANGE ON THE ROAD



Talk to your local dealer about finding the perfect Volvo C30 for you

STANDARD EQUIPMENT YOURS TO ENJOY

Here you'll find the standard equipment lists for each C30 model variant. As you'd expect, cutting edge innovations, luxurious Scandinavian design touches and industry leading safety features are already included.

INTERIOR	SE LUX	R- DESIGN	R-DESIGN LUX
ECC (Electronic Climate Control) and Pollen Filter	•	•	•
Information Centre	•	•	•
Exterior Temperature Gauge	•	•	•
Cruise Control	•	•	•
Front Power Windows	•	•	•
Illuminated Driver and Passenger Vanity Mirrors	•	•	•
Front Reading Lights	•	•	•
Autodimming Rear View Mirror with Humidity Sensor (standard D2 Start/Stop)	•		•
Front and Rear Centre Armrest	•	•	•
Front Storage Box with Removable Cupholders	•	•	•
12v Socket (Front and Rear)	•	•	•
Height Adjustable Passenger Seat with Lumbar Support	•		•
Folding Rear Seats	•	•	•
Leather Steering Wheel, Gear Knob and Handbrake Lever	•		
R-DESIGN Leather Sports Steering Wheel with Aluminium Inserts and Logo		•	•
R-DESIGN Leather Sports Gear Knob with Aluminium Inserts and Leather Handbrake Lever		•	•
Height and Reach Adjustable Steering Column	•	•	•
Steering Wheel Remote Audio Controls	•	•	•
Watch Dials	•		
R-DESIGN Blue Instrument Dials		•	•
Aluminium Trim	•		
R-DESIGN Deco Aluminium Trim		•	•
Leather-faced Upholstery	•		
R-DESIGN Leather/T-Tec Upholstery with Logo		•	•

INTERIOR	SE LUX	R-DESIGN	R-DESIGN LUX
Floor Mats	•		
R-DESIGN Sports Floor Mats		•	•
R-DESIGN Aluminium Sports Pedals		•	•
High Performance Audio System • 1 x Radio/CD • 4 x 40W Amplifier • USB/Aux. Input • 8 Speakers	•	•	•
Integrated Satellite Navigation System ⁽ⁱ⁾ • RDS-TMC (Traffic Message Channel) • European Mapping • Steering Wheel Controls • Annual Map Updates (x2)	•		•
Bluetooth® Handsfree System(ii)	•	•	•

(i) For complimentary map updates, register online at www.navigation.com/volvomapcare

(ii) For details of compatibility, please go to: www.volvocars.co.uk/bluetooth

SAFETY & SECURITY	SE LUX	R-DESIGN	R-DESIGN LUX
Dual Stage Driver and Passenger Airbags	•	•	•
Passenger Airbag Cut Off Switch	•	•	•
SIPS (Side Impact Protection System)	•	•	•
SIPS Airbags	•	•	•
IC (Inflatable Curtains)	•	•	•
WHIPS (Whiplash Protection System)	•	•	•
ABS (Anti-lock Brake System) with EBD (Electronic Brake Distribution) and EBA (Electronic Brake Assistance)	•	•	•
DSTC (Dynamic Stability and Traction Control)	•	•	•
4 Three Point Seat Belts	•	•	•
Seat Belt Pre-tensioners (Front and Rear)	•	•	•
Anti-theft Alarm including Immobiliser and Level Sensor	•	•	•
Key Integrated Remote Control Central Locking including Fuel Flap with Deadlocking System	•	•	•
Auto Open/Close Power Windows (and Sunroof if ordered)	•	•	•
Tinted Windscreen	•	•	•
Soft Load Cover	•	•	•
Visible VIN Plate	•	•	•
Day Running Lights	•	•	•
Headlight Levelling System	•	•	•
High Level LED Brake Light	•	•	•
Side Marker Illumination	•	•	•
Home Safe and Approach Lighting	•	•	•
IDIS (Intelligent Driver Information System)	•	•	•
Warning Triangle	•	•	•

EXTERIOR	SE LUX	R-DESIGN	R-DESIGN LUX
17" Spartacus Alloy Wheels (Silver Bright) - 205/50 R17 W Tyres	•		
17" Cratus Alloy Wheels (Silver Bright Matt) - 205/50 R17 W Tyres		•	•
Locking Wheel Nuts	•	•	•
Tyre Sealant Kit and Compressor	•	•	•
LED Day Running Lights	•	•	•
Power Adjustable and Heated Door Mirrors	•	•	•
Autofolding Power Door Mirrors with Ground Lights	•		•
Colour Co-ordinated Door Mirrors	•		
R-DESIGN Silver Matt Door Mirrors		•	•
Black Painted Lower Sill and Wheel Arch Mouldings	•		
R-DESIGN Front Grille with Logo		•	•
Rain Sensor - Automatic Windscreen Wiper Activation	•		•
Rear Park Assist	•	•	•
Dynamic Chassis - 2.0P	•		
Lowered Chassis - D2	•		
Lowered R-DESIGN Sports Chassis		•	•
Rear Spoiler (D2 and R-DESIGN)	•	•	•
R-design Bodykit			
Front and Rear Spoilers			
 Side Skirts Body Colour Wheel Arch Mouldings 		•	•
Unique Tail Pipe			
	~~~		

As you start putting together your personal C30 you'll find there are a lot of different options and levels of specification to choose from. And, of course, everyone's taste is different. But one thing's guaranteed – with a Volvo C30, you can be sure to get the look, the feel and the driving experience you deserve.

If standout style and sporting character get your pulse racing, a C30 with R-DESIGN trim could be just what the doctor ordered, giving you distinctive, upgraded features like:

- 5-spoke 17" Cratus aluminium wheels
- Full bodykit including silk metal finish front grille and side mirror caps
- Unique R-DESIGN Leather/T-Tec sports seats
- Exclusive sports steering wheel and leather/aluminium gear knob
- A stiffer sports chassis and sharper steering for a focused, road-hugging drive

MLBE030

# **CREATING THE C30** THAT'S RIGHT FOR YOU





SPECIAL VALUE PACKS	BASIC £	VAT £	REC. RETAIL £	SE LUX	R-DESIGN	R-DESIGN LUX
WINTER PACK						
<ul><li>Heated Front Seats</li><li>Headlight Cleaning System</li></ul>	£333.33	£66.67	£400	٥	٥	٥
	CARL SCA					
WINTER PACK WITH ACTIVE BENDING LIGH	ITS					
<ul> <li>Heated Front Seats</li> <li>Headlight Cleaning System</li> <li>Active Bending Xenon Lights</li> </ul>	£895.83	£179.17	£1,075	٥	٥	٥

o = optional



### DETERMINE HOW YOU WANT TO LOOK

Now for the exciting bit – this is where you can really start to personalise your C30. Over the next few pages are all your options, from the exterior colour to the type of seats you prefer, from the interior finish to accessories and styling choices to reflect your individual taste. How your C30 will look on the outside is a good place to start.

EXTERIOR	BASIC £	VAT £	REC. RETAIL £	SE LUX	<b>R</b> -design	R-DESIGN LUX
Black Stone Paint (Solid)	£229.17	£45.83	£275	0	n/a	n/a
Rebel Blue Paint (Solid)	£229.17	£45.83	£275	n/a	0	Û
Metallic Paint	£458.33	£91.67	£550	0	0	0
Inscription [™] Paint	£583.33	£116.67	£700	0	0	Û
Exterior Styling Kit ⁽ⁱ⁾ • Front and Rear Bumper Skid Plates • Side Scuff Plates • Fog Lamp • Décor Frames • Polished End Pipes (powertrain dependent)	£995.83	£199.17	£1,195	0	n/a	n/a
Detachable Towbar – 13 Pin with Adaptor ⁽ⁱ⁾⁽ⁱⁱ⁾	£537.50	£107.50	£645	٥	٥	0
Bicycle Holder for 3 Bikes (Towbar Mount) ⁽ⁱ⁾⁽ⁱⁱⁱ⁾	£279.17	£55.83	£335	0	0	0
17" Spider Alloy Wheels (Diamond Cut) – 205/50 R17 W Tyres	-	-	-	nco	n/a	n/a
Tempa Spare Wheel and Jack Kit) ^(iv)	£125.00	£25.00	£150	٥	0	0
Autofolding Power Door Mirrors with Ground Lights	£187.50	£37.50	£225	•	٥	•
Rain Sensor – Automatic Windscreen Wiper Activation	£129.17	£25.83	£155	•	0	•


standard, = optional, n/a = not available, nco = no cost option

(i) Fully fitted accessory price; fitted post registration at dealer

(iii) Extension for fourth bike available at extra cost

(iv) Replaces tyre sealant kit and compressor

⁽ii) Not D2



### Colours

You're unique. Which is why you have a whole spectrum of colours to choose from to make your C30 stand out – or fit in – as much as you like. Whatever impression you want to make, you'll find the perfect shade to match. Please note: It's not possible to reproduce exact original shades in printed matter. Please use the car configurator on the Volvo website or visit your local dealer.

#### METALLIC



426 Silver 452 Black Sapphire*

17" Spartacus

455 Titanium Grey*

481 Grey* Cosmic White*

498 e* Caspian Blue 701 Orange Flame*

702 Flamenco Red *Also available in R-DESIGN †Only available in R-DESIGN





17" Spider

17" Cratus

### Alloys

Your choice of wheels can make a dramatic difference to the look of your car. Which is why we're bringing you three stylish options – each with their own unique characteristics – for you to choose from.

To find out more about the alloy and colour options still available - simply talk to your local dealer

# YOU CAN DECIDE ON EVERY DETAIL

C 90

With you in control, the interior of your C30 can take on any number of personalities. Get the atmosphere just right by picking from a range of materials, finishes and specially designed options, knowing each one exists to enhance your journey.

C30

### Interior finishes and inlays



Your personal space can be a relaxing and refined place with a premium finish you'd be proud to have in your home. A well-designed driver's environment, shaped around you and ready to transport you, in style, wherever you want to go. Whatever look you opt for, all materials are allergy tested and meet Volvo's exacting safety and environmental standards.

INTERIOR	BASIC £	VAT £	REC. RETAIL £	SE LUX	<b>R-</b> DESIGN	R-DESIGN LUX
Keyless Drive	£312.50	£62.50	£375	0	0	٥
Power Glass Tilt and Slide Sunroof	£708.33	£141.67	£850	٥	٥	٥
Autodimming Rear View Mirror with Humidity Sensor (standard on D2 Start/Stop)	£125.00	£25.00	£150	•	٥	•
Power Driver Seat with Memory for Seat	£500.00	£100.00	£600	0	0	0
Heated Front Seats	£237.50	£47.50	£285	٥	0	0
Height Adjustable Passenger Seat with Lumbar Support	£125.00	£25.00	£150	•	٥	•
Luggage Compartment Mat, Reversible (Textile/Plastic) ⁽ⁱ⁾	£66.67	£13.33	£80	٥	٥	٥
Premium Sound Audio System • 1 x Radio/CD • Dolby Pro Logic II Surround Sound • 5 x 130W Amplifier • USB/Aux. Input • 10 Speakers	£666.67	£133.33	£800	٥	٥	٥
Portable Satellite Navigation System including TMC fitted to the A-Pillar ⁽ⁱ⁾	£479.17	£95.83	£575	n/a	٥	n/a
Volvo On Call • 2 Year Safety & Security Package • Emergency Call • Crash Notification • Theft Notification • Stolen Vehicle Tracking • Remote Door Unlocking • On Call App	£458.33	£91.67	£550	O	٥	O

standard, = optional, n/a = not available, nco = no cost option

(i) Fully fitted accessory price; fitted post registration at dealer

### CHOOSE HOW YOU WANT TO FEEL

The interior of your C30 is your individual space. With the finest tactile fabrics available – from the smoothest leather to the most modern durable materials – and finished with the craftsmanship you'd expect from a premium Scandinavian carmaker, now's the time to tailor your interior to reflect your personal tastes. And to make sure you enjoy your car every time you climb inside.

#### **Upholstery Options**



Leather-faced (std. SE Lux) A smooth and durable hide that's organically tanned to age beautifully.

Leather-faced Upholstery - 5DSH

Off-Black dashboard, carpets, door panels and

inserts. Off-Black seats and Quartz headlining.

#### Interior Styling







Leather-faced Upholstery – 5DSP Off-Black dashboard, carpets, tunnel console and door panels. Blond seats, door inserts and Quartz headlining.



**R-DESIGN Leather/T-Tec Upholstery - 5FS7** Off-Black dashboard, carpets, door panels and inserts. Off-Black seats and Quartz headlining.



**R-DESIGN Leather/T-Tec Upholstery - 5FSK** Off-Black dashboard, carpets, door panels and inserts. Off-Black/Cream seats and Quartz headlining.

To find out more about upholstery options still available - simply talk to your local dealer

In your C30 you'll be in safe hands. Because your new car comes with the option to add an incredible array of advanced features to give both driver and passengers all the support and protection they need. Which is not surprising, because no other carmaker in history can match Volvo's record of industry-leading safety innovations.

SAFETY & SECURITY	BASIC £	VAT £	REC. RETAIL £	SE LUX	R-DESIGN	R-design LUX
BLIS (Blind Spot Information System)(i)	£416.67	£83.33	£500	0	0	Û
Infant Seat (for Child up to 1 year/13kg)(ii)	£147.62	£7.38	£155	0	0	0
Infant Seat Mounting Kit (for Front or Rear Fitment with ISOFIX) ⁽ⁱⁱ⁾	£123.81	£6.19	£130	ũ	0	٥
Child Seat (from 9 months to 6 years/ 9-25kg) ⁽ⁱⁱⁱ⁾	£242.86	£12.14	£255	0	0	0
Child Seat, Booster Cushion/Backrest fully integrated ⁽ⁱⁱ⁾	£123.81	£6.19	£130	0	0	٥
Child Seat Booster Cushion with Separate Backrest ⁽ⁱⁱ⁾	£123.81	£6.19	£130	0	0	٥
Hard Load Cover (replaces standard Soft Cover)	£62.50	£12.50	£75	o	٥	٥

O = optional

(i) Must be ordered in conjunction with autofolding power door mirrors with ground lights

(ii) Fully fitted accessory price; fitted post registration at dealer

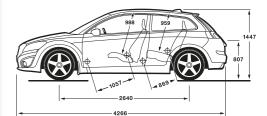
# **PROTECTING THE FUN** OF DRIVING. AND YOU.

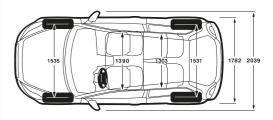
To find out more about Volvo innovation, safety and support, visit www.volvocars.co.uk

Here are the nuts and bolts. The facts and figures. The little details that are so important in choosing the car that's right for you. Whatever you want to know about the C30 – whether that's performance figures, running costs, emission levels or the amount of bootspace you'll be able to fill – you'll find it here.

### THE FINER DETAILS OF YOUR C30

MANMANMANMANConfiguration/CylindersTransverse - 16 valve, 4 cylinderTransverse - 8 valve, 4 cylinderEngine capacity, cc199915601560Max. output ECE, hpl/kn/pm145/107/6000115/8/3600115/8/3600Max. torque ECE, hn/pm185/45002270/1750-25002270/1750-2500Transmission5 speed5 speed6 speedFuel95 RON UnleadedDiesell/Diesell/Fuel systemMultipoint fuel injectionCommon rail direct injectionCommon rail direct injectionFuel systemMultipoint fuel injectionCommon rail direct injectionCommon rail direct injectionFuel system130121121Acceleration 0-60 mph, sec9.411.311.3Drag co-efficient0.310.310.28 <b>FUEL CONSUMPTIONING MRG / L'IO KM</b> 262/10.853.3/5.367.3/4.2Urban262/10.853.3/5.367.3/4.2Extra Urban48.7/5.874.3/3.885.6/3.3Combined37.2/7.653.3/5.367.3/4.2Extra Urban48.7/5.874.3/3.885.6/3.3Combined17.711.494Vehicle Tax£2.15£3.0£0Subsequent Years' Vehicle Ta	ENGINE	2.0	D2	D2 START/STOP
Engine capacity oc         1999         1560         1560           Max. output ECE, hp/kw/rpm         145/107/6000         115/84/3600         115/84/3600           Max. output ECE, hp/kw/rpm         185/4500         270/1750-2500         270/1750-2500           Tansmission         5 speed         5 speed         6 speed           Fuel         95 RON Unleaded         Diesel ^M Diesel ^M Fuel system         Multipoint fuel injection         Common rail direct injection         Common rail direct injection           Fuel system         Multipoint fuel injection         S5 (12.1)         52 (11.4)         52 (11.4)           PERFORMACE	ENGINE	MAN	MAN	MAN
Max. outpit. ECE, hp/kw/rpm         145/107/6000         115/84/3600         115/84/3600           Max. outpit. ECE, hp/kw/rpm         185/4500         270/1750-2500         270/1750-2500           Transmission         5 speed         5 speed         6 speed           Fuel         95 RON Unleaded         Diesel ^(M) Diesel ^(M) Fuel system         Multipoint fuel injection         Common rail direct injection         Common rail direct injection           Fuel system         Multipoint fuel injection         52 (11.4)         52 (11.4)         52 (11.4)           PERFORMANCE          10.7         10.7         0.07           Cole and not one of the injection         0.31         0.31         0.28           PERFORMANCE         0.31         0.31         0.28           PUEL CONSUMPTION@M MPG / L100 Km         Urban         0.26         0.31         0.28           PUEL CONSUMPTION@M MPG / L100 KM         26.2/10.8         53.3/5.3         67.3/4.2           Extra Urban         26.2/10.8<	Configuration/Cylinders	Transverse - 16 valve, 4 cylinder	Transverse - 8 valve, 4 cylinder	Transverse - 8 valve, 4 cylinder
Max. torque ECE, Nm/rpm         185/4500         270/1750-2500         270/1750-2500           Transmission         5 speed         5 speed         6 speed           Fuel         95 RON Unleaded         Diesell ⁽⁴⁾ Diesell ⁽⁴⁾ Fuel system         Multipoint fuel injection         Common rail direct injection         Common rail direct injection           Fuel system         Multipoint fuel injection         Common rail direct injection         S2 (11.4)           PERFORMANCE          55 (12.1)         52 (11.4)         S2 (11.4)           PERFORMANCE          121         Acceleration 0-60 mph, sec         8.8         10.7         10.7           O-62 mph (0-100 km/h), sec         9.4         11.3         0.31         0.28           FUEL CONSUMPTION@WM MPG / L/100 KM          48.7/5.8         74.3/3.8         85.6/3.3           Combined         37.2/7.6         65.7/4.3         78.5/3.6         EMISSIONS           CO2 g/km         177         114         94         Vehicle Tax Band         1         C         A           Vehicle Tax Band         1         C         A         S0         S0         S0           Emission Level         Euro V         Euro V         Euro V	Engine capacity, cc	1999	1560	1560
Transmission         5 speed         5 speed         6 speed           Fuel         95 RON Unleaded         Diesel ^(M) Diesel ^(M) Fuel system         Multipoint fuel injection         Common rail direct injection         Common rail direct injection           Fuel system         Multipoint fuel injection         Common rail direct injection         Common rail direct injection           Fuel system         130         121         121           Acceleration 0-60 mph, sec         8.8         10.7         10.7           O-62 mph (0-100 km/h), sec         9.4         11.3         11.3           Drag co-efficient         0.31         0.31         0.28           FUEL CONSUMPTIONORM MPG / L'UO KM         53.3/5.3         67.3/4.2           Urban         26.2/10.8         53.3/5.3         67.3/4.2           Combined         37.2/7.6         65.7/4.3         78.5/3.6           Colo g/km         177         114         94           Vehicle Tax         £325         £0         £0           Subsequent Years' Vehicle Tax         £325         £0         £0           Subsequent Years' Vehicle Tax         £325         £0         £0           Nin, krotw neight, kg (acult kerb         1341         1	Max. output ECE, hp/kw/rpm	145/107/6000	115/84/3600	115/84/3600
Fuel         95 RON Unleaded         Diesel ^(M) Diesel ^(M) Fuel system         Multipoint fuel injection         Common rail direct injection         Common rail direct injection           PERFORMANCE         52 (11.4)         52 (11.4)         52 (11.4)           PERFORMANCE         121         121           Compon rail direct injection         0.2 (11.4)         52 (11.4)           PERFORMANCE         121         121           Cop speed, mph         130         121         10.7           Acceleration 0-60 mph, sec         9.4         11.3         11.3           Drag co-efficient         0.31         0.31         0.28           FUEL CONSUMPTIONMEM MPG / L/100 KM         26.2/10.8         53.3/5.3         67.3/4.2           Urban         26.2/10.8         53.3/5.3         67.3/4.2           Extra Urban         48.7/5.8         74.3/3.8         85.6/3.3           Combined         37.2/7.6         65.7/4.3         78.5/3.6           EMISSIONS         EMISSIONS         EVENT         20.2           CO2 g/km         177         114         94           Vehicle Tax         £215         £30         £0           Subsequent Years' Vehicle Tax         £215	Max. torque ECE, Nm/rpm	185/4500	270/1750-2500	270/1750-2500
Fuel system         Multipoint fuel injection         Common rail direct injection         Common rail direct injection           Fuel tank volume, litres (gallons)         55 (12.1)         52 (11.4)         52 (11.4)           PERFORMANCE         Top speed, mph         121         121           Acceleration 0-60 mph, sec         8.8         10.7         10.7           O-62 mph (0-100 km/h), sec         9.4         11.3         11.3           Drag co-efficient         0.31         0.31         0.28           FUEL CONSUMPTIONONOM MPG / L'OUTOR         26.2/10.8         53.3/5.3         67.3/4.2           Extra Urban         26.2/10.8         53.3/5.3         67.3/4.2           Combined         37.2/7.6         6657/4.3         78.5/3.6           EMISSIONS         Corg (km         11.4         94           Vehicle Tax         £325         £00         £0           Subsequent Years' Vehicle Tax         £215         £30         £0           Emission Level         Euro V         Euro V         Euro V           Weitelf Tax         1341         1339         1363           Max. towing weight hyfaked, g         1350         1300         1300           Max. towing weight hyfaked, d         55	Transmission	5 speed	5 speed	6 speed
Fuel tank volume, litres (gallons)         55 (12.1)         52 (11.4)         52 (11.4)           PERFORMANCE	Fuel	95 RON Unleaded	Diesel ^(v)	Diesel ^(v)
PERFORMANCE         110         121         121           Top speed, mph         130         121         121           Acceleration 0-60 mph, sec         8.8         10.7         10.7           O-62 mph (0-100 km/h), sec         9.4         11.3         11.3           Drag co-efficient         0.31         0.31         0.28           FUEL CONSUMPTION@@ MPG / L/100 KM         53.3/5.3         67.3/4.2           Urban         26.2/10.8         53.3/5.3         67.3/4.2           Extra Urban         48.7/5.8         74.3/3.8         85.6/3.3           Combined         37.2/7.6         65.7/4.3         78.5/3.6           EMISSIONS         Unage of the second and the second and the second and the second and second an	Fuel system	Multipoint fuel injection	Common rail direct injection	Common rail direct injection
Top speed, mph         130         121         121           Acceleration 0–60 mph, sec         8.8         10.7         10.7           O-62 mph (0–100 km/h), sec         9.4         11.3         11.3           Drag co-efficient         0.31         0.31         0.28           Drag co-efficient         0.31         0.31         0.28           Urban         26.2/10.8         53.3/5.3         67.3/4.2           Extra Urban         48.7/5.8         74.3/3.8         85.6/3.3           Combined         37.2/7.6         65.7/4.3         78.5/3.6           EMISSIONS          78.5/3.6         78.5/3.6           CO2 g/km         177         114         94           Vehicle Tax         £325         £.0         A.           Subsequent Years' Vehicle Tax         £215         £30         £.0           Emission Level         Euro V         Euro V         Euro V           Weight dependent on spec.)         1341         1339         1363           Max. towing weight unbraked (approx), kg/ ^M 650         650         650           Max. towing weight unbraked (approx), kg/ ^M 175         75         75           Max. towing weight unbraked (approx), kg	Fuel tank volume, litres (gallons)	55 (12.1)	52 (11.4)	52 (11.4)
Acceleration 0-60 mph, sec         8.8         10.7         10.7           0-62 mph (0-100 km/h), sec         9.4         11.3         11.3           Drag co-efficient         0.31         0.31         0.28           Drag co-efficient         0.31         0.31         0.31         0.31           Drag co-efficient         0.37         65.74.3         75.5         3.53.6           Drag co-efficient Sa         £325         £0         £0         £0           Dissegreuent Years'	PERFORMANCE			
0-62 mph (0-100 km/h), sec         9.4         11.3         11.3           Drag co-efficient         0.31         0.31         0.28           FUEL CONSUMPTION®® MPG / L/100 KM           FUEL CONSUMPTION®® MPG / L/100 KM         53.3/5.3         67.3/4.2           Urban         26.2/10.8         53.3/5.3         67.3/4.2           Extra Urban         48.7/5.8         74.3/3.8         85.6/3.3           Combined         37.2/7.6         65.7/4.3         78.5/3.6           EMISSIONS           CO2 g/km         177         114         94           Vehicle Tax Band         1         C         A           First Year Vehicle Tax         £325         £0         £0           Subsequent Years' Vehicle Tax         £215         £30         £0           Subsequent Years' Vehicle Tax         £215         £30         £0           WEIGHTS          1339         1363           Min. kerb weight kg (actual kerb weight dependent on spec.)         1341         1339         1363           Max. possible towing weight tunbraked (approx.), kg ^(w) 650         650         650           Max. towing weight unbraked, kg         1750         75         75	Top speed, mph	130	121	121
Drag co-efficient         0.31         0.28           FUEL CONSUMPTION@@@ MPG / L/100 KM         Unban         26.2/10.8         53.3/5.3         67.3/4.2           Urban         26.2/10.8         53.3/5.3         67.3/4.2           Karta Urban         48.7/5.8         74.3/3.8         85.6/3.3           Combined         37.2/7.6         65.7/4.3         78.5/3.6           EMISSIONS         CO2 g/km         114         94           Vehicle Tax         £325         £00         £00           Subsequent Years' Vehicle Tax         £215         £30         £00           Subsequent Years' Vehicle Tax         £215         £30         £00           Min. kerb weight, kg (actual kerb weight dependent on spec.)         1341         1339         1363           Max. towing weight unbraked (approx.), kg ^(W) 650         650         650           Max. towing weight kg         75         75         75           Max. towing weight kg         75         75         75           Max. towing weight kg         75         75         75	Acceleration 0-60 mph, sec	8.8	10.7	10.7
FUEL CONSUMPTION@X@W MPG / L/100 KM           Urban         26.2/10.8         53.3/5.3         67.3/4.2           Extra Urban         48.7/5.8         74.3/3.8         85.6/3.3           Combined         37.2/7.6         65.7/4.3         78.5/3.6           EMISSIONS         Combined         177         114         94           Color g/km         177         114         94           Vehicle Tax Band         1         C         A           Emission Level         £325         £00         £0           Subsequent Years' Vehicle Tax         £325         £30         £0           Burget Subsequent Years' Vehicle Tax         £1341         1339         1363           Min. kerb weight, kg (actual kerb weight dependent on spec.)         1341         1339         1363           Max. possible towing weight braked, kg         1350         1300         1300           Max. possible towing weight braked, kg         650         650         650           Max. towing weight unbraked (approx), kg ^(w) 75         75         75           Max. total weight, kg         1750         1780         1780           Max. roof load, kg         75         75         75	0–62 mph (0–100 km/h), sec	9.4	11.3	11.3
Urban         26.2/10.8         53.3/5.3         67.3/4.2           Extra Urban         48.7/5.8         74.3/3.8         85.6/3.3           Combined         37.2/7.6         65.7/4.3         78.5/3.6           EMISSIONS         78.5/3.6         78.5/3.6           EMISSIONS         75.7         114         94           CO2 g/km         177         114         94           Vehicle Tax Band         1         C         A           First Year Vehicle Tax         £325         £0         £0           Subsequent Years' Vehicle Tax         £215         £30         £0           Emission Level         Euro V         Euro V         Euro V           WEIGHTS         1341         1339         1363           Max. possible towing weight braked, kg         1350         1300         1300           Max. towing weight unbraked (approx), kg ⁽ⁱⁿ⁾ 650         650         650           Max. towball weight, kg         75         75         75           Max. towball weight, kg         1750         1780         1780	Drag co-efficient	0.31	0.31	0.28
Extra Urban         48.7/5.8         74.3/3.8         85.6/3.3           Combined         37.2/7.6         65.7/4.3         78.5/3.6           EMISSIONS	FUEL CONSUMPTION(ii)(iii) MPG / L/	100 KM		
Combined         37.2/7.6         65.7/4.3         78.5/3.6           EMISSIONS         EMISSIONS         Emission         94           CO2 g/km         177         114         94           Vehicle Tax Band         1         C         A           First Year Vehicle Tax         £325         £0         £0           Subsequent Years' Vehicle Tax         £215         £30         £0           Emission Level         Euro V         Euro V         Euro V           WEIGHTS          1339         1363           Min. kerb weight, kg (actual kerb weight dependent on spec.)         1341         1339         1363           Max. towing weight unbraked (approx.), kg ^(w) 650         650         650           Max. towall weight, kg         75         75         75           Max. total weight, kg         1750         1780         1780           Max. roof load, kg         75         75         75	Urban	26.2/10.8	53.3/5.3	67.3/4.2
EMISSIONS         177         114         94           CO2 g/km         177         114         94           Vehicle Tax Band         I         C         A           First Year Vehicle Tax         £325         £0         £0           Subsequent Years' Vehicle Tax         £215         £30         £0           Subsequent Years' Vehicle Tax         £215         £30         £0           Emission Level         Euro V         Euro V         Euro V           WEIGHTS          1339         1363           Waid dependent on spec.)         1341         1339         1363           Max. tossible towing weight braked, kg         1350         1300         1300           Max. towing weight unbraked (approx), kg ^(w) 650         650         650           Max. towball weight, kg         75         75         75           Max. total weight, kg         1750         1780         1780           Max. roof load, kg         75         75         75	Extra Urban	48.7/5.8	74.3/3.8	85.6/3.3
CO2 g/km117711494Vehicle Tax BandICAFirst Year Vehicle Tax£325£0£0Subsequent Years' Vehicle Tax£215£30£0Emission LevelEuro VEuro VEuro VWEIGHTSWII. kerb weight, kg (actual kerb weight dependent on spec.)134113391363Max. toxing weight unbraked (approx.), kg ^(w) 650650650Max. toxuball weight, kg757575Max. total weight, kg175017801780	Combined	37.2/7.6	65.7/4.3	78.5/3.6
Vehicle Tax BandICAFirst Year Vehicle Tax $\pounds 325$ $\pounds 0$ $\pounds 0$ Subsequent Years' Vehicle Tax $\pounds 215$ $\pounds 30$ $\pounds 0$ Emission LevelEuro VEuro VEuro VWEIGHTSWink kerb weight, kg (actual kerb weight dependent on spec.)134113391363Max. toxing weight unbraked (approx.), kg ⁽ⁿ⁾ 650650650Max. toxuball weight, kg757575Max. total weight, kg175017801780	EMISSIONS			
First Year Vehicle Tax $\pounds$ 325 $\pounds$ 0Subsequent Years' Vehicle Tax $\pounds$ 325 $\pounds$ 0Subsequent Years' Vehicle Tax $\pounds$ 215 $\pounds$ 30Emission LevelEuro VEuro VWEIGHTST1339Min. kerb weight, kg (actual kerb weight dependent on spec.)1341Max. possible towing weight braked, kg1350Max. towing weight unbraked (approx), kg ^(iv) 650Max. towball weight, kg75Max. total weight, kg1750Max. roof load, kg75Max. roof load, kg75<	CO2 g/km	177	114	94
Subsequent Years' Vehicle Tax $\pounds 215$ $\pounds 30$ $\pounds 0$ Emission LevelEuro VEuro VEuro VWEIGHTSWin. kerb weight, kg (actual kerb weight dependent on spec.)134113391363Max. possible towing weight braked, kg135013001300Max. towing weight unbraked (approx), kg ^(w) 650650650Max. towball weight, kg757575Max. total weight, kg175017801780Max. roof load, kg757575	Vehicle Tax Band	1	С	А
Emission Level         Euro V         Euro V         Euro V           WEIGHTS	First Year Vehicle Tax	£325	£0	£0
WEIGHTS           Min. kerb weight, kg (actual kerb weight dependent on spec.)         1341         1339         1363           Max. possible towing weight braked, kg         1350         1300         1300           Max. towing weight unbraked (approx.), kg ^(w) 650         650         650           Max. towball weight, kg         75         75         75           Max. total weight, kg         1750         1780         1780           Max. roof load, kg         75         75         75	Subsequent Years' Vehicle Tax	£215	£30	£0
Min. kerb weight, kg (actual kerb weight dependent on spec.)         1341         1339         1363           Max. possible towing weight braked, kg         1350         1300         1300           Max. towing weight unbraked (approx.), kg ^(w) 650         650         650           Max. towball weight, kg         75         75         75           Max. total weight, kg         1750         1780         1780           Max. roof load, kg         75         75         75	Emission Level	Euro V	Euro V	Euro V
weight dependent on spec.)         1341         1339         1363           Max. possible towing weight braked, kg         1350         1300         1300           Max. towing weight unbraked (approx.), kg ^(w) 650         650         650           Max. towball weight, kg         75         75         75           Max. total weight, kg         1750         1780         1780           Max. roof load, kg         75         75         75	WEIGHTS			
Max. towing weight unbraked (approx.), kg ^(w) 650         650           Max. towball weight, kg         75         75         75           Max. total weight, kg         1750         1780         1780           Max. roof load, kg         75         75         75		1341	1339	1363
(approx.), kg ^(w) 650         650         650           Max. toxball weight, kg         75         75         75           Max. total weight, kg         1750         1780         1780           Max. roof load, kg         75         75         75	Max. possible towing weight braked, kg	1350	1300	1300
Max. total weight, kg         1750         1780         1780           Max. roof load, kg         75         75         75	Max. towing weight unbraked	650	650	650
Max. roof load, kg 75 75 75	Max. towball weight, kg	75	75	75
	Max. total weight, kg	1750	1780	1780
	Max. roof load, kg	75	75	75
	Max. payload, kg (dependent on spec.)	409	441	417





LUGGAGE COMPARTMENT	
Volume - rear seats up, litres	251
Volume - rear seats down, litres	539
Volume - rear seats down (to roof), litres	894

#### INSURANCE RATINGS

Insurance ratings may vary depending on model line and specification. For details, please refer to http://www.thatcham.org/abigrouprating

(i) For best performance and lowest fuel consumption 98 RON is recommended, 95 RON can be used for normal driving

(ii) The results do not express or imply any guarantee of the fuel consumption of a particular car

(iii) Official fuel consumption figures are obtained in accordance with Directive 93/116/EC as amended by 1999/100/EC. The figures are obtained under controlled test conditions and as such consumption achieved on the road will not necessarily accord with the official test results. Factors including driving styles and road, car and weather conditions will also have a bearing on actual fuel consumption achieved

(iv) Unbraked towing weight must not exceed 50% of kerb weight up to a maximum of 750 kg

(v) All diesel models are fitted with a particulate filter

Notes: Notes: The weight of the vehicle will influence the level of CO2 emitted and as a result, vehicles with higher levels of specification and factory fit options may emit higher levels of CO2. However, vehicle tax is paid according to the weight and CO2 emissions of the standard vehicle, as published in this price list. A weighbridge must be used to determine specific weights.



## **FINISHING TOUCHES PERFECTING YOUR C30**

With a few finishing touches, a C30 could fit your lifestyle perfectly. That's why we've listed some suggested accessories to help you make your new C30 really yours. You'll find the full range of Volvo Accessories available at volvocars.co.uk/accessories



CHILD SAFETY SEAT £155 (Infant)

Protect your precious cargo no matter what age and size they are with our comprehensive Child Safety Programme.



with this light-weight aluminium carrier.



**VOLVO'S PORTABLE** £575 NAVIGATION SYSTEM

This portable and powerful Garmin nüvi® 3790 navigation system fits perfectly with the design of your Volvo.



Add Front and Rear Skid Plates, Side Scuff Plates, Sill Deco and Double Tail Pipes*.

*Double Tail Pipes only available with certain engines.



£105



Protective Car Cover



All prices include labour (where applicable) and VAT - MY13 prices.

**Child Safety Seat** 

£130

(Booster Cushion/Backrest)

Child Safety Seat

£255

(9 months to 6 years)













Our range of finance, service and insurance options will allow you to budget for your new Volvo around one key factor – your lifestyle.

#### **FLEXIBLE FINANCE**

You might be surprised how easy and flexible financing the purchase of your new car can be. As part of Volvo, Volvo Car Financial Services has developed a series of funding plans that will provide you with maximum choice and flexibility when acquiring a Volvo.

#### SERVICE PROGRAMME

When you have your car serviced at a Volvo dealer, we make a pledge to you. It's called Volvo Service Promise and it guarantees an unbeatable combination of quality, reassurance and expertise. First, your personal service advisor will deal with any of your questions and make sure you can get to where you need to go. Our expert technicians will then give your car a full health check including a free software upgrade. Finally, we'll provide you with 12 months' complimentary Volvo Roadside Assistance and a car wash. For full details please go to www.volvocars.co.uk/servicepromise

#### INSURANCE

Volvo Car Insurance* has been designed with you in mind, from the moment you get behind the wheel of your new car. It offers excellent value and a range of exclusive benefits, including a UK-based 24-hour claims team.

Call now for your insurance quote on 0800 238 239, quoting reference ZZ07.

#### **VOLVO ON CALL**

Subscribe to Volvo On Call and you'll never be completely on your own. It's a GPS-based communication system providing 24-hour access to both emergency and roadside assistance wherever you are. Comes complete with a mobile app that provides a car locator, remote dashboard and lock-your-car functionality. For full details visit www.volvocars.co.uk

#### **ROADSIDE ASSISTANCE**

Every new car comes with 3 years' Volvo Assistance cover. You'll enjoy free breakdown and recovery assistance, anywhere in Europe, 24 hours a day. You can extend cover for 12 months for £99 or it is automatically extended if you have your car serviced at a Volvo dealer. For full details please go to www.volvocars.co.uk/volvoassistance

#### WARRANTY

Every new Volvo comes with comprehensive protection. Our warranty covers the first 3 years or 60,000 miles, whichever comes first. There's a 3 year unlimited mileage warranty on the paintwork, and either 8 or 12 years against rust perforation. If a component fails due to a defect or material fault, your dealer will swiftly rectify the problem, free of charge.

*Volvo Car Insurance is underwritten by Royal & Sun Alliance Insurance plc (no. 93792). Registered in England and Wales at St Mark's Court, Chart Way, Horsham, West Sussex, RH12 1XL. Authorised and regulated by the Financial Services Authority. Calls may be recorded and monitored. All benefits are subject to qualifying status, terms and conditions, cover level and underwriting criteria.

### YOUR C30 TAKE THE WHEEL

#### VISIT WWW.VOLVOCARS.CO.UK

- To build your own C30 online
- To find your nearest Volvo dealer
- To arrange your C30 test drive
- To download a C30 e-brochure
  - To see the latest C30 offers





FSC LOGO

NB Some of the information in this price list may not have been updated due to product changes which may have occurred since it was printed. Some of the equipment described or shown may now be available only at extra cost. Before ordering, please ask your Volvo dealer for the latest information. The manufacturer reserves the right to make changes at any time, without notice, to prices, colour, materials, specifications and models. Volvo Car UK Limited, Globe Park, Marlow, Buckinghamshire SL7 1YO.

MLB 030