

THE PASSAT

PRICE AND SPECIFICATION GUIDE





CONTENTS

PAGE 03	MODEL PRICES
PAGE 08	STANDARD EQUIPMENT
PAGE 14	FACTORY-FITTED OPTIONS
PAGE 24	ACCESSORIES
PAGE 25	VOLKSWAGEN WARRANTY AND SERVICE PLAN
PAGE 28	ENVIRONMENTAL INFORMATION
PAGE 30	VEHICLE EXCISE DUTY (VED) AND ADDITIONAL 'ON THE ROAD' COSTS
PAGE 32	CO ₂ EMISSIONS AND VED BANDS WITH OPTIONAL WHEELS
PAGE 36	ADBLUE®
PAGE 38	VOLKSWAGEN SERVICE

This recommended retail price list supersedes all previous recommended retail price lists and is effective from 20.12.2017. All recommended 'On the road' retail prices, recommended retail prices and specifications are correct at the time of going to press. These prices and specifications may be subject to change without notice.

VOLKSWAGEN SERVICE PLAN

For cars under 1 year old/10,000 miles comprising:

Recommended 12 months/10,000 miles: Oil service including oil filter change

Recommended 24 months/20,000 miles: Inspection service and oil service including oil filter change plus a dust and pollen filter replacement

(if required)

Excludes electric vehicles. Plan is available for vehicles under 10,000 miles that have not had a first service. The Volkswagen Service Plan is subject to terms and conditions. Retail sales only. For pricing and further details, please consult your authorised Volkswagen retailer or visit www.volkswagen.co.uk

Front cover model shown is Passat R-Line with optional 19" 'Verona' alloy wheels and metallic paint.

02 - THE PASSAT

MODEL PRICES

4-DOOR SALOON RANGE.	Engine	Fuel	Transmission	Output, PS	CO ₂ emission, g/km*	Basic Recommended Retail £	VAT£	Additional 'On the road' Costs £†	Manufacturer's Recommended 'On the road' Retail Price £†
S	1.4 ltr TSI	Petrol	6 speed manual	125	123*	17,675.00	3,535.00	815.00	22,025.00
	1.4 ltr TSI	Petrol	7 speed auto DSG	125	114*	19,008.33	3,801.67	815.00	23,625.00
	1.4 ltr TSI	Petrol	6 speed manual	150	115*	18,445.83	3,689.17	815.00	22,950.00
	1.4 ltr TSI	Petrol	7 speed auto DSG	150	117*	19,795.83	3,959.17	815.00	24,570.00
	1.6 ltr TDI	Diesel	6 speed manual	120	105*	19,320.83	3,864.17	795.00	23,980.00
	1.6 ltr TDI	Diesel	7 speed auto DSG	120	104*	20,654.17	4,130.83	795.00	25,580.00
	2.0 ltr TDI SCR	Diesel	6 speed manual	150	109*	20,258.33	4,051.67	795.00	25,105.00
	2.0 ltr TDI SCR	Diesel	7 speed auto DSG	150	113*	21,591.67	4,318.33	815.00	26,725.00
BLUEMOTION	1.6 ltr TDI SCR BM	Diesel	6 speed manual	120	95*	20,054.17	4,010.83	775.00	24,840.00
SE BUSINESS	1.4 ltr TSI	Petrol	6 speed manual	125	123*	19,166.67	3,833.33	815.00	23,815.00
	1.4 ltr TSI	Petrol	7 speed auto DSG	125	114*	20,500.00	4,100.00	815.00	25,415.00
	1.4 ltr TSI	Petrol	6 speed manual	150	115*	19,937.50	3,987.50	815.00	24,740.00
	1.4 ltr TSI	Petrol	7 speed auto DSG	150	117*	21,287.50	4,257.50	815.00	26,360.00
	1.6 ltr TDI	Diesel	6 speed manual	120	105*	20,812.50	4,162.50	795.00	25,770.00
	1.6 ltr TDI	Diesel	7 speed auto DSG	120	104*	22,145.83	4,429.17	795.00	27,370.00
	2.0 Itr TDI SCR	Diesel	6 speed manual	150	109*	21,750.00	4,350.00	795.00	26,895.00
	2.0 ltr TDI SCR	Diesel	7 speed auto DSG	150	113*	23,083.33	4,616.67	815.00	28,515.00

Fuel consumption and CO₂ emissions are standard EU test figures for comparative purposes, and may not reflect 'real world' driving results. For full details, please see Environmental Information on page 28.
 CO₂ emissions shown refer to standard specification only. Adding larger optional alloy wheels can increase CO₂ emissions which may affect VED band and recommended 'On the road' retail price. Please see page 32 for further details.

[†] For full details of 'First year rate' VED (Vehicle Excise Duty), delivery to retailer, number plates and vehicle first registration fee included in the recommended 'On the road' retail price, please see page 30. SCR (Selective Catalytic Reduction) requires AdBlue®, please see page 36 or visit www.volkswagen.co.uk/technology/adblue for more details.

BM refers to BlueMotion.

MODEL PRICES (CONTINUED)

4-DOOR SALOON RANGE.	Engine	Fuel	Transmission	Output, PS	CO ₂ emission, g/km*	Basic Recommended Retail £	VAT£	Additional 'On the road' Costs £†	Manufacturer's Recommended 'On the road' Retail Price £†
GT	1.4 ltr TSI	Petrol	6 speed manual	125	126*	20,629.17	4,125.83	815.00	25,570.00
	1.4 ltr TSI	Petrol	7 speed auto DSG	125	117*	21,962.50	4,392.50	815.00	27,170.00
	1.4 ltr TSI	Petrol	6 speed manual	150	116*	21,416.67	4,283.33	815.00	26,515.00
	1.4 ltr TSI	Petrol	7 speed auto DSG	150	118*	22,750.00	4,550.00	815.00	28,115.00
	1.8 ltr TSI	Petrol	7 speed auto DSG	180	136*	23,579.17	4,715.83	855.00	29,150.00
	2.0 ltr TSI	Petrol	6 speed auto DSG	220	146*	26,016.67	5,203.33	855.00	32,075.00
	1.6 ltr TDI	Diesel	6 speed manual	120	109*	22,275.00	4,455.00	795.00	27,525.00
	1.6 ltr TDI	Diesel	7 speed auto DSG	120	107*	23,608.33	4,721.67	795.00	29,125.00
	2.0 ltr TDI SCR	Diesel	6 speed manual	150	112*	23,212.50	4,642.50	815.00	28,670.00
	2.0 ltr TDI SCR	Diesel	7 speed auto DSG	150	118*	24,545.83	4,909.17	815.00	30,270.00
	2.0 ltr TDI SCR	Diesel	7 speed auto DSG	190	122*	25,670.83	5,134.17	815.00	31,620.00
	2.0 ltr BiTDI SCR 4MOTION	Diesel	7 speed auto DSG	240	150*	29,670.83	5,934.17	855.00	36,460.00
R-LINE	1.4 ltr TSI	Petrol	6 speed manual	125	126*	21,625.00	4,325.00	815.00	26,765.00
	1.4 ltr TSI	Petrol	7 speed auto DSG	125	117*	22,958.33	4,591.67	815.00	28,365.00
	1.4 ltr TSI	Petrol	6 speed manual	150	116*	22,412.50	4,482.50	815.00	27,710.00
	1.4 ltr TSI	Petrol	7 speed auto DSG	150	118*	23,745.83	4,749.17	815.00	29,310.00
	1.8 ltr TSI	Petrol	7 speed auto DSG	180	136*	24,575.00	4,915.00	855.00	30,345.00
	2.0 ltr TSI	Petrol	6 speed auto DSG	220	146*	26,845.83	5,369.17	855.00	33,070.00
	2.0 ltr TDI SCR	Diesel	6 speed manual	150	112*	24,208.33	4,841.67	815.00	29,865.00
	2.0 ltr TDI SCR	Diesel	7 speed auto DSG	150	118*	25,541.67	5,108.33	815.00	31,465.00
	2.0 ltr TDI SCR	Diesel	7 speed auto DSG	190	122*	26,666.67	5,333.33	815.00	32,815.00
	2.0 ltr BiTDI SCR 4MOTION	Diesel	7 speed auto DSG	240	150*	30,500.00	6,100.00	855.00	37,455.00

Fuel consumption and CO, emissions are standard EU test figures for comparative purposes, and may not reflect 'real world' driving results. For full details, please see Environmental Information on page 28.
 CO₂ emissions shown refer to standard specification only. Adding larger optional alloy wheels can increase CO₂ emissions which may affect VED band and recommended 'On the road' retail price. Please see page 32 for further details.

[†] For full details of 'First year rate' VED (Vehicle Excise Duty), delivery to retailer, number plates and vehicle first registration fee included in the recommended 'On the road' retail price, please see page 30. SCR (Selective Catalytic Reduction) requires AdBlue®, please see page 36 or visit www.volkswagen.co.uk/technology/adblue for more details.

PETROL/ELECTRIC HYBRID 4-DOOR SALOON RANGE.	Engine	Fuel	Transmission	Combined output, PS	CO ₂ emission,	Basic Recommended Retail £	VATE	Additional 'On the road' Costs £†	Manufacturer's Recommended 'On the road' Retail £' excl.	Retail £† with PICG ‡ deducted
GTE	1.4 ltr TSI PHEV	Petrol	6 speed auto DSG	218	40*	30,645.83	6,129.17	655.00	37,430.00	34,930.00
GTE ADVANCE	1.4 Itr TSI PHEV	Petrol	6 speed auto DSG	218	40*	33,691.67	6,738.33	655.00	41,085.00	38,585.00

* The 'combined/weighted' fuel consumption/CQ, figures are calculated from two test results: one when the battery is fully charged and another when the battery is discharged. The two results are a weighted average, taking into account mileage range on battery power only, providing a figure in a variety of charge conditions. Battery charged using mains-sourced electricity via plug-in. Extended range achieved by Lalitre TSI petrol engine generating electricity. Fuel consumption and CQ, emissions figures are obtained under standardised test conditions (Directive 93/116/EEC) using a representative model. This allows direct comparison between different models from different manufacturers, but may not represent the actual fuel consumption achieved in 'real world' driving conditions. Emissions are while driving. More information is available at www.dft.gov.uk/vca. For full details, please see Environmental Information on page 28. CQ, emissions shown refer to standard specification only. Adding larger optional alloy wheels can increase CQ, emissions which may affect VED band and recommended 'On the road' retail price. Please see page 32 for further details. † For full details of VED (Vehicle Excise Duty) bands, delivery to retailer, number plates and vehicle first registration fee included in the recommended 'On the road' retail price, please see page 30. ‡ The GTE and GTE Advance are hybrid vehicles (PHEV) which makes them eligible for the Government 'PICG' (Plug-in Car Grant) towards the cost of the car. The 'cost' is the full purchase price you pay for the basic vehicle - including number plates, vehicle Excise Duty and VAT, but does not include delivery charge or first registration fee. The amount of your grant will be automatically deducted from the price of your GTE or GTE Advance when the vehicle Excise Duty and VAT, but does not include delivery charge or first registration fee. The amount of your grant will be automatically deducted from the price of your GTE or GTE Advance when the vehicle Excise Duty authori



MODEL PRICES (STOCK MODELS PRODUCED PRIOR TO 20 DECEMBER 2017)

Please note these models are only available from stock and are not available to factory order. As such, they will not have the standard equipment as specified in this price list effective 20.12.17. Please contact your authorised Volkswagen retailer for full details of the specification for these models.

4-DOOR SALOON RANGE.	Engine	Fuel	Transmission	Output, PS	CO ₂ emission, g/km*	Basic Recommended Retail £	VAT £	Additional 'On the road' Costs £†	Manufacturer's Recommended 'On the road' Retail Price £†
S	2.0 ltr TDI ‡	Diesel	6 speed manual ‡	150‡	109*	19,700.00	3,940.00	795.00	24,435.00
	2.0 ltr TDI ‡	Diesel	6 speed auto DSG‡	150‡	118*	21,033.33	4,206.67	815.00	26,055.00
SE BUSINESS	2.0 ltr TDI [‡] 2.0 ltr TDI [‡]	Diesel Diesel	6 speed manual ‡ 6 speed auto DSG ‡	150‡ 150‡	109* 118*	20,733.33	4,146.67 4,413.33	795.00 815.00	25,675.00 27,295.00
GT	1.8 ltr TSI ‡	Petrol	6 speed manual ‡	180‡	136*	21,716.67	4,343.33	855.00	26,915.00
	2.0 ltr TDI ‡	Diesel	6 speed manual ‡	150‡	112*	22,487.50	4,497.50	815.00	27,800.00
	2.0 ltr TDI ‡	Diesel	6 speed auto DSG‡	150‡	121*	23,820.83	4,764.17	815.00	29,400.00
	2.0 ltr TDI SCR‡	Diesel	6 speed manual ‡	190‡	109*	23,612.50	4,722.50	795.00	29,130.00
	2.0 ltr TDI SCR‡	Diesel	6 speed auto DSG‡	190‡	119*	24,945.83	4,989.17	815.00	30,750.00
R-LINE	1.8 ltr TSI‡	Petrol	6 speed manual ‡	180‡	136*	22,545.83	4,509.17	855.00	27,910.00
	2.0 ltr TDI ‡	Diesel	6 speed manual ‡	150‡	112*	23,316.67	4,663.33	815.00	28,795.00
	2.0 ltr TDI ‡	Diesel	6 speed auto DSG‡	150‡	121*	24,650.00	4,930.00	815.00	30,395.00
	2.0 ltr TDI SCR‡	Diesel	6 speed manual ‡	190‡	109*	24,441.67	4,888.33	795.00	30,125.00
	2.0 ltr TDI SCR‡	Diesel	6 speed auto DSG‡	190‡	119*	25,775.00	5,155.00	815.00	31,745.00

[•] Fuel consumption and CO₂ emissions are standard EU test figures for comparative purposes, and may not reflect 'real world' driving results. For full details, please see Environmental Information on page 28. CO₂ emissions shown refer to standard specification only. Adding larger optional alloy wheels can increase CO₂ emissions which may affect VED band and recommended 'On the road' retail price. Please see page 32 for further details.

[†] For full details of 'First year rate' VED (Vehicle Excise Duty), delivery to retailer, number plates and vehicle first registration fee included in the recommended 'On the road' retail price, please see page 30.

† Please note these models are only available from stock and are not available to factory order.

SCR (Selective Catalytic Reduction) requires AdBlue®, please see page 36 or visit www.volkswagen.co.uk/technology/adblue for more details.



MAIN ITEMS OF STANDARD SPECIFICATION

STANDARD ITEMS OF EQUIPMENT: S

VOLKSWAGEN SERVICE

3-year/60,000 miles warranty (whichever is soonest)

3-year paintwork warranty

12-year body protection warranty

Volkswagen Roadside Assistance

Exclusions and terms apply, please see page 38 for more details

WHEELS AND SUSPENSION

Alloy wheels, four 6½J x 16" 'Aragon' with 215/60 R16 low rolling resistance tyres and anti-theft wheel bolts

Steel space saver spare wheel

FXTFRIOR

Black radiator grille with chrome louvres

Body-coloured bumpers

Body-coloured door handles

Body-coloured door mirrors with integrated indicators

Daytime running lights

Exterior temperature gauge and frost warning function

Galvanised body

Halogen clear headlights, range adjustable via infotainment system

Rear lights incorporating LED technology

Rear number plate lights incorporating LED technology

Windscreen wipers with intermittent operation

INTERIOR

Analogue clock in the dashboard

'Brushed chrome' decorative inserts in dash, centre console and door panels

Chrome-plated instrument and air vent surrounds

Cup holders, front x 2

Front centre armrest with storage compartment and two rear air vents

Glovebox, cooled, illuminated and lockable
Height and reach adjustable steering wheel

Interior lighting: front and rear with interior delay and dimming function

Leather trimmed three-spoke multifunction steering wheel and gear knob

Load lashing points x 4, in luggage compartment

Luggage compartment light

Reading lights, front x 2

Seating

- Upholstery 'Hampshire' cloth
- Driver's and front passenger's seat height adjustment
- Front seats with lumbar adjustment

Split folding rear seat backrests 60:40

Storage compartment in driver's door

Storage compartment in roof console with cover

Storage compartments in front passenger's door for 1.5 litre bottle

Storage compartment in rear doors

INTERIOR (CONTINUED)

Vanity mirrors

White instrument lighting

12V socket in front centre console

IN-CAR ENTERTAINMENT AND COMMUNICATIONS

Aerial for radio integrated into rear windscreen

Composition Media infotainment system

- 8.0" colour touch-screen
- Bluetooth telephone and audio connection for compatible devices¹
- Car information display
- DAB digital radio receiver
- MDI (Multi Device Interface), via USB connection compatible products only
- Music playback from MP3, WMA and AAC files
- SD card reader
- Simultaneous pairing of 2 compatible mobile devices
- Single CD player
- SMS functionality read, compose and send SMS messages using touch-screen display (when stationary, compatible Android smartphones only)
- Title and cover art display
- 'Think Blue. Trainer.'
 Driver tips and journey analysis
- 4 x 20 watt output
- 8 speakers, front and rear

Premium USB cable (choice of either Apple or Android smartphone compatibility)

CAR-NET

Car-Net 'App-Connect' 2

 Combines the functionality of Apple 'CarPlay', Google 'Android Auto' and 'MirrorLink' ™ allowing 'mirroring' of smartphone display on the infotainment touch-screen via USB connection

SAFETY AND SECURITY

ABS (Anti-lock Braking System) – includes BAS (Brake Assist System) and EBD (Electronic Brake-pressure Distribution)

Airbags

- Curtain airbag system, for front and rear passengers, including front side impact airbag
- Driver's and front passenger's airbags with front passenger's airbag deactivation switch
- Driver's knee airbag
- Rear seat side impact airbags, outer

Alarm with interior protection, with deactivation via infotainment system

Automatic Post-Collision Braking System

Disc brakes, front and rear

Driver's and front passenger's safetyoptimised head restraints, longitudinal and height adjustable

Electronic engine immobiliser

ESC (Electronic Stability Control) – includes EDL (Electronic Differential Lock) and ASR (Traction Control), EDTC (Engine Drag Torque Control) and trailer stabilisation function

First aid kit

STANDARD ITEMS OF EQUIPMENT: S (CONTINUED)

STANDARD ITEMS OF EQUIPMENT: BLUEMOTION (OVER S)

SAFETY AND SECURITY (CONTINUED)

Height-adjustable front three-point seat belts with tensioners

High level 3rd brake light

Isofix child seat preparation, outer rear seats

Misfuel prevention device

Press and drive (Keyless start)

Remote central locking with 2 remote keys

Rigid safety cell with front and rear crumple zones

Tyre pressure loss indicator

Warning buzzer and light for front seat belts if unfastened

Warning light for rear seat belts if unfastened
Warning lights for open boot lid and doors

Warning reflector in all doors

3 rear head restraints, height adjustable

3 rear three-point seat belts



COMFORT AND CONVENIENCE

Air conditioning, manual

Electric windows, front and rear

Electrically heated and adjustable

Heated rear window

One-touch indicator turn signal

DRIVER'S ASSISTANCE

Battery regeneration (recuperation - energy recovery during braking)

Driver Alert system

Electronic parking brake – with auto hold function

Hill hold function

Multifunction computer, includes visual gear change recommendation for improved fuel consumption

Power-assisted steering, speed-sensitive

Remote boot unlocking

Speedo and rev counter, electronic odometer, trip, service interval display and fuel gauge

Start/Stop function

Warning light for low washer fluid

WHEELS AND SUSPENSION

Alloy wheels, four 7J x 17" 'Soho' with 215/55 R17 tyres and anti-theft wheel bolts

Sports suspension, lowered by approx. 15mm

EXTERIOR

'BlueMotion' styling pack - uniquely shaped front and rear bumpers

Chrome trimmed front air intake and radiator grille with blue strip

Unique 'BlueMotion' badging





- 1 Devices must be Bluetooth HFP (Hands Free Profile) compatible, please contact your authorised Volkswagen retailer for specific phone compatibility.
- 2 Only operable in conjunction with compatible smartphones including iPhone 5 and above. Display and operation of certified apps including audio and voice control (if supported by the app). Usage of certified apps only while driving. Please see www.volkswagen.co.uk to check smartphone compatibility.

The specifications listed are for information purposes only as our products are continually updated and changes may be made to the specifications at any time. If you require any specific feature, please consult your authorised Volkswagen retailer who is regularly updated with any change in specification. Specifications are subject to change without notice.

Model shown features optional metallic paint.

ADDITIONAL ITEMS OF STANDARD EQUIPMENT: SE BUSINESS (OVER S)

WHEELS AND SUSPENSION

Alloy wheels, four 7J x 17" 'London' with $215/55\ R17\ self-sealing\ tyres\ and\ anti-theft\ wheel bolts$

EXTERIOR

Chrome-plated side window surrounds

Front fog lights with static cornering function and chrome trimmed surround

'Gloss Black' B-pillar trim

LED headlights range adjustable with reflector technology. Including 12 separate LED daytime running lights which also perform the indicator function

Rear tinted glass from B-pillar backwards, approx. 65% tinted

INTERIOR

'Diamond Silver' decorative inserts in dash, centre console and door panels

Carpet mats, front and rear

Cup holders with covers, front x 2

LED entrance/warning lights in front doors

Load-through provision

Reading lights, front and rear x 2 incorporating LED technology

Rear seat centre armrest with storage compartment

INTERIOR (CONTINUED)

Seating

- Upholstery 'Kensington' cloth
- ergoComfort seat with seat cushion tilt adjustment, thigh support and electric backrest adjustment on the driver's side
- Heated front seats

Vanity mirrors, illuminated

12V socket in luggage compartment

IN-CAR ENTERTAINMENT AND COMMUNICATIONS

Discover Navigation infotainment system (in addition to Composition Media infotainment system)

- 8.0" colour touch-screen
- Branded points of interest
- Dynamic navigation based on TMC+
- Preloaded European navigation data
- Speed Limit Display 1
- Three route options (Fast, Short, Eco)
- Volkswagen Media Control² allows remote control of the infotainment system via smartphone or tablet
- 2D/3D map view

CAR-NET

Car-Net 'Guide and Inform' 3 – 3-year subscription

 Providing online access to a range of useful information such as traffic, fuel pricing, weather and news feeds

SAFETY AND SECURITY

Automatic leaving home and manual coming home lighting functions

Front head restraints with longitudinal and height adjustment

PreCrash preventive occupant protection

COMFORT AND CONVENIENCE

Automatic dimming interior rear-view mirror

Climate control – 3Zone electronic air conditioning with automatic air recirculation

Heated windscreen washer jets

Rain sensor

Remote electrically heated, adjustable and foldable door mirrors, including automatic dimming function on driver's side, door mirror puddle lights and reverse activated kerb-view adjustment on passenger's side

DRIVER'S ASSISTANCE

Adaptive Cruise Control (ACC), including Front Assist, radar sensor controlled distance monitoring system, City emergency braking system, cruise control and speed limiter

Driver profile selection, personalisation for

- Wing mirrors
- Map and route settings
- Radio stations
- Air conditioning
- Central locking and windows
- Interior lighting

Dusk sensor, automatic driving lights

Multifunction colour display (not GT, R-Line and GTE Advance models)

Parking sensors, front and rear – ultrasonic, audible with audio volume reduction when activated and optical parking display via vehicle's infotainment system



- 1 Speed Limit Display only reflects national speed limits and does not show temporary speed limit restrictions, or where permanent changes to speed limits are made in-between map updates.
- 2 Only operable in conjunction with compatible tablets and smartphones including iPhone 5 and above. Please see www.volkswagen.co.uk to check compatibility.
- 3 Car-Net 'Guide and Inform' services are accessed via a compatible mobile device. Please see www.volkswagen.co.uk for more information. The use of 'Guide and Inform' services entails exchanging large volumes of data. As such, we strongly recommend that you sign-up for a flat rate data plan with your mobile network provider. After the initial 3-year Car-Net contract, an annual subscription is chargeable for the continuation of 'Guide and Inform' services.

ADDITIONAL ITEMS OF STANDARD EQUIPMENT: GT (OVER SE BUSINESS)

WHEELS AND SUSPENSION

Alloy wheels, four 8J x 18" 'Oxford Anthracite' with 235/45 R18 self-sealing tyres and anti-theft wheel bolts

Full size alloy spare wheel (not GTE and GTE Advance models)

EXTERIOR

Decorative trim, front side and rear sills in chrome

Rear lights incorporating LED technology with dynamic lighting effect (not R-Line)

INTERIOR

Brushed aluminium decorative inserts in dash and door panels

'Piano Black' decorative inserts in centre console

Seating

 Upholstery – Alcantara seat centre section and 'Vienna' leather¹ side bolsters

Steering wheel including paddle shift (auto DSG only)

COMFORT AND CONVENIENCE

Ambient lighting and lights in front door
Panoramic sunroof (not GTE model)

DRIVER'S ASSISTANCE

Active Info Display 2 (not GTE)



ADDITIONAL ITEMS OF STANDARD EQUIPMENT: GT 2.0 TSI 220 PS AND GT 2.0 BITDI 240 PS 4MOTION (OVER GT)

WHEELS AND SUSPENSION

Dynamic Chassis Control (DCC), variable suspension settings – choice of three settings: Sport, Comfort and Normal

SAFETY AND SECURITY

XDS electronic differential lock for improved traction and handling



EXTERIOR

LED premium headlights with projection technology. Including dual 'U-shaped' LED daytime running lights. 12 separate LED lights which perform the indicator function. With dynamic curve lighting and headlight washers

Trapezoid exhaust tailpipes, left and right



The specifications listed are for information purposes only as our products are continually updated and changes may be made to the specifications at any time. If you require any specific feature, please consult your authorised Volkswagen retailer who is regularly updated with any change in specification. Specifications are subject to change without notice.

Model shown features optional metallic paint.

¹ Some parts of leather interior will contain artificial leather.

² Please note: When the navigation map is displayed in the Active Info Display in conjunction with the Discover Navigation infotal ment system, the navigation map cannot be displayed on the Discover Navigation's 8.0" touch-screen.

ADDITIONAL ITEMS OF STANDARD EQUIPMENT: R-LINE (OVER GT)

WHEELS AND SUSPENSION

Alloy wheels, four 8J x 18" 'Monterrey' with $235/45\ R18\ self$ -sealing tyres and anti-theft wheel bolts

Steel space saver spare wheel

EXTERIOR

LED premium headlights with projection technology. Including dual 'U-shaped' LED daytime running lights. 12 separate LED lights which perform the indicator function. With dynamic curve lighting and headlight washers

'R-Line' styling pack – 'R-Line' design front and rear bumpers, radiator grille and side skirts

Trapezoid exhaust tailpipes, left and right

INTERIOR

Black rooflining

Leather trimmed three-spoke multifunction steering wheel with aluminium inserts and 'R-Line' logo

Seating

- Upholstery 'Race' seat centre section and 'Vienna' leather¹ side bolsters
- Front seats with embroidered 'R-Line' logo on backrest

Stainless steel pedals – clutch, brake and accelerator

Unique 'R-Line' carpet mats, front and rear Unique 'R-Line' decorative inserts for dash and door panels

Unique 'R-Line' door sill protectors



ADDITIONAL ITEMS OF STANDARD EQUIPMENT: R-LINE 2.0 TSI 220 PS AND R-LINE 2.0 BITDI 240 PS 4MOTION (OVER R-LINE)

WHEELS AND SUSPENSION

Dynamic Chassis Control (DCC), variable suspension settings – choice of three settings: Sport, Comfort and Normal

SAFETY AND SECURITY

XDS electronic differential lock for improved traction and handling



1 Some parts of leather interior will contain artificial leather.

The specifications listed are for information purposes only as our products are continually updated and changes may be made to the specifications at any time. If you require any specific feature, please consult your authorised Volkswagen retailer who is regularly updated with any change in specification. Specifications are subject to change without notice.

Model shown features optional metallic paint.

12 - THE PASSAT EFFECTIVE FROM 20 DECEMBER 2017.

ADDITIONAL ITEMS OF STANDARD EQUIPMENT: GTE (OVER GT)

ADDITIONAL ITEMS OF STANDARD EQUIPMENT: GTE ADVANCE (OVER GTE)

CAR-NET

Car-Net 'Security & Service'

- Provides continuous interaction between the driver, vehicle and Volkswagen, via integrated SIM-card connectivity
- Driver and vehicle integration with Volkswagen call centre or server for: 'eCall' - Emergency call service for SOS calls to emergency response incl. Automatic accident notification, Car breakdown, Vehicle health report and Service schedule - 10-year subscription
- Driver and vehicle integration via Car-Net Portal or Car-Net app for: Driving data, Doors and lights, Area alert, Speed alert, Horn and hazard lights, Parking position and Online antitheft alarm – 3-year subscription
- Car-Net e-remote mobile services via Car-Net Portal or Car-Net app for: Remote battery charging management, Departure times and Remote pre-trip interior climatisation - 3-year subscription

WHEELS AND SUSPENSION

Tyre mobility kit (in lieu of steel space saver spare wheel)

ELECTRIC

Two charging cables – 16amp AC cable for wallbox/chargepoints (mode 3) and 10amp mains charge cable (mode 2)

Socket AC type 2

EXTERIOR

'Blue' brake calliners

Charging point inlet on radiator grille

Trapezoid exhaust tailpipes, left and right

Unique 'C' signature GTE front LED daytime running lights in bumper (in lieu of front fog lights)

Unique 'GTE' badging

Unique 'GTE' radiator grille with blue strip

INTERIOR

'Aluminium Wave' decorative inserts in dash and door panels

Blue ambient lighting

Leather trimmed gear knob gaiter with blue contrast stitching

Unique 'GTE' instrument cluster

DRIVER'S ASSISTANCE

Driver profile selection

- e-mode
- Hybrid mode
- Battery charge mode
- Battery hold mode
- _______

'GTE' mode

WHEELS AND SUSPENSION

Alloy wheels, four 8J x 18" 'Monterrey' with 235/45 R18 self-sealing tyres and anti-theft wheel holts

EXTERIOR

LED premium headlights with projection technology. Including dual 'U-shaped' LED daytime running lights. 12 separate LED lights which perform the indicator function. With dynamic curve lighting and headlight washers

IN-CAR ENTERTAINMENT AND COMMUNICATIONS

Discover Navigation Pro infotainment system (in addition to Discover Navigation infotainment system)

- 9.2" colour touch-screen
- Voice activated control system for telephone and navigation functions
- 3D map view
- 64 GB SSD hard drive

COMFORT AND CONVENIENCE

Panoramic sunroof

CAR-NET

Car-Net 'Guide and Inform Plus' 1 – 3-year subscription

 Providing online access to a range of useful information such as traffic, fuel pricing, weather and news feeds

DRIVER'S ASSISTANCE

Active Info Display

 12.3" high resolution TFT dash display screen with customisable menus and information (in lieu of multifunction colour display)

Area view

 Front, rear and side cameras to provide 360° exterior view of vehicle displayed via vehicle's infotainment system

INTERIOR

Seating

- Upholstery - 'Nappa' leather 2

G

To find out more about the benefits of owning an ultra low emission vehicle, including the Government's grants for vehicles and chargepoints, visit www.GoUltraLow.com

- 1 Car-Net 'Guide and Inform Plus' services are accessed via a compatible mobile device. Please see www.volkswagen.co.uk for more information. The use of 'Guide and Inform Plus' services entails exchanging large volumes of data. As such, we strongly recommend that you sign-up for a flat rate data plan with your mobile network provider. After the initial 3-year Car-Net contract, an annual subscription is chargeable for the continuation of 'Guide and Inform Plus' services.
- 2 Some parts of leather interior will contain artificial leather.

FACTORY-FITTED OPTIONS

At Volkswagen, we work towards making sure that our cars are as close to how you want them as possible, and we understand that every detail needs to be right for you and your needs.

Introducing our exceptional range of factory-fitted options which allow you to express your individuality, help with the practical things in life, and add a touch of luxury at the same time. Whether you're looking for things to help you relax and help take the stress out of driving, feel protected, or simply look fantastic, just take your pick.

From keyless entry to adaptive cruise control, from a swivelling towbar to concert hall acoustics, you'll find everything you need on the following pages to make your Passat your Passat, and perfect in every detail.

Factory-fitted option prices are the manufacturer's Recommended Retail Prices (RRP), inclusive of 20% VAT, and are charged in addition to recommended 'On the road' retail price paid for the vehicle. Models shown feature optional metallic paint.

GTE Advance Total RRP £ Including VAT BlueMotion SE Business WHEELS AND SUSPENSION STE ЭT 16" 'Sepang' Four 6½J x 16" 'Sepang' with 215/60 R16 tyres and anti-theft wheel bolts No cost option 17" 'Istanbul' Four 7J x 17" 'Istanbul' with 215/55 R17 tyres and anti-theft wheel bolts C 125 00 150.00 17" 'Nivelles Anthracite' Four 7J x 17" 'Nivelles Anthracite' with 215/55 R17 tyres and anti-theft wheel bolts 87.50 105.00 17" 'Soho' Four 7J x 17" 'Soho' with 215/55 R17 tyres and anti-theft wheel bolts 87.50 105.00 18" 'Oxford Anthracite' Four 8J x 18" 'Oxford Anthracite' with 235/45 R18 self-sealing tyres and anti-theft wheel bolts 520.83 625.00 0 18" 'Monterrey' Four 8J x 18" 'Monterrey' with 235/45 R18 self-sealing tyres and anti-theft wheel bolts 0 87.50 105.00 18" 'Marseille Anthracite' Four 8J x 18" 'Marseille Anthracite' with 235/45 R18 tyres and anti-theft wheel bolts 579.17 695.00 Four 8J x 18" 'Marseille Anthracite' with 235/45 R18 tyres and anti-theft wheel bolts 0 0 87.50 105.00 0 458.33 19" 'Verona' Four 8.1 x 19" 'Verona' with 235/40 R19 tyres and anti-theft wheel bolts 550.00 Four 8J x 19" 'Verona' with 235/40 R19 tyres and anti-theft wheel bolts

Variable suspension settings. Choice of three settings: Sport, Comfort and Normal.

Progressive steering. Only available in conjunction with Dynamic Chassis Control (DCC)

Lowered by approx. 15mm. Not in conjunction with Dynamic Chassis Control (DCC)

Progressive steering, XDS electronic differential lock and sports suspension (lowered by approx. 15mm). Not in conjunction with Dynamic Chassis Control (DCC) or sports suspension

including full size alloy spare wheel

16" full size alloy spare wheel including tyre

17" full size alloy spare wheel including tyre

18" full size alloy spare wheel including tyre

Not in conjunction with sports suspension

Full size alloy spare wheel

Dynamic Chassis Control (DCC)

Sports pack

Sports suspension

Choosing larger alloy wheels than standard, as an option, may result in increased fuel consumption as well as higher CO₂ emissions and subsequently increased Vehicle Excise Duty (VED) band, and BIK rates paid by company car drivers may increase. This is due to the fact that larger wheels have both more aerodynamic drag and more mechanical drag, resulting in increased rolling resistance and increased wind resistance. As a result, the VED band that the vehicle falls into may increase from its original VED band when fitted with standard size wheels. In some instances, the recommended 'On the road' retail price paid for the vehicle may increase as a result of the increased VED rate. Please see page 32 for full details.

O

O

C

 O^1

 O^2

C

 O^2

O

0

583.33

137.50

175.00

225.00

612 50

479 17

229 17

208 33

700 00

165.00

210 00

270.00

735.00

575.00

275.00

250.00

¹ Standard with 2.0 litre TSI 220 PS and 2.0 litre BiTDI SCR 240 PS engines. 2 Not available with 2.0 litre TSI 220 PS and 2.0 litre BiTDI SCR 240 PS engines.

Standard equipment O Optional equipment - Not available. Factory-fitted options are subject to availability and extended delivery.

PAINT		S	BlueMotion	SE Business	GT	R-Line	GTE	GTE Advanc	Basic RRP £ Excluding VAT	Total RRP £ Including VAT
Non-Metallic	Urano Grey	0	0	0	0	0	0	0	No cost	option
	Pure White	0	0	0	0	0	0	0	262.50	315.00
Metallic and Pearl Effect	Harvard Blue, Manganese Grey, Reflex Silver, Atlantic Blue, Pyrite Silver, Dark Oak Brown, Deep Black	0	0	0	0	-	-	-	504.17	605.00
	Harvard Blue, Manganese Grey, Reflex Silver, Atlantic Blue, Pyrite Silver, Deep Black	-	_	-	-	0	0	0	504.17	605.00
Metallic Signature	Crimson Red	0	0	0	0	0	-	-	562.50	675.00
Premium Signature	Oryx White	0	0	0	0	0	0	0	866.67	1,040.00

Please refer to Paint and Combinations pages in the current brochure, or visit volkswagen.co.uk for full availability of paint colours.

EXTERIOR

Front fog lights	With static cornering function	0	0	•	•	•	-	-	216.67	260.00
Headlight washers		0	0	0	O ¹	•	-	•	241.67	290.00
LED headlights	All-LED headlights with reflector technology. Including 12 separate LED daytime running lights which also perform the indicator function. Front fog lights with static cornering function	0	0	•	•	-	•	-	833.33	1,000.00
LED premium headlights	All-LED headlights with projection technology. Including dual 'U-shaped' LED daytime running lights. 12 separate LED lights which perform the indicator function. With dynamic curve lighting and headlight washers. Front fog lights with static cornering function	0	0			-	_	-	1,262.50	1,515.00
	All-LED headlights with projection technology. Including dual 'U-shaped' LED daytime running lights. 12 separate LED lights which perform the indicator function. With dynamic curve lighting and headlight washers			0	O¹	•	0	•	429.17	515.00
Rear tinted glass	Rear tinted glass from B-pillar backwards, approx. 65% tinted. Not in conjunction with Sound insulating glass	0	0	•	•	•		•	191.67	230.00
Sound insulating glass	Laminated safety glass – front, side and rear windows. Not in conjunction with rear tinted glass	-	-	0	0	0	0	0	275.00	330.00
Towbar – swivelling	Swivelling towbar with electric release. 13-pin connection and 12 electrified poles for vehicle lighting plus additional power supply for caravan auxiliary battery charger, internal trailer lighting and fridge	0	0	0	0	0	0	0	766.67	920.00

 $^{1\,}$ Standard with 2.0 litre TSI 220 PS and 2.0 litre BiTDI SCR 240 PS engines.

			otion	Business				vance	RP £	RP £
INTERIOR		S	BlueMotion	SE Busi	GT	R-Line	GTE	GTE Advance	Basic RRP ! Excluding VAT	Total RRP £ Including
Black rooflining	Only in conjunction with standard Titan Black cloth or optional Titan Black 'Vienna' leather	-	-	-	-	•	0	0	204.17	245.00
Carpet mats	Front and rear	0	0	•		•		•	75.00	90.00
Interior wood trim	'Brilliant Pine' wood inserts in dash and door panels with 'Piano Black' inserts in centre console	-	-	0	-	-	-	-	287.50	345.00
	'Olive Ash Satin' wood inserts in dash and door panels with 'Piano Black' inserts in centre console	-	-	-	0	-	0	0	75.00	90.00
Luggage net		0	0	0	0	0	0	0	58.33	70.00
Steering wheel – heated,	Heated multifunction steering wheel	-	-	0	0	-	-	-	116.67	140.00
multifunction, leather trimmed	Including paddle shift for DSG gearbox. Only in conjunction with DSG gearbox	-	-	0	-	-	-	-	179.17	215.00
	Including paddle shift for DSG gearbox. Only in conjunction with DSG gearbox	-	-	-	0	-	-	-	116.67	140.00
ergoComfort front seats with 14-way electric adjustment with driver's seat massage	Front seats with electric adjustment for the seat backrest angle, seat height, seat length, seat cushion angle and lumbar adjustment. Driver's seat with seat cushion depth adjustment and massage, memory and comfort entry									
and memory function		-	<u> </u>	0	0	0	0	0	804.17	965.00
Upholstery – 'Vienna' leather ¹		-	<u> </u>	0	<u> </u>	-	<u> </u>	-	1,333.33	1,600.00
	Including heated outer rear seats	-		0	<u> </u>	-		-	1,475.00	1,770.00
Upholstery – 'Nappa' leather ¹		-	<u> </u>	-	0	-	0	•	600.00	720.00
	Including heated outer rear seats	-	-	-	0	-		-	741.67	890.00
		-	<u> </u>	-	<u> </u>	0	<u> </u>	-	1,208.33	1,450.00
	Including heated outer rear seats	-	-	-	-	0	-	-	1,350.00	1,620.00
Upholstery – 'Vienna' leather Luxury Pack ¹	Including ambient lighting in door trim inserts and laminated sound insulating glass	-	_	O ²	_	-	Ŀ	-	1,333.33	1,600.00
	Including heated outer rear seats, ambient lighting in door trim inserts and laminated sound insulating glass	-	_	O ²	_	-	-	-	1,475.00	1,770.00
Upholstery – 'Nappa' leather	Laminated sound insulating glass in lieu of rear tinted glass	-	l -	-	0	-	I -	-	600.00	720.00
Luxury Pack ¹	Including heated outer rear seats. Laminated sound insulating glass in lieu of rear tinted glass	-	-	-	0	-	-	-	741.67	890.00
Upholstery – 'Nappa' leather ¹ featuring climate front seats with 12-way electric adjustment	Heated and air conditioned front seats with electric adjustment for the seat backrest angle, seat height, seat length, seat cushion angle and lumbar adjustment. Driver's seat with massage, memory and comfort entry/exit functions. Only available in Black 'Nappa' leather	-	_	_	o	-		_	1,550.00	1,860.00
with driver's seat massage and memory function	Heated and air conditioned front seats with electric adjustment for the seat backrest angle, seat height, seat length, seat cushion angle and lumbar adjustment. Driver's seat with massage, memory and comfort entry/exit functions. Including heated outer rear seats. Only available in Black 'Nappa' leather	-		-	0	_		_	1,691.67	2,030.00

 $^{1 \ \, \}text{Some parts of leather interior will contain artificial leather.} \ \, 2 \ \, \text{Sound insulating glass in lieu of rear tinted glass.}$

[•] Standard equipment O Optional equipment - Not available. Factory-fitted options are subject to availability and extended delivery.

	TERTAINMENT		BlueMotion	Business		ine		GTE Advance	Basic RRP £ Excluding VAT	Total RRP £ Including VAT
AND COMM	IUNICATIONS	S	Blue	SEE	GT	R-Line	GTE	GTE	Bas Exc	Tota Incl
Advanced telephone connection	Storage compartment in front centre armrest with integrated USB socket for telephone charging. Connection to the vehicle's external aerial for improved reception	0	o	0	0	0	0	0	312.50	375.00
Discover Navigation touch-screen navigation/infotainment system with Car-Net 'Guide and Inform' ^{1, 2}	8.0" colour touch-screen control system for navigation, CD and radio functions and Volkswagen Media Control, allowing remote control of the infotainment system via a smartphone or tablet. Preloaded European navigation data, 2D/3D map view, three calculated routes (Fast, Short, Eco), dynamic navigation based on TMC+, branded points of interest and Speed Limit Display ³ . 3-years Car-Net 'Guide and Inform' access providing online access to a range of useful information such as traffic, fuel pricing, weather and news feeds. Includes online navigation software updates, enabling you to download the latest map data. Please contact your authorised Volkswagen retailer for full details	0	o	•		•		-	595.83	715.00
Discover Navigation Pro touch-screen navigation/DVD infotainment system with integrated voice activation, 'Gesture Control' and Car-Net 'Guide and Inform Plus' ²	Voice activated control system – responds to spoken voice commands for navigation and telephone functions. 9.2" colour touch-screen control system for navigation, DVD, CD and radio functions and Volkswagen Media Control, allowing remote control of the infotainment system via a smartphone or tablet. 64 GB SSD hard drive. Preloaded European navigation data, 3D map view, three calculated routes (Fast, Short, Eco), dynamic navigation based on TMC+, branded points of interest, Speed Limit Display³, photo display from JPEG and PNG files and SD card reader x 2. 3-years Car-Net 'Guide and Inform Plus' access providing online access to a range of useful information such as traffic, fuel pricing, weather and news feeds. Includes online navigation software updates, enabling you to download the latest map data. Please contact your authorised Volkswagen retailer for full details			0	0	0	0	•	750.00	900.00
'Dynaudio Confidence' soundpack	Including 16 channel digital amplifier, 700 watt output and 10 speakers plus subwoofer and full size alloy spare wheel	-	-	0	-	-	-	-	1,016.67	1,220.00
	Including 16 channel digital amplifier, 700 watt output and 10 speakers plus subwoofer, and full size alloy spare wheel	_	-	_	-	0	-	-	1,066.67	1,280.00
	Including 16 channel digital amplifier, 700 watt output and 10 speakers plus subwoofer	-	-	-	0	-	-	-	841.67	1,010.00
	Including 10 channel digital amplifier, 700 watt output and 10 speakers	-	-	-	<u> </u>	-	0	0	766.67	920.00
Voice activation 1	Spoken voice commands for telephone and navigation (when fitted) functions	0	0	0	0	0	0	•	154.17	185.00

¹ Not in conjunction with Discover Navigation Pro navigation/infotainment system. 2 Car-Net 'Guide and Inform' services are accessed via a compatible mobile device. Please see www.volkswagen.co.uk for more information. The use of 'Guide and Inform' services entails exchanging large volumes of data. As such, we strongly recommend that you sign-up for a flat rate data plan with your mobile network provider. After the initial 3-year Car-Net contract, an annual subscription is chargeable for the continuation of Car-Net 'Guide and Inform' services. 3 Speed Limit Display only reflects national speed limits and does not show temporary speed limit restrictions, or where permanent changes to speed limits are made in-between map updates.

COMFORT A	AND CONVENIENCE	S	BlueMotion	SE Business	GT	R-Line	GTE	GTE Advance	Basic RRP £ Excluding VAT	Total RRP £ Including VAT
Ambient lighting	Two lights in front footwell, light strips below trim in front doors and LED reading lights	-	-	0	•	•	•	•	162.50	195.00
Ambient lighting Plus	Three LED interior lighting colour options with LED lighting for dashboard	-	-	0	-	-	-	-	366.67	440.00
	Three LED interior lighting colour options with LED lighting for dashboard	-	-	-	0	0	0	0	204.17	245.00
Convenience pack	Automatic dimming interior rear-view mirror, coming/leaving home lighting function, illuminated vanity mirrors and rain sensor	0	o	•	•	•	•	•	283.33	340.00
Electric boot lid		-	-	0	0	0	0	0	204.17	245.00
Electric rear sunblind	Electrically operated roll-up rear windscreen sunblind	0	-	0	0	0	0	0	187.50	225.00
	Electrically operated roll-up rear windscreen sunblind and manual sunblinds on rear passenger windows	0	_	0	0	0	0	0	270.83	325.00
Heated front windscreen ¹		O ²	O ²	0	0	0	-	-	129.17	155.00
Heated front climate windscreen	Wireless electrically conductive layer in glass laminate. Accelerates defrosting and prevents fogging. Must be ordered in conjunction with advanced telephone connection	O ²	O ²	0	0	0	-	-	295.83	355.00
Keyless entry	Including Start/Stop button on centre console	-	-	0	0	0	0	0	341.67	410.00
	Including Start/Stop button on centre console and hands free boot opening	-	-	0	0	-	0	0	441.67	530.00
Mirror pack	Remote electrically foldable door mirrors, door mirror puddle lights and reverse activated kerb-view adjustment on passenger's door mirror	O ²	O ²	•	•	•	•	•	116.67	140.00
Panoramic sunroof	Electric, glass sliding/tilting including integrated roller blind	O ²	O ²	0		•	0	•	800.00	960.00
Rubber boot mat		0	0	0	0	0	0	0	37.50	45.00
Smoking pack	Front ashtray with lighter and removable rear ashtray	0	0	0	0	0	0	0	29.17	35.00
Winter pack	Heated front seats and heated windscreen washer jets. Not in conjunction with 'Vienna' leather upholstery	0	0	•	•	•	•	•	245.83	295.00
	Heated outer rear seats	-	-	0	0	0	-	-	141.67	170.00
230V socket in centre console, rear ³	Requires a European converter plug, not supplied	-	-	0	0	0	0	0	79.17	95.00

¹ Not available in conjunction with Driver's Assistance Pack, Driver's Assistance Pack Plus or Dynamic Light Assist. 2 Must be ordered in conjunction with Convenience pack on S and BlueMotion models. 3 For further details on compatible appliances, please consult your authorised Volkswagen retailer.

[•] Standard equipment O Optional equipment - Not available. Factory-fitted options are subject to availability and extended delivery.

DRIVER'S	ASSISTANCE	S	BlueMotion	SE Business	GT	R-Line	GTE	GTE Advance	Basic RRP £ Excluding VAT	Total RRP £ Including VAT
Active Info Display	12.3" high resolution TFT dash display screen with customisable menus and information. Not in conjunction with multifunction colour display. Please note: When the navigation map is displayed in the Active Info Display in conjunction with the Discover Navigation infotainment system, the navigation map cannot be displayed on the Discover Navigation's 8.0" touch-screen	-	L	0		•	0	•	500.00	600.00
Adaptive Cruise Control (ACC)	Including cruise control, Front Assist, radar sensor controlled distance monitoring system and City emergency braking system	0	0	•	•	•	•	•	504.17	605.00
Area view	Front, rear and side cameras to provide 360° exterior view of vehicle displayed via vehicle's infotainment system. Not in conjunction with rear-view camera	-	Ŀ	0	0	0	0	•	658.33	790.00
Cruise control	With speed limiter	0	0	-	-	-	-	-	220.83	265.00
Driver's Assistance Pack ¹	High Beam Assist: Automatic sensing for switching between dipped and main beam. Not in conjunction with LED premium headlights									
	Lane Assist: Camera controlled warning system should your vehicle drift out of its lane									
	Predictive Pedestrian Protection: Camera and radar sensor controlled warning system to detect pedestrians on the edge of, or in the road									
	Side scan: Radar sensor controlled warning system for changing lane and blind spots with visual warning via light in door mirror housing									
	Includes Traffic Sign Recognition when ordered in conjunction with Discover Navigation and Discover Navigation Pro navigation/infotainment systems	-	١.	0	O ²	_	0	_	945.83	1,135.00
Driver's Assistance Pack Plus ^{1, 3, 4}	Dynamic Light Assist: Automatic sensors detect other road users and cover part of the headlights appropriately. If dazzling other road users cannot be prevented, the light distribution is automatically set to dipped beam headlights									
	Emergency Assist: Driver intervention should sensors detect the driver is incapable of driving. Automatic hazard light activation while bringing the vehicle to a controlled stop within its lane									
	Lane Assist: Camera controlled warning system should your vehicle drift out of its lane									
	Predictive Pedestrian Protection: Camera and radar sensor controlled warning system to detect pedestrians on the edge of, or in the road									
	Side scan: Radar sensor controlled warning system for changing lane and blind spots with visual warning via light in door mirror housing									
	Traffic Jam Assist: Camera and radar sensor controlled warning system to accelerate, brake and steer should the vehicle drift out of its lane, providing the driver's hands are on the wheel									
	Includes Traffic Sign Recognition when ordered in conjunction with Discover Navigation and Discover Navigation Pro navigation/infotainment systems	-		0	0	0	0	0	1,045.83	1,255.00

¹ Not available in conjunction with heated front windscreen. 2 Not available with 2.0 litre TSI 220 PS and 2.0 litre BiTDI SCR 240 PS engines. 3 Only in conjunction with DSG gearbox.

⁴ Must be ordered in conjunction with LED premium headlights. 5 Must be ordered in conjunction with Parking sensors, front and rear. 6 Must be ordered in conjunction with towbar - swivelling.

⁷ Must be ordered in conjunction with Area view or Rear-view camera. 8 Not available in conjunction with High Beam Assist or Driver's Assistance Pack. 9 Standard with 2.0 litre TSI 220 PS and 2.0 litre BITDI SCR 240 PS engines.

[•] Standard equipment O Optional equipment - Not available. Factory-fitted options are subject to availability and extended delivery.

DRIVER'S A	ASSISTANCE (CONTINUED)	S	BlueMotion	SE Business	GT	R-Line	GTE	GTE Advance	Basic RRP £ Excluding VAT	Total RRP £ Including VAT
Dynamic Light Assist 4	Automatic sensors detect other road users and cover part of the headlights appropriately. If dazzling other road users cannot be prevented, the light distribution is automatically set to dipped beam headlights. Not in conjunction with High Beam Assist, Driver's Assistance Pack Plus or heated front windscreen	-	_	0	0	0	0	0	300.00	360.00
Head-up Display	Driving information including current speed is projected onto a retractable screen within the driver's field of vision helping to reduce the time that the driver's eyes are averted from the road. Only available in conjunction with LED or LED premium headlights	-	_	0	0	0	0	0	425.00	510.00
High Beam Assist	Automatic sensing for switching between dipped and main beam. Not in conjunction with LED premium headlights, Dynamic Light Assist, Driver's Assistance Pack or Driver's Assistance Pack Plus	-	-	0	O ²	-	0	-	100.00	120.00
Lane Assist	Camera controlled warning system should the vehicle drift out of its lane. Includes Traffic Sign Recognition when ordered in conjunction with Discover Navigation and Discover Navigation Pro navigation/infotainment systems. Not in conjunction with Driver's Assistance Pack, Driver's Assistance Pack Plus or heated front windscreen	_	_	0	0	0	0	0	375.00	450.00
Lane Assist with Side scan	Camera controlled warning system should the vehicle drift out of its lane. Side scan radar sensor controlled warning system for lane changing and blind spots with visual warning via light in door mirror housing. Includes Traffic Sign Recognition when ordered in conjunction with Discover Navigation and Discover Navigation Pro navigation/infotainment systems. Not in conjunction with Driver's Assistance Pack, Driver's Assistance Pack Plus or heated front windscreen	_		0	0	0	0	0	812.50	975.00
Multifunction colour display	Colour display for multifunction computer	0	0	•	-	-		-	116.67	140.00
Park Assist	Sensor controlled steering aid to assist parallel or bay parking. Features manoeuvre braking function and optical parking display via vehicle's infotainment system. Not in conjunction with Trailer Assist including Park Assist	-	_	0	0	0	0	0	175.00	210.00
Parking sensors, front and rear	Ultrasonic, audible with optical parking display via vehicle's infotainment system	0	0	•	•	•		•	391.67	470.00
Rear-view camera	Displayed via the vehicle's infotainment system display. Not in conjunction with Area View	O ⁵	O ⁵	0	0	0	0	-	270.83	325.00
Side scan	Radar sensor controlled warning system for lane changing and blind spots with visual warning via light in door mirror housing. Not in conjunction with Driver's Assistance Pack or Driver's Assistance Pack Plus	-	_	0	0	0	0	0	437.50	525.00
Trailer Assist including Park Assist ⁶	Controls reverse guidance of vehicle and trailer. Optical display visualises actual and possible steering angles in the instrument cluster with reverse steering direction controlled via joystick (mirror adjustment switch) and Park Assist	-	_	O ⁷	O ⁷	O ⁷	O ⁷	0	408.33	490.00

¹ Not available in conjunction with heated front windscreen. 2 Not available with 2.0 litre TSI 220 PS and 2.0 litre BiTDI SCR 240 PS engines. 3 Only in conjunction with DSG gearbox.
4 Must be ordered in conjunction with LED premium headlights. 5 Must be ordered in conjunction with Parking sensors, front and rear. 6 Must be ordered in conjunction with towbar – swivelling.

⁷ Must be ordered in conjunction with Area view or Rear-view camera. 8 Not available in conjunction with High Beam Assist or Driver's Assistance Pack.

⁹ Standard with 2.0 litre TSI 220 PS and 2.0 litre BiTDI SCR 240 PS engines.

[•] Standard equipment • O Optional equipment - Not available. Factory-fitted options are subject to availability and extended delivery.

DRIVER'S ASSISTANCE (CONTINUED)				SE Business	CT	R-Line	GTE	GTE Advanc	Basic RRP £ Excluding VAT	Total RRP £ Including VAT
Vision and Communications Pack 8	Advanced telephone connection: Storage compartment in front centre armrest with integrated USB socket for telephone charging. Connection to the vehicle's external aerial for improved reception									
	LED premium headlights: All-LED headlights with projection technology. Including dual 'U-shaped' LED daytime running lights. 12 separate LED lights which perform the indicator function. With dynamic curve lighting and headlight washers									
	Rear-view camera: Displayed via the vehicle's infotainment system display. Not in conjunction with Area View	-	- -	o -	O² -	- 0	o -	-	729.17 583.33	875.00 700.00
XDS electronic differential lock	Electronic system to improve traction and handling	0	-	0	O°	09	0	0	162.50	195.00

¹ Not available in conjunction with heated front windscreen. 2 Not available with 2.0 litre TSI 220 PS and 2.0 litre BiTDI SCR 240 PS engines. 3 Only in conjunction with DSG gearbox.

SAFETY AND SECURITY

Front Assist	Radar sensor controlled warning system for monitoring distance to traffic ahead with automatic braking, to standstill if necessary. Including City Emergency Braking system. Radar sensor and front camera controlled warning system to detect vehicles with emergency braking if required	0	0	•	•	•		•	229.17	275.00
Integrated child seats ¹	2 integrated child seats for outer rear seats. <i>In lieu of Isofix child seat preparation, outer rear seats</i>	0	0	0	0	O²	-	-	350.00	420.00
PreCrash preventive occupant protection	Tensioning of the front seat belts, closing of electric windows, closing of panoramic sunroof and preconditioning of brake systems should a critical driving situations be detected. Only in conjunction with Adaptive Cruise Control (ACC) or Front Assist	0	0	•	•	•		•	116.67	140.00
Tyre pressure monitoring system	Displays tyre pressure for each individual wheel in the multifunction display	0	0	0	0	0	0	0	116.67	140.00

¹ Integrated child seats are only available on standard Titan Black cloth or optional Titan Black 'Vienna' leather upholstery. Not available in conjunction with heated outer rear seats.

Standard equipment
 O Optional equipment
 Not available. Factory-fitted options are subject to availability and extended delivery.

⁴ Must be ordered in conjunction with LED premium headlights. 5 Must be ordered in conjunction with Parking sensors, front and rear. 6 Must be ordered in conjunction with towbar - swivelling.

⁷ Must be ordered in conjunction with Area view or Rear-view camera. 8 Not available in conjunction with High Beam Assist or Driver's Assistance Pack.

⁹ Standard with 2.0 litre TSI 220 PS and 2.0 litre BiTDI SCR 240 PS engines.

² Not available in conjunction with optional 'Nappa' leather upholstery.



VCCECCUDIEC

ACCESSORIES		_	RRP 1			_	RRP 1
YOUR VOLKSWAGEN YOUR WAY		Total RRP £ Including VAT	Total fitted RI Including VAT		Part number	Total RRP £ Including VAT	Total fitted R Including VA
PROTECTION AND CAR CARE							
Mudflaps - front	3G0 075 111	-	67.50	Semi-rigid loadliner	3G5 061 161	101.00	-
Mudflaps - rear	3G0 075 101	-	67.00	Rear bumper protection film - transparent	3G5 061 197	61.00	97.00
Rubber floor mats – front – black	3G2 061 502 82V	51.00	_	Door sill trims – black/silver	3G0 071 310 BXF	-	129.50
Rubber floor mats – rear – black	3G0 061 512 82V	37.00	_	Summer car care kit	000 096 355 D	25.00	
Luggage compartment liner	3G5 061 160	64.00	-	Winter car care kit	000 096 352 L	20.00	-
TRAVEL AND TRANSPORT							
Volkswagen roof box – 340 litres – black	000 071 200	230.00	-	Volkswagen child seat G1 ISOFIX DUO Plus	5G0 019 909 A	311.00	-
Roof bars	3G0 071 126	229.00	-	Waste bag	000 061 107	20.50	-
Bicycle holder	000 071 128 F	95.00	-	Towbar – detachable, including electrical installation kit	3G0 092 150 A	-	819.50
Surfboard holder	000 071 120 HA	95.00	-	Compact III towbar mounted bicycle carrier	3C2 071 105 A	515.00	_
Kayak holder	1K0 071 127 A	99.00	-	Clothes hanger	00V 061 127	26.00	-
Ski and snowboard holder – 4 skis or 2 snowboards	3B0 071 129 F	98.00	_	Safety kit	000 093 059	22.50	-
Luggage net	3C5 065 110	52.50	-				
STYLING AND TECHNOLOGY							
Pedal cap set – for automatic (DSG) gearboxes	5G2 064 205	-	175.00	Plug & Play sound system	000 051 419	-	515.00
Door sill trims – aluminium (2 pieces)	3G0 071 303	-	114.50	Kenwood Navigation system for Composition Media	ZGB 5G0 051 259	-	599.00
Corvara alloy wheel (17") – brilliant silver 1	3G0 071 497 B8Z 8	-	215.50	Vodafone Protect and Connect 6 – Tracker including	ZGB 000 054 202	-	485.00
Marseille alloy wheel (18") – black gloss ¹	3G0 071 498 AFZ Z	-	294.00	1 year subscription			

Accessory prices are the manufacturer's Recommended Retail Prices (RRP), shown exclusive and inclusive of fitting where applicable, inclusive of appropriate VAT, and are charged in addition to recommended 'On the road' retail price paid for the vehicle. For full details, please contact your authorised Volkswagen retailer.

Choosing larger alloy wheels than standard, may result in increased fuel consumption as well as higher CO2 emissions and subsequently increased Vehicle Excise Duty (VED) band, and BIK rates paid for company car drivers may increase. As a result, the VED band that the vehicle falls into may increase from its original VED band when fitted with standard size wheels. In some instances, the recommended 'On the road' retail price paid for the vehicle may increase as a result of the increased VED rate. Please see page 32 for full details. In addition, larger alloy wheels than standard size will require the purchase of tyres. Prices shown do not include the transfer of tyres. 1 Price per wheel excludes tyre.

VOLKSWAGEN WARRANTY AND SERVICE PLAN

ADDITIONAL WAYS TO KEEP YOUR PERFECT CAR, PERFECT... FOR LONGER

Exclusions and terms apply, please see page 38 for more details. For pricing and further details of Volkswagen Warranties and Service Plans, please consult your authorised Volkswagen retailer or visit www.volkswagen.co.uk

THE VOLKSWAGEN EXTENDED WARRANTY

If you order the Volkswagen Extended Warranty as an option when buying your new Passat, then you get the 100% Volkswagen Warranty and you can continue to enjoy comprehensive Volkswagen protection against many unforeseeable repair costs. Designed to your needs, you can purchase an extra one or two year's warranty up to a maximum of five years or 90,000 miles.

VOLKSWAGEN SERVICE PLAN

We offer Volkswagen Service Plans to cover all new models for their first two consecutive services in line with the Fixed Service schedule required on the vehicle. Your car will be in the hands of Volkswagen trained technicians who use specialist Volkswagen tools, technology and Volkswagen original parts, and all parts and labour are guaranteed for two years. What's more, the Volkswagen Service Plan will remain with the vehicle should you decide to sell your car.

CHOOSE ONE OF THE FOLLOWING TWO OPTIONS:

Four years	341.67	68.33	410.00

This covers up to four years or 75,000 miles, whichever comes soonest. The cover includes a two-year unlimited mileage warranty and up to 75,000 miles in the third and fourth years.

Five years	808.33	161.67	970.00

This covers up to five years or 90,000 miles, whichever comes soonest. The cover includes a two-year unlimited mileage warranty and up to 90,000 miles in the third, fourth and fifth years.

For further details please visit www.volkswagen.co.uk or speak to your authorised Volkswagen retailer.

Volkswagen Service Plan – for cars under 1 year old/10,000 miles comprising:

Recommended 12 months/10,000 miles: Oil service including oil filter change

Recommended 24 months/20,000 miles: Inspection service and oil service including oil filter change plus a dust and pollen filter replacement (if required)

Excludes electric vehicles. Plan is available for vehicles under 10,000 miles that have not had a first service. The Volkswagen Service Plan is subject to terms and conditions. Retail sales only. For price and further details. Dease consult your authorised Volkswagen retailer or visit www.volkswagen.co.uk

Solutions PCP

THE MAGIC OF MORE CAR FOR YOUR MONEY





Solutions from Volkswagen Financial Services offers you flexible competitive rates and a finance plan that's completely built around you. Because it allows you to leave paying for some of the car's value to the very end, you can lower your monthly repayments... allowing you to get more car for your money. At the end of the agreement you also get three options to suit you. Solutions. Not smoke and mirrors, just brilliant, flexible finance. (There, the secret's out!)





Volkswagen Financial Services



Finance. Insurance. Fleet. Mobility.

The nitty-gritty

- 1. Choose a repayment period and annual mileage.
- 2. Pay your deposit, which can be made up of cash or a part-exchange.
- 3. Defer an agreed amount until the end of your agreement.

Setting the deposit and repayment term helps create the right combination for a monthly payment budget.

In the end... the choice is yours


- 1. Part-exchange your existing car for a new Volkswagen on a Solutions (PCP) contract (subject to status).
- 2. Pay the option to purchase fee and the optional final payment and keep your Volkswagen.
- 3. Hand the car back (subject to terms and conditions).

Cost of your vehicle

Deposit
As little as
one monthly
payment

Monthly payments
Spread across
18 to 48 months

Optional final payment
You have three
choices at the end
of your agreement



Test drive some numbers with our finance calculator by scanning this QR code with your mobile device.

For more information and things to consider when taking out finance, please visit vwfinance.co.uk



ENVIRONMENTAL INFORMATION

PETROL AND DIESEL ENGINES	Output, PS	CO ₂ enission, g/km*	Trim level(s)	Urban* mpg/ltr per 100km	Extra-urban* mpg/ltr per 100km	Combined* mpg/ltr per 100km
1.4 ltr TSI	125	123*	S, SE Business	41.5/6.8*	64.2/4.4*	53.3/5.3*
1.4 ltr TSI DSG (7-spd)	125	114*	S, SE Business	47.1/6.0*	64.2/4.4*	56.5/5.0*
1.4 ltr TSI	125	126*	GT, R-Line	40.9/6.9*	61.4/4.6*	52.3/5.4*
1.4 ltr TSI DSG (7-spd)	125	117*	GT, R-Line	46.3/6.1*	62.8/4.5*	55.4/5.1*
1.4 ltr TSI	150	115*	S, SE Business	47.1/6.0*	65.7/4.3*	57.6/4.9*
1.4 ltr TSI DSG (7-spd)	150	117*	S, SE Business	44.8/6.3*	64.2/4.4*	55.4/5.1*
1.4 ltr TSI	150	116*	GT, R-Line	46.3/6.1*	64.2/4.4*	56.5/5.0*
1.4 ltr TSI DSG (7-spd)	150	118*	GT, R-Line	44.8/6.3*	62.8/4.5*	55.4/5.1*
1.8 ltr TSI†	180	136*	GT [†] , R-Line [†]	37.7/7.5*	55.4/5.1*	47.9/5.9*
1.8 ltr TSI DSG (7-spd)	180	136*	GT, R-Line	39.2/7.2*	54.3/5.2*	47.9/5.9*
2.0 ltr TSI DSG	220	146*	GT, R-Line	35.8/7.9*	52.3/5.4*	44.8/6.3*
1.6 ltr TDI SCR BM	120	95*	BlueMotion	65.7/4.3*	85.6/3.3*	76.3/3.7*
1.6 ltr TDI	120	105*	S, SE Business	60.1/4.7*	78.5/3.6*	70.6/4.0*
1.6 ltr TDI DSG (7-spd)	120	104*	S, SE Business	61.4/4.6*	74.3/3.8*	68.9/4.1*
1.6 ltr TDI	120	109*	GT	57.6/4.9*	74.3/3.8*	67.3/4.2*
1.6 ltr TDI DSG (7-spd)	120	107*	GT	60.1/4.7*	70.6/4.0*	67.3/4.2*
2.0 ltr TDI †	150	109*	S†, SE Business†	57.6/4.9*	74.3/3.8*	67.3/4.2*
2.0 ltr TDI SCR	150	109*	S, SE Business	56.5/5.0*	76.3/3.7*	67.3/4.2*
2.0 ltr TDI DSG †	150	118*	S†, SE Business†	53.3/5.3*	68.9/4.1*	62.8/4.5*
2.0 ltr TDI DSG SCR (7-spd)	150	113*	S, SE Business	55.4/5.1*	72.4/3.9*	65.7/4.3*
2.0 ltr TDI †	150	112*	GT [†] , R-Line [†]	56.5/5.0*	72.4/3.9*	65.7/4.3*
2.0 ltr TDI SCR	150	112*	GT, R-Line	55.4/5.1*	74.3/3.8*	65.7/4.3*
2.0 ltr TDI DSG†	150	121*	GT [†] , R-Line [†]	52.3/5.4*	67.3/4.2*	61.4/4.6*
2.0 ltr TDI DSG SCR (7-spd)	150	118*	GT, R-Line	53.3/5.3*	68.9/4.1*	62.8/4.5*
2.0 ltr TDI SCR†	190	109*	GT [†] , R-Line [†]	56.5/5.0*	76.3/3.7*	67.3/4.2*
2.0 ltr TDI SCR DSG†	190	119*	GT [†] , R-Line [†]	52.3/5.4*	68.9/4.1*	61.4/4.6*
2.0 ltr TDI SCR DSG (7-spd)	190	122*	GT, R-Line	52.3/5.4*	67.3/4.2*	60.1/4.7*
2.0 ltr BiTDI SCR 4MOTION DSG (7-spd)	240	150*	GT, R-Line	41.5/6.8*	56.5/5.0*	49.6/5.7*

^{*} Fuel consumption and CO₂ figures are obtained under standardised EU test conditions (Directive 93/116/EEC). This allows a direct comparison between different manufacturer models but may not represent the actual fuel consumption achieved in 'real world' driving conditions. More information is available on the Volkswagen website at www.volkswagen.co.uk and at www.dft.yoo.uk/vca. CO₂ is the main greenhouse gas responsible for global warming. This information should be used for illustration purposes only. Choosing larger alloy wheels than standard may result in increased fuel consumption as well as higher CO₂ emissions and subsequently increased Vehicle Excise Duty (VED) band, and BIK rates paid for company car drivers will increase. In some instances, the recommended 'On the road' retail price paid for the vehicle may increase as a result of the increased VED rate. The specifications contained in this price list are for information purposes only and are subject to change. SCR (Selective Catalytic Reduction) requires AdBlue®, please see page 36 or visit www.volkswagen.co.uk/technology/adblue for more details. †Please note these models are only available from stock and are not available to factory order.

My refers to BlueMotion.

PETROL/ELECTRIC HYBRID MOTOR	Combined output, PS	CO ₂ emission, g/km¹	Trim level	Fuel Consumption B	(Petr Fuel	Combir mpg/lt	Consumption, kWh/100 km¹ (62 miles), Combined	Range, miles (NEDC)²	Efficiency class ³	
1.4 ltr TSI DSG PHEV	218	40	GTE	52.	3/5.4* N/A*	156.9/1	1.8* 13.7	606	A+	
1.4 ltr TSI DSG PHEV	218	40	GTE Advance	52.	3/5.4* N/A*	156.9/1	l.8* 13.7	606	A+	

1 Range is not only dependent on the efficient use of the battery by the vehicle but also on driver behaviour and other non-technical factors (e.g. environmental conditions). Extra equipment and accessories (add-on parts, tyres etc.) can change relevant vehicle parameters, such as weight, rolling resistance and aerodynamics, and with weather and traffic conditions, can affect range and performance values. This information should be used for illustration purposes only. The 'combined/weighted' fuel consumption/CO, figures are calculated from two test results: one when the battery is fully charged and another when the battery is discharged. The two results are a weighted average, taking into account mileage range on battery power only, providing a figure in a variety of charge conditions. Battery charged using mains-sourced electricity via plug-in. Extended range achieved by 1.4 litre TSI petrol engine generating electricity. Fuel consumption and CO, emissions figures are obtained under standardised test conditions. [Oirective 93/116/EEC) using a representative model. This allows direct comparison between different models from different manufacturers, but may not represent the actual fuel consumption achieved in 'real world' driving conditions. Emissions are while driving. More information is available at www.dft.gov.uk/vca. Choosing larger alloy wheels than standard may result in increased fuel consumption as well as higher CO, emissions and subsequently increased Vehicle Excise Duty (VED) band and BIK rates paid for company car drivers will increase. In some instances, the recommended 'On the road' retail price paid for the vehicle may increase as a result of the increased VED rate. The specifications contained in this price list are for information purposes only and are subject to change. 2 The specified NEDC range can vary because of driving style, speed, use of additional electrical consuming equipment, outside temperature, number of people in car/maximum load, driving style selection (e-mode, hybrid, battery



The way VED (Vehicle Excise Duty) vehicle tax is calculated will change for vehicles that are first registered with DVLA on, or after. 1 April 2017.

If a new vehicle is registered on or after 1 April 2017, after the 'First year rate' VED the majority of vehicles move to the 'Standard rate' of vehicle tax which is £140 a year.

The 'First year rate' will be based on the CO₂ emissions and the list price of the vehicle supplied by the Manufacturer or Retailer as applicable on the day before the vehicle is first registered and taxed.

After the 'First year rate', all vehicles with zero emissions will be exempt from the 'Standard rate' of vehicle tax. All petrol and diesel vehicles will pay a standard rate of £140 a year, and alternative fuel vehicles will pay a standard rate of £130 a year.

Petrol or diesel vehicles with a list price over £40,000 at first registration will pay £450 a year, after the first 'First year rate' vehicle tax, for a period of five years. This comprises the £140 'Standard rate' and £310 additional rate. After five years the vehicle tax will revert to the 'Standard rate' of £140 per year.

Alternative fuel vehicles - hybrids, bi-ethanol or LPG, with a list price over £40,000 at first registration will pay £440 a year after the 'First year rate' vehicle tax for a period of five years. This comprises the £130 'Standard rate' and £310 additional rate which reverts to £130 'Standard rate' after five years.

Vehicles with a list price exceeding £40,000 with zero emissions (including electric) will pay the additional rate of £310 a year for a further five year period, after the 'First year rate' tax. After the five year period these vehicles will pay zero VED tax.

There is no provision for 6 month's 'First year rate' VED.

VEHICLE EXCISE DUTY (VED) AND ADDITIONAL 'ON THE ROAD' COSTS

For vehicles first registered on or after 1 April 2017, the amount you pay for the 'First year rate' of VED is based on CO₂ emissions. For subsequent year's VED, you then pay the 'Standard rate' of VED, depending on the type of fuel the vehicle uses, as shown in the tables below. VED rates for vehicles registered before 1 April 2017 will not be affected by the new VED rate changes.

'FIRST YEAR RATE' - BASED ON CO2 EMISSIONS

Petrol/Diesel - 'First year rate' VED

CO ₂ emissions (g/km)	Petrol/Diesel VED £	Petrol/Diesel total 'On the road' costs £
0	0.00	655.00
1-50	10.00	665.00
51-75	25.00	680.00
76-90	100.00	755.00
91-100	120.00	775.00
101-110	140.00	795.00
111-130	160.00	815.00
131-150	200.00	855.00
151-170	500.00	1,155.00
171-190	800.00	1,455.00
191-225	1,200.00	1,855.00
226-255	1,700.00	2,355.00
Over 255	2,000.00	2,655.00

Alternative fuel - 'First year rate' VED

CO ₂ emissions (g/km)	Alternative fuel VED £	Alternative fuel total 'On the road' costs £
0	0.00	655.00
1-50	0.00	655.00
51-75	15.00	670.00
76-90	90.00	745.00
91-100	110.00	765.00
101-110	130.00	785.00
111-130	150.00	805.00
131-150	190.00	845.00
151-170	490.00	1,145.00
171-190	790.00	1,445.00
191-225	1,190.00	1,845.00
226-255	1,690.00	2,345.00
Over 255	1,990.00	2,645.00

The total 'On the road' costs above for petrol, diesel, electric and alternative fuel vehicles include the applicable 'First year rate' VED charge plus the 'On the road' costs as detailed below:

Additional 'On the road' costs

		Costs £
Delivery to	retailer	480.00
Number pla	ates	20.00
VAT		100.00
Vehicle firs	t registration fee	55.00
Total		655.00

'STANDARD RATE' - BASED ON FUEL TYPE

'Standard rate' VED

Fuel type	CO ₂ emissions (g/km)	'Standard rate' VED £
Electric/Other	0	0.00
Petrol/Diesel	1 - Over 255	140.00
Alternative	1 - Over 255	130.00

After the 'First year rate', all vehicles with zero emissions will be exempt from the 'Standard rate' of vehicle tax. All petrol and diesel vehicles will pay a standard rate of £140 a year, and alternative fuel vehicles will pay a standard rate of £130 a year.

'STANDARD RATE' - VEHICLES OVER £40,000 RRP

'Standard rate' VED for vehicles over £40,000 list price - five year annual rate

Fuel type	'Standard rate' VED £	Additional rate £	Total annual payment £
Electric	0.00	310.00	310.00
Petrol/Diesel	140.00	310.00	450.00
Alternative	130.00	310.00	440.00

Petrol or diesel vehicles with a list price over £40,000 at first registration pay £450 a year after the 'First year rate' for a period of five years. Alternative fuel vehicles over £40,000 at first registration – hybrids, bi-ethanol or LPG, pay £440 a year after the 'First year rate' for a period of five years. Electric or vehicles producing zero emissions over £40,000 at first registration pay £310 a year after the 'First year rate' for a period of five years. After five years, vehicles will revert to their 'Standard rate' tax depending on fuel type.

CO₂ EMISSIONS AND VED BANDS WITH OPTIONAL WHEELS

EFFECT OF WHEEL SIZE ON CO, EMISSIONS AND VED BANDS

Choosing larger alloy wheels than standard as an option, may result in increased fuel consumption as well as higher CO₂ emissions and subsequently increased Vehicle Excise Duty (VED) band and BIK rates paid by company car drivers may increase. This is due to the fact that larger wheels have both more aerodynamic drag and more mechanical drag, resulting in increased rolling resistance and increased wind resistance. As a result, the VED band that the vehicle falls into may increase from its original VED band when fitted with standard size wheels. In some instances, the recommended 'On the road' retail price paid for the vehicle may increase as a result of the increased VED rate. The chart below shows CO₂ emissions and the related VED bands for vehicles with both standard-fit wheels and larger optional alloy wheels, as well as the increased cost payable due to a change in VED band.

4-DOOR SALOON R	ANGE.		Output, PS	Standard wheel size	CO ₂ emission, g/km*, standard wheels	First year VED £, standard wheels	Optional alloy wheel and size	CO, emission, g/km², optional alloy wheels	First year VED £, optional wheels
S	1.4 ltr TSI	6 speed manual	125	16"	123*	160.00	N/A	N/A	N/A
	1.4 ltr TSI	7 speed auto DSG	125	16"	114*	160.00	N/A	N/A	N/A
	1.4 ltr TSI	6 speed manual	150	16"	115*	160.00	N/A	N/A	N/A
	1.4 ltr TSI	7 speed auto DSG	150	16"	117*	160.00	N/A	N/A	N/A
	1.6 ltr TDI	6 speed manual	120	16"	105*	140.00	N/A	N/A	N/A
	1.6 ltr TDI	7 speed auto DSG	120	16"	104*	140.00	N/A	N/A	N/A
	2.0 ltr TDI†	6 speed manual†	150†	16"	109*	140.00	N/A	N/A	N/A
	2.0 ltr TDI SCR	6 speed manual	150	16"	109*	140.00	N/A	N/A	N/A
	2.0 ltr TDI†	6 speed auto DSG†	150†	16"	118*	160.00	N/A	N/A	N/A
	2.0 ltr TDI SCR	7 speed auto DSG	150	16"	113*	160.00	N/A	N/A	N/A
BLUEMOTION	1.6 ltr TDI SCR BM	6 speed manual	120	17"	95*	120.00	17" Istanbul	95*	120.00

^{*} Fuel consumption and CO₂ figures are obtained under standardised EU test conditions (Directive 93/116/EEC). This allows a direct comparison between different manufacturer models but may not represent the actual fuel consumption achieved in 'real world' driving conditions. More information is available on the Volkswagen website at www.volkswagen.co.uk and at www.dft.gov.uk/vca. Please note: the increase in VED rate that is pavable is in addition to the cost of the potional allow wheels. Please note: the increase in VED rate that is pavable is in addition to the cost of the potional allow wheels. Please note: when the trailer for full details.

BM refers to BlueMotion.

Please note: the increase in VED rate that is payable is in addition to the cost of the optional alloy wheels. Please consult your Volkswagen retailer for full of SCR (Selective Catalytic Reduction) requires Adblue® please see page 36 or visit www.oklswagen.co.uk/technologov/adblue for more details.

[†] Please note these models are only available from stock and are not available to factory order.

4-DOOR SALOON RANGE.			Output, PS	Standard wheel size	CO ₂ emission, g/km*, standard wheels	First year VED £, standard wheels	Optional alloy wheel and size	CO ₂ emission, g/km*, optional alloy wheels	First year VED £, optional wheels
SE BUSINESS	1.4 ltr TSI	6 speed manual	125	17"	123*	160.00	16" Sepang, 17" Nivelles Anthracite, 17" Soho	123*	160.00
		6 speed manual	125	17"	123*	160.00	18" Oxford Anthracite, 18" Marseille Anthracite	126*	160.00
	1.4 ltr TSI	7 speed auto DSG	125	17"	114*	160.00	16" Sepang, 17" Nivelles Anthracite, 17" Soho	114*	160.00
		7 speed auto DSG	125	17"	114*	160.00	18" Oxford Anthracite, 18" Marseille Anthracite	117*	160.00
	1.4 ltr TSI	6 speed manual	150	17"	115*	160.00	16" Sepang, 17" Nivelles Anthracite, 17" Soho	115*	160.00
		6 speed manual	150	17"	115*	160.00	18" Oxford Anthracite, 18" Marseille Anthracite	116*	160.00
	1.4 ltr TSI	7 speed auto DSG	150	17"	117*	160.00	16" Sepang, 17" Nivelles Anthracite, 17" Soho	117*	160.00
		7 speed auto DSG	150	17"	117*	160.00	18" Oxford Anthracite, 18" Marseille Anthracite	118*	160.00
	1.6 ltr TDI	6 speed manual	120	17"	105*	140.00	16" Sepang, 17" Nivelles Anthracite, 17" Soho	105*	140.00
		6 speed manual	120	17"	105*	140.00	18" Oxford Anthracite, 18" Marseille Anthracite	109*	140.00
	1.6 ltr TDI	7 speed auto DSG	120	17"	104*	140.00	16" Sepang, 17" Nivelles Anthracite, 17" Soho	104*	140.00
		7 speed auto DSG	120	17"	104*	140.00	18" Oxford Anthracite, 18" Marseille Anthracite	107*	140.00
	2.0 ltr TDI†	6 speed manual†	150†	17"	109*	140.00	16" Sepang, 17" Nivelles Anthracite, 17" Soho	109*	140.00
		6 speed manual †	150†	17"	109*	140.00	18" Oxford Anthracite, 18" Marseille Anthracite	112*	160.00
	2.0 ltr TDI SCR	6 speed manual	150	17"	109*	140.00	16" Sepang, 17" Nivelles Anthracite, 17" Soho	109*	140.00
		6 speed manual	150	17"	109*	140.00	18" Oxford Anthracite, 18" Marseille Anthracite	112*	160.00
	2.0 ltr TDI†	6 speed auto DSG†	150†	17"	118*	160.00	16" Sepang, 17" Nivelles Anthracite, 17" Soho	118*	160.00
		6 speed auto DSG†	150†	17"	118*	160.00	18" Oxford Anthracite, 18" Marseille Anthracite	121*	160.00
	2.0 ltr TDI SCR	7 speed auto DSG	150	17"	113*	160.00	16" Sepang, 17" Nivelles Anthracite, 17" Soho	113*	160.00
		7 speed auto DSG	150	17"	113*	160.00	18" Oxford Anthracite, 18" Marseille Anthracite	118*	160.00

[•] Fuel consumption and CO₂ figures are obtained under standardised EU test conditions (Directive 93/116/EEC). This allows a direct comparison between different manufacturer models but may not represent the actual fuel consumption achieved in 'real world' driving conditions. More information is available on the Volkswagen website at www.volkswagen.co.uk and at www.dft.gov.uk/vca.

Please note: the increase in VED rate that is payable is in addition to the cost of the optional alloy wheels. Please consult your Volkswagen retailer for full details.

SCR (Selective Catalytic Reduction) requires AdBlue®, please see page 36 or visit www.volkswagen.co.uk/technology/adblue for more details.

[†] Please note these models are only available from stock and are not available to factory order.

CO₂ EMISSIONS AND VED BANDS WITH OPTIONAL WHEELS (CONTINUED)

				eel	', lard	VED £, wheels	z y	nal	D £,
			PS	whee	ission, standard	·VE	alloy d size	sion otio	r VED whee
4-DOOR SALOO	ON RANGE.		Output, F	Standard size	CO ₂ emis: g/km*, st wheels	First year standard v	Optional wheel an	CO ₂ emission, g/km*, optional alloy wheels	First year ^v optional w
GT	1.4 ltr TSI	6 speed manual	125	18"	126*	160.00	18" Marseille Anthracite, 19" Verona	126*	160.00
	1.4 ltr TSI	7 speed auto DSG	125	18"	117*	160.00	18" Marseille Anthracite, 19" Verona	117*	160.00
	1.4 ltr TSI	6 speed manual	150	18"	116*	160.00	18" Marseille Anthracite, 19" Verona	116*	160.00
	1.4 ltr TSI	7 speed auto DSG	150	18"	118*	160.00	18" Marseille Anthracite, 19" Verona	118*	160.00
	1.8 ltr TSI †	6 speed manual†	180†	18"	136*	200.00	18" Marseille Anthracite, 19" Verona	136*	200.00
	1.8 ltr TSI	7 speed auto DSG	180	18"	136*	200.00	18" Marseille Anthracite, 19" Verona	136*	200.00
	2.0 ltr TSI	6 speed auto DSG	220	18"	146*	200.00	18" Marseille Anthracite, 19" Verona	146*	200.00
	1.6 ltr TDI	6 speed manual	120	18"	109*	140.00	18" Marseille Anthracite, 19" Verona	109*	140.00
	1.6 ltr TDI	7 speed auto DSG	120	18"	107*	140.00	18" Marseille Anthracite, 19" Verona	107*	140.00
	2.0 ltr TDI†	6 speed manual†	150†	18"	112*	160.00	18" Marseille Anthracite, 19" Verona	112*	160.00
	2.0 ltr TDI SCR	6 speed manual	150	18"	112*	160.00	18" Marseille Anthracite, 19" Verona	112*	160.00
	2.0 ltr TDI †	6 speed auto DSG†	150 [†]	18"	121*	160.00	18" Marseille Anthracite, 19" Verona	121*	160.00
	2.0 ltr TDI SCR	7 speed auto DSG	150	18"	118*	160.00	18" Marseille Anthracite, 19" Verona	118*	160.00
	2.0 Itr TDI SCR†	6 speed manual†	190†	18"	109*	140.00	18" Marseille Anthracite, 19" Verona	109*	140.00
	2.0 Itr TDI SCR†	6 speed auto DSG†	190†	18"	119*	160.00	18" Marseille Anthracite, 19" Verona	119*	160.00
	2.0 ltr TDI SCR	7 speed auto DSG	190	18"	122*	160.00	18" Marseille Anthracite, 19" Verona	122*	160.00
	2.0 ltr BiTDI SCR 4MOTION	7 speed auto DSG	240	18"	150*	200.00	18" Marseille Anthracite, 19" Verona	150*	200.00

^{*} Fuel consumption and CO₂ figures are obtained under standardised EU test conditions (Directive 93/116/EEC). This allows a direct comparison between different manufacturer models but may not represent the actual fuel consumption achieved in 'real world' driving conditions. More information is available on the Volkswagen website at www.volkswagen.co.uk and at www.dft.gov.uk/vca. Please note: the increase in VED rate that is payable is in addition to the cost of the optional alloy wheels. Please consult your Volkswagen retailer for full details.

SCR (Selective Catalytic Reduction) requires AdBlue®, please see page 36 or visit www.volkswagen.co.uk/technology/adblue for more details.

[†] Please note these models are only available from stock and are not available to factory order.

4-DOOR SALOON RA	inge.		Output, PS	Standard wheel size	CO ₂ emission, g/km*, standard wheels	First year VED £, standard wheels	optional alloy wheel and size	CO ₂ emission, g/km*, optional alloy wheels	First year VED £, optional wheels
R-LINE	1.4 ltr TSI	6 speed manual	125	18"	126*	160.00	19" Verona	126*	160.00
	1.4 ltr TSI	7 speed auto DSG	125	18"	117*	160.00	19" Verona	117*	160.00
	1.4 ltr TSI	6 speed manual	150	18"	116*	160.00	19" Verona	116*	160.00
	1.4 ltr TSI	7 speed auto DSG	150	18"	118*	160.00	19" Verona	118*	160.00
	1.8 ltr TSI †	6 speed manual†	180†	18"	136*	200.00	19" Verona	136*	200.00
	1.8 ltr TSI	7 speed auto DSG	180	18"	136*	200.00	19" Verona	136*	200.00
	2.0 ltr TSI	6 speed auto DSG	220	18"	146*	200.00	19" Verona	146*	200.00
	2.0 ltr TDI †	6 speed manual†	150†	18"	112*	160.00	19" Verona	112*	160.00
	2.0 ltr TDI SCR	6 speed manual	150	18"	112*	160.00	19" Verona	112*	160.00
	2.0 ltr TDI †	6 speed auto DSG†	150†	18"	121*	160.00	19" Verona	121*	160.00
	2.0 ltr TDI SCR	7 speed auto DSG	150	18"	118*	160.00	19" Verona	118*	160.00
	2.0 Itr TDI SCR†	6 speed manual†	190↑	18"	109*	140.00	19" Verona	109*	140.00
	2.0 ltr TDI SCR†	6 speed auto DSG†	190†	18"	119*	160.00	19" Verona	119*	160.00
	2.0 ltr TDI SCR	7 speed auto DSG	190	18"	122*	160.00	19" Verona	122*	160.00
	2.0 ltr BiTDI SCR 4MOTION	7 speed auto DSG	240	18"	150*	200.00	19" Verona	150*	200.00
GTE	1.4 ltr TSI Electric Motor	6 speed auto DSG	218	18"	40*	10.00	18" Marseille Anthracite, 18" Monterrey	40*	10.00
GTE ADVANCE	1.4 ltr TSI Electric Motor	6 speed auto DSG	218	18"	40*	10.00	18" Marseille Anthracite	40*	10.00

^{*} Fuel consumption and CO₂ figures are obtained under standardised EU test conditions (Directive 93/116/EEC). This allows a direct comparison between different manufacturer models but may not represent the actual fuel consumption achieved in 'real world' driving conditions. More information is available on the Volkswagen website at www.volkswagen.co.uk and at www.dft.gov.uk/vca.

Please note: the increase in VED rate that is payable is in addition to the cost of the optional alloy wheels. Please consult your Volkswagen retailer for full details.

SCR (Selective Catalytic Reduction) requires AdBlue®, please see page 36 or visit www.volkswagen.co.uk/technology/adblue for more details.

[†] Please note these models are only available from stock and are not available to factory order.

AdBlue[®]

Your Volkswagen car is fitted with an advanced emissions control system, which helps your vehicle meet the latest EURO 6 exhaust gas regulations.

How does the system work?

AdBlue®, a water/urea based additive, is stored in a tank (like diesel fuel), however, unlike fuel it is not injected into the engine, but directly into a specially modified part of the vehicle's exhaust. This begins a chemical reaction which removes the polluting oxides of nitrogen (NOx), converting them into harmless oxygen and nitrogen in a process known as Selective Catalytic Reduction, or SCR for short. SCR is only applicable to diesel engines and the more economically you drive, typically, the less AdBlue® you will use.

The size of the AdBlue® tank fitted to your car will vary depending on which Volkswagen model you have, therefore the interval between top-ups will vary. In addition, many factors such as mileage, journey type, driving style and environmental conditions can influence how much AdBlue® is consumed. A passenger car can consume approximately 1.5 litres of AdBlue® every 620 miles (1.0–1.5 litres for the Passat and Passat Estate). The chart below details the AdBlue® tank size and location.


Model	Tank size	AdBlue® tank	Initial warning of low AdBlue® (2,400km/1,500 miles to go) can be expected to occur at:
(SCR derivatives only)	(Approximately)	filler location	
Passat	13 litres	Next to fuel filler nozzle	4,000 to 6,500 miles or sooner*

^{*} Distances are approximate and the warning light may come on sooner depending on driving style, journey type, engine and vehicle load and environmental conditions.

36 - THE PASSAT EFFECTIVE FROM 20 DECEMBER 2017.

How will I know if the system needs topping-up?

A series of warnings will be given via the driver information system, accompanied by advice/messages.

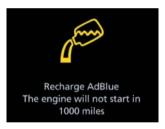


The first message is displayed when the remaining range is approximately 1,500 miles, and is repeated every 62 miles until the range reaches 1,000 miles, at which point the warning turns amber. This warning is repeated every 31 miles and is accompanied by an audible tone. If these warnings are not acted upon, the warning turns red; once this happens the car will not restart once the ignition is turned off. This is not a fault, but a required feature of the system. If this stage is reached the system will need a full top-up before the car can be restarted. Further information is available in the vehicle handbook.



- AdBlue® top-ups at authorised repairers are extremely competitive and charged by the litre, so you only pay for what you need
- Authorised repairer staff are trained to handle AdBlue®
- AdBlue® tanks need special adaptors on fillers to ensure there are no spillages
- Volkswagen do not recommend keeping top-up bottles in cars

The top-up bottles supplied by Volkswagen have a capacity of 1.89 litres, and come complete with the adaptor nozzles that fit the Volkswagen AdBlue® tank. These are available from all Volkswagen Authorised repairers.



Important information

- AdBlue® is not a fuel additive. This is why there is a separate AdBlue® tank
- If you put AdBlue® in your fuel tank by mistake, please do not start the engine, but contact a retailer for help
- Put only AdBlue® in the AdBlue® tank; do not fill the AdBlue® tank with any other liquids
- Prevent anything from contaminating AdBlue®
- If small quantities of AdBlue® come into contact with the vehicle's paintwork, for example, wipe them off and if necessary rinse the area with water



AdBlue® warning lights.

THE VOLKSWAGEN SERVICE, FOR YOUR PEACE OF MIND

THE VOLKSWAGEN WARRANTY

Exclusions and terms and conditions apply to all warranties and plans listed. For pricing and further details of Volkswagen Warranties and Service Plans, please consult your authorised Volkswagen retailer or repairer, or visit www.volkswagen.co.uk

THREE-YEAR WARRANTY

All Volkswagen passenger cars come with a three-year/60,000 miles warranty, which protects your car against the failure of most technical and electrical components due to manufacturing defects. This comprises a two-year manufacturer's warranty with unlimited mileage plus a further one-year/60,000 miles (whichever is soonest) Retailer Warranty¹. Should the mileage exceed 60,000 miles within the first two years, the manufacturer's two-year warranty will still be valid. Full details of the three-year warranty are available from your authorised Volkswagen retailer or repairer.

BODY PROTECTION WARRANTY

The internal body sections and panels of the Passat are covered against rusting through from the inside for 12 years. Naturally, the vehicle must be cared for in compliance with the manufacturer's operating instructions. Please consult your authorised Volkswagen retailer or repairer for full warranty details.

THREE-YEAR PAINTWORK WARRANTY

This latest paintwork warranty, pioneered by Volkswagen, provides you with cover on a new car. Naturally, during the warranty period the car must be cared for in compliance with the manufacturer's operating instructions. Any paintwork defects, as a result of the manufacturing process, will be rectified without charge.

VOLKSWAGEN GTE EIGHT-YEAR BATTERY WARRANTY

- 1. A guarantee for eight years or 99,360 miles/160,000km (whichever is soonest), on all material or manufacturing defects.
- 2. Gradual reduction in battery capacity over times is integral to the nature of the component, and does not represent a defect under the terms of this guarantee, as long as the reduction in capacity is not in excess of the value specified for this vehicle in the owner's manual.
- 3. With the exception of the warranty term, all warranty conditions stipulated by the Volkswagen retailer selling the vehicle (prerequisites, criteria for freedom from defects, exclusions, settlement of claims, entry into force and start of extended warranty term, scope of application etc.) also apply to the high voltage battery.

EXTENDED WARRANTY

If you order the Volkswagen Extended Warranty as an option when buying your new Passat then you get the 100% Volkswagen Warranty and you can continue to enjoy comprehensive Volkswagen protection against many unforeseeable repair costs. Designed to your needs, you can purchase an extra one or two year's warranty up to a maximum of five years or 90,000 miles.

SERVICE INTERVALS

Volkswagen is pleased to offer you a choice on how your Volkswagen is serviced. The appropriate selection is entirely dependent on how the car is likely to be driven and its general use. To help you identify which type of service would be most suitable, please refer to the following guide.

The Fixed Service is recommended for vehicles that will cover less than 10,000 miles in 12 months and if the vehicle is likely to be used in the following way:

- Predominantly urban driving, short journeys with frequent cold starts.
- Activities regularly producing high engine loading, e.g. frequent hill climbs, driving with vehicle fully loaded and towing.
- Uneconomical driving style using high rpms with heavy acceleration and heavy braking.

The service intervals for the Fixed Service are as follows:

- Oil change service After 1 year or 10,000 miles (15,000km), whichever is soonest.
- Inspection service² –
 First after 2 years or 20,000 miles
 (30,000km), then every one year or 20,000
 miles (30,000km), whichever is soonest.

SERVICE INTERVALS (CONTINUED)

The Flexible Service is recommended for vehicles with daily mileage of more than 25 miles where the vehicle is driven regularly mainly on longer distance journeys. The vehicle is driven mainly at a constant speed with minimum vehicle and engine loading, minimal towing and driven in an economical manner. With the Flexible Service the vehicle can cover anywhere between 10,000³ and a maximum of 20,000³ miles or 24 months (whichever is soonest) between oil changes.

The service intervals for the Flexible Service are as follows:

- Oil change service According to flexible service interval display (after 2 years at the latest).
- Inspection service² First after 2 years or 20,000 miles (30,000km), then every one year or 20,000 miles (30,000km), whichever is soonest.

The up! model is only available with the Fixed Service schedule. Please consult your authorised Volkswagen retailer or repairer for advice and full details.

VOLKSWAGEN INSURANCE⁴

We want you to start enjoying your new car from day one and thanks to Volkswagen free 5 day insurance, you can. Call free on 0330 303 6930 (lines are open Monday to Friday 8am – 9pm and Saturday 9am – 5pm), provide a few details and a cover note will be sent to your retailer. They will then tax your car and you can drive it away.

VOLKSWAGEN ENSURANCE⁵

Get three years' Volkswagen Ensurance cover for free.

Another great benefit of being a Volkswagen driver. If your Volkswagen was damaged in an accident, wouldn't you want it fixed by a Volkswagen trained technician using only genuine Volkswagen parts? Ensurance is Volkswagen's accident and repair cover which does exactly that. It works alongside your main comprehensive motor insurance policy no matter who you are insured with, to make sure you get the quality repair and service you would want. If you're involved in an accident or your car is stolen, just one call to us and we'll look after your claim from start to finish ensuring your Volkswagen is restored to the highest standard.

Activate your cover and benefit from:

- A guarantee that your Volkswagen will be repaired by a Volkswagen approved repairer and Volkswagen trained technicians, using only genuine Volkswagen parts and paints.
- A dedicated Claims Manager who will manage your claim from start to finish, liaising with your insurer and the repairer so you don't have to.
- Help to recover any uninsured losses using our Legal Expenses Cover.
- Online claims tracking so you can keep up to date with the status of any claim.

Volkswagen Ensurance is free to all Volkswagen customers for three years and it only takes a minute to get cover.

To find out more and to activate your cover, visit volkswagen-ensurance.co.uk

VOLKSWAGEN FINANCE⁶

Volkswagen Finance specialises in providing funding solutions for Volkswagen drivers. Whether your Volkswagen is for private or business use, you can choose from a range of funding options.

- · Solutions a Personal Contract Plan
- · Hire purchase
- Lease purchase
- · Finance lease
- · Contract hire

With all Volkswagen Finance products you can choose a fixed-cost maintenance plan to help you budget for your servicing and maintenance costs. No matter what finance product you choose, your local Volkswagen retailer will be able to provide you with a personalised quote that could meet your budget and vehicle needs.

VOLKSWAGEN ROADSIDE ASSISTANCE

Every new car is registered for Volkswagen Roadside Assistance for one year except the Touareg which is registered for three years. This provides vehicle roadside and home recovery in the unlikely event of a breakdown in the UK and Europe (subject to conditions). Volkswagen Roadside Assistance can also be purchased for subsequent years. For full details, please contact your authorised Volkswagen retailer.

Exclusions and terms and conditions apply. For pricing and further details of Volkswagen Roadside Assistance, please consult your authorised Volkswagen retailer, or visit www.volkswagen.co.uk

PRICES AND SPECIFICATIONS

The prices and specifications contained in this price list are for information purposes only as our products are continually updated and changes may be made to the prices and specifications at any time. If you require any specific feature, please consult your authorised Volkswagen retailer who is regularly updated with any change in specification. Prices and specifications are subject to change without notice.

Following the announcement of a price increase, any vehicle order which can be accepted into the factory production system before the effective date of the price increase will be supplied at the current price, even if built and delivered after the date on which the increase became effective.

Note: We would like to advise you that telephone calls to Volkswagen Customer Care may be monitored and recorded as part of our training and quality assurance processes. All our monitoring and recording processes meet Oftel regulations.

ADRI LIF

Diesel engines with SCR (Selective Catalytic Reduction) technology require AdBlue® which must be kept topped up. Please see www. volkswagen.co.uk/technology/adblue for more details

- 1 All warranty work must be completed by an authorised Volkswagen retailer or repairer.
- 2 The inspection service first at 3 years (or 40,000 miles) and then every second year (or 40,000 miles) has additional workscope.
- 3 The quoted mileage is based on a conversion from kilometres and is therefore unlikely to exceed circa 18,000 miles between oil changes. 4 Volkswagen Financial Services is a trading
- name of Volkswagen Financial Services (UK) Limited ('VWFS UK'), Registered in England and Wales number: 2835230, Registered Office: Brunswick Court, Yeomans Drive, Blakelands, Milton Keynes MK14 5LR. Financial and consumer credit services are provided by VWFS UK. Annual insurance credit is provided by Ageas Retail Limited, Volkswagen Motor Insurance from VWFS UK is sold and administered by Ageas Retail Limited, registered in England and Wales number: 1324965. Registered Office: Ageas House, Hampshire Corporate Park, Templars Way, Eastleigh, Hampshire SO53 3YA, VWFS UK and Ageas Retail Limited are not part of the same corporate group.
- 5 Ensurance from Volkswagen Financial Services is sold and administered by Lawshield UK Limited, registered in England number: 3360532. Registered office: Lawshield House, 850 lbis Court, Lakeside Drive, Centre Park, Warrington, Cheshire, WA1 1RL and underwritten by UK General Insurance Limited on behalf of Great Lakes Insurance SE. Great Lakes Insurance SE is a German insurance company with its headquarters at Königinstrasse 107, 80802 Munich. UK Branch office: Plantation Place, 30 Fenchurch Street, London, EC3M 3AJ.
- 6 Finance is available to 18s and over, subject to status. Terms and conditions apply. Volkswagen Finance.

THE PASSAT

Issued by Volkswagen Marketing, Volkswagen (UK) Volkswagen Information Service Freephone: 0800 333 666

This price list can be viewed or downloaded in pdf format at: volkswagen.co.uk





